arXiv:2109.04735v1 [cs.CV] 10 Sep 2021

Temporal Pyramid Transformer with Multimodal Interaction for Video Question Answering

Min Peng,^{1,2*} Chongyang Wang,^{3*} Yuan Gao,⁴ Yu Shi,¹ Xiang-Dong Zhou¹

¹Chongqing Institute of Green and Intelligent Technology, Chinese Academy of Sciences ²Chongqing School, University of Chinese Academy of Sciences

³University College London ⁴Shenzhen Institute of Artificial Intelligence and Robotics for Society

pengmin@cigit.ac.cn, chongyang.wang.17@ucl.ac.uk, gaoyuankidult@gmail.com, {shiyu;zhouxiangdong}@cigit.ac.cn

Abstract

Video question answering (VideoQA) is challenging given its multimodal combination of visual understanding and natural language understanding. While existing approaches seldom leverage the appearance-motion information in the video at multiple temporal scales, the interaction between the question and the visual information for textual semantics extraction is frequently ignored. Targeting these issues, this paper proposes a novel Temporal Pyramid Transformer (TPT) model with multimodal interaction for VideoQA. The TPT model comprises two modules, namely Question-specific Transformer (QT) and Visual Inference (VI). Given the temporal pyramid constructed from a video, QT builds the question semantics from the coarse-to-fine multimodal co-occurrence between each word and the visual content. Under the guidance of such question-specific semantics, VI infers the visual clues from the local-to-global multi-level interactions between the question and the video. Within each module, we introduce a multimodal attention mechanism to aid the extraction of question-video interactions, with residual connections adopted for the information passing across different levels. Through extensive experiments on three VideoQA datasets, we demonstrate better performances of the proposed method in comparison with the state-of-the-arts. Code available at https://github.com/Trunpm/TPT-for-VideoQA

Introduction

With the advances of deep learning in computer vision and natural language processing (He et al. 2016; Vaswani et al. 2017; Hara, Kataoka, and Satoh 2018), Video Question Answering (VideoQA) receives increasing attention recently, for its broad application in video retrieval, intelligent QA system and automatic drive. In comparison with image question answering (Yang et al. 2016; Wang et al. 2018; Anderson et al. 2018; Shah et al. 2019; Chen et al. 2020), VideoQA is more challenging, which, aside from modeling the semantic correlation between the question and each image, needs to further accurately extract the dynamic interaction between the question and the video.

Most existing methods (Lei et al. 2018; Gao et al. 2019; Jiang et al. 2020; Liu et al. 2020; Cai et al. 2020; Jiang and Han 2020) use recurrent neural networks (RNNs) and their

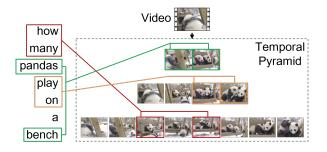


Figure 1: The interaction of the question and the visual content usually happens at multiple temporal scales, as illustrated by the connected pairs of different parts of the question and frames at different levels of the temporal pyramid.

variants to encode the semantic embeddings of the text and spatial features extracted with convolutional neural networks (CNNs) of the video, with spatial-temporal attention mechanisms (Xu et al. 2017; Gao et al. 2018; Yang et al. 2019; Jang et al. 2019) adopted to learn the appearance-motion representations or memory-augmented RNN (Fan et al. 2019; Yin et al. 2020) designed to capture the semantic relation between the text and the video dependent on a larger temporal scale. While these methods achieved competitive results on benchmark datasets, the multi-level interaction between the text and appearance-motion information of the video is largely ignored. Additionally, a deep understanding of the question lacks in studies that used co-attention representation (Li et al. 2019b,a; Jiang and Han 2020; Zha et al. 2019) and memory-augmented co-representation (Fan et al. 2019; Cai et al. 2020), which could further influence the learning of respective visual information. The clue seen from the question has a clear hierarchical structure within the visual information, which suggests the need to distill information at different temporal scales from the video. In the example shown in Fig.1, for understanding the semantics of 'pandas' and 'bench', the informative visual content is found at a coarser level of the temporal pyramid where the global information is sufficient. As the temporal scale increases along the pyramid, visual contents comprising fine-grained and consecutive information are revealed, which are helpful to understand the semantics of 'play on' and 'how many' in the question. This example again suggests that the provision

^{*}Equal contribution. Under review.

Copyright © 2022, Association for the Advancement of Artificial Intelligence (www.aaai.org). All rights reserved.

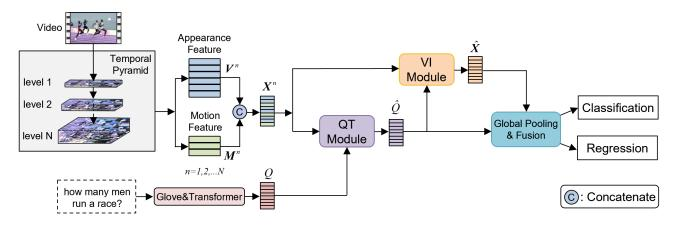


Figure 2: An overview of the proposed TPT model. The temporal pyramid is firstly built from the input video sequence, from which the appearance-motion features are extracted at different temporal scales. The QT module adopts a pyramid transformer to extract the multimodal interaction between the question and the appearance-motion feature, to establish a deep understanding of the question. The VI module, guided by the question semantics, builds the local-to-global visual inference from the visual features at different levels.

of visual contents at different temporal scales contributes to the interaction between the question and the video, for which the use of temporal pyramid could be a practical approach.

Given the above findings, we propose a novel method named Temporal Pyramid Transformer (TPT) model with multimodal interaction for VideoQA. An overview of the model is shown in Fig.2. Our TPT model comprises two modules of Question-specific Transformer (QT) and Visual Inference (VI). For the temporal pyramid constructed from a video, based on the feature sequences at different levels, QT extracts the coarse-to-fine semantic co-occurrence between each word and the video, to acquire the semantic understanding of the question in relation to the video. Thereon, VI extracts the local-to-global compositional semantics between the question and the video, and gradually acquire the visual clue needed for answering. Within these two modules, the transformer architecture is extended to adopt an intralevel multimodal attentional interaction scheme, and interlevel residual connections for information passing. In general, integrating the local information at a fine-grained level and the global information at a coarse level, our model leverages the appearance-motion information of different temporal scales to understand the interaction of the text and the video. Experiments on public benchmark datasets demonstrate the improved performances of our method. Our contributions are three-fold:

- We propose a novel Temporal Pyramid Transformer (TPT) model with multimodal interaction for VideoQA, which enables interaction of the question and the video at different temporal scales.
- We extend the vanilla transformer to adopt a multimodal attention mechanism within each level and residual connections across different levels.
- Through comprehensive experiments on TGIF-QA, MSRVTT-QA, and MSVD-QA datasets, we demonstrate better performances of our method in comparison with the state-of-the-arts.

Related Work

VideoQA. The key to VideoQA is to sort out the complex interaction between the question and the video. (Xu et al. 2017) proposed a method based on Gradually Refined Attention to extract the appearance-motion features using the question as guidance. (Jang et al. 2017) proposed a dual-LSTM approach together with spatio-temporal attention to extract video features for VideoQA. Later on, other attention-based methods proposed to use hierarchical attention network (Zhao et al. 2017; Hasan Chowdhury et al. 2018; Zhao et al. 2018), co-attention representation (Li et al. 2019b,a; Jiang and Han 2020; Zha et al. 2019), and memoryaugmented co-attention models (Fan et al. 2019; Cai et al. 2020) for the extraction of motion-appearance features and question-related interactions. Recently, (Kim et al. 2019) proposed a multistep progressive attention model to prune out irrelevant temporal segments, and a memory network to progressively update the clue to answer. Additionally, some proposed to leverage object detection across the video to acquire fine-grained appearance-question interactions (Huang et al. 2020; Jin et al. 2019). (Zhao et al. 2019; Le et al. 2020; Zhao et al. 2020) proposed to use hierarchical structures for the extraction of question-video interactions from the framelevel and segment-level. (Park, Lee, and Sohn 2021) proposed a multimodal graph structure using the question graph as an intermediate bridge to extract the internal semantic relation between each word and the video. Although competitive results are achieved by these methods, the hierarchical structure of the answering clue existed in the visual information is not explored.

Transformer. As first introduced for neural machine translation, transformer (Vaswani et al. 2017) has achieved outstanding performance using its self-attention mechanism and forward-passing architecture. Given its efficiency in analyzing temporal information, transformer becomes the dominant approach for various NLP tasks (Antoun, Baly,

and Hajj 2020; Wolf et al. 2020). Recent efforts are seen on introducing transformer into the computer vision domain, for applications in object detection (Dai et al. 2021), instance segmentation (Liang et al. 2020), and action recognition (Girdhar et al. 2019). In this paper, we first use a transformer architecture to extract semantic embeddings from the question given the visual information, and further extract the semantic interaction between the question and the video for visual inference.

Method

Given a video \mathcal{V} and the question \mathcal{Q} , the aim of VideoQA is to infer the correct answer a^* from an answer space \mathcal{A} . For open-ended and multi-choice question types, the answer pace \mathcal{A} comprises pre-defined answers and list of candidate answer options, respectively. Usually, VideoQA can be formulated as follows

$$a^* = \operatorname*{arg\,max}_{a \in \mathcal{A}} f_{\theta}(a \mid \mathcal{Q}, \mathcal{V}), \tag{1}$$

where f is the mapping function of a model with trainable parameter θ . As shown in Fig.2, we first build the temporal pyramid from the input video, and extract the appearancemotion features at different levels. Meanwhile, embeddings for the input question is produced. Thereon, we propose a QT module to leverage the question embeddings as queries, to extract the multimodal interaction from the visual features at different levels with a pyramid transformer. As such, we aim to enable a deep understanding of the question embeddings given the relevant visual content. Then, we propose a VI module to finish the visual inference under the guidance of the question semantics. In the end, we combine the features from the two modules to form the final answer output in a classification or regression manner.

Temporal Pyramid and Feature Extraction

Previous works largely ignored the interaction between the text and the video at different temporal scales. In this work, for each input video, we first construct a temporal pyramid that has levels ranging from 1 to N. At different levels, the visual information is stored in different temporal scales. To construct such a temporal pyramid, at n-th level, we split the video input into 2^{n-1} segments, where each segment comprises T frames consecutively sampled from the video following the original temporal order. That is, different levels of the temporal pyramid has different numbers of video segments sampled from the input video. At level n, the group of video segments S^n can be represented as

with

$$\mathbf{S}^{n} = \{\mathbf{s}^{n,1}, \mathbf{s}^{n,2}, ..., \mathbf{s}^{n,2^{n-1}}\},$$
(2)

$$\mathbf{s}^{n,i} = \{\mathbf{I}_{1}^{n,i}, \mathbf{I}_{2}^{n,i}, ..., \mathbf{I}_{T}^{n,i}\}_{i=1}^{2^{n-1}},\tag{3}$$

where $\mathbf{I}_1^{n,i}$ is the first frame of *i*-th video segment at level *n*.

A pre-trained ResNet model (He et al. 2016) is used to extract the appearance feature from such temporal pyramid. For the group of video segments S^n at *n*-th level of the temporal pyramid, the group of extracted frame-wise appearance features V^n can be represented as

$$\mathbf{V}^{n} = \{ \mathbf{v}^{n,i} \mid \mathbf{v}^{n,i} \in \mathcal{R}^{T \times 2048} \}_{i=1}^{2^{n-1}},$$
(4)

with

$$\mathbf{v}^{n,i} = \{ v_t^{n,i} \mid v_t^{n,i} \in \mathcal{R}^{2048} \}_{t=1}^T,$$
(5)

where each appearance feature vector $v_t^{n,i}$ is extracted from the respective frame $\mathbf{I}_t^{n,i}$. Similarly, with a pre-trained 3D ResNet model (Hara, Kataoka, and Satoh 2018), we extract the group of segment-wise motion feature \mathbf{M}^n as

$$\mathbf{M}^{n} = \{ m^{n,i} \mid m^{n,i} \in \mathcal{R}^{2048} \}_{i=1}^{2^{n-1}},$$
(6)

where each motion feature vector $m^{n,i}$ is extracted from the respective video segment $s^{n,i}$.

We use a linear feature transformation layer to map the appearance-motion feature extracted at each level, namely \mathbf{V}^n and \mathbf{M}^n , into a *d*-dimensional feature space. Therein, we have $v_t^{n,i}, m^{n,i} \in \mathcal{R}^d$. After a feature concatenation following the order of video segments in each level, the appearance-motion feature \mathbf{X}^n at *n*-th level can be represented as

$$\mathbf{X}^{n} = \{x_{j}^{n} \mid x_{j}^{n} \in \mathcal{R}^{d}\}_{j=1}^{L_{X}^{n}},\tag{7}$$

where $x_j^n \in \{v_t^{n,i}, m^{n,i}\}$, with total number of appearancemotion features at level *n* being $L_X^n = 2^{n-1}(T+1)$.

For the question and answer candidates, we adopt Glove word embedding method (Pennington, Socher, and Manning 2014) to acquire the 300-dimensional feature embeddings, which is further mapped into a *d*-dimensional space using linear transformation layers. Thereon, a transformer model (Vaswani et al. 2017) is adopted to extract the contextual semantic information between each word in the question, and the answer, respectively. Finally, the acquired representation for the question and answer candidates can be written as

 $\mathcal{Q} = \{q_j \mid q_j \in \mathcal{R}^d\}_{j=1}^{L_Q},$

and

(8)

$$\mathcal{A}^k = \{a_j^k \mid a_j^k \in \mathcal{R}^d\}_{j=1}^{L_A^c},\tag{9}$$

where L_Q and L_A^k are the number of words in the question and k-th answer candidate, respectively.

Question-specific Transformer

Here, we introduce the QT module, which aims to build a deep understanding of the question in relation to the visual content. As shown in Fig.3, the QT module comprises a pyramid transformer structure for the multimodal interaction between the question and the appearance-motion features at different levels. Specifically, at each level, a multimodal transformer block is designed comprising R multimodal transformer layers. Such block is also adopted in the VI module, as described in the next subsection. In order to acquire accurate understanding about the question, the output at a lower level is connected with the next level via an external residual connection, as to leverage the fine-grained

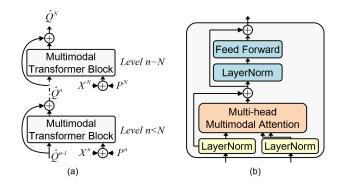


Figure 3: (a) The pyramid of multimodal transformer blocks in the QT module. At level n, the block comprises a stack of R multimodal transformer layers, each as shown in (b).

visual information at higher levels. This also enables the acquisition of video-relevant question semantics. At level n, the appearance-motion feature \mathbf{X}^n is added with the learned positional embedding $\mathbf{P}^n \in \mathcal{R}^{L_X^n \times d}$, in order to maintain the positional information of the video feature sequence. Thereon, for r = 1, 2, ..., R layers of the transformer block at this level, the multimodal output given semantics representation \hat{Q}^{n-1} and \mathbf{X}^n is computed as

 $\hat{O}^{n-1,r} - \mathbf{Z}^{n,r} + \sigma(\mathbf{I} \mathbf{N}(\mathbf{Z}^{n,r}))$

with

$$\hat{\mathcal{Q}}^{n-1,r} = \mathbf{Z}^{n,r} + \sigma(\mathrm{LN}(\mathbf{Z}^{n,r})), \qquad (10)$$

$$\mathbf{Z}^{n,r} = \mathrm{LN}(\hat{\mathcal{Q}}^{n-1,r-1}) + \mathrm{MMA}(\hat{\mathcal{Q}}^{n-1,r-1}, \mathbf{X}^n), \quad (11)$$

where $\hat{\mathcal{Q}}^{n-1,0} = \hat{\mathcal{Q}}^{n-1}$, $\hat{\mathcal{Q}}^{0,0} = \mathcal{Q}$. $\mathbf{Z}^{n,r}$ is the intermediate feature at r-th layer of the block at level n. $LN(\cdot)$ is the layer normalization operation (Xiong et al. 2020), $\sigma(\cdot)$ is the feed forward layer that comprises two linear projections separated by a GELU non-linear activation. The dimension d of each feature matrix stays unchanged across all layers at the same level. $MMA(\cdot)$ is the Multi-head Multimodal Attention layer, with the output at an attention head h being

$$\text{MMA}^{n,h}(\hat{\mathcal{Q}}^{n-1,r-1}, \mathbf{X}^n) = \text{softmax}(\frac{\mathbf{F}_q^h \mathbf{F}_k^{h\top}}{\sqrt{d}}) \mathbf{F}_v^h, \quad (12)$$

where $\mathbf{F}_{q}^{h} = \mathrm{LN}(\hat{\mathcal{Q}}^{n-1,r-1})\mathbf{W}_{q}^{h}$ is the Query, $\mathbf{F}_{k}^{h} = \mathrm{LN}(\mathbf{X}^{n})\mathbf{W}_{k}^{h}$ is the Key, and $\mathbf{F}_{v}^{h} = \mathrm{LN}(\mathbf{X}^{n})\mathbf{W}_{v}^{h}$ is the Value. The final output of MMA at each level n is the concatenation of the feature computed per head, written as

$$MMA^{n} = concat(MMA^{n,1}, ..., MMA^{n,H})\mathbf{W}_{o}, \quad (13)$$

where $\mathbf{W}_q^h, \mathbf{W}_k^h, \mathbf{W}_v^h \in \mathcal{R}^{d \times d/H}$, and $\mathbf{W}_o \in \mathcal{R}^{d \times d}$ are the learnable weight matrices, and H is the total number of attention heads. In short, within the MMA, the question semantics and appearance-motion features are connected, while the semantic co-occurrence of them is extracted using the attention mechanism. Such attentional output is further added with the question semantics via an internal residual connection to form the visual-relevant textual semantic representation across different layers of the transformer

architecture at each level (Equation10). Given the external residual connection, the question semantic output \hat{Q}^n at nth level is computed as

$$\hat{\mathcal{Q}}^n = \hat{\mathcal{Q}}^{n-1,R} + \hat{\mathcal{Q}}^{n-1}.$$
 (14)

Finally, at the N-th level of the QT pyramid, the output for such pyramid is $\hat{Q} = \hat{Q}^N$.

Visual Inference

An essential step of VideoQA is to infer the visual clue within the appearance-motion feature given the semantics of the question. Within the VI module, as shown in Fig.4, a similar pyramid of multimodal transformer blocks is adopted. In comparison to the QT module, given the question semantics representation \hat{Q} , we search the clue to answering across different temporal scales of the appearancemotion feature \mathbf{X}^n . For the pyramid, the representation extracted at a higher level has richer local information, while at a lower level it possesses more complete global information. Here, we conduct a local-to-global search of the visual clues, by connecting the blocks with residual connections from level N to level 1.

In detail, at the level n = N of the pyramid and similar to Equation10 and 11, the multimodal interaction output given the appearance-motion feature \mathbf{X}^N and question semantics input \hat{Q} is computed as

$$\mathbf{X}^{N,r} = \mathbf{Z}^{N,r-1} + \sigma(\mathrm{LN}(\mathbf{Z}^{N,r-1})), \quad (15)$$

with

$$\mathbf{Z}^{N,r-1} = \mathbf{X}^{N,r-1} + \mathrm{MMA}(\mathbf{X}^{N,r-1}, \hat{\mathcal{Q}}), \qquad (16)$$

where each transformer block comprises r = 1, 2, ..., R layers, and $\mathbf{X}^{N,0} = \mathbf{X}^N$. Given the external residual connection, the visual clue output $\hat{\mathbf{X}}^N$ at N-th level is computed as

$$\hat{\mathbf{X}}^N = \mathbf{X}^{N,R} + \mathbf{X}^N.$$
(17)

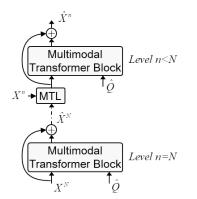


Figure 4: The pyramid of multimodal transformer blocks in the VI module. At level n < N, the visual input to the block is first processed by a single multimodal transformer layer.

From the level n < N, we use a single Multimodal Transformer Layer (MTL) to fuse the visual output $\hat{\mathbf{X}}^{n+1}$ of the last level with the current visual input \mathbf{X}^{n}

$$\tilde{\mathbf{X}}^n = \mathcal{X}^n + \sigma(\mathrm{LN}(\mathcal{X}^n)).$$
(18)

with

$$\mathcal{X}^n = \hat{\mathbf{X}}^{n+1} + \mathrm{MMA}(\mathbf{X}^n, \hat{\mathbf{X}}^{n+1}).$$
(19)

Then, similar to Equation15, 16, and 17, the output of MTL, namely the $\tilde{\mathbf{X}}^n$ and question semantics representation $\hat{\mathcal{Q}}$, is processed by a multimodal transformer block to acquire the visual clue output $\hat{\mathbf{X}}^n$ at this level.

Finally, as shown in Fig.2, an average pooling is applied for the temporal dimension separately on the question semantics representation $\hat{\mathcal{Q}}$ produced by QT module and the visual clue representation $\hat{\mathbf{X}}$ produced by VI module. Then the two feature matrices are concatenated to make the output of TPT model $\bar{\mathbf{O}} \in \mathcal{R}^{2d}$.

Answer Decoding and Loss Computation

Following previous studies (Li et al. 2019b; Jiang et al. 2020; Huang et al. 2020; Fan et al. 2019; Le et al. 2020; Park, Lee, and Sohn 2021), different decoding methods are used according to the types of question. Specifically, we approach an open-ended question as a multi-class classification task, where the answering decoder aims to predict the correct class from the answer space \mathcal{A} . Given the final output $\bar{\mathbf{O}}$ of the TPT model, the probability vector $\mathbf{P} \in \mathcal{R}^{|\mathcal{A}|}$ towards each class is computed as

$$y = \delta(\mathbf{W}^o \mathbf{O} + b^o), \tag{20}$$

$$\mathbf{P} = \operatorname{softmax}(\mathbf{W}^y y + b^y), \tag{21}$$

where \mathbf{W}^{o} , \mathbf{W}^{y} , b^{o} , and b^{y} are the learnable weight matrices and biases of each layer, respectively; $\delta(\cdot)$ is the activation function. The cross-entropy loss is used here.

For the repetition count task, linear regression is adopted to replace the classification function shown in Equation21, the output of which is processed by a rounding function to acquire the integer output. The loss function used here is the Mean Squared Error (MSE).

For multi-choice question types, we use an answer candidate \mathcal{A}^k as input to the TPT model, similar with the question \mathcal{Q} . Therein, the learnable parameters are shared for the processing of the answer and the question. Given the output $\overline{\mathbf{O}}$ conditioned by the question input and $\overline{\mathbf{O}}_a^k$ conditioned by the *k*-th answer candidate, the predicted probability towards the *k*-th answer candidate is computed as

$$y^{k} = \delta(\mathbf{W}^{*}[\bar{\mathbf{O}}; \bar{\mathbf{O}}_{a}^{k}] + b^{*}).$$
(22)

$$p^k = \mathbf{W}^* y^k + b^*. \tag{23}$$

The answer candidate that produces the highest probability p is selected as the final answer for the question. Hinge loss (Gentile and Warmuth 1998), namely $\max(0, 1 + p^k - p^{GT})$, is adopted to compute the loss between the correct answer and the other candidates. p^{GT} is the predicted probability towards the groundtruth answer candidate.

Experiment

Datasets

Three benchmark datasets for VideoQA are adopted for the evaluation, which comprises videos of various lengths and different question types.

TGIF-QA (Jang et al. 2017) is a large-scale dataset for videoQA, which comprises 165K question-answer pairs and 72K animated GIFs. Four types of task are included in this dataset, including *Action*, *Transition* (Trans.), *FrameQA*, and *Count*. Action is a multi-choice task aimed to identify the repetitive actions. Trans. is another multi-choice task for identifying the transition actions before or after a target action. FrameQA is an open-ended task where the answer could be inferred from a single frame of the video (GIF file). Count is a task to count the number of a repetitive action.

MSVD-QA (Xu et al. 2017) comprises 1,970 short clips and 50,505 question-answer pairs, which are divided into five question categories of *what*, *who*, *how*, *when*, and *where*. All of these questions are open-ended.

MSRVTT-QA (Xu et al. 2016) comprises 10K videos and 243K question-answer pairs. The question types are similar to what included in the MSVD-QA dataset. However, the scenario contained in the video is more complex than the above two datasets, with a longer duration of 10-30 seconds.

Implementation Details

Metrics. For multi-choice and open-ended tasks, we use the accuracy to evaluate the performance of a videoQA method. For the Count task in TGIF-QA dataset, we adopt the Mean Squared Error (MSE) between the predicted answer and the answer to evaluate the performance.

Training Details. For all the experiments, we use the official split of training, validation, and testing sets of each dataset. For each input video, as described in an earlier section, a N level temporal pyramid structure is built, with Nset to 3 by default. The number of frames T in each video segment at a level is set to 16 by default. For the multimodal transformer block used in QT and VI modules, the number of layers R is set to 3, the feature dimension d is set to 512, and the number of attentional heads H is set to 8. The number of mini batch size is set to 64. The Adam (Kingma and Ba 2015) optimizer is adopted, with the initial learning rate set to 1e-4, which reduces by half when the loss stops decreasing after every 5 epochs. We set the number of epochs to 50. We implement the method with PyTorch deep learning library on a PC with two GTX 1080 Ti GPUs and memory of 16 GB.

Comparison with the State-of-the-arts

On the TGIF-QA dataset, our method is compared with the methods of ST-TP (Jang et al. 2017), Co-Mem (Gao et al. 2018), PSAC (Li et al. 2019b), HME (Fan et al. 2019), L-GCN (Huang et al. 2020), QueST (Jiang et al. 2020), HCRN

Table 1: Comparison with state-of-the-art methods on TGIF-QA dataset. For the Count task, the lower is better. The best performance is marked in bold per task.

Method	Action	Trans.	FrameQA	Count↓	Reference
ST-TP (Jang et al. 2017)	62.9	69.4	49.5	4.32	CVPR 17
Co-Mem (Gao et al. 2018)	68.2	74.3	51.5	4.10	CVPR 18
PSAC (Li et al. 2019b)	70.4	76.9	55.7	4.27	AAAI 19
HME (Fan et al. 2019)	73.9	77.8	53.8	4.02	CVPR 19
L-GCN (Huang et al. 2020)	74.3	81.1	56.3	3.95	AAAI 20
QueST (Jiang et al. 2020)	75.9	81.0	59.7	4.19	AAAI 20
HCRN (Le et al. 2020)	75.0	81.4	55.9	3.82	CVPR 20
Bridge2Answer (Park, Lee, and Sohn 2021)	75.9	82.6	57.5	3.71	CVPR 21
TPT (ours)	76.6	81.6	57.8	3.63	-

Table 2: Comparison with state-of-the-art methods on MSVD-QA and MSRVTT-QA datasets. The best performance is marked in bold per dataset.

Method	MSVD-QA (Xu et al. 2017)	MSRVTT-QA (Xu et al. 2016)	Reference
AMU (Xu et al. 2017)	32.0	32.5	MM 17
HRA (Hasan Chowdhury et al. 2018)	34.4	35.0	ICIP 18
Co-Mem (Gao et al. 2018)	31,7	31.9	CVPR 18
HME (Fan et al. 2019)	33.7	33.0	CVPR 19
QueST (Jiang et al. 2020)	36.1	34.6	AAAI 20
HCRN (Le et al. 2020)	36.1	35.6	CVPR 20
Bridge2Answer (Park, Lee, and Sohn 2021)	37.2	36.9	CVPR 21
TPT (ours)	38.5	37.7	-

(Le et al. 2020), and Bridge2Answer (Park, Lee, and Sohn 2021). As shown in Table1, our TPT model achieves better results than others on the tasks of Action and Count. The Trans. task particularly relies on the capacity of searching information bidirectionally across the temporal features, for which the modeling of temporal features as graphs seen in (Park, Lee, and Sohn 2021) shows better performance, with our method ranked the 2nd. Additionally, the use of vanilla ResNet for spatial feature extraction in our method poses a certain limitation on capturing detailed spatial information in a single frame, thus a better performance is achieved by (Jiang et al. 2020) that leverages a spatial-temporal attention mechanism for fine-grained spatial understanding. A qualitative example is shown in Fig.5 (a), where our method misunderstands the 'lemon' taking up a small spatial area of the frame as the 'toy'.

Further comparisons with AMU (Xu et al. 2017) and HRA (Hasan Chowdhury et al. 2018) on the MSVD-QA and MSRVTT-QA datasets are conducted, which are more challenging in terms of scenario complexity and video length. Results are listed in Table2. As shown, our TPT model achieves the best performances of 38.5% and 37.7% on both datasets, respectively. We use another video sample (Fig.5 (b)) taken from the MSRVTT-QA dataset to qualitative demonstrate that, given a video with more complex scenario, our model is able to discover informative visual clues appeared at different temporal scales for VideoQA.

Ablation Study

Here, we run several ablation experiments on the TGIF-QA dataset to better understand the impact of different components proposed in our method. We adopt the default TPT



Question: what is the boy in a sweater holding ? Answer: lemon Predict: toy



(a)

Question: how many kids are performing a song? Answer: three Predict: three

(b)

Figure 5: Visualizations of the model's performance on video examples taken from (a) TGIF-QA and (b) MSRVTT-QA datasets, respectively.

model used in the comparison experiment of the last subsection as the basic variant. First, we study the use of the temporal pyramid constructed from the video as the input to the model, in terms of its importance and the impact of different numbers of levels used for different task types. Then, we evaluate the importance of the QT module proposed for better question semantics extraction.

Impact of the Temporal Pyramid. The temporal pyramid is used across the model to establish the multi-level interaction between the appearance-motion feature of the video and the question. Here, we first analyze the impact of us-

Table 3: The impact of the temporal pyramid as input to the model on videoQA in the TGIF-QA dataset. For variants without using the temporal pyramid, the input to the model is the scale-fixed output at the specified single level L of the pyramid. TP=Temporal Pyramid.

Model	Action	Trans.	FrameQA	Count ↓
TPT w/o TP, L=1	74.7	76.5	57.1	4.23
TPT w/o TP, $L=2$	75.5	78.2	57.4	3.92
TPT w/o TP, $L=3$	76.2	79.2	57.3	3.74
TPT (default)	76.6	81.6	57.8	3.63

ing such feature construction strategy. Specifically, while the complete temporal pyramid is removed from the model, the feature output at single levels (i.e., L = 1, or L = 2, or L = 3) is used as the input for the variants. Results are shown in Table3. Without the temporal pyramid, the input of a single temporal scale leads to decrease in performance across all the tasks of the TGIF-QA dataset. Such reduction is more obvious for the tasks of Action, Trans., and Count, where a better visual clue could be searched using the information at different temporal scales. This suggests the importance of using a temporal pyramid structure for the interaction between the appearance-motion information and the question in a global-to-local manner for such diverse tasks in videoQA.

Impact of the Number of Pyramid Levels. The number of levels N of the temporal pyramid determines the *depth* of the interaction between the video content and the question. At a higher level, the number of video frames is bigger so that the interaction becomes fine-grained. Therein, however, the information redundancy and noise inference become more obvious. On the other hand, at a lower level, the appearance-motion feature preserves better global information. However, the local information is lost therein, which could be harmful for the task like Count in the TGIF-QA dataset. Here, we change the number of levels N used for the temporal pyramid as input to the model. Results are shown in Table4. As shown, the performance of the model on different tasks reacts differently towards the increase of the number of pyramid levels N. The performance on FrameQA fluctuates very little with the increase of pyramid levels, which may suggest that the global information at lower levels is sufficient for the task. The performance on Count is improved, as finer appearance-motion feature is acquired with more frames available at higher levels. Such is also the case for the Action task. The performance on the Trans. task, on

Table 4: The impact of different numbers of level N of the temporal pyramid as the input on videoQA in the TGIF-QA dataset.

Parameter N	Action	Trans.	FrameQA	Count ↓
N = 1	75.7	78.3	56.8	4.22
N = 2	76.2	79.6	57.7	3.98
N = 3	76.6	81.6	57.8	3.63
N = 4	76.6	80.2	57.7	3.62

Table 5: The impact of the QT module for question understanding on VideoQA in the TGIF-QA dataset.

Model	Action	Trans.	FrameQA	Count.↓
TPT w/o QT	76.2	79.9	57.5	3.67
TPT (default)	76.6	81.6	57.8	3.63

the other hand, seems to be more dependent on the balance between insufficient visual information and redundancy. In general, the visual information provided by the temporal pyramid at different levels offers visual clues with different granularity. Thus, for different tasks, a match between the number of levels and the question type should be considered.

Impact of the QT module. The QT module is proposed to enable an accurate understanding of the textual question in relation to the visual content, which is essential for videoQA. In this experiment, the QT module is removed from the model, while the question semantic output \hat{Q} is replaced with the embedded question representation Q directly. As shown in Table5, the performance of the model drops for all the tasks in the TGIF-QA dataset. Such result suggests the importance of building semantic understanding of the question in relation to the visual input, while the feature embedding produced solely from the question itself is less informative.

Conclusion

In this paper, we proposed a novel Temporal Pyramid Transformer (TPT) model with multimodal interaction for videoQA, which comprises QT and VI modules for better question understanding and visual inference, respectively. In detail, under the guidance of the original question embeddings, the QT module acquires the visual-relevant question semantics from the temporal pyramid of the appearancemotion features. Thereon, the VI module further searches the visual clue from the feature pyramid. For both modules, we proposed a multimodal transformer architecture to help extract the multi-level interaction information, and used residual connections to communicate the information across different levels of the respective pyramid. Comparison experiments on three benchmark datasets demonstrated the advantage of our method against the state-of-the-arts. While the ablation experiments generally justified the overall design of the model, we particularly found that the number of levels used for the pyramid shall be adjusted according to the task type, as to reach a balance between insufficient visual information and redundancy.

Future works may try to improve the capacity of the appearance feature extraction of the model for better capturing small targets in the image. Additionally, one may modify the temporal processing strategy, e.g. to enable a bidirectional search, for informative events that could exist at different temporal positions of the same scale.

References

Anderson, P.; He, X.; Buehler, C.; Teney, D.; Johnson, M.; Gould, S.; and Zhang, L. 2018. Bottom-Up and Top-Down Attention for Image Captioning and Visual Question Answering. In *Proceedings of the IEEE Conference on Computer Vision and Pattern Recognition (CVPR)*.

Antoun, W.; Baly, F.; and Hajj, H. M. 2020. AraBERT: Transformer-based Model for Arabic Language Understanding. *CoRR*, abs/2003.00104.

Cai, J.; Yuan, C.; Shi, C.; Li, L.; and Shan, Y. 2020. Feature Augmented Memory with Global Attention Network for VideoQA. In *Twenty-Ninth International Joint Conference on Artificial Intelligence and Seventeenth Pacific Rim International Conference on Artificial Intelligence IJCAI-PRICAI-20.*

Chen, L.; Yan, X.; Xiao, J.; Zhang, H.; Pu, S.; and Zhuang, Y. 2020. Counterfactual Samples Synthesizing for Robust Visual Question Answering. In *Proceedings of the IEEE/CVF Conference on Computer Vision and Pattern Recognition (CVPR).*

Dai, Z.; Cai, B.; Lin, Y.; and Chen, J. 2021. UP-DETR: Unsupervised Pre-Training for Object Detection With Transformers. In *Proceedings of the IEEE/CVF Conference on Computer Vision and Pattern Recognition (CVPR)*, 1601– 1610.

Fan, C.; Zhang, X.; Zhang, S.; Wang, W.; Zhang, C.; and Huang, H. 2019. Heterogeneous Memory Enhanced Multimodal Attention Model for Video Question Answering. In *Proceedings of the IEEE/CVF Conference on Computer Vision and Pattern Recognition (CVPR).*

Gao, J.; Ge, R.; Chen, K.; and Nevatia, R. 2018. Motion-Appearance Co-Memory Networks for Video Question Answering. In *Proceedings of the IEEE Conference on Computer Vision and Pattern Recognition (CVPR)*.

Gao, L.; Zeng, P.; Song, J.; Li, Y.-F.; Liu, W.; Mei, T.; and Shen, H. T. 2019. Structured Two-Stream Attention Network for Video Question Answering. *Proceedings of the AAAI Conference on Artificial Intelligence*, 33(01): 6391– 6398.

Gentile, C.; and Warmuth, M. K. 1998. Linear Hinge Loss and Average Margin. In *Proceedings of the 11th International Conference on Neural Information Processing Systems*, NIPS'98, 225–231. Cambridge, MA, USA: MIT Press.

Girdhar, R.; Carreira, J.; Doersch, C.; and Zisserman, A. 2019. Video Action Transformer Network. In *Proceedings* of the IEEE/CVF Conference on Computer Vision and Pattern Recognition (CVPR).

Hara, K.; Kataoka, H.; and Satoh, Y. 2018. Can Spatiotemporal 3D CNNs Retrace the History of 2D CNNs and ImageNet? In *Proceedings of the IEEE Conference on Computer Vision and Pattern Recognition (CVPR).*

Hasan Chowdhury, M. I.; Nguyen, K.; Sridharan, S.; and Fookes, C. 2018. Hierarchical Relational Attention for Video Question Answering. In 2018 25th IEEE International Conference on Image Processing (ICIP), 599–603.

He, K.; Zhang, X.; Ren, S.; and Sun, J. 2016. Deep Residual Learning for Image Recognition. In *Proceedings of the IEEE Conference on Computer Vision and Pattern Recognition (CVPR)*.

Huang, D.; Chen, P.; Zeng, R.; Du, Q.; Tan, M.; and Gan, C. 2020. Location-Aware Graph Convolutional Networks for Video Question Answering. *Proceedings of the AAAI Conference on Artificial Intelligence*, 34(07): 11021–11028.

Jang, Y.; Song, Y.; Kim, C. D.; Yu, Y.; Kim, Y.; and Kim, G. 2019. Video Question Answering with Spatio-Temporal Reasoning. *Int. J. Comput. Vis.*, 127(10): 1385–1412.

Jang, Y.; Song, Y.; Yu, Y.; Kim, Y.; and Kim, G. 2017. TGIF-QA: Toward Spatio-Temporal Reasoning in Visual Question Answering. In *Proceedings of the IEEE Conference on Computer Vision and Pattern Recognition (CVPR)*.

Jiang, J.; Chen, Z.; Lin, H.; Zhao, X.; and Gao, Y. 2020. Divide and Conquer: Question-Guided Spatio-Temporal Contextual Attention for Video Question Answering. *Proceedings of the AAAI Conference on Artificial Intelligence*, 34(07): 11101–11108.

Jiang, P.; and Han, Y. 2020. Reasoning with Heterogeneous Graph Alignment for Video Question Answering. *Proceedings of the AAAI Conference on Artificial Intelligence*, 34(07): 11109–11116.

Jin, W.; Zhao, Z.; Gu, M.; Yu, J.; Xiao, J.; and Zhuang, Y. 2019. Multi-Interaction Network with Object Relation for Video Question Answering. In *Proceedings of the 27th ACM International Conference on Multimedia*, MM '19, 1193–1201. New York, NY, USA: Association for Computing Machinery.

Kim, J.; Ma, M.; Kim, K.; Kim, S.; and Yoo, C. D. 2019. Progressive Attention Memory Network for Movie Story Question Answering. In *Proceedings of the IEEE/CVF Conference on Computer Vision and Pattern Recognition* (*CVPR*).

Kingma, D. P.; and Ba, J. 2015. Adam: A Method for Stochastic Optimization. In *ICLR (Poster)*.

Le, T. M.; Le, V.; Venkatesh, S.; and Tran, T. 2020. Hierarchical Conditional Relation Networks for Video Question Answering. In *Proceedings of the IEEE/CVF Conference on Computer Vision and Pattern Recognition (CVPR)*.

Lei, J.; Yu, L.; Bansal, M.; and Berg, T. L. 2018. TVQA: Localized, Compositional Video Question Answering. In *EMNLP*, 1369–1379.

Li, X.; Gao, L.; Wang, X.; Liu, W.; Xu, X.; Shen, H. T.; and Song, J. 2019a. Learnable Aggregating Net with Diversity Learning for Video Question Answering. In *Proceedings of the 27th ACM International Conference on Multimedia*, number 9 in MM '19, 1166–1174. New York, NY, USA: Association for Computing Machinery.

Li, X.; Song, J.; Gao, L.; Liu, X.; Huang, W.; He, X.; and Gan, C. 2019b. Beyond RNNs: Positional Self-Attention with Co-Attention for Video Question Answering. *Proceedings of the AAAI Conference on Artificial Intelligence*, 33(01): 8658–8665.

Liang, J.; Homayounfar, N.; Ma, W.-C.; Xiong, Y.; Hu, R.; and Urtasun, R. 2020. PolyTransform: Deep Polygon Transformer for Instance Segmentation. In *Proceedings of the IEEE/CVF Conference on Computer Vision and Pattern Recognition (CVPR)*.

Liu, F.; Liu, J.; Zhu, X.; Hong, R.; and Lu, H. 2020. Dual Hierarchical Temporal Convolutional Network with QA-Aware Dynamic Normalization for Video Story Question Answering. In *Proceedings of the 28th ACM International Conference on Multimedia*, MM '20, 4253–4261. New York, NY, USA: Association for Computing Machinery.

Park, J.; Lee, J.; and Sohn, K. 2021. Bridge To Answer: Structure-Aware Graph Interaction Network for Video Question Answering. In *Proceedings of the IEEE/CVF Conference on Computer Vision and Pattern Recognition* (*CVPR*), 15526–15535.

Pennington, J.; Socher, R.; and Manning, C. 2014. GloVe: Global Vectors for Word Representation. In *Proceedings* of the 2014 Conference on Empirical Methods in Natural Language Processing (EMNLP), 1532–1543. Doha, Qatar: Association for Computational Linguistics.

Shah, S.; Mishra, A.; Yadati, N.; and Talukdar, P. P. 2019. KVQA: Knowledge-Aware Visual Question Answering. *Proceedings of the AAAI Conference on Artificial Intelligence*, 33(01): 8876–8884.

Vaswani, A.; Shazeer, N.; Parmar, N.; Uszkoreit, J.; Jones, L.; Gomez, A. N.; Kaiser, L.; and Polosukhin, I. 2017. Attention is All you Need. In *NIPS*, 6000–6010.

Wang, P.; Wu, Q.; Shen, C.; Dick, A.; and van den Hengel, A. 2018. FVQA: Fact-Based Visual Question Answering. *IEEE Transactions on Pattern Analysis and Machine Intelligence*, 40(10): 2413–2427.

Wolf, T.; Debut, L.; Sanh, V.; Chaumond, J.; Delangue, C.; Moi, A.; Cistac, P.; Rault, T.; Louf, R.; Funtowicz, M.; Davison, J.; Shleifer, S.; von Platen, P.; Ma, C.; Jernite, Y.; Plu, J.; Xu, C.; Le Scao, T.; Gugger, S.; Drame, M.; Lhoest, Q.; and Rush, A. 2020. Transformers: State-of-the-Art Natural Language Processing. In *Proceedings of the 2020 Conference on Empirical Methods in Natural Language Processing: System Demonstrations*, 38–45. Online: Association for Computational Linguistics.

Xiong, R.; Yang, Y.; He, D.; Zheng, K.; Zheng, S.; Xing, C.; Zhang, H.; Lan, Y.; Wang, L.; and Liu, T. 2020. On Layer Normalization in the Transformer Architecture. In *Proceedings of the 37th International Conference on Machine Learning*, volume 119 of *Proceedings of Machine Learning Research*, 10524–10533. PMLR.

Xu, D.; Zhao, Z.; Xiao, J.; Wu, F.; Zhang, H.; He, X.; and Zhuang, Y. 2017. Video Question Answering via Gradually Refined Attention over Appearance and Motion. In *Proceedings of the 25th ACM International Conference on Multimedia*, number 9 in MM '17, 1645–1653. New York, NY, USA: Association for Computing Machinery.

Xu, J.; Mei, T.; Yao, T.; and Rui, Y. 2016. MSR-VTT: A Large Video Description Dataset for Bridging Video and Language. In 2016 IEEE Conference on Computer Vision and Pattern Recognition (CVPR), 5288–5296.

Yang, T.; Zha, Z.-J.; Xie, H.; Wang, M.; and Zhang, H. 2019. Question-Aware Tube-Switch Network for Video Question Answering. In *Proceedings of the 27th ACM International Conference on Multimedia*, MM '19, 1184–1192. New York, NY, USA: Association for Computing Machinery.

Yang, Z.; He, X.; Gao, J.; Deng, L.; and Smola, A. 2016. Stacked Attention Networks for Image Question Answering. In *Proceedings of the IEEE Conference on Computer Vision and Pattern Recognition (CVPR).*

Yin, C.; Tang, J.; Xu, Z.; and Wang, Y. 2020. Memory Augmented Deep Recurrent Neural Network for Video Question Answering. *IEEE Transactions on Neural Networks and Learning Systems*, 31(9): 3159–3167.

Zha, Z.-J.; Liu, J.; Yang, T.; and Zhang, Y. 2019. Spatiotemporal-Textual Co-Attention Network for Video Question Answering. *ACM Trans. Multimedia Comput. Commun. Appl.*, 15(2s).

Zhao, Z.; Jiang, X.; Cai, D.; Xiao, J.; He, X.; and Pu, S. 2018. Multi-Turn Video Question Answering via Multi-Stream Hierarchical Attention Context Network. In *IJCAI*, 3690–3696.

Zhao, Z.; Xiao, S.; Song, Z.; Lu, C.; Xiao, J.; and Zhuang, Y. 2020. Open-Ended Video Question Answering via Multi-Modal Conditional Adversarial Networks. *IEEE Transactions on Image Processing*, 29: 3859–3870.

Zhao, Z.; Yang, Q.; Cai, D.; He, X.; and Zhuang, Y. 2017. Video Question Answering via Hierarchical Spatio-Temporal Attention Networks. In *Proceedings of the 26th International Joint Conference on Artificial Intelligence*, IJ-CAI'17, 3518–3524. AAAI Press.

Zhao, Z.; Zhang, Z.; Xiao, S.; Xiao, Z.; Yan, X.; Yu, J.; Cai, D.; and Wu, F. 2019. Long-Form Video Question Answering via Dynamic Hierarchical Reinforced Networks. *IEEE Transactions on Image Processing*, 28(12): 5939–5952.

Acknowledgments

This work is funded by the National Natural Science Foundation of China (Grant No. 61806185). Chongyang Wang is supported by the UCL Overseas Research Scholarship (ORS) and Graduate Research Scholarship (GRS).