Shuai D. Han¹ Jingjin Yu¹

Abstract—We perform a systematic exploration of the principle of Space Utilization Optimization (SUO) as a heuristic for planning better individual paths in a decoupled multirobot path planner, with applications to both one-shot and life-long multi-robot path planning problems. We show that the decentralized heuristic set, SU-I, preserves single path optimality and significantly reduces congestion that naturally happens when many paths are planned without coordination. Integration of SU-I into complete planners brings dramatic reductions in computation time due to the significantly reduced number of conflicts and leads to sizable solution optimality gains in diverse evaluation scenarios with medium and large maps, for both one-shot and life-long problem settings.

I. INTRODUCTION

Recent years have witnessed a dramatic acceleration in the deployment of multi-robot systems for general logistic tasks [1], especially in the domain of shipping and warehousing [2]. Fast-paced expansion is predicted across the board, with the warehouse domain alone expecting a 14% year-over-year growth in the next five years [3]. This in turn demands the push for enhancing the scalability of multiagent and multi-robot systems, which in the end boils down to achieving the maximum possible output attainable. Holding other variables constant, maximizing system throughput is most readily achieved by increasing robot density and plan optimality, which calls for faster and better computational methods for Multi-Robot Path Planning (MPP) and Life-long Multi-Robot Path Planning (LMPP) problems.

Toward the development of more efficient and higher performance multi-robot systems catering to the rapidly growing need of automation, in this work, following the decoupled planning paradigm [4], we perform a systematic study of an intuitive principle for the design of better performing heuristics for MPP. The decoupled setting generally involves two planning phases, where the first phase plans individual robot paths ignoring other robots and the second one resolves robot-robot conflicts within some spatio-temporal window. Traditionally, this phase is executed by running single robot path plannings ignoring other robots. The *Space Utilization Optimization* (SUO) principle tackles the first planning phase, seeking to make robots use the free space "evenly".

Based on vertex, edge, and temporal usage information, SU-I, as our implementation of the SUO principle, builds a global heuristic that tracks how the free space is being used among all participating robots. We then exploit applying SU-I as both an *estimated cost-to-go*, for reducing congestion, and as part of the *cost-to-come*, for reducing conflicts along the entire robot path. Theoretically, we prove that SU-I does not compromise individual path optimality while simultaneously achieves its design goal of providing better space utilization. In practice, SU-I leads to significant improvement in initial path quality, resulting in over 40% reduction of path conflicts.

The introduction of SU-I brings notable improvement to a multitude of MPP and LMPP benchmarks. SU-I, which may be applied as an orthogonal heuristic to many MPP algorithms, leads to sizable gains in both computation time and solution optimality when combined with efficient methods for the second phase of a decouple planner for path scheduling, like DDM [5] and ECBS [6]. For example, using SU-I with the database-driven collision resolution from [5] leads to 15%+ reduction in computation time and improves solution optimality by roughly 25%. For LMPP, SU-I, with additional planning horizon management, could reduce the computation time of a state-of-the-art methods [7] by more than 65%, while keeping the same level of optimality.

Related Work. Multi-Robot Path Planning (MPP), or equivalently, Multi-Agent Path Finding (MAPF) [8], has been actively studied for decades from many angles including computational complexity and effective algorithm design [4], [9], [10]. Until a few years back, studies on MPP focus mainly on *one-shot* or *static* problems, where n robots are to reach n specific goals. Many algorithms for computing highquality or optimal solutions have been proposed. Decoupled solutions [4] dominate the algorithmic attack, with methods using techniques including independence detection [11], subdimensional expansion [12], conflict-based search [13], [14], among others. Methods have also been proposed through the reduction to other problems including satisfiability (SAT) [15], Answer Set Programming (ASP) [16], and multi-commodity flow [17]. There also exists prioritized methods [18]-[21] and a divide-and-conquer approach [22] which achieve good scalability but at the cost of either completeness or optimality. In [23], an any time algorithm is proposed to quickly find a feasible solution, which is subsequently improved. A learningassisted approach [24] has been developed to automatically select the algorithm for solving MPP challenges.

With the rise of multi-robot applications in the logistics domain [2], *dynamic* or *life-long* MPP variants, or LMPP, have attracted attentions in the past few years. Recent work has focused on dynamic warehouse setups, pursuing both better planning algorithms [25] and robust execution schedules [26]. Prioritized planning method with a flexible priority sequence has also been developed [27].

The general idea behind the SUO principle, better usage of the shared free space, has been explored under both single and multi-robot settings. For single robot exploring a obstacleladen domain, a path ensemble can increase the chance of succeeding in finding a longer horizon plan [28], [29]. Similar to what we explore in the current study, path diversity

¹S. D. Han and J. Yu are with the Department of Computer Science, Rutgers University. Emails: {shuai.han, jingjin.yu}@rutgers.edu.

is just one of the relevant factors in MPP resolution [30]. Survivability is also examined under a probabilistic framework for multi-robot systems [31]. Under a similar context, a heuristic based on path conflicts expedites the solution process of an MPP algorithm [6].

Despite the fact that the SUO principle is intuitive, to our knowledge, our exploitation of the principle, building on our initial work [5], makes novel contributions to the field. In contrast to [5], this study (*i*) thoroughly exploits the SUO principle with the introduction of the SU-I heuristics with a number of variations; (*ii*) proves SU-I's collision avoidance property: it finds the shortest paths while minimizes certain collision-based metrics; (*iii*) integrates SUO to MPP and LMPP algorithms and empirically shows that using SU-I benefits both computation time and solution optimality.

II. PRELIMINARIES

A. Problem Statement

Multi-Robot Path Planning (MPP) tasks to find collisionfree paths that efficiently route robots. Consider an undirected graph $\mathcal{G}(V, E)$ and n robots with start configuration $S = \{s_1, \ldots, s_n\} \subseteq V$ and goal configuration $G = \{g_1, \ldots, g_n\} \subseteq V$. Each robot has start and goal vertices s_i, g_i . We define a *path* for robot i as a map $P_i : \mathbb{N} \to V$ where \mathbb{N} is the set of non-negative integers. A feasible P_i must be a sequence of vertices that connects s_i and $g_i: 1$) $P_i(0) = s_i; 2) \exists T_i \in \mathbb{N}$, s.t. $\forall t \geq T_i, P_i(t) = g_i; 3) \forall t > 0$, $P_i(t) = P_i(t-1)$ or $(P_i(t), P_i(t-1)) \in E$.

Here, we first define the single robot version of the problem.

Problem 1. Single-Robot Path Planning (SPP). Given \mathcal{G}, s, g , find a feasible path P.

Following the feasibility definition of P_i , we denote T_i as the *length* of P_i . We call P_i the *shortest path* for robot i if and only if it minimizes T_i . Given a set of paths $\{P_1, \ldots, P_n\}$ for all robots, we call them *collision-free* if and only if there are no simultaneous occupancy of the same vertex or edge. That is, $\forall 1 \le i < j \le n$, P_i, P_j must satisfy: 1) $\forall t \ge 0$, $P_i(t) \ne$ $P_j(t)$; 2) $\forall t > 0$, $(P_i(t-1), P_i(t)) \ne (P_j(t), P_j(t-1))$.

We say paths are *independent* if they are feasible single robot paths but not necessarily collision-free.

The traditional one-shot MPP problem is defined as

Problem 2. Multi-Robot Path Planning (MPP). Given \mathcal{G}, S, G , find a collision-free path set $\{P_1, \ldots, P_n\}$.

An *optimal* solution for MPP may minimize the *makespan* $\max_{1 \le i \le n} |T_i|$ or *sum-of-cost* $\sum_{1 < i < n} T_i$.

Apart from MPP, we also study the *life-long* variation LMPP where each robot has a list of goal vertices. We denote the goal configuration as $\mathbf{G} = \{\mathbf{g}_1, \ldots, \mathbf{g}_n\}$ where $\mathbf{g}_i = (g_i^1, g_i^2, \ldots)$. Here, g_i^k is the k-th goal in robot i's goal list \mathbf{g}_i . Note that for an actual LMPP instance, \mathbf{g}_i is often a list that is constantly updated. In LMPP, the second condition for a feasible path P_i becomes: 2) $\exists T_i^1 < T_i^2 < \cdots \in \mathbb{N}$, s.t. $P_i(T_i^k) = g_i^k$.

With all other conditions inherited from MPP, we have

Problem 3. Life-long Multi-Robot Path Planning (LMPP). Given $\mathcal{G}, S, \mathbf{G}$, find a collision-free path set $\{P_1, \ldots, P_n\}$. LMPP algorithms often optimizes *throughput*, i.e., the average number of goal reaches in a unit time step. Given a large $T \in \mathbb{N}$, the throughput can be expressed by $(\sum_{1 \le i \le n} \arg \max_k (T_i^k | T_i^k \le T))/T$.

For practicality and simplifying explanation, we assume \mathcal{G} is a 4-connected grid. All algorithms and heuristics proposed in this paper apply to arbitrary graphs.

B. Importance of SPP in Solving MPP and LMPP

Solving SPP is a stepping stone toward MPP and LMPP. Many MPP solvers incorporate SPP planners as sub-routines, e.g., decoupled planners generally use a two-phase approach to first plan independent paths and then resolve collisions. Such methodologies are popular for two reasons. First, unlike multi-robot planning which is hard to optimize [32], SPP has been thoroughly studied and can be solved efficiently and optimally using A* search with simple heuristics. Second, in a practical setting with relatively low robot density, usually only small sub-groups of robots have local interactions at any given time, which can be quickly resolved.

However, such a two-phase approach tends to overuse parts of the free space while leaving other parts underutilized. To demonstrate the effect, we plan shortest paths from the top left corner to the bottom right corner on a 7×7 grid with rendemized node exploration and rendem



randomized node exploration and randomized tie-breaking. The shades of cells in the figure visualizes the probability a cell is to be used. The paths concentrate along the diagonal connecting the two corners, leaving the top right and bottom left corners underutilized. This effect gets more pronounced when obstacles exist and the available path choices are limited.

LMPP, more general and practical than MPP, is often solved iteratively using existing MPP algorithms. Thus, unbalanced graph utilization issue also negatively impacts LMPP solvers.

III. SUO: PRINCIPLES AND IMPLEMENTATION A. Optimizing Space Utilization: Principles

From the discussion in Section II-B, robots' individual paths should be spread "evenly" across the free space to reduce congestion. We call this idea the *Space Utilization Optimization (SUO) principle*. In this work, we develop *a first SUO implementation*, SU-I (SU-First), which serves as a global heuristic to help generate independent paths for MPP/LMPP algorithms to better utilize graph resources. The example in Fig. 1 demonstrates that SU-I could potentially enhance both computational efficiency and optimality.

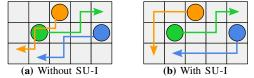


Fig. 1: Two sets of individual paths in a 5×3 grid. The robots' start configuration is shown as colored disks. The planned individual paths are drawn as colored lines. (a) Randomly generated paths may result in congestion. (b) When using SU-I, which "spreads out" the robots' paths, the number of conflicts is reduced.

In SU-I, each path uses vertex, edge, and temporal information from other paths to avoid more congested areas

or to reduce the sum of conflicts along the path. SU-I improves upon its predecessor [5] which only considered vertex information. In Appendix I, we use several examples to highlight the essence of vertex, edge, and temporal information when applying SUO.

B. Path Planning with SU-I: High Level Procedure

We now describe the implementation of SU-I, including theoretical guarantees and evaluation results to show that SU-I with the proposed path planning procedure indeed optimizes space utilization. Since LMPP algorithms are often based on MPP solvers, we only describe SU-I in the context of MPP; SU-I is directly applicable to LMPP.

A	lgorithm	1:	Generate	independent	paths	with	SU-I

 $\begin{array}{c|c} \text{Input: Graph } \mathcal{G}, \ n \ \text{robots with starts } S \ \text{and goals } G \\ \textbf{1} \ \pi \leftarrow \text{GETORDERBYDISTANCETOGOAL}(\mathcal{G}, S, G) \\ \textbf{2} \ S \leftarrow \pi(S), G \leftarrow \pi(G) \\ \textbf{3} \ \text{for } 1 \leq i \leq n \ \text{do} \ P_i \leftarrow \text{None} \\ \textbf{4} \ \text{for number of planning iterations } r \ \text{do} \\ \textbf{5} \ & \left| \begin{array}{c} \text{for } 1 \leq i \leq n \ \text{do} \\ \textbf{6} \\ \mathcal{T} \leftarrow \text{BUILDSUO}(P_1, \dots, P_{i-1}, P_{i+1}, \dots, P_n) \\ P_i \leftarrow \text{FINDPATH}(\mathcal{G}, s_i, g_i, \mathcal{T}) \\ \textbf{8} \ \text{return } \pi^{-1}(P_1, \dots, P_n) \end{array} \right| \end{array}$

Alg. 1 shows the high level procedure that uses SU-I to generate individual paths. In lines 1-2, robots are sorted in *descending* distance-to-goal order. Then, paths for the robots are planned sequentially (lines 5-7) while using SU-I to avoid previously planned paths. The rationale for the descending ordering is that planning longer paths first helps quickly collect graph utilization information. As indicated in line 4, the path planning procedure is repeated for r iterations as more iterations capture the space utilization more accurately, improving the collision avoidance. Both robot ordering and number of iterations are tested in Section V.

C. SU-I Heuristic Construction and Computation

At line 6, before each time we call SPP planner, BUILD-SUO first builds an SU-I lookup table \mathcal{T} to memorize the space usage of existing paths. Denoting $\mathcal{T}(v,t)$ (resp. $\mathcal{T}(v_1, v_2, t)$) as the expected usage of vertex v (resp. directed edge v_1, v_2) at time step t, \mathcal{T} aggregates vertex, edge, and temporal information over all BUILDSUO input paths:

$$\mathcal{T}(v,t) = \sum_{P} [(v) \leq P_i],$$

$$\mathcal{T}(v_1, v_2, t) = \sum_{P} [(v_1, v_2) \leq P_i].$$

Here, $[\cdot]$ on the right hand side of the equations is an *indicator* variable: it is 1 if the expression inside is true, otherwise it takes 0. We use \leq to denote a sub-sequence relationship.

SU-I is mainly used to generate initial paths for MPP algorithms. Since the initial paths can be modified (e.g. delayed or diverted for collision avoidance) in a full MPP algorithm, we add integer parameters $\alpha_L \ge 0$ and $\alpha_H \ge 0$ to reason about graph usage in adjacent time steps and handle robot movement uncertainty:

$$\mathcal{T}(v,t) = \sum_{P} [(v) \preceq P(t - \alpha_H : t + \alpha_L)],$$

$$\mathcal{T}(v_1, v_2, t) = \sum_{P} [(v_1, v_2) \preceq P(t - \alpha_H : t + \alpha_L)]$$

For each path, the occupancy of graph utility at time t can now expand its influence to time steps in $(t-\alpha_L, t+\alpha_H)$. The values of α_L, α_H are empirically determined based on the MPP algorithm itself; in Section V, we observe that such an temporal reasoning feature delivers better collision avoidance results when the movement of robots is uncertain.

We use \mathcal{T} to calculate SU-I heuristic and then use it during SPP path planning (line 7). Given a state transition (v_1, v_2, t) which means the robot moves from vertex v_1 to vertex v_2 at time t, the SU-I heuristic value is

$$H_{\text{SU-I}}(v_1, v_2, t) = \beta_v \frac{\mathcal{T}(v_2, t)}{n} + \beta_e \frac{\mathcal{T}(v_2, v_1, t)}{n}$$

Here, the first term indicates the amount of vertex conflicts the robot may encounter for the inferred state transition, while the second term is associated with head-to-head edge collisions. Parameters $\beta_v, \beta_e > 0$ are used to balance between vertex and edge information; $\beta_v + \beta_e = 1$. When each vertex/edge in the graph is visited for at most once by each single robot path, we have

Lemma III.1. When $\beta_v + \beta_e = 1$, $0 \le H_{\text{SU-I}}(\cdot) < 1$.

The condition $H_{SU-I}(\cdot) < 1$ is essential for SU-I to behave as a tie-breaker, which facilitates a good balance between single path optimality and congestion avoidance.

Remark 1. A special case for constructing \mathcal{T} is to ignore temporal information, i.e., instead of using (v, t) and (v_1, v_2, t) as lookup table keys, we use (v) and (v_1, v_2) . Thus, $\mathcal{T}(v)$ (resp., $\mathcal{T}(v_1, v_2)$) simply records the total number of times the vertex v (resp., the edge (v_1, v_2)) is used by the existing paths. This leads to smaller lookup tables but potentially worse collision avoidance as a result.

Remark 2. Note that for the actual implementation, in Alg. 1, line 6, \mathcal{T} is not re-constructed but updated based on the previous iteration which makes the computational complexity for the construction step $O(|P|(\alpha_L + \alpha_H))$.

Line 7 uses standard A* to find a path from s_i to g_i . In the next two subsections, we discuss two ways to integrate SU-I into A*. For simplicity, we now assume SU-I only uses vertex information (i.e., $\beta_v = 1, \beta_e = 0$) without temporal information (see Remark 1), unless otherwise specified.

D. SU-I as Part of Estimated Cost-To-Go

We use $H_{\text{short}}(v, g_i)$ to denote the shortest path distance between v and g_i in \mathcal{G} . $H_{\text{short}}(v, g_i)$ is graph-dependent and can be calculated before path planning. For a grid without obstacles, $H_{\text{short}}(v, g_i)$ is the Manhattan distance heuristic. The heuristic we use in A* search is

$$\mathcal{H}(v) = H_{\text{short}}(v, g_i) + H_{\text{SU-I}}(v).$$

Lemma III.2. A path planned using A^* search with \mathcal{H} as heuristic is a shortest path from s_i to g_i .

 \mathcal{H} not only ensures a shortest path is found; the path also *minimizes the maximum single step conflict*. Given path P_i , its maximum single step conflict can be represented as

$$C_{\text{single}}(P_i) = \max_{0 < t < |P_i|} \mathcal{T}[P_i(t)].$$

Lemma III.3. A path P_i planned using A^* search with \mathcal{H} heuristic is a shortest path minimizing $C_{\text{single}}(P_i)$.

Now, given paths P_1, \ldots, P_n returned from Alg. 1, denoting the maximum conflict on a single vertex as

$$\mathcal{C}_{\text{single}} = \max_{v \in \mathcal{G}} \sum_{1 \le i \le n} [v \in Im(P_i)],$$

we reach the following property.

Lemma III.4. *C*_{single} cannot increase after the first SU-I planning iteration.

Proof. See Appendix II.

Lemma III.4 directly leads to the following theorem.

Theorem III.1. C_{single} will converge as the number of planning iterations increases.

E. SU-I as Part of Cost-To-Come

With the default transition cost as 1 for all states during A^* search, when aggregating SU-I it into cost-to-come. we define the new transition cost leading to vertex v as

$$C(v) = 1 + H_{\text{SU-I}}(v) / (\max_{1 \le i \le n} H_{\text{short}}(s_i, g_i) + 1)$$

The collision avoidance property of using SU-I with cost-tocome is different from that of using SU-I with cost-to-go, We hereby define the number of vertex collisions on P_i as

$$C_{\text{path}}(P_i) = \sum_{1 \le j \le n, j \ne i} |\text{Im}(P_i) \cap \text{Im}(P_j)|$$

Lemma III.5. A path P_i planned using A^* search with C as transition cost and an admissible heuristic is the shortest path which minimizes $C_{\text{path}}(P_i)$.

Proof. See Appendix II.

Given resulting paths as P_1, \ldots, P_n when using SU-I as cost-to-come, we denote the total number of collisions as

$$C_{\text{path}} = \sum_{1 \le i \le n} C_{\text{path}}(P_i)$$

we find the following property.

Lemma III.6. C_{path} cannot increase after the first SU-I iteration.

Proof. See Appendix II.

Lemma III.6 directly leads to the following theorem.

Theorem III.2. *C*_{path} will converge as the number of planning iterations increases.

Remark 3. Regardless of whether SU-I is used as part of the cost-to-come or the cost-to-go, even though the properties mentioned above are only proved for SU-I without temporal information, similar properties exist for SU-I with temporal information when using state-time A*. Instead of just considering vertex conflicts, all lemmas in this section remain true when edge conflicts are considered (i.e. $\beta_e > 0$), except for Lemma III.4 and Lemma III.6. However, in evaluation, we empirically observe that running multiple planning iterations considering edge conflicts is still beneficial.

IV. SPACE UTILIZATION OPTIMIZATION APPLICATION

The paths generated by SU-I can be directly used as input to some MPP/LMPP algorithms. The more balanced graph utilization and reduced conflicts facilitate collision resolution, improving both computation time and solution optimality.

SU-I can also be combined with time-based divide-andconquer to provide better intermediate goals. With a baseline structure adapted from [7], we first propose a *horizon cut* technique to reduce unnecessary node explorations and then use SU-I to further enhance the performance.

A. Baseline Bounded-Horizon Search for LMPP

It is well known that solving an entire LMPP instance in one-shot is impractical, not only because the long lists of goals makes the problem computationally demanding, but also because the goal lists could be dynamically updated in real world scenarios, which invalidates the current solution and brings the need for online re-planning.

Given the above factors, LMPP is usually solved by a bounded-horizon approach, The basic idea is to plan the paths for the h time steps, execute the paths, and then iteratively replan and execute. Here, h is called the *planning horizon*. The pseudocode of such a baseline horizon-based structure [7] is provided in Alg. 2; readers may ignore lines 7-14 for now as we will discuss later. In the beginning, the goal list g_i for each robot i is shortened until there is at most one unreachable goal for horizon h (lines 1-6); we use (-1) to index the last element in a sequence, and + to indicate sequence concatenation. Then, in line 15, the current state (denoted as S) and the modified goal list are sent to a windowed MPP solver. The behavior of the windowed solver is to output an h-step collision-free path set, where each robot i aims to traverse the shortened goal list $\hat{\mathbf{g}}_i$ in order. The selection of the windowed MPP solver is flexible. In this work, we use Bounded-Horizon Enhanced Collision Based Search [7] with weight parameter w = 1.5 and treat it as a black box.

Algorithm 2: BOUNDEDHORIZONSEARCH

Input: Graph \mathcal{G} , current state S, goal lists **G**, horizon h. **Output:** A *h*-step solution 1 $\forall 1 \leq i \leq n, \ \mathbf{\hat{g}}_i \leftarrow (s_i), \ d_i \leftarrow 0$ 2 for $1 \le i \le n$ do for $g \in \mathbf{g}_i$ do 3 4 $\mathbf{\hat{g}}_i \leftarrow \mathbf{\hat{g}}_i + (g)$ $d_i \leftarrow d_i + \text{SHORTESTDISTANCE}(\hat{\mathbf{g}}_i(-1), g)$ 5 if $d_i \geq h$ then break 6 if using horizon cut then 7 $\forall 1 \leq i \leq n, P_i \leftarrow$ 8 9 for $1 \leq i \leq n$ do if using SU-I then 10 $H_{SU-I} \leftarrow BUILDSUO(P_1, \ldots, P_n)$ 11 $P_i \leftarrow \text{FINDPATH}(\mathcal{G}, \hat{\mathbf{g}}_i(-2), \hat{\mathbf{g}}_i(-1), H_{\text{SU-I}})$ 12 else $P_i \leftarrow \text{FINDPATH}(\mathcal{G}, \hat{\mathbf{g}}_i(-2), \hat{\mathbf{g}}_i(-1))$ 13 $\hat{\mathbf{g}}_i(-1) \leftarrow P_i(-(|P_i| - d_i + h - 1))$ 14 15 return WINDOWEDSOLVER $(S, \hat{\mathbf{g}}_1(1:), \dots, \hat{\mathbf{g}}_n(1:), h)$

B. Horizon Cut and SU-I Integration

Due to using SPP algorithm as subroutine, the baseline bounded-horizon method wastes computation power due to unnecessary reasoning about paths outside horizon h: although these paths are not collision-checked, they are planned by the windowed solver and are discarded afterwards. To overcome this weakness, we propose *horizon cut*, which reduces the number of search nodes generated outside of hwhile still ensures that the robots move toward their future goals. Horizon cut further truncate the goal list by changing the last goal to a vertex that is in-between the second last goal (i.e., $\hat{\mathbf{g}}_i(-2)$) and the last goal (see Alg. 2, lines 13-14). In our implementation, we find a shortest path between $\hat{\mathbf{g}}_i(-2)$ and $\hat{\mathbf{g}}_i(-1)$ and select the vertex at t = h + 1. The dashed paths in in Fig. 2a and Fig. 2b demonstrate that we can avoid planning redundant paths when using horizon cut.

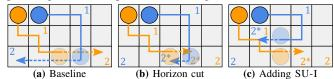


Fig. 2: An example comparing bounded-horizon baseline, horizon cut, and horizon cut with SU-I. The robots each has 2 goals to reach, marked as colored numbers. The planned configuration after the current horizon (h = 4) is visualized as transparent disks. (a) The paths planned by the baseline bounded-horizon method. The dashed part is planned but not executed. (b) Using horizon cut, we avoid planning unnecessary steps by setting the last goals as 2^* . (c) With SU-I, we have a better selection of 2^* so that the conflicts in the next planning horizon may be avoided beforehand.

We then integrate SU-I to help select better target vertices (see Alg. 2, lines 11-12, which is a similar procedure as Alg. 1). By selecting target vertices on paths which better utilize graph resources, we can avoid conflicts in the future planning iterations. We visualize the effect in Fig. 2c, where we anticipate less conflicts between the two robots in the next planning and execution iteration when using SU-I.

V. EVALUATION

We performed comprehensive evaluation of SU-I and associated algorithms on randomly generated graphs, warehousestyle graphs, and large DAO maps (Fig. 3 shows a subset of graphs). All experiments are performed on an Intel[®] CoreTM i7-6900k CPU. Data points are averaged over 30 to 100 runs on randomly generated problem instances.

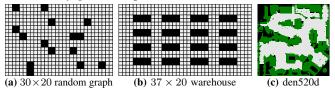


Fig. 3: Example of graphs used for evaluation. The bright cells visualize vertices. The black and green cells visualize obstacles.

Our evaluation focuses on testing SU-I with existing MPP algorithms. Before that, we also conducted analytical experiments, showing that the graph utilization conflicts indeed converges to some minimal value with SU-I, especially when considering both vertex and edge information with a descending ordering of robots. For details, see Appendix III.

A. SU-I in a Full MPP Algorithm

Combining SU-I with an existing collision resolution method makes MPP solver more efficient and optimal. For this evaluation, we used the database-driven collision avoidance routine from [5]. The test cases are in 30×20 grids with 10% obstacles (see an random example in Fig. 3a). We report computation time and solution optimality (based on sum-ofcost) with varied number of robots. For both metrics, lower is better. All data points are normalized in terms of the baseline algorithm's performance where SU-I is not used.

Starting with $\beta_v = \beta_e = 0.5$, r = 1, and no temporal information, we first compare using SU-I as a part of estimated cost-to-go and cost-to-come. As shown in Fig. 4, using SU-I as cost-to-go can significantly reduce the computation time

(by 15%+) when robots have interactions. As a comparison, using SU-I as cost-to-come only makes the algorithm slightly more efficient when the number of robots is large. Both SU-I variations significantly improve the optimality, by up to 25%. The efficiency difference was due to SU-I as cost-to-come minimizes collisions along single paths and thus has a larger search space (state-time). Hence forth, we use SU-I as part of estimated cost-to-go by default.

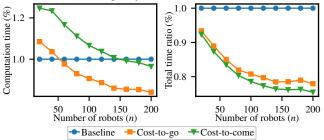


Fig. 4: Comparison between using SU-I as a part of estimated cost-to-come and cost-to-go in a full MPP algorithm.

We then try different β_v , β_e to demonstrate that using vertex and edge information together is beneficial. Shown in Fig. 5, the performance improvement of using vertex information alone over the baseline is already significant. While using edge information alone is weaker than vertex, combining the two elements pushes both computation time and solution optimality even lower. From now on, we set $\beta_v = \beta_e = 0.5$.

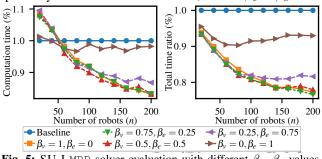


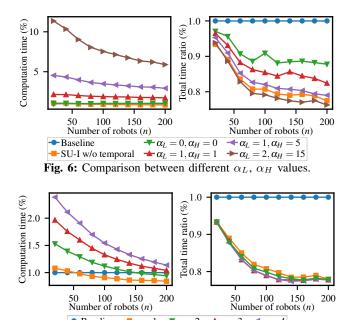
Fig. 5: SU-I MPP solver evaluation with different β_v , β_e values.

In Fig. 6, temporal information is added with different α_L and α_H values. As stated earlier, due to the modifications to the initial paths in the second planning phase, using "soft" temporal information via extended temporal reasoning is beneficial. This effect is shown here as the green line ($\alpha_L =$ $\alpha_H = 0$) under-performs SU-I without temporal information, while the brown line ($\alpha_L = 2, \alpha_H = 15$) improves solution quality. Computation time wise, using temporal information adds overhead since it takes a longer time to construct SU-I. So whether to use temporal information is a choice to be made by practitioners.

Fig. 7 shows that using multiple planning iterations generates better solutions when $r \leq 4$.

B. LMPP Bounded-Horizon Search with SU-I

We evaluate LMPP algorithms discussed in Sec. IV-A in a warehouse-style environment (see Fig. 3b). Each robot starts from a random vertex and is given a random list of goal vertices. The goal lists are continuously extended to make sure each robot always has future goals. The horizonbased planners with h = 5 and internal ECBS [6] parameter



-Baseline -r = 1r=2 r=3Fig. 7: Comparison between different planning iteration r.

200

r = 4

200

w = 1.5 are called iteratively until a total of 10000 goals are reached. The evaluated methods are the bounded-horizon search [7] (the baseline), with horizon cut, and with SU-I. We report the total computation time in Fig. 8, and the system throughput in Table I. The throughput is calculated as the average number of goal reached in a single time step; the higher, the better. The data shows that using horizon cut can effectively decrease the computation time by more than 50%. At the same time, using SU-I not only makes the computation time even lower (by about 65%), while keeping a same level of throughput as the baseline.

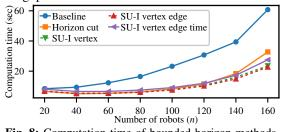


Fig. 8: Computation time of bounded-horizon methods. C 1

. . .

TABLE I:			Throughput of bounded-horizon methods				
	n	Baseline	Horizon cut	SU-I w/o temporal	SU-I w/ temporal		
	40	1.981	1.945	1.968	1.974		
	80	3.737	3.647	3.710	3.719		
	120	5.421	5.273	5.370	5.387		
	160	6.873	6.714	6.888	6.896		

C. Bounded-Horizon Search with SU-I on MPP

As the last evaluation, we directly apply bounded-horizon search to MPP by considering MPP as a special case for LMPP where all goal lists have length 1. The tested graph is DAO den520d (see Fig. 3c), a public MPP benchmark [33]. The map size is 257×256 with 28178 vertices. We set h = 50. Fig. 9 shows that SU-I remains effective in large environments with a sparse robot setup. Note that when not using horizon cut and SU-I, the baseline bounded-horizon search is significantly slower due to its unnecessary exploration. When we divide the solution quality metric over under-estimated lower-bounds

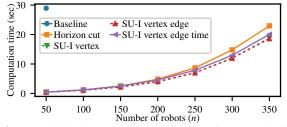


Fig. 9: Bounded-horizon search's computation time on a den520d.

(see Table II), we find that our method is able to generate solutions very close to the optimal.

TABLE II: Optimality ratio of MPP solutions in den520d							
n			150				
Makespan							
Sum-of-time	1.0019	1.0023	1.0034	1.0051	1.0057	1.0076	1.0090

Experiments in Section V-A and Section V-C were repeated with different randomly generate graphs, more DAO maps (e.g., brc200d, lak201d), and different number of robots. The results show similar trends as provided in this section.

VI. CONCLUSION

In this work, with SU-I, we performed an in-depth exploration optimizing the space utilization for planning better individual robot paths in the first phase of a modern decoupled MPP and LMPP pipeline. In addition to proving that SU-I's desirable properties as a heuristic, thorough simulation study validates the effectiveness of SU-I in significantly reducing the computation load while maintaining or improving the optimality of the resulting solution, for both one-shot and life-long multi-robot path planning problems.

Together with [5], this research opens up a new direction in multi-robot path planning. In a sense, SUO, and its implementation, SU-I, are taking the decoupled multirobot path planning paradigm a step further by reducing possible robot-robot interactions, making the process more like planning single robot paths with loose interactions. In future research, it would be interesting to exploit the SUO principle further to observe how far we can further minimize robot-robot interaction to boost the performance of the system. One immediate direction is to add weights to SU-I so that non-optimal single robot paths will be generated and gauge the trade-off between optimality loss at the first phase and the gain (in computation time and optimality) in the second phase of a decouple multi-robot path planner. Apart from handling uncertainty in time, we also plan to add mechanisms to treat space uncertainty.

Acknowledgement. We sincerely thank Joseph W. Durham for many insightful discussions of the work.

REFERENCES

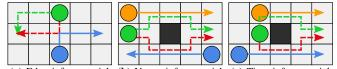
- A. Dekhne, G. Hastings, J. Murnane, and F. Neuhaus, "Automation in logistics: Big opportunity, bigger uncertainty," *McKinsey Q*, pp. 1–12, 2019.
- [2] P. R. Wurman, R. D'Andrea, and M. Mountz, "Coordinating hundreds of cooperative, autonomous vehicles in warehouses," *AI Magazine*, vol. 29, no. 1, pp. 9–19, 2008.
- [3] "Warehouse automation market with post-pandemic (covid-19) impact by technology, by industry, by geography - forecast to 2026," https: //www.researchandmarkets.com/r/s6basv, accessed: 2021-02-25.
- [4] M. Erdmann and T. Lozano-Perez, "On multiple moving objects," *Algorithmica*, vol. 2, no. 1, pp. 477–521, 1987.
- [5] S. D. Han and J. Yu, "Ddm: Fast near-optimal multi-robot path planning using diversified-path and optimal sub-problem solution database heuristics," *IEEE Robotics and Automation Letters*, vol. 5, no. 2, pp. 1350–1357, 2020.
- [6] M. Barer, G. Sharon, R. Stern, and A. Felner, "Suboptimal variants of the conflict-based search algorithm for the multi-agent pathfinding problem," in *Seventh Annual Symposium on Combinatorial Search*, 2014.
- [7] J. Li, A. Tinka, S. Kiesel, J. W. Durham, T. S. Kumar, and S. Koenig, "Lifelong multi-agent path finding in large-scale warehouses," in *Proceedings of the 19th International Conference on Autonomous Agents and MultiAgent Systems*, 2020, pp. 1898–1900.
- [8] R. Stern, N. R. Sturtevant, A. Felner, S. Koenig, H. Ma, T. T. Walker, J. Li, D. Atzmon, L. Cohen, T. S. Kumar, *et al.*, "Multi-agent pathfinding: Definitions, variants, and benchmarks," in *Twelfth Annual Symposium on Combinatorial Search*, 2019, pp. 151–159.
- [9] O. Goldreich, "Finding the shortest move-sequence in the graphgeneralized 15-puzzle is NP-hard," 1984, laboratory for Computer Science, Massachusetts Institute of Technology, Unpublished manuscript.
- [10] Y. Guo and L. E. Parker, "A distributed and optimal motion planning approach for multiple mobile robots," in *Proceedings IEEE International Conference on Robotics and Automation*, vol. 3, 2002, pp. 2612–2619.
- [11] T. Standley and R. Korf, "Complete algorithms for cooperative pathfinding problems," in *Proceedings International Joint Conference* on Artificial Intelligence, 2011, pp. 668–673.
- [12] G. Wagner and H. Choset, "Subdimensional expansion for multirobot path planning," *Artificial Intelligence*, vol. 219, pp. 1–24, 2015.
- [13] E. Boyarski, A. Felner, R. Stern, G. Sharon, D. Tolpin, O. Betzalel, and E. Shimony, "Icbs: Improved conflict-based search algorithm for multiagent pathfinding," in *Twenty-Fourth International Joint Conference* on Artificial Intelligence, 2015.
- [14] L. Cohen, T. Uras, T. Kumar, H. Xu, N. Ayanian, and S. Koenig, "Improved bounded-suboptimal multi-agent path finding solvers," in *International Joint Conference on Artificial Intelligence*, 2016.
- [15] P. Surynek, "Towards optimal cooperative path planning in hard setups through satisfiability solving," in *Pacific Rim International Conference* on Artificial Intelligence. Springer, 2012, pp. 564–576.
- [16] E. Erdem, D. G. Kisa, U. Oztok, and P. Schüller, "A general formal framework for pathfinding problems with multiple agents," in *Twenty-Seventh AAAI Conference on Artificial Intelligence*, 2013.
- [17] J. Yu and S. M. LaValle, "Optimal multi-robot path planning on graphs: Complete algorithms and effective heuristics," *IEEE Transactions on Robotics*, vol. 32, no. 5, pp. 1163–1177, 2016.
- [18] J. P. Van Den Berg and M. H. Overmars, "Prioritized motion planning for multiple robots," in 2005 IEEE/RSJ International Conference on Intelligent Robots and Systems. IEEE, 2005, pp. 430–435.
- [19] M. Bennewitz, W. Burgard, and S. Thrun, "Finding and optimizing solvable priority schemes for decoupled path planning techniques for teams of mobile robots," *Robotics and autonomous systems*, vol. 41, no. 2, pp. 89–99, 2002.
- [20] M. Saha and P. Isto, "Multi-robot motion planning by incremental coordination," in 2006 IEEE/RSJ International Conference on Intelligent Robots and Systems. IEEE, 2006, pp. 5960–5963.
- [21] J. van Den Berg, J. Snoeyink, M. C. Lin, and D. Manocha, "Centralized path planning for multiple robots: Optimal decoupling into sequential plans." in *Robotics: Science and systems*, vol. 2, no. 2.5, 2009, pp. 2–3.
- [22] J. Yu, "Constant factor time optimal multi-robot routing on highdimensional grids," *Robotics: Science and Systems*, 2018.
- [23] K. Vedder and J. Biswas, "X* anytime multiagent planning with bounded search," in *Proceedings of the 18th International Conference* on Autonomous Agents and MultiAgent Systems, 2019, pp. 2247–2249.

- [24] D. Sigurdson, V. Bulitko, S. Koenig, C. Hernandez, and W. Yeoh, "Automatic algorithm selection in multi-agent pathfinding," arXiv preprint arXiv:1906.03992, 2019.
- [25] H. Ma, J. Li, T. Kumar, and S. Koenig, "Lifelong multi-agent path finding for online pickup and delivery tasks," in *Proceedings of the* 16th Conference on Autonomous Agents and MultiAgent Systems, 2017, pp. 837–845.
- [26] W. Hönig, S. Kiesel, A. Tinka, J. W. Durham, and N. Ayanian, "Persistent and robust execution of mapf schedules in warehouses," *IEEE Robotics and Automation Letters*, vol. 4, no. 2, pp. 1125–1131, 2019.
- [27] K. Okumura, M. Machida, X. Défago, and Y. Tamura, "Priority inheritance with backtracking for iterative multi-agent path finding," in *Proceedings International Joint Conference on Artificial Intelligence*, 2019, pp. 535–542.
- [28] M. S. Branicky, R. A. Knepper, and J. J. Kuffner, "Path and trajectory diversity: Theory and algorithms," in 2008 IEEE International Conference on Robotics and Automation. IEEE, 2008, pp. 1359–1364.
- [29] L. H. Erickson and S. M. LaValle, "Survivability: Measuring and ensuring path diversity," in 2009 IEEE International Conference on Robotics and Automation. IEEE, 2009, pp. 2068–2073.
- [30] R. A. Knepper and M. T. Mason, "Path diversity is only part of the problem," in 2009 IEEE International Conference on Robotics and Automation. IEEE, 2009, pp. 3224–3229.
- [31] Y.-H. Lyu, Y. Chen, and D. Balkcom, "k-survivability: Diversity and survival of expendable robots," *IEEE Robotics and Automation Letters*, vol. 1, no. 2, pp. 1164–1171, 2016.
- [32] J. Yu, "Intractability of optimal multi-robot path planning on planar graphs," *IEEE Robotics and Automation Letters*, vol. 1, no. 1, pp. 33–40, 2016.
- [33] N. R. Sturtevant, "Benchmarks for grid-based pathfinding," *IEEE Transactions on Computational Intelligence and AI in Games*, vol. 4, no. 2, pp. 144–148, 2012.

APPENDIX I

EXAMPLES TO SHOW THAT VERTEX, EDGE, AND TEMPORAL INFORMATION ARE ALL ESSENTIAL

Fig. 10a, 10b illustrate that using only vertex information is not strictly better than using only edge information and vice versa. In both sub-figures, when planning the path for the green robot, the green candidate paths have less conflicts than the red ones. In Fig. 10a, using only edge information cannot tell the difference between the green and red paths in terms of path quality since the only conflict is between the red and blue paths at the middle *vertex*. Similarly, in Fig. 10b, using only vertex information cannot distinguish between the green and red paths since they have the same number of vertex conflicts. However, the red path also has head-to-head edge conflicts with the blue path.



(a) Edge info essential (b) Vertex info essential (c) Time info essential **Fig. 10:** (a) (b) Two MPP instances to show vertex and edge information does not dominate each other. (c) An MPP instance showing that temporal information is helpful in selecting a path with fewer potential conflicts. In all scenarios, the solid lines show existing paths that are already planned, The dashed lines are candidate paths for the green robot which we are currently planning. The dark square is an obstacle that cannot be traversed.

Fig. 10c highlights the benefit of temporal information. Similar to Fig. 10a, 10b, vertex and edge information without temporal consideration cannot tell the green and red paths apart in terms of path quality. But in fact, although the green and orange paths intersect, no conflict between them exist because they arrive at same vertices at different time steps. On the contrary, the blue path will collide with the red path for three consecutive time steps at the bottom vertices.

APPENDIX II Detailed Proof of SU-I Properties

Proof of Lemma III.2:

Proof. We denote the shortest path length for robot i as $|P_i^*|$, and a path returned by the described A* algorithm as P_i . Suppose $|P_i| > |P_i^*|$, then there must exist a vertex v on P_i^* which is explored (adjacent to some vertex in P_i) but not expanded. We further denote G(v) as the cost-to-come for v and $F(v) = G(v) + \mathcal{H}(v)$ as the priority value of v in A* open list. We have

$$F(g_i) - F(v) = (G(g_i) + H_{SU-I}(g_i)) - (G(v) + H_{short}(v, g_i) + H_{SU-I}(v)) = G(g_i) - (G(v) + H_{short}(u, g_i)) - (H_{SU-I}(v) - H_{SU-I}(g_i)) > T_i - T_i^* - 1 \ge 0,$$

which indicates that vertex v must be explored earlier than g_i . We find a contradiction.

Proof of Lemma III.3:

Proof. Lemma III.2 implies that that all vertex expanded during A^* search are on some shortest paths from s_i to g_i .

Reusing the definition of F from the proof of Lemma III.2, for an expanded vertex v, we have

 $F(v) = G(v) + H_{\text{short}}(v, g_i) + H_{\text{SU-I}}(v) = T_i^* + H_{\text{SU-I}}(v).$ Define Q_i as an arbitrary shortest path for robot *i*. Denote $\text{Im}(P_i)$ as the set of all vertices traversed by P_i . By the searching property of the A* algorithm, we have

$$\begin{aligned} \max_{v \in \operatorname{Im}(P_i)} F(v) &\leq \max_{v \in \operatorname{Im}(Q_i)} F(v), \\ \max_{v \in \operatorname{Im}(P_i)} H_{\operatorname{SU-I}}(v) &\leq \max_{v \in \operatorname{Im}(Q_i)} H_{\operatorname{SU-I}}(v), \\ C_{\operatorname{single}}(P_i) &\leq C_{\operatorname{single}}(Q_i). \end{aligned}$$

Proof of Lemma III.4:

Proof. It is straightforward that the most conflicted vertex on a single path cannot exceed the most conflicted vertex globally, i.e., $C_{\text{single}}(P_i) \leq C_{\text{single}}$. For single robot path planning with result P_i , we divide all vertices in \mathcal{G} into two sets: the vertices on P_i and the others. C_{single} cannot increase due to vertices in the first set since by Lemma III.3, P_i cannot increase $C_{\text{single}}(P_i)$. C_{single} cannot increase due to vertices in the second set since the paths for other robots are unchanged.

Proof of Lemma III.5:

Proof. P_i is a shortest path because by Lemma III.1 and the definition of C, the total accumulated extra cost added by SU-I cannot exceed 1. For minimizing $C_{\text{path}}(P_i)$, note that

$$C_{\text{path}}(P_i) = \frac{n}{\beta_v} \sum_{v \in \text{Im}(P_i)} H_{\text{SU-I}}(v),$$

so $C_{\text{path}}(P_i)$ is directly associated with the extra SU-I cost, which is by definition minimized by A* search.

Proof of Lemma III.6:

Proof. Due to the fact that collision between two paths is correlated, if $C_{\text{path}}(P_i)$ changes, $\sum_{1 \le j \le n, j \ne i} C_{\text{path}}(P_j)$ will also change by the same amount. The proof is completed because each single robot path finding process cannot increase the robot's path conflict $C_{\text{path}}(P_i)$.

Appendix III

STANDALONE EVALUATION OF SU-I

We evaluate SU-I using metrics including C_{single} , C_{path} to show that SU-I balances graph utilization and reduces path conflicts. The parameters of SU-I are adjusted to the specific metric we are optimizing, e.g., when minimizing the number of edge conflicts with temporal information, SU-I is set to $\beta_v = 0, \beta_e = 1$ with temporal information considered. All experiments are performed by planning individual paths for 100 robots with randomly generated starts and goals in 20×10 grids with 5% randomly generated obstacles. For plotting, the horizontal axis is the number of SU-I planning iterations r; r = 0 means paths are randomly generated without SU-I. The vertical axis is the specific metrics we want to minimize (i.e., lower is better); the metrics are normalized to [0, 1].

In Fig. 11a, we show the metrics with regard to the most utilized graph resource when using SU-I as part of estimated cost-to-go. For *Vertex* entries, the values correspond to the maximum number of times a vertex in the graph is traversed. For *Edge* entries, the values correspond to the maximum

number of head-to-head conflicts on an edge. With the *Time* entry, we consider the above metrics on the time domain. The plot shows that SU-I significantly reduces the usage of the most conflicted graph area. The effect of SU-I improves with increased number of planning iterations r and stabilizes after $r \ge 4$, i.e., the reduction diminishes after a few iterations. Using SU-I as part of cost-to-come produces similar result, which is omitted here due to limited space.

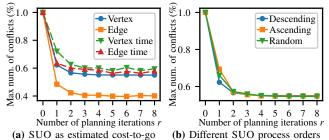


Fig. 11: The ratio of the max number of conflicts on a vertex/edge versus the number of SU-I planning iterations.

In Alg. 1, the robots are sorted in the descending distanceto-goal order before path planning. In Fig. 11b, we show the maximum vertex collision metric when using descending, ascending, and random order. The plot shows that the ordering does not make much difference when r gets large, but the descending order is beneficial when r = 1.