Mask is All You Need: Rethinking Mask R-CNN for Dense and Arbitrary-Shaped Scene Text Detection

Xugong Qin^{1,2}, Yu Zhou^{1,2,*}, Youhui Guo^{1,2}, Dayan Wu¹, Zhihong Tian³, Ning Jiang⁴,

Hongbin Wang⁴, and Weiping Wang¹

¹Institute of Information Engineering, Chinese Academy of Sciences, Beijing, China

²School of Cyber Security, University of Chinese Academy of Sciences, Beijing, China

³Guangzhou University, Guangzhou, China

⁴Mashang Consumer Finance Co., Ltd., Beijing, China

{qinxugong,zhouyu,guoyouhui,wudayan,wangweiping}@iie.ac.cn tianzhihong@gzhu.edu.cn,{ning.jiang02,hongbin.wang02}@msxf.com

ABSTRACT

Due to the large success in object detection and instance segmentation, Mask R-CNN attracts great attention and is widely adopted as a strong baseline for arbitrary-shaped scene text detection and spotting. However, two issues remain to be settled. The first is dense text case, which is easy to be neglected but quite practical. There may exist multiple instances in one proposal, which makes it difficult for the mask head to distinguish different instances and degrades the performance. In this work, we argue that the performance degradation results from the learning confusion issue in the mask head. We propose to use an MLP decoder instead of the "deconv-conv" decoder in the mask head, which alleviates the issue and promotes robustness significantly. And we propose instanceaware mask learning in which the mask head learns to predict the shape of the whole instance rather than classify each pixel to text or non-text. With instance-aware mask learning, the mask branch can learn separated and compact masks. The second is that due to large variations in scale and aspect ratio, RPN needs complicated anchor settings, making it hard to maintain and transfer across different datasets. To settle this issue, we propose an adaptive label assignment in which all instances especially those with extreme aspect ratios are guaranteed to be associated with enough anchors. Equipped with these components, the proposed method named MAYOR¹ achieves state-of-the-art performance on five benchmarks including DAST1500, MSRA-TD500, ICDAR2015, CTW1500, and Total-Text.

CCS CONCEPTS

• Applied computing \rightarrow Optical character recognition; • Computing methodologies \rightarrow Object detection.

 $^1{\rm Mask}$ is All YOu need: Rethinking Mask R-CNN for dense and arbitrary-shaped scene text detection, abbreviated as MAYOR

Permission to make digital or hard copies of all or part of this work for personal or classroom use is granted without fee provided that copies are not made or distributed for profit or commercial advantage and that copies bear this notice and the full citation on the first page. Copyrights for components of this work owned by others than ACM must be honored. Abstracting with credit is permitted. To copy otherwise, or republish, to post on servers or to redistribute to lists, requires prior specific permission and/or a fee. Request permissions from permissions@acm.org.

MM '21, October 20-24, 2021, Virtual Event, China

© 2021 Association for Computing Machinery.

ACM ISBN 978-1-4503-8651-7/21/10...\$15.00

https://doi.org/10.1145/3474085.3475178

KEYWORDS

Dense Text Detection; Instance Segmentation; Learning Confusion

ACM Reference Format:

Xugong Qin, Yu Zhou, Youhui Guo, Dayan Wu, Zhihong Tian, Ning Jiang, Hongbin Wang, and Weiping Wang. 2021. Mask is All You Need: Rethinking Mask R-CNN for Dense and Arbitrary-Shaped Scene Text Detection. In Proceedings of the 29th ACM International Conference on Multimedia (MM '21), October 20-24, 2021, Virtual Event, China. ACM, New York, NY, USA, 10 pages. https://doi.org/10.1145/3474085.3475178



(a) Mask R-CNN



(b) MAYOR

Figure 1: Comparison between results produced by different methods on DAST1500. (a) and (b) denote results from Mask R-CNN and MAYOR¹. Different colors are used to distinguish different instances. The boxes and the masks are the corresponding predicted bounding boxes and masks.

1 INTRODUCTION

Scene text detection (STD) has attracted attention due to its practical applications, e.g., scene understanding, blind navigation, and

^{*} Yu Zhou is the corresponding author.

document analysis. Though great progress has been achieved with CNN-based methods inspired by general object detection and segmentation frameworks like Faster R-CNN [44], Mask R-CNN [10], and FCN [29], STD remains challenging due to large variations in scale, orientation, and aspect ratio, as well as arbitrary shape.

Mask R-CNN, as one of the most powerful detectors for general object detection and instance segmentation, is widely adopted as a strong baseline for arbitrary-shaped scene text detection and spotting [15, 16, 21, 24, 26, 33, 41, 57, 60, 70]. Though excellent performance has been achieved with Mask R-CNN based methods, there are still two challenges to be addressed in dense and arbitrary-shaped scene text detection.

The first challenge is dense text case, which is not received enough attention in previous works [35, 47] and is regarded as one of the key bottlenecks for Mask R-CNN based scene text detection frameworks. Mask R-CNN can not well handle dense text case which may result in multiple instances falling in one proposal as shown in Fig. 1 (a). Liao et al. [16] propose to integrate segmentationbased methods [18, 53, 54] to generate proposals in a bottom-up manner, which can avoid this issue and achieve robust text reading. However, the segmentation proposal network requires sequentially finding connected regions, slowing down the training and inference process. It also suffers from the accumulated errors from the text kernel localization. Different from it, we handle this problem from a top-down perspective. As shown in Fig. 1, our motivation comes from an observation: though a box contains multiple text instances, the box branch can localize texts accurately with an axis-aligned rectangle bounding box. Since the RoI feature representation is able to decode the information of the instance in the box branch, it may have considerable representation to recover the whole instance in the mask branch. Thus it is reasonable to delve into the mask branch. We revisit the mask learning process and find the performance degradation is caused by the learning confusion issue in the training process.

The second challenge is that the manually pre-designed anchors cannot easily match text instances of extreme aspect ratios. TextBoxes++ [17] and RRD [19] places 5+ and 10+ anchors with different aspect ratios for short text and long text detection, resulting in a large amount of computational redundancy and long inference time. Anchor clustering is performed in SD [59] to better match the aspect ratios. However, the computed anchors depend on specific datasets. Different from these methods of designing complicated anchors, we turn to the perspective of label assignment since the core reason is few or even no positive samples matching to text instances with extreme aspect ratios.

In this paper, an accurate text detector named MAYOR is proposed to solve these two problems. First, we introduce the learning confusion issue in the mask branch which commonly exists in Mask R-CNN based frameworks. Two ways are proposed to improve the mask branch: (1) We propose to use an MLP decoder instead of the "deconv-conv" decoder in the mask head, which alleviates the issue and promotes robustness significantly. (2) We propose instance-aware mask learning (IAML) in which the mask head learns to predict the shape of the whole instance rather than classify each pixel to text or non-text. As shown in Fig. 1 (b), the quality of the predicted masks is largely promoted with the two proposed techniques. In addition, to meet the demand for large variations of scale

and aspect ratio in RPN, we propose a two-step label assignment, namely adaptive label assignment (ALA), in which more positive samples are involved in the pre-assignment process and then k high-quality samples for each ground-truth are selected as the final positive samples according to the matching quality.

The contributions of this work are summarized as follows:

- We analyze the performance degradation when Mask R-CNN based frameworks meet dense text detection and argue that the failure originates from the learning confusion issue in the mask head.
- A two-layer MLP decoder is proposed to replace the "deconvconv" decoder in the standard mask head, which alleviates the learning confusion issue and promotes robustness significantly.
- We propose instance-aware mask learning in which the mask head learns to predict the shape of the whole instance rather than classify each pixel to text or non-text in the pixel-aligned mask learning.
- An adaptive label assignment is proposed in RPN, which brings robust hyper-parameter selection, simple anchor setting, as well as better performance.
- Experiments on five public datasets including DAST1500, MSRA-TD500, ICDAR2015, CTW1500, and Total-Text demonstrate the effectiveness of the proposed method. The experimental results also show that the proposed method does not rely on extra pretraining datasets and runs fast in inference. Results on the general instance segmentation task illustrate the generalization of the proposed method.

2 RELATED WORK

According to different perspectives for modeling scene text, scene text detection can be roughly divided into bottom-up and top-down methods. Compared with general objects, the text objects are typically long which require a larger receptive field.

Bottom-Up Methods alleviate the demand by detecting local boxes or pixels and then grouping them into text instances. Segmentation-based methods [6, 18, 49, 53, 54, 58, 62] predict text or non-text segmentation and other attributes (e.g. similarity embeddings [49, 54], shrink kernels [53, 54]) to group pixels into different instances. Though flexible in the representation of text instances, these methods are sensitive to text-like noise and rely on post-processing. Component-based methods [1, 3, 7, 30, 36, 45, 47, 48, 73, 78] predict local units and linkages between the components. Lyu et al. [34] propose to first localize corners of text bounding boxes then group the corners into different instances with a position-aware segmentation score. Bottom-up methods could localize local units accurately. However, due to the lack of holistically instance-level supervision, the methods suffer from accumulated errors.

Top-Down Methods directly perform instance-aware prediction, typically comprising one or several stages in a coarse-to-fine manner. These methods adopt global modeling with general object detection frameworks in which multiple detections are generated and Non-Maximum Suppression (NMS) is used to suppress the redundant detections. In regression-based methods, geometry of text is directly predicted from convolutional features [2, 11, 12, 17, 19, 22, 23, 42, 50–52, 56, 77] or RoI features [25, 37, 55, 72], and then

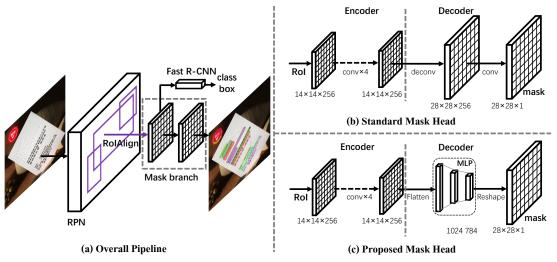


Figure 2: (a) The overall pipeline of MAYOR. (b) and (c) are the architectures of the standard mask head in Mask R-CNN and the proposed mask head.

used to decode to produce the predicted results based on given reference points or boxes. In instance segmentation based methods, typically, Mask R-CNN based methods [28, 33, 43, 57, 59, 60], an extra branch is added to a detection framework. The results are achieved via instance segmentation, getting rids of learning target confusion problem [26, 61] which exists in regression-based methods. LOMO [71] is similar to Mask R-CNN on the whole framework, but differs on quadrilateral proposals and a shape expression module to achieve accurate instance-level bounding boxes. These kinds of methods usually consist of multiple stages, the final instance segmentation results rely heavily on the quality of the detected bounding boxes.

Hybrid Methods. In addition to the above two types of methods, another trend is to collaborate the bottom-up methods with the top-down frameworks, which can benefit from two modeling perspectives. Liao et al. [16] propose a segmentation proposal network to replace the original RPN in [15], which make the network robust for text spotting. However, it also suffers from the shortcomings of the segmentation framework. The localization errors from the kernel segmentation degrade the accuracy of the bounding boxes and the discriminant ability of the classifier in the fast R-CNN branch.

Detection in Crowded Scenes. There may be multiple instances falling into a bounding box in crowded scenes, making it difficult to distinguish different instances. Mask R-CNN settles this by classaware mask prediction. Since the number of dense objects of the same category is relatively rare in typical object detection benchmarks like COCO, this issue does not catch extensive attention of the object detection community. However, it is quite noteworthy in dense text detection which only has a single class. Though difficulty also exists in localizing highly overlapped boxes [5], we find that with sufficient rotation data augmentation, text instances can be well localized with axis-aligned bounding boxes. The focus of this work is learning masks and generating proposals accurately.

In this work, from a top-down perspective, we delve into mask learning and point out the learning confusion issue in the mask head when detecting dense texts. Benefiting from the proposed MLP mask decoder, IAML, and ALA in RPN, our methods effectively handle the learning confusion issue and large aspect ratio variance problem, achieving more accurate mask predictions compared with previous methods.

3 PROPOSED METHOD

In this section, we describe the proposed method in detail. First, we revisit Mask R-CNN for dense scene text detection and introduce the learning confusion issue in pixel-aligned mask learning. An MLP mask decoder is proposed to alleviate it. Next, the concept of instance-aware learning is elaborated. Then we describe the adaptive label assignment. Finally, the optimization is presented.

3.1 Scene Text Detection with Mask R-CNN

3.1.1 Revisiting Pixel-Aligned Mask Learning. As shown in Fig. 2 (a), the proposed method follows the overall framework of Mask R-CNN and consists of four modules: a ResNet50-FPN backbone [20] for feature extraction, an RPN module for proposal generation, a fast R-CNN module for refining proposals, and a mask branch for accurate detection. The architecture of the standard mask branch is illustrated in Fig. 2 (b), which can be viewed as an encoder-decoder structure: four convolutions for feature encoding and a deconvolution layer with a convolution predictor for mask decoding.

Given proposals generated by RPN and multi-scale features generated by FPN, the RoI features are obtained by the RoIAlign operation [10]. The mask predictions are produced via the mask branch. In training, binary mask labels are first cropped based on the proposals and then resized to the shape of mask predictions (e.g., 28×28) to produce the learning targets. In standard Mask R-CNN, the mask predictions are supervised by the corresponding targets in a pixel-aligned manner as shown in Fig. 5. Though the whole modeling follows a top-down perspective, the mask branch is trained to distinguish each pixel belong to text or non-text locally. During inference, the predicted masks are resized according to the predicted boxes and then pasted to the original image.

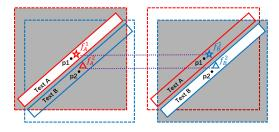


Figure 3: Illustration of the learning confusion issue in mask head. The rotated rectangles and dotted boxes denote different instances and the corresponding proposals generated by RPN. f_A^1 and f_B^1 denote the closest feature vector to reference point p1 in the RoI feature F_A and F_B . f_A^2 and f_B^2 denote the closest feature vector to reference point p2 in the RoI feature F_A and F_B . Spatial closed feature pairs $(f_A^1, f_B^1), (f_A^2, f_B^2)$ are likely to have very similar features but associated with opposite labels.

3.1.2 Learning Confusion When Mask R-CNN Meets Dense Texts. Despite powerful representation for arbitrary-shaped text, Mask R-CNN can not handle dense texts well. We find that the performance degradation is caused by the learning confusion issue in mask learning. As illustrated in Fig. 3, given two close text instances A and B, we denote the RoI features encoded by the mask encoder for the two instances as $F_A, F_B \in \mathbb{R}^{N \times N \times C}$. N and C are the dimensions of the spatial output and channel respectively. The mask decoder requires to classify each feature vector $f_A, f_B \in \mathbb{R}^C$ in F_A, F_B to text or non-text. We introduce two reference points p1 and p2 that fall into text A and B respectively. Given p1 and p2, f_A^1 and f_A^2 denote the nearest feature vectors in F_A . Analogously, f_B^1 and f_B^2 denote the nearest feature vectors to the two points in F_B . Since the spatial positions of feature pairs (f_A^1, f_B^1) and (f_A^2, f_B^2) are quite close, they are likely to have very similar features. When training with F_A , f_A^1 and f_A^2 are taken as positive and negative respectively. When training with F_B , f_B^1 and f_B^2 are taken as negative and positive respectively. The labels are opposite when training with the pairs, resulting in the learning confusion issue and degrading the overall performance.

3.1.3 MLP Mask Decoder. As a basic component in deep neural networks, convolution is popular and widely used due to the benefits of weight sharing and local connectivity. However, we find it harmful to use a convolution classifier for pixel-wise binary classification when detecting dense texts. The learning confusion issue, as mentioned in the last subsection, is magnified by the convolution classifier. The weight sharing makes the weights update more frequently and reduces the discrimination performance of the classifier. To alleviate the learning confusion issue, we design two variants, called locally connected (LC) predictor and fully connected (FC) predictor. Both of them discard weight sharing, while FC predictor makes use of global context information. The predictors of different types are illustrated in Fig. 4.

As shown in Tab. 1, without weight sharing, the composed mask decoder with LC predictor (deconv-LC) outperforms the "deconv-conv" decoder by 2.8% F-measure. When we further replace the

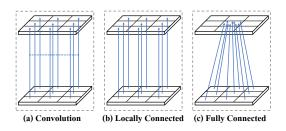


Figure 4: Illustration of different mask predictors. The solid lines denote the data flow. The dotted lines represent sharing weights.

LC predictor with the FC predictor (deconv-FC) in which more contexts are used to predict the mask, another 0.9% F-measure increase is obtained. Compared with using more contexts, the discarding of weight sharing brings more obvious improvement with fewer parameters. The reason may be that the RoI features have already obtained a certain extent of receptive field with the mask encoder. The FC predictor also brings in more parameters and computations. In practice, we replace the deconvolution layer with a fully connected with 1024 dimensions (FC-FC) for speed/accuracy trade-off and fair comparison. The computation overhead of the composed two-layer MLP decoder (5.3 GFLOPS) is comparable with the "deconv-conv" decoder (5.2 GFLOPS) considering 100 proposals. The head architecture is shown in Fig. 2 (c).

Table 1: Performance with different decoders on DAST1500. Where "R", "P", "F" mean recall, precision, and F-measure respectively. "deconv", "conv", "LC" and "FC" are short for deconvolution, convolution, locally connected, and fully connected.

Decoder	R	Р	F
deconv-conv	79.8	86.7	83.1
deconv-LC	84.0	87.9	85.9
deconv-FC	84.6	89.1	86.8
FC-FC	85.5	87.8	86.6

3.2 Instance-Aware Mask Learning

With the proposed MLP mask decoder, the robustness of the mask head is significantly improved. The separated weights and more contexts with the whole RoI features can alleviate the learning confusion issue. However, the issue still exists in the standard pixelaligned mask learning manner.

To eliminate the issue, we alternatively propose instance-aware mask learning in which the mask branch learns a global instanceaware mask. Instead of classifying pixels into foreground and background in pixel-aligned mask learning, the mask head learns a global representation of how the mask is distributed in the normalized subdivision grids as illustrated in Fig. 5. Compared with the standard pixel-aligned mask learning, the IAML is more like the bounding box regression task, in which a more detailed global shape mask is learned as the coarse bounding box presentation is learned in fast R-CNN branch. We also use the MLP decoder architecture in IMAL since the IAML naturally requires global modeling. In IAML, the learning targets are independent of the proposal boxes and are identical if associated with the same ground-truths.

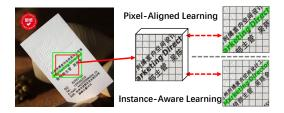


Figure 5: Illustration of pixel-aligned mask learning and instance-aware mask learning. The red and green boxes denote the RoI and the corresponding ground-truth box respectively.

3.3 Adaptive Label Assignment in Region Proposal Network

Let us take a brief look at how label assignment is conducted in standard RPN. Given an input image M, the ground-truth annotations are denoted as G, where a ground-truth box $g_i \in G$ is made up of a class label g_i^{obj} and a location g_i^{loc} . In RPN, $a_j \in A$ stands for an anchor box. Intersection-over-Union (IoU) is used as the matching quality. During training, a_j is assigned to GT g_i if $IoU(a_j, g_i^{loc}) > 0.7$, while a_j is defined as negative if $\forall g_i \in G$, $IoU(a_j, g_i^{loc}) < 0.3$. Anchors which are neither positive nor negative are ignored at the training step. Due to large variations in aspect ratio for scene text, hand-crafted anchor setting is required, and is hard to match texts with extreme aspect ratios, resulting in no or too few positive anchors for these instances and degeneration on performance.

The proposed adaptive label assignment consists of two steps: a pre-assignment step in which abundant samples are likely to be taken as positives and an assignment step in which high-quality samples are further selected as the final positives among the candidates produced in pre-assignment.

Label Pre-Assignment. The pre-assignment process is the same as the label assignment in standard RPN except that the IoU thresholds for the positives and the negatives are both set to 0. The pre-assignment eliminates the hyper-parameter setting for the thresholds and enables more samples to participate in training. The positive candidates for $g_i \in G$ after this process are denoted as C^i .

Label Assignment. In this process, we need to select highquality samples from the positive candidates. Inspired by FreeAnchor [74], we propose to use losses as the measurement of matching quality. For each ground-truth $g_i \in G$, we calculate the losses with candidates $c_j \in C^i$ to get { $L_{rpn}(g_i, c_j), j = 1, ..., |C^i|$ } and pick candidates with the top k smallest values as the final positive samples. Other samples are taken as negatives. As shown in Tab. 4 and Tab. 5, the proposed adaptive label assignment can simplify anchor setting.

3.4 Optimization

The loss function *L* is defined as bellow:

$$L = L_{rpn} + \lambda_1 L_{rcnn} + \lambda_2 L_{mask} \tag{1}$$

where L_{rpn} , L_{rcnn} , and L_{mask} are the loss functions defined in RPN, Fast R-CNN, and Mask R-CNN which are identical as these in [8, 10, 44]. In this work, the λ_1 and λ_2 are empirically set to 1.0.

The learning targets in the pixel-aligned mask learning are identical to those in Mask R-CNN. In IAML, the learning targets are generated with the ground-truth bounding boxes instead of the proposal boxes.

4 EXPERIMENTS

4.1 Datasets

DAST1500 [47] is a dense and arbitrary-shaped text detection dataset, which collects commodity images with a detailed description of the commodities on small wrinkled packages from the Internet. It contains 1038 training images and 500 testing images. Polygon annotations are given at the text line level.

RotDAST is generated from the DAST1500 dataset [47]. To test rotation robustness, the dataset is created by rotating the images and annotations in the test set of the DAST1500 with some specific angles, including 0° , 15° , 30° , 45° , 60° , 75° , and 90° . The evaluation protocol is the same as that in DAST1500.

MSRA-TD500 [68] is a multilingual dataset focusing on oriented text lines. Large variations of text scale and orientation are presented in this dataset. It consists of 300 training images and 200 testing images. Since the training images are too few, we follow the common practice of previous works [30, 54, 77] to add 400 more images from HUST-TR400 [67] to the training data.

ICDAR2015 (IC15) [13] is a multi-oriented text detection dataset only for English, which includes 1000 training images and 500 testing images. The text regions are annotated with quadrilaterals. CTW1500 [25] contains 1000 training images and 500 testing images. There are 10751 text instances in total, where 3530 are curved texts and each image has at least one curved text. In this dataset, text instances are annotated with 14-point polygons at the text line level.

Total-Text (TT) [4] has 1255 training images and 300 testing images, which contains curved texts, as well as horizontal and multioriented texts. Each text is labeled as a polygon in word-level.

4.2 Implementation Details

The model is initialized with ImageNet and trained using SGD optimizer with the learning rate that starts from 0.00125. All the experiments are performed on a GeForce GTX 2080 Ti. The batch size is set to 1. 90k iterations are in total for all datasets. The learning rate decays by 0.1 at 60k and 80k iterations. We adopt random rotation, random crop, random scale as data augmentation in training. Follow the common practice [26, 57, 60], the aspect ratios of anchors are set to {0.25, 0.5, 1.0, 2.0, 4.0} in the Mask R-CNN baseline.

During inference, predicted masks are converted to polygons by finding connected components. When multiple components case arises, the one with the largest area is picked as the result. Singlescale testing is used for fair comparison and an additional polygonal NMS is adopted to suppress redundant detections. The short side of input images is resized to 800 if not specified.

4.3 Ablation Study

We conduct several ablation studies on DAST1500 to verify the effectiveness of the proposed MLP mask decoder, IAML, and ALA in RPN.

MLP Mask Decoder. To evaluate the effectiveness of the proposed MLP mask decoder, we conduct experiments on DAST1500. As shown in Tab. 2, with the proposed MLP mask decoder, a pure increase of 3.5% is achieved, illustrating the benefits of the unshared weight setting and using more context information. The use of the MLP mask decoder alleviates the learning confusion issue in the mask head and promotes robustness in dense text detection significantly. A decrease is also observed when using IAML. The reason behind this phenomenon is quite simple. Since the IAML is decoupled with the proposal box in learning, it relies more on the accuracy of the detected bounding box. As a contrast, in pixelaligned learning, the variation of proposal boxes serves as a data augmentation in training, which makes it more robust on unseen images from the testing set.

Table 2: Detection results on the DAST1500 dataset. * indicates the results from [47]. † denotes pretrained with SynthText [9]. "MRCNN", "ALA", and "MMD" denote Mask R-CNN, adaptive label assignment in RPN, and the proposed MLP mask decoder.

Method	R	Р	F
TextBoxes*++ [17]	40.9	67.3	50.9
RRD* [19]	43.8	67.2	53.0
EAST* [77]	55.7	70.0	62.0
SegLink* [45]	64.7	66.0	65.3
CTD+TLOC* [25]	60.8	73.8	66.6
PixelLink [*] [6]	75.0	74.5	74.7
ICG† [47]	79.2	79.6	79.4
ReLaText† [35]	82.9	89.0	85.8
MRCNN	79.0	86.3	82.5
MRCNN + ALA	79.8	86.7	83.1
MRCNN + ALA + MMD (MAYOR)	85.5	87.8	86.6
MAYOR w IAML	83.4	87.3	85.3

Table 3: Detection results on RotDAST when using groundtruths instead of predicted bounding boxes.

Method	Rot	DAST	(0°)	RotDAST (45°)			
Methoa	R	Р	F	R	Р	F	
MRCNN	90.8	96.4	93.5	57.2	64.8	60.7	
MAYOR	98.2	99.0	98.6	82.9	88.2	85.5	
MAYOR (IAML)	99.2	99.4	99.3	96.5	96.9	96.7	

Instance-Aware Mask Learning. To better illustrate the effectiveness of the proposed IAML which is superior in distinguishing different instances with accurate mask predictions, we further perform experiments on RotDAST. Specifically, we replace the predicted bounding boxes with the corresponding ground-truth boxes to clearly eliminate the impact from bounding box localization. As shown in Tab. 3, the MLP mask decoder promotes the Mask R-CNN baseline by 5.1% in F-measure. With IAML, another 0.7% increment is obtained. On a more challenging RotDAST with 45 degree, the gaps are further enlarged to 24.8% and 11.2% in F-measure. The results demonstrate that the proposed IAML can well distinguish dense text instances. We list results from different degrees to show the robustness of different methods. As shown in Fig. 6, the proposed method with IAML is quite robust with different rotation degrees. As a contrast, the performance of Mask R-CNN drops rapidly when the rotation degree is close to 45.

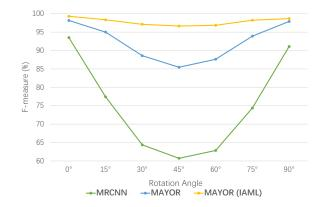


Figure 6: Detection results on RotDAST with different rotation angles when testing with ground-truth bounding boxes.

ALA in RPN. We first study the robustness of hyper-parameter k. As shown in Tab. 4, the k value is quite robust across different values. We take k = 5 as the default setting. Then we perform experiments with anchors of different aspect ratios. The use of ALA enables the number of aspect ratios to be reduced to one as shown in Tab. 5. The two observations make the design of anchors more robust and flexible. Furthermore, a study is also conducted with different types of losses as shown in Tab. 6. Combining with losses of localization and objectness achieves the best performance. Surprisingly, selecting positives with only objectness loss can also achieve an F-measure of 84.4%. We find that it may come from the strong prior that all positive candidates must have an IoU > 0 with a certain ground-truth, which makes the samples quite reliable.

Table 4: Detection results on DAST1500 with different values of k.

k	3	5	7	9	11	13	15
		85.5					
		87.8					
F	86.5	86.6	86.5	86.3	86.6	86.4	86.4

Table 5: Detection results on DAST1500 with different aspect ratios of anchors.

Aspect Ratio	R	Р	F
{1.0}	85.5	87.8	86.6
$\{0.5, 1.0, 2.0\}$	83.7	89.0	86.3
$\{0.25, 0.5, 1.0, 2.0, 4.0\}$	84.8	88.4	86.5

Table 6: Detection results on DAST1500 with different loss settings in adaptive label assignment in RPN, "Loc" and "Obj" denote localization and objectness.

Loc	Obj	R	Р	F
\checkmark		82.8	90.1	86.3
	\checkmark	82.9	85.9	84.4
\checkmark	\checkmark	85.5	87.8	86.6

denote o	,	• · · · · ·	1			- [00	J.							
	ICDA	AR201	5			CTV	W1500			Total-Text				
Ext	R	Р	F	FPS	Ext	R	Р	F	FPS	Ext	R	Р	F	FPS
-	79.7	81.5	80.6	1.6	-	75.6	80.6	78.0	3.9	-	75.1	81.8	78.3	3.9
-	86.0	89.2	87.6	-	-	80.2	80.1	80.1	-	-	76.2	80.9	78.5	-
-	77.8	82.9	80.3	26.1	-	77.7	84.6	81.0	39.8	-	79.4	88.0	83.5	39.6
-	86.1	87.6	86.9	3.5	-	84.1	83.7	83.9	4.5	-	83.9	86.9	85.4	3.8
ST	80.4	84.9	82.6	1.1	ST	85.3	67.9	75.6	-	ST	74.5	82.7	78.4	-
ST	83.9	84.3	84.1	1.8	ST	79.8	83.0	81.4	6.0	ST	79.9	81.2	80.6	6.0
ST	83.5	91.3	87.2	3.4	ST	69.6	89.2	78.4	4.4	ST	75.7	88.6	81.6	4.4
ST	85.0	88.3	86.6	-	ST	77.8	82.7	80.1	-	-	-	-	-	-
ST	78.4	86.6	82.3	4.3	ST	78.3	85.0	81.5	4.3	ST	74.8	83.8	79.0	4.3
ST	81.9	84.0	82.9	26.1	ST	81.2	86.4	83.7	39.8	ST	81.0	89.3	85.0	39.6
ST	83.2	91.8	87.3	12.0	ST	80.2	86.9	83.4	22.0	ST	82.5	87.1	84.7	32.0
ST+MLT	85.8	88.7	87.2	-	-	-	-	-	-	ST+MLT	82.8	83.0	82.9	-
MLT	84.5	86.9	85.7	1.6	MLT	79.7	84.8	82.2	3.9	MLT	78.0	84.0	80.9	3.9
ST	84.3	89.8	86.9	-	ST+MLT	81.1	86.0	83.5	-	ST+MLT	79.9	87.6	83.6	-
ST+MLT	84.7	88.5	86.6	-	ST+MLT	83.0	85.9	84.5	-	ST+MLT	84.9	86.5	85.7	-
MLT	88.4	88.7	88.6	-	TT+MLT	82.3	85.8	84.0	-	MLT	84.7	89.2	86.9	-
-	82.0	90.1	85.9	6.7	-	81.4	87.0	84.1	19.7	-	82.3	88.9	85.5	19.7
-	85.2	90.5	87.8	7.0	-	82.7	88.0	85.3	19.9	-	84.5	88.2	86.3	19.9
-	85.5	89.7	87.6	7.0	-	81.0	89.0	84.9	19.9	-	84.2	87.8	86.0	19.9
MLT	85.9	92.7	89.2	7.0	MLT	83.6	88.7	86.1	19.9	MLT	85.3	92.9	88.9	19.9
MLT	87.3	91.5	89.3	7.0	MLT	82.1	88.7	85.3	19.9	MLT	87.1	90.7	88.9	19.9
	Ext - - ST ST ST ST ST ST ST ST ST MLT MLT	ICD/ Ext R - 79.7 - 86.0 - 77.8 - 86.1 ST 80.4 ST 83.9 ST 83.5 ST 85.0 ST 78.4 ST 81.9 ST 83.2 ST+MLT 85.8 MLT 84.5 ST 84.3 ST+MLT 88.4 - 82.0 - 85.2 - 85.5 MLT 85.9	ICDAR201 Ext R P - 79.7 81.5 - 86.0 89.2 - 77.8 82.9 - 86.1 87.6 ST 80.4 84.9 ST 83.9 84.3 ST 83.5 91.3 ST 85.0 88.3 ST 78.4 86.6 ST 81.9 84.0 ST 84.3 91.8 ST+MLT 84.5 86.9 ST 84.3 89.8 ST+MLT 84.7 88.5 MLT 88.4 88.7 - 82.0 90.1 - 85.2 90.5	ICDAR2015 Ext R P F - 79.7 81.5 80.6 - 86.0 89.2 87.6 - 77.8 82.9 80.3 - 86.1 87.6 86.9 ST 80.4 84.9 82.6 ST 83.9 84.3 84.1 ST 83.5 91.3 87.2 ST 85.0 88.3 86.6 ST 78.4 86.6 82.3 ST 81.9 84.0 82.9 ST 81.9 84.0 82.9 ST 83.2 91.8 87.3 ST+MLT 85.8 88.7 87.2 MLT 84.5 86.9 85.7 ST 84.3 89.8 86.9 ST+MLT 84.7 88.5 86.6 MLT 84.7 88.5 86.6 MLT 84.7 88.6 90.1 85	ICDAR2015 Ext R P F FPS - 79.7 81.5 80.6 1.6 - 86.0 89.2 87.6 - - 77.8 82.9 80.3 26.1 - 86.1 87.6 86.9 3.5 ST 80.4 84.9 82.6 1.1 ST 83.9 84.3 84.1 1.8 ST 83.5 91.3 87.2 3.4 ST 85.0 88.3 86.6 - ST 78.4 86.6 82.3 4.3 ST 81.9 84.0 82.9 26.1 ST 84.3 89.8 86.9 <td< td=""><td>ICDAR2015 Ext R P F FPS Ext - 79.7 81.5 80.6 1.6 - - 86.0 89.2 87.6 - - - 77.8 82.9 80.3 26.1 - - 77.8 82.9 80.3 26.1 - - 86.1 87.6 86.9 3.5 - - 86.1 87.6 86.9 3.5 - ST 80.4 84.9 82.6 1.1 ST ST 83.9 84.3 84.1 1.8 ST ST 83.5 91.3 87.2 3.4 ST ST 85.0 88.3 86.6 - ST ST 81.9 84.0 82.9 26.1 ST ST 81.9 84.0 82.9 26.1 ST ST 81.9 84.0 87.2 -</td><td>ICDAR2015 CTV Ext R P F FPS Ext R - 79.7 81.5 80.6 1.6 - 75.6 - 86.0 89.2 87.6 - - 80.2 - 77.8 82.9 80.3 26.1 - 77.7 - 86.1 87.6 86.9 3.5 - 84.1 ST 80.4 84.9 82.6 1.1 ST 85.3 ST 83.9 84.3 84.1 1.8 ST 79.8 ST 83.5 91.3 87.2 3.4 ST 69.6 ST 85.0 88.3 86.6 - ST 77.8 ST 83.5 91.3 87.2 3.4 ST 78.3 ST 83.5 91.3 87.2 3.4 ST 78.3 ST 84.3 86.6 82.3 4.3 <t< td=""><td>Ext R P F FPS Ext R P - 79.7 81.5 80.6 1.6 - 75.6 80.6 - 86.0 89.2 87.6 - - 80.2 80.1 - 77.8 82.9 80.3 26.1 - 77.7 84.6 - 86.1 87.6 86.9 3.5 - 84.1 83.7 ST 80.4 84.9 82.6 1.1 ST 85.3 67.9 ST 83.9 84.3 84.1 1.8 ST 79.8 83.0 ST 83.5 91.3 87.2 3.4 ST 69.6 89.2 ST 85.0 88.3 86.6 - ST 77.8 82.7 ST 85.0 88.3 86.6 - ST 78.3 85.0 ST 81.9 84.0 82.9 26.1 ST 81.2 <td< td=""><td>ICDAR2015 CTW1500 Ext R P F FPS Ext R P F - 79.7 81.5 80.6 1.6 - 75.6 80.6 78.0 - 86.0 89.2 87.6 - - 80.2 80.1 80.1 - 77.8 82.9 80.3 26.1 - 77.7 84.6 81.0 - 86.1 87.6 86.9 3.5 - 84.1 83.7 83.9 ST 80.4 84.9 82.6 1.1 ST 85.3 67.9 75.6 ST 83.9 84.3 84.1 1.8 ST 79.8 83.0 81.4 ST 83.5 91.3 87.2 3.4 ST 69.6 89.2 78.4 ST 85.0 88.3 86.6 - ST 77.8 82.7 80.1 ST 78.4 86.6 82.3</td></td<></td></t<><td>ICDAR2015 CTW1500 Ext R P F FPS Ext R P F FPS - 79.7 81.5 80.6 1.6 - 75.6 80.6 78.0 3.9 - 86.0 89.2 87.6 - - 80.2 80.1 80.1 - - 77.8 82.9 80.3 26.1 - 77.7 84.6 81.0 39.8 - 86.1 87.6 86.9 3.5 - 84.1 83.7 83.9 4.5 ST 80.4 84.9 82.6 1.1 ST 85.3 67.9 75.6 - ST 83.9 84.3 84.1 1.8 ST 79.8 83.0 81.4 6.0 ST 83.5 91.3 87.2 3.4 ST 69.6 89.2 78.4 4.4 ST 85.0 88.3 86.6 - ST</td><td>ICDAR2015 CTW 1500 Ext R P F FPS Ext R P F FPS Ext - 79.7 81.5 80.6 1.6 - 75.6 80.6 78.0 3.9 - - 86.0 89.2 87.6 - - 80.2 80.1 80.1 - - - 77.8 82.9 80.3 26.1 - 77.7 84.6 81.0 39.8 - - 86.1 87.6 86.9 3.5 - 84.1 83.7 83.9 4.5 - ST 80.4 84.9 82.6 1.1 ST 85.3 67.9 75.6 - ST ST 83.5 91.3 87.2 3.4 ST 69.6 89.2 78.4 4.4 ST ST 83.5 91.3 87.2 3.4 ST 78.3 85.0 81.5 4.3 <</td><td>ICDAR2015 CTW1500 Total Ext R P F FPS Ext R P F FPS Ext R - 79.7 81.5 80.6 1.6 - 75.6 80.6 78.0 3.9 - 75.1 - 86.0 89.2 87.6 - - 80.2 80.1 80.1 - - 76.2 - 77.8 82.9 80.3 26.1 - 77.7 84.6 81.0 39.8 - 79.4 - 86.1 87.6 86.9 3.5 - 84.1 83.7 83.9 4.5 - 83.9 ST 80.4 84.9 82.6 1.1 ST 85.3 67.9 75.6 - ST 74.5 ST 83.5 91.3 87.2 3.4 ST 69.6 89.2 78.4 4.4 ST 75.7 ST 83.0</td><td>ICDAR2015 CTW1500 Total-Text Ext R P F FPS Ext R P F FPS Ext R P - 79.7 81.5 80.6 1.6 - 75.6 80.6 78.0 3.9 - 75.1 81.8 - 86.0 89.2 87.6 - - 80.2 80.1 80.1 - - 76.2 80.9 - 77.8 82.9 80.3 26.1 - 77.7 84.6 81.0 39.8 - 79.4 88.0 - 86.1 87.6 86.9 3.5 - 84.1 83.7 83.9 4.5 - 83.9 86.9 ST 80.4 84.9 82.6 1.1 ST 85.3 67.9 75.6 - ST 74.5 82.7 ST 83.5 91.3 87.2 3.4 ST 75.8 80.1 -</td><td>ICDAR2015 CTW1500 Total-Text Ext R P F FPS Ext R P F FPS Ext R P F - 79.7 81.5 80.6 1.6 - 75.6 80.6 78.0 3.9 - 75.1 81.8 78.3 - 86.0 89.2 87.6 - - 80.2 80.1 80.1 - - 76.2 80.9 78.5 - 77.8 82.9 80.3 26.1 - 77.7 84.6 81.0 39.8 - 79.4 88.0 83.5 - 86.1 87.6 82.6 1.1 ST 85.3 67.9 75.6 - ST 74.5 82.7 78.4 ST 83.9 84.3 84.1 1.8 ST 79.8 83.0 81.4 6.0 ST 79.9 81.2 80.6 ST 83.5 91.3<!--</td--></td></td></td<>	ICDAR2015 Ext R P F FPS Ext - 79.7 81.5 80.6 1.6 - - 86.0 89.2 87.6 - - - 77.8 82.9 80.3 26.1 - - 77.8 82.9 80.3 26.1 - - 86.1 87.6 86.9 3.5 - - 86.1 87.6 86.9 3.5 - ST 80.4 84.9 82.6 1.1 ST ST 83.9 84.3 84.1 1.8 ST ST 83.5 91.3 87.2 3.4 ST ST 85.0 88.3 86.6 - ST ST 81.9 84.0 82.9 26.1 ST ST 81.9 84.0 82.9 26.1 ST ST 81.9 84.0 87.2 -	ICDAR2015 CTV Ext R P F FPS Ext R - 79.7 81.5 80.6 1.6 - 75.6 - 86.0 89.2 87.6 - - 80.2 - 77.8 82.9 80.3 26.1 - 77.7 - 86.1 87.6 86.9 3.5 - 84.1 ST 80.4 84.9 82.6 1.1 ST 85.3 ST 83.9 84.3 84.1 1.8 ST 79.8 ST 83.5 91.3 87.2 3.4 ST 69.6 ST 85.0 88.3 86.6 - ST 77.8 ST 83.5 91.3 87.2 3.4 ST 78.3 ST 83.5 91.3 87.2 3.4 ST 78.3 ST 84.3 86.6 82.3 4.3 <t< td=""><td>Ext R P F FPS Ext R P - 79.7 81.5 80.6 1.6 - 75.6 80.6 - 86.0 89.2 87.6 - - 80.2 80.1 - 77.8 82.9 80.3 26.1 - 77.7 84.6 - 86.1 87.6 86.9 3.5 - 84.1 83.7 ST 80.4 84.9 82.6 1.1 ST 85.3 67.9 ST 83.9 84.3 84.1 1.8 ST 79.8 83.0 ST 83.5 91.3 87.2 3.4 ST 69.6 89.2 ST 85.0 88.3 86.6 - ST 77.8 82.7 ST 85.0 88.3 86.6 - ST 78.3 85.0 ST 81.9 84.0 82.9 26.1 ST 81.2 <td< td=""><td>ICDAR2015 CTW1500 Ext R P F FPS Ext R P F - 79.7 81.5 80.6 1.6 - 75.6 80.6 78.0 - 86.0 89.2 87.6 - - 80.2 80.1 80.1 - 77.8 82.9 80.3 26.1 - 77.7 84.6 81.0 - 86.1 87.6 86.9 3.5 - 84.1 83.7 83.9 ST 80.4 84.9 82.6 1.1 ST 85.3 67.9 75.6 ST 83.9 84.3 84.1 1.8 ST 79.8 83.0 81.4 ST 83.5 91.3 87.2 3.4 ST 69.6 89.2 78.4 ST 85.0 88.3 86.6 - ST 77.8 82.7 80.1 ST 78.4 86.6 82.3</td></td<></td></t<> <td>ICDAR2015 CTW1500 Ext R P F FPS Ext R P F FPS - 79.7 81.5 80.6 1.6 - 75.6 80.6 78.0 3.9 - 86.0 89.2 87.6 - - 80.2 80.1 80.1 - - 77.8 82.9 80.3 26.1 - 77.7 84.6 81.0 39.8 - 86.1 87.6 86.9 3.5 - 84.1 83.7 83.9 4.5 ST 80.4 84.9 82.6 1.1 ST 85.3 67.9 75.6 - ST 83.9 84.3 84.1 1.8 ST 79.8 83.0 81.4 6.0 ST 83.5 91.3 87.2 3.4 ST 69.6 89.2 78.4 4.4 ST 85.0 88.3 86.6 - ST</td> <td>ICDAR2015 CTW 1500 Ext R P F FPS Ext R P F FPS Ext - 79.7 81.5 80.6 1.6 - 75.6 80.6 78.0 3.9 - - 86.0 89.2 87.6 - - 80.2 80.1 80.1 - - - 77.8 82.9 80.3 26.1 - 77.7 84.6 81.0 39.8 - - 86.1 87.6 86.9 3.5 - 84.1 83.7 83.9 4.5 - ST 80.4 84.9 82.6 1.1 ST 85.3 67.9 75.6 - ST ST 83.5 91.3 87.2 3.4 ST 69.6 89.2 78.4 4.4 ST ST 83.5 91.3 87.2 3.4 ST 78.3 85.0 81.5 4.3 <</td> <td>ICDAR2015 CTW1500 Total Ext R P F FPS Ext R P F FPS Ext R - 79.7 81.5 80.6 1.6 - 75.6 80.6 78.0 3.9 - 75.1 - 86.0 89.2 87.6 - - 80.2 80.1 80.1 - - 76.2 - 77.8 82.9 80.3 26.1 - 77.7 84.6 81.0 39.8 - 79.4 - 86.1 87.6 86.9 3.5 - 84.1 83.7 83.9 4.5 - 83.9 ST 80.4 84.9 82.6 1.1 ST 85.3 67.9 75.6 - ST 74.5 ST 83.5 91.3 87.2 3.4 ST 69.6 89.2 78.4 4.4 ST 75.7 ST 83.0</td> <td>ICDAR2015 CTW1500 Total-Text Ext R P F FPS Ext R P F FPS Ext R P - 79.7 81.5 80.6 1.6 - 75.6 80.6 78.0 3.9 - 75.1 81.8 - 86.0 89.2 87.6 - - 80.2 80.1 80.1 - - 76.2 80.9 - 77.8 82.9 80.3 26.1 - 77.7 84.6 81.0 39.8 - 79.4 88.0 - 86.1 87.6 86.9 3.5 - 84.1 83.7 83.9 4.5 - 83.9 86.9 ST 80.4 84.9 82.6 1.1 ST 85.3 67.9 75.6 - ST 74.5 82.7 ST 83.5 91.3 87.2 3.4 ST 75.8 80.1 -</td> <td>ICDAR2015 CTW1500 Total-Text Ext R P F FPS Ext R P F FPS Ext R P F - 79.7 81.5 80.6 1.6 - 75.6 80.6 78.0 3.9 - 75.1 81.8 78.3 - 86.0 89.2 87.6 - - 80.2 80.1 80.1 - - 76.2 80.9 78.5 - 77.8 82.9 80.3 26.1 - 77.7 84.6 81.0 39.8 - 79.4 88.0 83.5 - 86.1 87.6 82.6 1.1 ST 85.3 67.9 75.6 - ST 74.5 82.7 78.4 ST 83.9 84.3 84.1 1.8 ST 79.8 83.0 81.4 6.0 ST 79.9 81.2 80.6 ST 83.5 91.3<!--</td--></td>	Ext R P F FPS Ext R P - 79.7 81.5 80.6 1.6 - 75.6 80.6 - 86.0 89.2 87.6 - - 80.2 80.1 - 77.8 82.9 80.3 26.1 - 77.7 84.6 - 86.1 87.6 86.9 3.5 - 84.1 83.7 ST 80.4 84.9 82.6 1.1 ST 85.3 67.9 ST 83.9 84.3 84.1 1.8 ST 79.8 83.0 ST 83.5 91.3 87.2 3.4 ST 69.6 89.2 ST 85.0 88.3 86.6 - ST 77.8 82.7 ST 85.0 88.3 86.6 - ST 78.3 85.0 ST 81.9 84.0 82.9 26.1 ST 81.2 <td< td=""><td>ICDAR2015 CTW1500 Ext R P F FPS Ext R P F - 79.7 81.5 80.6 1.6 - 75.6 80.6 78.0 - 86.0 89.2 87.6 - - 80.2 80.1 80.1 - 77.8 82.9 80.3 26.1 - 77.7 84.6 81.0 - 86.1 87.6 86.9 3.5 - 84.1 83.7 83.9 ST 80.4 84.9 82.6 1.1 ST 85.3 67.9 75.6 ST 83.9 84.3 84.1 1.8 ST 79.8 83.0 81.4 ST 83.5 91.3 87.2 3.4 ST 69.6 89.2 78.4 ST 85.0 88.3 86.6 - ST 77.8 82.7 80.1 ST 78.4 86.6 82.3</td></td<>	ICDAR2015 CTW1500 Ext R P F FPS Ext R P F - 79.7 81.5 80.6 1.6 - 75.6 80.6 78.0 - 86.0 89.2 87.6 - - 80.2 80.1 80.1 - 77.8 82.9 80.3 26.1 - 77.7 84.6 81.0 - 86.1 87.6 86.9 3.5 - 84.1 83.7 83.9 ST 80.4 84.9 82.6 1.1 ST 85.3 67.9 75.6 ST 83.9 84.3 84.1 1.8 ST 79.8 83.0 81.4 ST 83.5 91.3 87.2 3.4 ST 69.6 89.2 78.4 ST 85.0 88.3 86.6 - ST 77.8 82.7 80.1 ST 78.4 86.6 82.3	ICDAR2015 CTW1500 Ext R P F FPS Ext R P F FPS - 79.7 81.5 80.6 1.6 - 75.6 80.6 78.0 3.9 - 86.0 89.2 87.6 - - 80.2 80.1 80.1 - - 77.8 82.9 80.3 26.1 - 77.7 84.6 81.0 39.8 - 86.1 87.6 86.9 3.5 - 84.1 83.7 83.9 4.5 ST 80.4 84.9 82.6 1.1 ST 85.3 67.9 75.6 - ST 83.9 84.3 84.1 1.8 ST 79.8 83.0 81.4 6.0 ST 83.5 91.3 87.2 3.4 ST 69.6 89.2 78.4 4.4 ST 85.0 88.3 86.6 - ST	ICDAR2015 CTW 1500 Ext R P F FPS Ext R P F FPS Ext - 79.7 81.5 80.6 1.6 - 75.6 80.6 78.0 3.9 - - 86.0 89.2 87.6 - - 80.2 80.1 80.1 - - - 77.8 82.9 80.3 26.1 - 77.7 84.6 81.0 39.8 - - 86.1 87.6 86.9 3.5 - 84.1 83.7 83.9 4.5 - ST 80.4 84.9 82.6 1.1 ST 85.3 67.9 75.6 - ST ST 83.5 91.3 87.2 3.4 ST 69.6 89.2 78.4 4.4 ST ST 83.5 91.3 87.2 3.4 ST 78.3 85.0 81.5 4.3 <	ICDAR2015 CTW1500 Total Ext R P F FPS Ext R P F FPS Ext R - 79.7 81.5 80.6 1.6 - 75.6 80.6 78.0 3.9 - 75.1 - 86.0 89.2 87.6 - - 80.2 80.1 80.1 - - 76.2 - 77.8 82.9 80.3 26.1 - 77.7 84.6 81.0 39.8 - 79.4 - 86.1 87.6 86.9 3.5 - 84.1 83.7 83.9 4.5 - 83.9 ST 80.4 84.9 82.6 1.1 ST 85.3 67.9 75.6 - ST 74.5 ST 83.5 91.3 87.2 3.4 ST 69.6 89.2 78.4 4.4 ST 75.7 ST 83.0	ICDAR2015 CTW1500 Total-Text Ext R P F FPS Ext R P F FPS Ext R P - 79.7 81.5 80.6 1.6 - 75.6 80.6 78.0 3.9 - 75.1 81.8 - 86.0 89.2 87.6 - - 80.2 80.1 80.1 - - 76.2 80.9 - 77.8 82.9 80.3 26.1 - 77.7 84.6 81.0 39.8 - 79.4 88.0 - 86.1 87.6 86.9 3.5 - 84.1 83.7 83.9 4.5 - 83.9 86.9 ST 80.4 84.9 82.6 1.1 ST 85.3 67.9 75.6 - ST 74.5 82.7 ST 83.5 91.3 87.2 3.4 ST 75.8 80.1 -	ICDAR2015 CTW1500 Total-Text Ext R P F FPS Ext R P F FPS Ext R P F - 79.7 81.5 80.6 1.6 - 75.6 80.6 78.0 3.9 - 75.1 81.8 78.3 - 86.0 89.2 87.6 - - 80.2 80.1 80.1 - - 76.2 80.9 78.5 - 77.8 82.9 80.3 26.1 - 77.7 84.6 81.0 39.8 - 79.4 88.0 83.5 - 86.1 87.6 82.6 1.1 ST 85.3 67.9 75.6 - ST 74.5 82.7 78.4 ST 83.9 84.3 84.1 1.8 ST 79.8 83.0 81.4 6.0 ST 79.9 81.2 80.6 ST 83.5 91.3 </td

Table 7: The single-scale results on ICDAR2015, CTW1500, and Total-Text. Ext is the short for external data used in training stage. "ST" and "MLT" denote SynthText [9] and ICDAR2017-MLT [38].

4.4 Comparison with State-of-the-Art Methods

We compare our MAYOR with recent state-of-the-art methods on DAST1500, MSRA-TD500, ICDAR2015, CTW1500, and Total-Text to demonstrate its effectiveness for dense and arbitrary-shaped text detection.

4.4.1 Evaluation on Dense and Arbitrary-Shaped Text Benchmark. We evaluate the proposed method on DAST1500 to test its performance for dense and arbitrary-shaped texts. As shown in Tab. 2, with the help of ALA and MMD, MAYOR achieves a new state-ofthe-art result of 85.5%, 87.8%, and 86.6% in recall, precision, and F-measure respectively without external data, and outperforms ICG [47] by a large margin. Though ReLaText [35] uses a powerful graph convolutional network and additional pretraining data, our method trained with only original annotations outperforms ReLaText by 0.8% in F-measure. Compared with state-of-the-art methods which mostly utilize flexible bottom-up representations, MAYOR directly works in a top-down manner, which also demonstrates top-down modeling can also perform well on dense texts.

4.4.2 Evaluation on Multi-Oriented Text Benchmark. We evaluate our method on MSRA-TD500 and ICDAR2015 to test its performance for multi-oriented texts. As shown in Tab. 8, MAYOR achieves 85.2%, 91.7%, and 88.3% on MSRA-TD500 without external data, outperforming existing SOTA methods (e.g. DB [18], DRRG [73], ReLaText [35]) by a large margin. It also outperforms MTS v3 [16] which uses a segmentation-based method to generated proposals. Compared with MTS v3, MAYOR benefits from global modeling in which proposals are further refined in fast R-CNN branch, alleviating the accumulated localization errors from proposal generation.

Since the scales of texts in ICDAR1205 are generally small, we follow the common practice to use a larger scale input in which the short side to resized to 1440 for testing. On ICDAR2015, MAYOR

achieves 87.8% and 87.6% (IAML) F-measure without external data as shown in Tab. 7, which outperforms most methods and is only inferior to SD [73] that uses ICDAR2017-MLT. To fairly compared with methods that use external data, MLT is also combined as pre-training data. With MLT, MAYOR achieves state-of-the-art results of 89.2% and 89.3% (IAML), indicating the effectiveness of detecting multi-oriented texts.

Table 8: The single-scale results on MSRA-TD500. * indicates multi-scale testing. "RCTW" denotes RCTW17 [46].

Method	Ext	R	Р	F	FPS
EAST [77]	-	67.4	87.3	76.1	13.2
RRPN [37]	-	68.0	82.0	74.0	-
ITN [51]	-	72.3	90.3	80.3	-
Border* [63]	-	77.4	83.0	80.1	-
PAN [54]	-	77.3	80.7	78.9	30.2
ATRR [55]	-	82.1	85.2	83.6	-
SegLink [45]	ST	70.0	86.0	77.0	8.9
RRD [19]	ST	73.0	87.0	79.0	10.0
Corner [34]	ST	76.2	87.6	81.5	5.7
MCN [27]	ST	79.0	88.0	83.0	-
TextSnake [30]	ST	73.9	83.2	78.3	1.1
SAE [49]	ST	81.7	84.2	82.9	-
TextField [62]	ST	75.9	87.4	81.3	-
DB [18]	ST	79.2	91.5	84.9	32.0
MTS v3 [16]	ST	90.7	77.5	83.5	-
ReLaText [35]	ST	83.2	90.5	86.7	8.3
PixelLink [6]	IC15	73.2	83.0	77.8	3.0
SBD [26]	RCTW	80.5	89.6	84.8	3.2
CRAFT [1]	MLT	78.2	88.2	82.9	8.6
DRRG [73]	ST+MLT	82.3	88.1	85.1	-
MAYOR	-	85.2	91.7	88.3	20.5




Figure 7: Qualitative results on DAST1500, MSRA-TD500, ICADR2015, CTW1500, and Total-Text. The first two rows and the last two rows are results from MAYOR and MAYOR (IAML), respectively.

4.4.3 Evaluation on Curved Text Benchmark. To show the performance of our method for curved texts, we compare its performance with the state-of-the-arts on CTW1500 and Total-Text. As shown in Tab. 7, the proposed method is much better than other methods including TextSnake [30], MSR [64], and DB [18], which are designed for curved texts. MAYOR achieves 85.3% and 84.9% (IAML) in F-measure on CTW1500 without external data and outperforms recently proposed methods ContourNet [57], DRRG [73], and SD [59]. With MLT as pretraining data, it achieves state-of-the-art result of 86.1% in F-measure. Compared with SD, which is also a Mask R-CNN based framework, the proposed ALA in RPN can exploit more samples for long texts with extreme aspect ratios. And the proposed MMD and IAML are also more robust in detecting long texts.

On Total-Text, MAYOR achieves 86.3% and 86.0% (IAML) in Fmeasure without external data, outperforming existing methods except for SD which uses ICADAR2017-MLT as the external data. When MLT is also combined in training, a state-of-the-art result of 88.9% in F-measure is achieved, outperforming SD by 2%. The performance across different datasets shows the effectiveness and robustness in various scene text cases. Detection results on five datasets are visualized in Fig. 7.

4.5 General Instance Segmentation on COCO

The proposed method is general since we consider texts as one type of instance during modeling. When MMD is added to MRCNN, we find an increment from 35.1% to 35.6% on mask AP on COCO validation set, which illustrates its effectiveness. Though close instances within the same category are relatively rare on COCO, learning confusion exists and results in fragment prediction. We observe 2%-5% AP improvement on snowboard, hot dog, and toothbrush which are also long and thin. As shown in Fig. 8, the prediction is more compact and complete due to global modeling.



Figure 8: Visualization results on COCO.

5 CONCLUSION

In this work, we rethink the limitation of Mask R-CNN based methods on dense scene text detection and point out the learning confusion issue in the mask head. An MLP mask decoder is proposed to alleviate the issue. We alternatively propose instance-aware mask learning to eliminate this issue from a global perspective. The adaptive label assignment is also designed for better matching texts with extreme aspect ratios. With the proposed techniques, our method, namely MAYOR, can better detect dense and arbitrary-shaped text. The performance on five public benchmarks demonstrates the effectiveness and robustness of our approach. We'd like to combine text recognition [39, 40], self-supervised learning [14, 31, 32, 69, 75, 76], and knowledge distillation [65, 66] to build a robust text reading system.

ACKNOWLEDGMENTS

This work is supported by the Open Research Project of the State Key Laboratory of Media Convergence and Communication, Communication University of China, China (No. SKLMCC2020KF004), the Beijing Municipal Science & Technology Commission (Z1911000 07119002), the Key Research Program of Frontier Sciences, CAS, Grant NO ZDBS-LY-7024, the National Natural Science Foundation of China (No. 62006221), and CAAI-Huawei MindSpore Open Fund.

REFERENCES

- Youngmin Baek, Bado Lee, Dongyoon Han, Sangdoo Yun, and Hwalsuk Lee. 2019. Character region awareness for text detection. In CVPR. 9365–9374.
- [2] Yudi Chen, Wei Wang, Yu Zhou, Fei Yang, Dongbao Yang, and Weiping Wang. 2020. Self-Training for Domain Adaptive Scene Text Detection. In *ICPR*. 850–857.
- [3] Yudi Chen, Yu Zhou, Dongbao Yang, and Weiping Wang. 2019. Constrained Relation Network for Character Detection in Scene Images. In *PRICAI*, Vol. 11672. 137–149.
- [4] Chee Kheng Ch'ng and Chee Seng Chan. 2017. Total-text: A comprehensive dataset for scene text detection and recognition. In *ICDAR*. 935–942.
- [5] Xuangeng Chu, Anlin Zheng, Xiangyu Zhang, and Jian Sun. 2020. Detection in crowded scenes: One proposal, multiple predictions. In CVPR. 12214–12223.
- [6] Dan Deng, Haifeng Liu, Xuelong Li, and Deng Cai. 2018. Pixellink: Detecting scene text via instance segmentation. In AAAI. 6773–6780.
- [7] Wei Feng, Wenhao He, Fei Yin, Xu-Yao Zhang, and Cheng-Lin Liu. 2019. TextDragon: An end-to-end framework for arbitrary shaped text spotting. In *ICCV*. 9076–9085.
- [8] Ross Girshick. 2015. Fast R-CNN. In ICCV. 1440–1448.
- [9] Ankush Gupta, Andrea Vedaldi, and Andrew Zisserman. 2016. Synthetic data for text localisation in natural images. In CVPR. 2315–2324. Classification of the CVPR. 2315–2324.
- [10] Kaiming He, Georgia Gkioxari, Piotr Dollár, and Ross Girshick. 2017. Mask R-CNN. In ICCV. 2980–2988.
- [11] Pan He, Weilin Huang, Tong He, Qile Zhu, Yu Qiao, and Xiaolin Li. 2017. Single shot text detector with regional attention. In *ICCV*. 3047–3055.
- [12] Wenhao He, Xu-Yao Zhang, Fei Yin, and Cheng-Lin Liu. 2017. Deep direct regression for multi-oriented scene text detection. In *ICCV*. 745–753.
- [13] Dimosthenis Karatzas, Lluis Gomez-Bigorda, Anguelos Nicolaou, Suman Ghosh, Andrew Bagdanov, Masakazu Iwamura, Jiri Matas, Lukas Neumann, Vijay Ramaseshan Chandrasekhar, Shijian Lu, et al. 2015. ICDAR 2015 competition on robust reading. In *ICDAR*. 1156–1160.
- [14] Wei Li, Dezhao Luo, Bo Fang, Yu Zhou, and Weiping Wang. 2021. Video 3D Sampling for Self-supervised Representation Learning. CoRR abs/2107.03578 (2021).
- [15] Minghui Liao, Pengyuan Lyu, Minghang He, Cong Yao, Wenhao Wu, and Xiang Bai. 2021. Mask textSpotter: An end-to-end trainable neural network for spotting text with arbitrary shapes. *IEEE TPAMI* (2021), 532–548.
- [16] Minghui Liao, Guan Pang, Jing Huang, Tal Hassner, and Xiang Bai. 2020. Mask TextSpotter v3: Segmentation proposal network for robust scene text spotting. In ECCV. 706–722.
- [17] Minghui Liao, Baoguang Shi, and Xiang Bai. 2018. Textboxes++: A single-shot oriented scene text detector. *IEEE TIP* (2018), 3676–3690.
- [18] Minghui Liao, Zhaoyi Wan, Cong Yao, Kai Chen, and Xiang Bai. 2020. Real-time scene text detection with differentiable binarization. In AAAI. 11474–11481.
- [19] Minghui Liao, Zhen Zhu, Baoguang Shi, Gui-song Xia, and Xiang Bai. 2018. Rotation-sensitive regression for oriented scene text detection. In CVPR. 5909– 5918.
- [20] Tsung-Yi Lin, Piotr Dollár, Ross Girshick, Kaiming He, Bharath Hariharan, and Serge Belongie. 2017. Feature pyramid networks for object detection. In CVPR. 2117–2125.
- [21] Juhua Liu, Zhe Chen, Bo Du, and Dacheng Tao. 2020. ASTS: A unified framework for arbitrary shape text spotting. *IEEE TIP* (2020), 5924–5936.
- [22] Yuliang Liu, Hao Chen, Chunhua Shen, Tong He, Lianwen Jin, and Liangwei Wang. 2020. ABCNet: Real-time scene text spotting with adaptive bezier-curve network. In CVPR. 9806–9815.
- [23] Yuliang Liu and Lianwen Jin. 2017. Deep matching prior network: Toward tighter multi-oriented text detection. In CVPR. 3454–3461.
- [24] Yuliang Liu, Lianwen Jin, and Chuanming Fang. 2019. Arbitrarily shaped scene text detection with a mask tightness text detector. IEEE TIP (2019), 2918–2930.
- [25] Yuliang Liu, Lianwen Jin, Shuaitao Zhang, Canjie Luo, and Sheng Zhang. 2019. Curved scene text detection via transverse and longitudinal sequence connection. *PR* (2019), 337–345.
- [26] Yuliang Liu, Sheng Zhang, Lianwen Jin, Lele Xie, Yaqiang Wu, and Zhepeng Wang. 2019. Omnidirectional scene text detection with sequential-free box discretization. In *IJCAI*. 3052–3058.
- [27] Zichuan Liu, Guosheng Lin, Sheng Yang, Jiashi Feng, Weisi Lin, and Wang Ling Goh. 2018. Learning markov clustering networks for scene text detection. In CVPR. 6936–6944.
- [28] Zichuan Liu, Guosheng Lin, Sheng Yang, Fayao Liu, Weisi Lin, and Wang Ling Goh. 2019. Towards robust curve text detection with conditional spatial expansion. In CVPR. 7269–7278.
- [29] Jonathan Long, Evan Shelhamer, and Trevor Darrell. 2015. Fully convolutional networks for semantic segmentation. In CVPR. 3431–3440.
- [30] Shangbang Long, Jiaqiang Ruan, Wenjie Zhang, Xin He, Wenhao Wu, and Cong Yao. 2018. Textsnake: A flexible representation for detecting text of arbitrary shapes. In ECCV. 20–36.
- [31] Dezhao Luo, Bo Fang, Yu Zhou, Yucan Zhou, Dayan Wu, and Weiping Wang. 2020. Exploring Relations in Untrimmed Videos for Self-Supervised Learning.

CoRR abs/2008.02711 (2020).

- [32] Dezhao Luo, Chang Liu, Yu Zhou, Dongbao Yang, Can Ma, Qixiang Ye, and Weiping Wang. 2020. Video Cloze Procedure for Self-Supervised Spatio-Temporal Learning. In AAAI. 11701–11708.
- [33] Pengyuan Lyu, Minghui Liao, Cong Yao, Wenhao Wu, and Xiang Bai. 2018. Mask textSpotter: An end-to-end trainable neural network for spotting text with arbitrary shapes. In ECCV. 71–88.
- [34] Pengyuan Lyu, Cong Yao, Wenhao Wu, Shuicheng Yan, and Xiang Bai. 2018. Multioriented scene text detection via corner localization and region segmentation. In *CVPR*. 7553–7563.
- [35] Chixiang Ma, Lei Sun, Zhuoyao Zhong, and Qiang Huo. 2021. ReLaText: Exploiting visual relationships for arbitrary-shaped scene text detection with graph convolutional networks. *PR* (2021), 337–345.
- [36] Chixiang Ma, Zhuoyao Zhong, Lei Sun, and Qiang Huo. 2019. A relation network based approach to curved text detection. In *ICDAR*, 707–713.
- [37] Jianqi Ma, Weiyuan Shao, Hao Ye, Li Wang, Hong Wang, Yingbin Zheng, and Xiangyang Xue. 2018. Arbitrary-oriented scene text detection via rotation proposals. *IEEE TMM* (2018), 3111–3122.
- [38] Nibal Nayef, Fei Yin, Imen Bizid, Hyunsoo Choi, Yuan Feng, Dimosthenis Karatzas, Zhenbo Luo, Umapada Pal, Christophe Rigaud, Joseph Chazalon, et al. 2017. Icdar2017 robust reading challenge on multi-lingual scene text detection and script identification-rrc-mlt. In ICDAR. 1454–1459.
- [39] Zhi Qiao, Xugong Qin, Yu Zhou, Fei Yang, and Weiping Wang. 2020. Gaussian Constrained Attention Network for Scene Text Recognition. In *ICPR*. 3328–3335.
- [40] Zhi Qiao, Yu Zhou, Dongbao Yang, Yucan Zhou, and Weiping Wang. 2020. SEED: Semantics Enhanced Encoder-Decoder Framework for Scene Text Recognition. In CVPR, 13525–13534.
- [41] Siyang Qin, Alessandro Bissacco, Michalis Raptis, Yasuhisa Fujii, and Ying Xiao. 2019. Towards unconstrained end-to-end text spotting. In *ICCV*. 4704–4714.
- [42] Xugong Qin, Yu Zhou, Youhui Guo, Dayan Wu, and Weiping Wang. 2021. FC²RN: A Fully Convolutional Corner Refinement Network for Accurate Multi-Oriented Scene Text Detection. In *ICASSP*, 4350–4354.
- [43] Xugong Qin, Yu Zhou, Dongbao Yang, and Weiping Wang. 2019. Curved Text Detection in Natural Scene Images with Semi- and Weakly-Supervised Learning. In *ICDAR*. 559–564.
- [44] Shaoqing Ren, Kaiming He, Ross Girshick, and Jian Sun. 2015. Faster R-CNN: Towards real-time object detection with region proposal networks. In *NeurIPS*. 91–99.
- [45] Baoguang Shi, Xiang Bai, and Serge Belongie. 2017. Detecting oriented text in natural images by linking segments. In CVPR. 2550–2558.
- [46] Baoguang Shi, Cong Yao, Minghui Liao, Mingkun Yang, Pei Xu, Linyan Cui, Serge Belongie, Shijian Lu, and Xiang Bai. 2017. Icdar2017 competition on reading chinese text in the wild (rctw-17). In *ICDAR*. 1429–1434.
- [47] Jun Tang, Zhibo Yang, Yongpan Wang, Qi Zheng, Yongchao Xu, and Xiang Bai. 2019. SegLink++: Detecting dense and arbitrary-shaped scene text by instanceaware component grouping. *PR* (2019), 106954.
- [48] Zhi Tian, Weilin Huang, Tong He, Pan He, and Yu Qiao. 2016. Detecting text in natural image with connectionist text proposal network. In ECCV. 56–72.
- [49] Zhuotao Tian, Michelle Shu, Pengyuan Lyu, Ruiyu Li, Chao Zhou, Xiaoyong Shen, and Jiaya Jia. 2019. Learning shape-aware embedding for scene text detection. In *CVPR*. 4234–4243.
- [50] Fangfang Wang, Yifeng Chen, Fei Wu, and Xi Li. 2020. TextRay: Contour-based geometric modeling for arbitrary-shaped scene text detection. In ACM MM. 111– 119.
- [51] Fangfang Wang, Liming Zhao, Xi Li, Xinchao Wang, and Dacheng Tao. 2018. Geometry-aware scene text detection with instance transformation network. In *CVPR*. 1381–1389.
- [52] Pengfei Wang, Chengquan Zhang, Fei Qi, Zuming Huang, Mengyi En, Junyu Han, Jingtuo Liu, Errui Ding, and Guangming Shi. 2019. A single-shot arbitrarilyshaped text detector based on context attended multi-task learning. In ACM MM. 1277–1285.
- [53] Wenhai Wang, Enze Xie, Xiang Li, Wenbo Hou, Tong Lu, Gang Yu, and Shuai Shao. 2019. Shape robust text detection with progressive scale expansion network. In CVPR. 9336–9345.
- [54] Wenhai Wang, Enze Xie, Xiaoge Song, Yuhang Zang, Wenjia Wang, Tong Lu, Gang Yu, and Chunhua Shen. 2019. Efficient and accurate arbitrary-shaped text detection with pixel aggregation network. In *ICCV*. 8440–8449.
- [55] Xiaobing Wang, Yingying Jiang, Zhenbo Luo, Cheng-Lin Liu, Hyunsoo Choi, and Sungjin Kim. 2019. Arbitrary shape scene text detection with adaptive text region representation. In CVPR. 6449–6458.
- [56] Yuxin Wang, Hongtao Xie, Zilong Fu, and Yongdong Zhang. 2019. DSRN: A deep scale relationship network for scene text detection.. In *IJCAI*. 947–953.
- [57] Yuxin Wang, Hongtao Xie, Zheng-Jun Zha, Mengting Xing, Zilong Fu, and Yongdong Zhang. 2020. ContourNet: Taking a further step toward accurate arbitraryshaped scene text detection. In CVPR. 11750–11759.
- [58] Yue Wu and Prem Natarajan. 2017. Self-organized text detection with minimal post-processing via border learning. In *ICCV*. 5000–5009.

- [59] Shanyu Xiao, Liangrui Peng, Yan Ruijie, An Keyu, Yao Gang, and Min Jaesik. 2020. Sequential deformation for accurate scene text detection. In ECCV. 108–124.
- [60] Enze Xie, Yuhang Zang, Shuai Shao, Gang Yu, Cong Yao, and Guangyao Li. 2019. Scene text detection with supervised pyramid context network. In AAAI. 9038–9045.
- [61] Youjiang Xu, Jiaqi Duan, Zhanghui Kuang, Xiaoyu Yue, Hongbin Sun, Yue Guan, and Wayne Zhang. 2019. Geometry normalization networks for accurate scene text detection. In *ICCV*. 9137–9146.
- [62] Yongchao Xu, Yukang Wang, Wei Zhou, Yongpan Wang, Zhibo Yang, and Xiang Bai. 2019. TextField: Learning a deep direction field for irregular scene text detection. *IEEE TIP* (2019), 5566–5579.
- [63] Chuhui Xue, Shijian Lu, and Fangneng Zhan. 2018. Accurate scene text detection through border semantics awareness and bootstrapping. In ECCV. 355–372.
- [64] Chuhui Xue, Shijian Lu, and Wei Zhang. 2019. MSR: multi-scale shape regression for scene text detection. In IJCAI. 989–995.
- [65] Dongbao Yang, Yu Zhou, and Weiping Wang. 2021. Multi-View Correlation Distillation for Incremental Object Detection. CoRR abs/2107.01787 (2021).
- [66] Dongbao Yang, Yu Zhou, Dayan Wu, Can Ma, Fei Yang, and Weiping Wang. 2020. Two-Level Residual Distillation based Triple Network for Incremental Object Detection. CoRR abs/2007.13428 (2020).
- [67] Cong Yao, Xiang Bai, and Wenyu Liu. 2014. A unified framework for multioriented text detection and recognition. *IEEE TIP* (2014), 4737–4749.
- [68] Cong Yao, Xiang Bai, Wenyu Liu, Yi Ma, and Zhuowen Tu. 2012. Detecting texts of arbitrary orientations in natural images. In CVPR. 1083–1090.
- [69] Yuan Yao, Chang Liu, Dezhao Luo, Yu Zhou, and Qixiang Ye. 2020. Video Playback Rate Perception for Self-Supervised Spatio-Temporal Representation Learning.

In CVPR. 6547-6556.

- [70] Jian Ye, Zhe Chen, Juhua Liu, and Bo Du. 2020. TextFuseNet: Scene text detection with richer fused features. In *IJCAI*. 516–522.
- [71] Chengquan Zhang, Borong Liang, Zuming Huang, Mengyi En, Junyu Han, Errui Ding, and Xinghao Ding. 2019. Look more than once: An accurate detector for text of arbitrary shapes. In *CVPR*. 10552–10561.
- [72] Sheng Zhang, Yuliang Liu, Lianwen Jin, and Canjie Luo. 2018. Feature enhancement network: A refined scene text detector. In AAAI. 2612–2619.
- [73] Shi-Xue Zhang, Xiaobin Zhu, Jie-Bo Hou, Chang Liu, Chun Yang, Hongfa Wang, and Xu-Cheng Yin. 2020. Deep relational reasoning graph network for arbitrary shape text detection. In *CVPR*. 9696–9705.
- [74] Xiaosong Zhang, Fang Wan, Chang Liu, Rongrong Ji, and Qixiang Ye. 2019. FreeAnchor: Learning to match anchors for visual object detection. In *NeurIPS*. 147–155.
- [75] Yifei Zhang, Chang Liu, Yu Zhou, Wei Wang, Weiping Wang, and Qixiang Ye. 2020. Progressive Cluster Purification for Unsupervised Feature Learning. In *ICPR*. 8476–8483.
- [76] Yifei Zhang, Yu Zhou, and Weiping Wang. 2021. Exploring Instance Relations for Unsupervised Feature Embedding. CoRR abs/2105.03341 (2021).
- [77] Xinyu Zhou, Cong Yao, He Wen, Yuzhi Wang, Shuchang Zhou, Weiran He, and Jiajun Liang. 2017. EAST: An efficient and accurate scene text detector. In CVPR. 2642–2651.
- [78] Yu Zhou, Hongtao Xie, Shancheng Fang, Yan Li, and Yongdong Zhang. 2020. CRNet: A center-aware representation for detecting text of arbitrary shapes. In ACM MM. 2571–2580.