Automata for dynamic answer set solving: Preliminary report

Pedro Cabalar University of Corunna, Spain Martín Diéguez Université d'Angers, France

Susana Hahn and Torsten Schaub University of Potsdam, Germany

Abstract

We explore different ways of implementing temporal constraints expressed in an extension of Answer Set Programming (ASP) with language constructs from dynamic logic. Foremost, we investigate how automata can be used for enforcing such constraints. The idea is to transform a dynamic constraint into an automaton expressed in terms of a logic program that enforces the satisfaction of the original constraint. What makes this approach attractive is its independence of time stamps and the potential to detect unsatisfiability. On the one hand, we elaborate upon a transformation of dynamic formulas into alternating automata that relies on meta-programming in ASP. This is the first application of reification applied to theory expressions in gringo. On the other hand, we propose two transformations of dynamic formulas into monadic second-order formulas. These can then be used by off-the-shelf tools to construct the corresponding automata. We contrast both approaches empirically with the one of the temporal ASP solver *telingo* that directly maps dynamic constraints to logic programs. Since this preliminary study is restricted to dynamic formulas in integrity constraints, its implementations and (empirical) results readily apply to conventional linear dynamic logic, too.

1 Introduction

Answer Set Programming (ASP [1]) has become a popular approach to solving knowledge-intense combinatorial search problems due to its performant solving engines and expressive modeling language. However, both are mainly geared towards static domains and lack native support for handling dynamic applications. Rather *change* is accommodated by producing copies of variables, one for each state. This does not only produce redundancy but also leaves the ASP machinery largely uninformed about the temporal structure of the problem.

This preliminary work explores alternative ways of implementing temporal (integrity) constraints in (linear) *Dynamic Equilibrium Logic* (DEL; [2, 3]) by using automata [4]. On the one hand, DEL is expressive enough to subsume

more basic systems, like (linear) Temporal Equilibrium Logic [5, 6] or even its metric variant [7]. On the other hand, our restriction to integrity constraints allows us to draw on work in conventional linear dynamic and temporal logic (cf. Proposition 3). Although this amounts to using dynamic formulas to filter "stable temporal models" rather than to let them take part in the formation of such models, it allows us to investigate a larger spectrum of alternatives in a simpler setting. Once fully elaborated, we plan to generalize our approach to the full setting. Moreover, we are interested in implementing our approach by means of existing ASP systems, which motivates our restriction to the finite trace variant of DEL, called DEL_f.

In more detail, Section 2 to 4 lay the basic foundations of our approach by introducing DEL, some automata theory, and a translation from dynamic formula into alternating automata. We then develop and empirically evaluate three different approaches. First, the one based on alternating automata from Section 4. This approach is implemented entirely in ASP and relies on metaprogramming. As such it is the first application of gringo's reification machinery to user defined language constructs (defined by a theory grammar; cf. [8]). Second, the one elaborated in Section 5, proposing two alternative transformations of dynamic formula into monadic second order formulas. These formulas can then be passed to the off-the-shelf automata construction tool MONA [9] that turns them into deterministic automata. And finally, the approach of telingo [10, 11], transforming each dynamic constraint directly into a logic program. All three approaches result in a program that allows us to sift out "stable temporal models" satisfying the original dynamic constraints. Usually, these models are generated by another logic program, like a planning encoding and instance.

2 Linear Dynamic Equilibrium Logic

Given a set \mathcal{P} of propositional variables (called *alphabet*), *dynamic formulas* φ and *path expressions* ρ are mutually defined by the pair of grammar rules:

$$\varphi ::= a \mid \perp \mid \top \mid \ [\rho] \varphi \mid \langle \rho \rangle \varphi \qquad \qquad \rho ::= \tau \mid \varphi? \mid \rho + \rho \mid \rho; \rho \mid \rho^*.$$

This syntax is similar to the one of Dynamic Logic (DL; [12]) but differs in the construction of atomic path expressions: While DL uses a separate alphabet for *atomic actions*, LDL has a single alphabet \mathcal{P} and the only atomic path expression is the (transition) constant $\tau \notin \mathcal{P}$ (read as "step"). Thus, each ρ is a regular expression formed with the constant τ plus the test construct φ ? that may refer to propositional atoms in the (single) alphabet \mathcal{P} . As with LDL [13], we sometimes use a propositional formula ϕ as a path expression and let it stand for $(\phi?; \tau)$. This means that the reading of \top as a path expression amounts to $(\top?; \tau)$ which is just equivalent to τ , as we see below. Another abbreviation is the sequence of *n* repetitions of some expression ρ defined as $\rho^0 \stackrel{def}{=} \top$? and $\rho^{n+1} \stackrel{def}{=} \rho; \rho^n$.

The above language allows us to capture several derived operators, like the

Boolean and temporal ones [3]:

$$\begin{split} \varphi \wedge \psi &\stackrel{\text{def}}{=} \langle \varphi ? \rangle \psi & \varphi \vee \psi \stackrel{\text{def}}{=} \langle \varphi ? + \psi ? \rangle \top \\ \varphi \rightarrow \psi \stackrel{\text{def}}{=} [\varphi ?] \psi & \neg \varphi \stackrel{\text{def}}{=} \varphi \rightarrow \bot \\ & \circ \varphi \stackrel{\text{def}}{=} \langle \tau \rangle \varphi & \widehat{\circ} \varphi \stackrel{\text{def}}{=} [\tau] \varphi & \mathbf{F} \stackrel{\text{def}}{=} [\tau] \bot \\ & \Diamond \varphi \stackrel{\text{def}}{=} \langle \tau^* \rangle \varphi & \Box \varphi \stackrel{\text{def}}{=} [\tau^*] \varphi \\ & \varphi \mathbf{U} \psi \stackrel{\text{def}}{=} \langle (\varphi ?; \tau)^* \rangle \psi & \varphi \mathbf{R} \psi \stackrel{\text{def}}{=} (\psi \mathbf{U} (\varphi \wedge \psi)) \vee \Box \psi \end{split}$$

All connectives are defined in terms of the dynamic operators $\langle \cdot \rangle$ and $[\cdot]$. This involves the Booleans \wedge , \vee , and \rightarrow , among which the definition of \rightarrow is most noteworthy since it hints at the implicative nature of $[\cdot]$. Negation \neg is then expressed via implication, as usual in HT. Then, $\langle \cdot \rangle$ and $[\cdot]$ also allow for defining the future temporal operators \mathbf{F} , \circ , $\hat{\circ}$, \bigcirc , \mathbf{U} , \mathbf{R} , standing for *final*, *next*, *weak next*, *eventually*, *always*, *until*, and *release*. A formula is *propositional*, if all its connectives are Boolean, and *temporal*, if it includes only Boolean and temporal ones. As usual, a *(dynamic) theory* is a set of (dynamic) formulas.

For the semantics, we let [a..b] stand for the set $\{i \in \mathbb{N} \mid a \leq i \leq b\}$ and [a..b]for $\{i \in \mathbb{N} \mid a \leq i < b\}$ for $a \in \mathbb{N}$ and $b \in \mathbb{N} \cup \{\omega\}$. A trace of length λ over alphabet \mathcal{P} is then defined as a sequence $(H_i)_{i \in [0..\lambda)}$ of sets $H_i \subseteq \mathcal{P}$. A trace is infinite if $\lambda = \omega$ and finite otherwise, that is, $\lambda = n$ for some natural number $n \in \mathbb{N}$. Given traces $\mathbf{H} = (H_i)_{i \in [0..\lambda)}$ and $\mathbf{H}' = (H'_i)_{i \in [0..\lambda)}$ both of length λ , we write $\mathbf{H} \leq \mathbf{H}'$ if $H_i \subseteq H'_i$ for each $i \in [0..\lambda)$; accordingly, $\mathbf{H} < \mathbf{H}'$ iff both $\mathbf{H} \leq \mathbf{H}'$ and $\mathbf{H} \neq \mathbf{H}'$.

Although DHT shares the same syntax as LDL, its semantics relies on traces whose states are pairs of sets of atoms. An HT-trace is a sequence of pairs $(\langle H_i, T_i \rangle)_{i \in [0..\lambda)}$ such that $H_i \subseteq T_i \subseteq \mathcal{P}$ for any $i \in [0..\lambda)$. As before, an HT-trace is infinite if $\lambda = \omega$ and finite otherwise. The intuition of using these two sets stems from HT: Atoms in H_i are those that can be proved; atoms not in T_i are those for which there is no proof; and, finally, atoms in $T_i \setminus H_i$ are assumed to hold, but have not been proved. We often represent an HT-trace as a pair of traces $\langle \mathbf{H}, \mathbf{T} \rangle$ of length λ where $\mathbf{H} = (H_i)_{i \in [0..\lambda)}$ and $\mathbf{T} = (T_i)_{i \in [0..\lambda)}$ such that $\mathbf{H} \leq \mathbf{T}$. The particular type of HT-traces that satisfy $\mathbf{H} = \mathbf{T}$ are called *total*.

The overall definition of DHT satisfaction relies on a double induction. Given any HT-trace $\mathbf{M} = \langle \mathbf{H}, \mathbf{T} \rangle$, we define DHT satisfaction of formulas, namely, $\mathbf{M}, k \models \varphi$, in terms of an accessibility relation for path expressions $\|\rho\|^{\mathbf{M}} \subseteq \mathbb{N}^2$ whose extent depends again on \models by double, structural induction.

Definition 1 (DHT satisfaction; [3]). An HT-trace $\mathbf{M} = \langle \mathbf{H}, \mathbf{T} \rangle$ of length λ over alphabet \mathcal{P} satisfies a dynamic formula φ at time point $k \in [0..\lambda)$, written $\mathbf{M}, k \models \varphi$, if the following conditions hold:

- 1. $\mathbf{M}, k \models \top$ and $\mathbf{M}, k \not\models \bot$
- 2. $\mathbf{M}, k \models a \text{ if } a \in H_k \text{ for any atom } a \in \mathcal{P}$
- 3. $\mathbf{M}, k \models \langle \rho \rangle \varphi$ if $\mathbf{M}, i \models \varphi$ for some *i* with $(k, i) \in \|\rho\|^{\mathbf{M}}$

4. $\mathbf{M}, k \models [\rho] \varphi \text{ if } \mathbf{M}', i \models \varphi \text{ for all } i \text{ with } (k, i) \in \|\rho\|^{\mathbf{M}'}$ for both $\mathbf{M}' = \mathbf{M}$ and $\mathbf{M}' = \langle \mathbf{T}, \mathbf{T} \rangle$

where, for any HT-trace \mathbf{M} , $\|\rho\|^{\mathbf{M}} \subseteq \mathbb{N}^2$ is a relation on pairs of time points inductively defined as follows.

- 5. $\|\mathbf{\tau}\|^{\mathbf{M}} \stackrel{def}{=} \{(k, k+1) \mid k, k+1 \in [0..\lambda)\}$
- 6. $\|\varphi^{2}\|^{\mathbf{M}} \stackrel{def}{=} \{(k,k) \mid \mathbf{M}, k \models \varphi\}$
- 7. $\|\rho_1 + \rho_2\|^{\mathbf{M}} \stackrel{def}{=} \|\rho_2\|^{\mathbf{M}} \cup \|\rho_2\|^{\mathbf{M}}$
- 8. $\|\rho_1; \rho_2\|^{\mathbf{M}} \stackrel{def}{=} \{(k,i) \mid (k,j) \in \|\rho_1\|^{\mathbf{M}} \text{ and } (j,i) \in \|\rho_2\|^{\mathbf{M}} \text{ for some } j\}$
- 9. $\|\rho^*\|^{\mathbf{M}} \stackrel{def}{=} \bigcup_{n>0} \|\rho^n\|^{\mathbf{M}}$

An HT-trace \mathbf{M} is a model of a dynamic theory Γ if $\mathbf{M}, 0 \models \varphi$ for all $\varphi \in \Gamma$. We write $\mathrm{DHT}(\Gamma, \lambda)$ to stand for the set of DHT models of length λ of a theory Γ , and define $\mathrm{DHT}(\Gamma) \stackrel{def}{=} \bigcup_{\lambda=0}^{\omega} \mathrm{DHT}(\Gamma, \lambda)$, that is, the whole set of models of Γ of any length. A formula φ is a tautology (or is valid), written $\models \varphi$, iff $\mathbf{M}, k \models \varphi$ for any HT-trace \mathbf{M} and any $k \in [0..\lambda)$. The logic induced by the set of all tautologies is called (Linear) Dynamic logic of Here-and-There (DHT for short). We distinguish the variants DHT_{ω} and DHT_f by restricting DHT to infinite or finite traces, respectively.

Proposition 1. For any $(x, y) \in \mathbb{N} \times \mathbb{N}$, path expression ρ and trace \mathbf{M} , we have $(x, y) \in \|\rho\|^{\mathbf{M}}$ implies $x \leq y$.

Proposition 2 ([11, 14]). The following formulas are DHT_f -valid.

1. $[\rho_1 + \rho_2] \varphi \leftrightarrow ([\rho_1] \varphi \land [\rho_2] \varphi)$	4. $\langle \rho_1; \rho_2 \rangle \varphi \leftrightarrow (\langle \rho_1 \rangle \langle \rho_2 \rangle \varphi)$
2. $\langle \rho_1 + \rho_2 \rangle \varphi \leftrightarrow (\langle \rho_1 \rangle \varphi \lor \langle \rho_2 \rangle \varphi)$	5. $[\rho^*] \varphi \leftrightarrow (\varphi \land [\rho] [\rho^*] \varphi)$
3. $[\rho_1; \rho_2] \varphi \leftrightarrow ([\rho_1] [\rho_2] \varphi)$	6. $\langle \rho^* \rangle \varphi \leftrightarrow (\varphi \lor \langle \rho \rangle \langle \rho^* \rangle \varphi)$

We refrain from giving the semantics of LDL [13], since it corresponds to DHT on total traces $\langle \mathbf{T}, \mathbf{T} \rangle$ [3]. Letting $\mathbf{T}, k \models \varphi$ denote the satisfaction of φ by a trace \mathbf{T} at point k in LDL, we have $\langle \mathbf{T}, \mathbf{T} \rangle, k \models \varphi$ iff $\mathbf{T}, k \models \varphi$ for $k \in [0..\lambda)$. Accordingly, any total HT-trace $\langle \mathbf{T}, \mathbf{T} \rangle$ can be seen as the LDL-trace \mathbf{T} . As above, we denote infinite and finite trace variants as LDL_{ω} and LDL_{f} , respectively.

The work presented in the sequel takes advantage of the following result that allows us to treat dynamic formulas in occurring in integrity constraints as in LDL:

Proposition 3. For any HT-trace $\langle \mathbf{H}, \mathbf{T} \rangle$ of length λ and any dynamic formula φ , we have

 $\langle \mathbf{H}, \mathbf{T} \rangle, k \models \neg \neg \varphi \text{ iff } \mathbf{T}, k \models \varphi, \text{ for all } k \in [0..\lambda).$

We now introduce non-monotonicity by selecting a particular set of traces called *temporal equilibrium models* [3]. First, given an arbitrary set \mathfrak{S} of HTtraces, we define the ones in equilibrium as follows. A total HT-trace $\langle \mathbf{T}, \mathbf{T} \rangle \in \mathfrak{S}$ is an *equilibrium model* of \mathfrak{S} iff there is no other $\langle \mathbf{H}, \mathbf{T} \rangle \in \mathfrak{S}$ such that $\mathbf{H} < \mathbf{T}$. If this is the case, we also say that trace \mathbf{T} is a *stable model* of \mathfrak{S} . We further talk about *temporal equilibrium* or *temporal stable models* of a theory Γ when $\mathfrak{S} = \text{DHT}(\Gamma)$. We write $\text{DEL}(\Gamma, \lambda)$ and $\text{DEL}(\Gamma)$ to stand for the temporal equilibrium models of $\text{DHT}(\Gamma, \lambda)$ and $\text{DHT}(\Gamma)$ respectively. Note that stable models in $\text{DEL}(\Gamma)$ are also LDL-models of Γ . Besides, as the ordering relation among traces is only defined for a fixed λ , the set of temporal equilibrium models of Γ can be partitioned by the trace length λ , that is, $\bigcup_{\lambda=0}^{\omega} \text{DEL}(\Gamma, \lambda) = \text{DEL}(\Gamma)$.

(Linear) Dynamic Equilibrium Logic (DEL; [2, 3]) is the non-monotonic logic induced by temporal equilibrium models of dynamic theories. We obtain the variants DEL_{ω} and DEL_{f} by applying the corresponding restriction to infinite or finite traces, respectively.

As a consequence of Proposition 3, the addition of formula $\neg \neg \varphi$ to a theory Γ enforces that every temporal stable model of Γ satisfies φ . With this, we confine ourselves in Section 4 and 5 to LDL_f rather than DEL_f.

In what follows, we consider finite traces only.

3 Automata

A Nondeterministic Finite Automaton (NFA; [4]) is a tuple $(\Sigma, Q, Q_0, \delta, F)$, where Σ is a finite nonempty alphabet, Q is a finite nonempty set of states, $Q_0 \subseteq Q$ is a set of initial states, $\delta : Q \times \Sigma \to 2^Q$ is a transition function and $F \subseteq Q$ a finite set of final states. A run of an NFA $(\Sigma, Q, Q_0, \delta, F)$ on a word $a_0 \cdots a_{n-1}$ of length n for $a_i \in \Sigma$ is a finite sequence q_0, \cdots, q_n of states such that $q_0 \in Q_0$ and $q_{i+1} \in \delta(q_i, a_i)$ for $0 \le i < n$. A run is accepting if $q_n \in F$. Using the structure of a NFA, we can also represent a *Deterministic Finite* Automata (DFA), where Q_0 contains a single initial state and δ is restricted to return a single successor state. A finite word $w \in \Sigma^*$ is accepted by an NFA, if there is an accepting run on w. The language recognized by a NFA \mathfrak{A} is defined as $\mathcal{L}(\mathfrak{A}) = \{w \in \Sigma^* \mid \mathfrak{A} \text{ accepts } w\}$.

An Alternating Automaton over Finite Words (AFW; [15, 13]) is a tuple $(\Sigma, Q, q_0, \delta, F)$, where Σ and Q are as with NFAs, q_0 is the initial state, $\delta : Q \times \Sigma \to B^+(Q)$ is a transition function, where $B^+(Q)$ stands for all propositional formulas built from Q, \wedge, \vee, \top and \bot , and $F \subseteq Q$ is a finite set of final states.

A run of an AFW $(\Sigma, Q, q_0, \delta, F)$ on a word $a_0 \cdots a_{n-1}$ of length n for $a_i \in \Sigma$, is a finite tree T labeled by states in S such that

- 1. the root of T is labeled by q_0 ,
- 2. if node o at level i is labeled by a state $q \in Q$ and $\delta(q, a_i) = \varphi$, then either $\varphi = \top$ or $P \models \varphi$ for some $P \subseteq Q$ and o has a child for each element in P,
- 3. the run is accepting if all leaves at depth n are labeled by states in F.

A finite word $w \in \Sigma^*$ is accepted by an AFW, if there is an accepting run on w. The language recognized by an AFW \mathfrak{A} is defined as $\mathcal{L}(\mathfrak{A}) = \{w \in \Sigma^* \mid \mathfrak{A} \text{ accepts } w\}.$

AFWs can be seen as an extension of NFAs by universal transitions. That is, when looking at formulas in $B^+(Q)$, disjunctions represent alternative transitions as in NFAs, while conjunctions add universal ones, each of which must be followed. In Section 6.2, we assume formulas in $B^+(Q)$ to be in disjunctive normal form (DNF) and represent them as sets of sets of literals; hence, $\{\emptyset\}$ and \emptyset stand for \top and \bot , respectively.

4 LDL $_f$ to AFW

This section describes a translation of dynamic formulas in LDL_f to AFW due to [16]. More precisely, it associates a dynamic formula φ in negation normal form with an AFW \mathfrak{A}_{φ} , whose number of states is linear in the size of φ and whose language $\mathcal{L}(\mathfrak{A}_{\varphi})$ coincides with the set of all traces satisfying φ . A dynamic formula φ can be put in negation normal form $nnf(\varphi)$ by exploiting equivalences and pushing negation inside, until it is only in front of propositional formulas.

The states of \mathfrak{A}_{φ} correspond to the members of the closure $cl(\varphi)$ of φ defined as the smallest set of dynamic formulas such that [17]

- 1. $\varphi \in cl(\varphi)$
- 2. if $\psi \in cl(\varphi)$ and ψ is not of the form $\neg \psi'$ then $\neg \psi \in cl(\varphi)$
- 3. if $\langle \rho \rangle \psi \in cl(\varphi)$ then $\psi \in cl(\varphi)$
- 4. if $\langle \psi ? \rangle \psi \in cl(\varphi)$ then $\psi \in cl(\varphi)$
- 5. if $\langle \rho_1; \rho_2 \rangle \psi \in cl(\varphi)$ then $\langle \rho_1 \rangle \langle \rho_2 \rangle \psi \in cl(\varphi)$
- 6. if $\langle \rho_1 + \rho_2 \rangle \psi \in cl(\varphi)$ then $\langle \rho_1 \rangle \psi \in cl(\varphi)$ and $\langle \rho_2 \rangle \psi \in cl(\varphi)$
- 7. if $\langle \rho^* \rangle \psi \in cl(\varphi)$ then $\langle \rho \rangle \langle \rho * \rangle \psi \in cl(\varphi)$

The alphabet of an AFW \mathfrak{A}_{φ} for a formula φ over \mathcal{P} is $\Sigma = 2^{\mathcal{P} \cup \{last\}}$. It relies on a special proposition *last* [16], which is only satisfied by the last state of the trace. A finite word over Σ corresponds to a finite trace over $\mathcal{P} \cup \{last\}$.

Definition 2 (LDL_f to AFW[16]). Given a dynamic formula φ in negation normal form, the corresponding AFW is defined as

$$\mathfrak{A}_{\varphi} = (2^{\mathcal{P} \cup \{last\}}, \{q_{nnf(\phi)} \mid \phi \in cl(\varphi)\}, q_{\varphi}, \delta, \emptyset)$$

where transition function δ mapping a state $q_{nnf(\phi)}$ for $\phi \in cl(\varphi)$ and an interpretation $X \subseteq \mathcal{P} \cup \{last\}$ into a positive Boolean formula over the states in $\{q_{nnf(\phi)} \mid \phi \in cl(\varphi)\}$ is defined as follows:

1.
$$\delta(q_{\top}, X) \stackrel{\text{def}}{=} \top$$

2. $\delta(q_{\perp}, X) \stackrel{\text{def}}{=} \bot$
3. $\delta(q_a, X) \stackrel{\text{def}}{=} \begin{cases} \top & \text{if } a \in X \\ \bot & \text{if } a \notin X \end{cases}$
4. $\delta(q_{\neg a}, X) \stackrel{\text{def}}{=} \begin{cases} \bot & \text{if } a \in X \\ \top & \text{if } a \notin X \end{cases}$
5. $\delta(q_{\langle \tau \rangle \varphi}, X) \stackrel{\text{def}}{=} \begin{cases} q_{\varphi} & \text{if } last \notin X \\ \bot & \text{if } last \in X \end{cases}$
6. $\delta(q_{[\tau]\varphi}, X) \stackrel{\text{def}}{=} \begin{cases} q_{\varphi} & \text{if } last \notin X \\ \top & \text{if } last \notin X \end{cases}$
7. $\delta(q_{\langle \psi^{?} \rangle \varphi}, X) \stackrel{\text{def}}{=} \delta(q_{\psi}, X) \land \delta(q_{\varphi}, X)$
8. $\delta(q_{\langle \rho_{1}+\rho_{2} \rangle \varphi}, X) \stackrel{\text{def}}{=} \delta(q_{\langle \rho_{1} \rangle \varphi}, X) \lor \delta(q_{\langle \rho_{2} \rangle \varphi}, X)$
9. $\delta(q_{\langle \rho_{1}:\rho_{2} \rangle \varphi}, X) \stackrel{\text{def}}{=} \delta(q_{\langle \rho_{1} \rangle \langle \rho_{2} \rangle \varphi}, X)$
10. $\delta(q_{\langle \rho^{*} \rangle \varphi}, X) \stackrel{\text{def}}{=} \delta(q_{\langle \rho_{1} \rangle \langle \rho_{2} \rangle \varphi}, X)$
12. $\delta(q_{(\langle \psi^{?} \rangle \varphi}, X) \stackrel{\text{def}}{=} \delta(q_{(\rho_{1}]\varphi}, X) \lor \delta(q_{\langle \rho_{2} \rangle \varphi}, X)$
13. $\delta(q_{[\rho_{1}+\rho_{2}]\varphi}, X) \stackrel{\text{def}}{=} \delta(q_{[\rho_{1}]\varphi}, X) \land \delta(q_{[\rho_{2}]\varphi}, X)$
14. $\delta(q_{[\rho_{1}:\rho_{2}]\varphi}, X) \stackrel{\text{def}}{=} \delta(q_{\varphi}, X) \stackrel{\text{if } \rho \text{ is a test}}{\delta(q_{\varphi}, X) \land \delta(q_{[\rho]}|_{\rho^{*}}|_{\varphi}, X)} \quad \text{otherwise}$
16. $\delta(q_{[\rho^{*}]\varphi}, X) \stackrel{\text{def}}{=} \delta(q_{\varphi}, X) \land \delta(q_{[\rho]}|_{\rho^{*}}|_{\varphi}, X)$
17. $\delta(q_{[(\psi^{?})^{*}]\varphi}, X) \stackrel{\text{def}}{=} \delta(q_{\varphi}, X)$

Note that the resulting automaton lacks final states. This is compensated by the dedicated proposition *last*. All transitions reaching a state, namely $\delta(q_{[\tau]\varphi}, X)$ and $\delta(q_{\langle \tau \rangle \varphi}, X)$, are subject to a condition on *last*. So, for the last interpretation $X \cup \{last\}$, all transitions end up in \top or \bot . Hence, for acceptance, it is enough to ensure that branches reach \top .

As an example, consider the formula, φ ,

$$\langle ([\tau^*] b)?; \tau \rangle a = \Box b \wedge \circ a, \tag{1}$$

stating that b always holds and a is true at the next step. The AFW for φ is $\mathfrak{A}_{\varphi} = (2^{\{a,b,last\}}, Q^+ \cup Q^-, \delta, \emptyset)$, where

$$Q^{+} = \{ q_{\langle ([\tau^{*}]b)?; \tau \rangle a}, q_{\langle ([\tau^{*}]b)? \rangle \langle \tau \rangle a}, q_{[\tau^{*}]b}, q_{[\tau]}[\tau^{*}]b, q_{\tau}, q_{b}, q_{\langle \tau \rangle a}, q_{a} \}$$

and Q^- contains all states stemming from negated formulas in Q^+ ; all these are unreachable in our case. The alternating automaton can be found in in Figure 1.

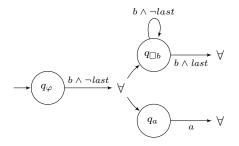


Figure 1: \mathfrak{A}_{φ} showing only the reachable states. The special node type, labeled as \forall , represents universal transitions, when the \forall -node has no outgoing edges it represents the empty universal constraint \top .

$$q_{\varphi} \xrightarrow{\{a,b\}} q_{\Box b} \xrightarrow{\{a,b\}} q_{\Box b} \xrightarrow{\{b,last\}} q_{\Box b} \xrightarrow{\{a,b\}} q_{\Box a} \xrightarrow{\{a,b\}} q_{\Box b} \xrightarrow{\{a,b\}} q_{$$

Figure 2: Accepted run for $\{b\} \cdot \{a, b\} \cdot \{b, last\}.$

Figure 3: Rejected run for $\{b\} \cdot \{a\} \cdot \{b, last\}.$

5 Translating LDL_f to MSO

It is well-known that while LTL and LTL_f can be encoded into first-order logic, the case of LDL and LDL_f is rather different. The encoding of LDL_f requires the translation of path expressions of the type ρ^* (the reflexive, transitive closure of a relation), which is not first-order representable.

This is why we need to consider a more expressive formalism and Monadic Second Order (MSO) of Linear Order [18] (MSO(<)) will be our target logic. This logic enhances monadic first-order logic of linear order [19] with second order quantification.

5.1 Monadic Second-order of Linear Order

Let \mathcal{P} be an input alphabet ¹, \mathcal{V}_1 be a set of first-order variables denoted by bolded lowercase letters and a set \mathcal{V}_2 of second-order variables usually denoted by bolded uppercase letters.

Well-formed formulas of MSO(<) are defined according to the following syntax:

$$\varphi := \mathbf{X}(x) \mid \mathbf{x} < \mathbf{y} \mid \neg \varphi \mid \varphi \lor \psi \mid \exists \mathbf{x}.\varphi \mid \exists \mathbf{X} \varphi.$$

where $\mathbf{x}, \mathbf{y} \in \mathcal{V}_1$ and $\mathbf{X} \in \mathcal{V}_2$.

The following abbreviations involving logical formulas and orders are valid:

¹By abuse of notation, we use the symbol \mathcal{P} as for the set of propositional variables in LDL_{f} , since they will be translated into elements of the alphabet.

$$\begin{array}{ll} \varphi \land \psi \stackrel{def}{=} \neg (\neg \varphi \lor \neg \psi) & \varphi \rightarrow \psi \stackrel{def}{=} \neg \varphi \lor \psi \\ \varphi \leftrightarrow \psi \stackrel{def}{=} (\varphi \rightarrow \psi) \land (\psi \rightarrow \varphi) & \forall \mathbf{x} \varphi \stackrel{def}{=} \neg \exists \mathbf{x} \neg \varphi \\ \mathbf{x} \ge \mathbf{y} \stackrel{def}{=} \neg (\mathbf{x} < \mathbf{y}) & \mathbf{x} \le \mathbf{y} \stackrel{def}{=} \mathbf{y} \ge \mathbf{x} \\ \mathbf{x} = \mathbf{y} \stackrel{def}{=} (\mathbf{x} \le \mathbf{y}) \land (\mathbf{y} \le \mathbf{x}) & \mathbf{x} \neq \mathbf{y} \stackrel{def}{=} \neg (\mathbf{x} = \mathbf{y}) \\ \mathbf{x} > \mathbf{y} \stackrel{def}{=} \mathbf{y} < \mathbf{x} \end{array}$$

Moreover, the following abbreviations involving first-order and second-order variables will be used along this section.

$$\begin{array}{lll} \operatorname{succ}(\mathbf{x},\mathbf{y}) \stackrel{def}{=} \mathbf{x} < \mathbf{y} \wedge \neg \exists \mathbf{z} \, (\mathbf{x} < \mathbf{z} \wedge \mathbf{z} < \mathbf{y}) \\ \operatorname{first}(\mathbf{x}) \stackrel{def}{=} \neg \exists \mathbf{y} \, \mathbf{y} < \mathbf{x} & \mathbf{x} \in \mathbf{X} \stackrel{def}{=} \mathbf{X}(\mathbf{x}) \\ \operatorname{last}(\mathbf{x}) \stackrel{def}{=} \neg \exists \mathbf{y} \, \mathbf{y} > \mathbf{x} & \mathbf{X} \neq \mathbf{Y} \stackrel{def}{=} \neg \mathbf{X} = \mathbf{Y} \\ \operatorname{bound}(\mathbf{X}, \mathbf{w}, \mathbf{v}) \stackrel{def}{=} \forall \mathbf{r}(\mathbf{X}(\mathbf{r}) \rightarrow (\mathbf{w} \leq \mathbf{r} \wedge \mathbf{r} \leq \mathbf{v})) & \mathbf{X} = \mathbf{Y} \stackrel{def}{=} \mathbf{X} \subseteq \mathbf{Y} \wedge \mathbf{Y} \subseteq \mathbf{X} \\ \mathbf{X} \subseteq \mathbf{Y} \stackrel{def}{=} \forall \mathbf{x} \, (\mathbf{x} \in \mathbf{X} \rightarrow \mathbf{x} \in \mathbf{Y}) \end{array}$$

A MSO(<) formula is interpreted over a trace **T** of length λ with respect to two assignments $v_1 : \mathcal{V}_1 \mapsto \{0, \dots, \lambda - 1\}$ and $v_2 : \mathcal{V}_2 \mapsto 2^{\{0, \dots, \lambda - 1\}}$. Notice that v_1 maps every first-order variable in \mathcal{V}_1 into a position in **T** while v_2 maps each second order variable of \mathcal{V}_2 to a set of positions in **T**. Given a second-order assignment v_2 , by $v_2[\mathbf{X} := D]$ we refer to an extension of v_2 obtained by assigning to the second-order variable **X** the set $D \subseteq \{0, \dots, \lambda - 1\}$. For the case of a first-order assignment v_1 , by $v_1[\mathbf{x} := d]$ we refer to an extension of v_1 obtained by assigning to the first-order variable **x** the value $d \in \{0, \dots, \lambda - 1\}$.

Definition 3 (MSO(<) satisfaction). A trace **T** of length λ satisfies a MSO(<) formula φ wrt. assignments v_1 and v_2 , written as **T**, $v_1, v_2 \models \varphi$ if the following conditions hold:

- 1. $\mathbf{T}, v_1, v_2 \models \mathbf{X}(\mathbf{x}) \text{ iff } v_1(\mathbf{x}) \in v_2(\mathbf{X})$
- 2. $\mathbf{T}, v_1, v_2 \models \mathbf{x} < \mathbf{y}$ iff $v_1(\mathbf{x}) < v_1(\mathbf{y})$ holds
- 3. $\mathbf{T}, v_1, v_2 \models \neg \varphi \text{ iff } \mathbf{T}, v_1, v_2 \not\models \varphi$
- 4. $\mathbf{T}, v_1, v_2 \models \varphi \land \psi$ iff $\mathbf{T}, v_1, v_2 \models \varphi$ and $\mathbf{T}, v_1, v_2 \models \psi$
- 5. $\mathbf{T}, v_1, v_2 \models \varphi \lor \psi$ iff $\mathbf{T}, v_1, v_2 \models \varphi$ or $\mathbf{T}, v_1, v_2 \models \psi$
- 6. $\mathbf{T}, v_1, v_2 \models \varphi \rightarrow \psi$ iff $\mathbf{T}, v_1, v_2 \not\models \varphi$ or $\mathbf{T}, v_1, v_2 \models \psi$
- 7. $\mathbf{T}, v_1, v_2 \models \exists \mathbf{x} \varphi \text{ iff } \mathbf{T}, v_1[\mathbf{x} := d], v_2 \models \varphi \text{ for some } 0 \le d < \lambda$
- 8. $\mathbf{T}, v_1, v_2 \models \forall \mathbf{x} \varphi \text{ iff } \mathbf{T}, v_1[\mathbf{x} := d], v_2 \models \varphi \text{ for all } 0 \leq d < \lambda$
- 9. $\mathbf{T}, v_1, v_2 \models \exists \mathbf{X} \varphi \text{ iff } \mathbf{T}, v_1, v_2 [\mathbf{X} := D] \models \varphi \text{ for some } D \in 2^{\{0 \cdots \lambda 1\}}$
- 10. $\mathbf{T}, v_1, v_2 \models \forall \mathbf{X} \varphi \text{ iff } \mathbf{T}, v_1, v_2[\mathbf{X} := D] \models \varphi \text{ for all } D \in 2^{\{0 \cdots \lambda 1\}}$

5.2 Standard Translation

In this subsection we extend the so called standard translation of LTL_f [13] to the case of LDL_f . In order to represent ρ^* , first-order logic can be equipped with countable infinite disjunctions as proposed in [20]. Conversely, we use a second order quantified predicate X to capture the points where path expressions are satisfied in a trace. As in [20] our standard translation is defined in terms of two translations ST_m and ST_p for dynamic formulas and paths, respectively.

Definition 4 (LDL_f Standard Translation). Given a dynamic formula φ and a free variable **w** representing the time point in which φ is evaluated, ST_m is defined as follows:

1. $ST_m(\mathbf{w}, p) \stackrel{def}{=} \mathbf{P}(\mathbf{w})$ 2. $ST_m(\mathbf{w}, \top) \stackrel{def}{=} \top$ 3. $ST_m(\mathbf{w}, \bot) \stackrel{def}{=} \bot$ 4. $ST_m(\mathbf{w}, [\rho] \varphi) \stackrel{def}{=} \forall \mathbf{v}(ST_p(\mathbf{w}\mathbf{v}, \rho) \to ST_m(\mathbf{v}, \varphi))$ 5. $ST_m(\mathbf{w}, \langle \rho \rangle \varphi) \stackrel{def}{=} \exists \mathbf{v}(ST_p(\mathbf{w}\mathbf{v}, \rho) \land ST_m(\mathbf{v}, \varphi))$

The translation for paths ST_p takes as inputs a path expression ρ and two free variables \mathbf{w} and \mathbf{v} meaning that ρ is satisfied between the time points \mathbf{w} and \mathbf{v} , defined as follows:

6. $ST_p(\mathbf{wv}, \tau) \stackrel{def}{=} \mathbf{v} = \mathbf{w} + 1$ 7. $ST_p(\mathbf{wv}, \varphi?) \stackrel{def}{=} ST_m(\mathbf{w}, \varphi) \wedge \mathbf{w} = \mathbf{v}$ 8. $ST_p(\mathbf{wv}, \rho_1 + \rho_2) \stackrel{def}{=} ST_p(\mathbf{wv}, \rho_1) \vee ST_p(\mathbf{wv}, \rho_2)$ 9. $ST_p(\mathbf{wv}, \rho_1; \rho_2) \stackrel{def}{=} \exists \mathbf{u}(ST_p(\mathbf{wu}, \rho_1) \wedge ST_p(\mathbf{uv}, \rho_2))$ 10. $ST_p(\mathbf{wv}, \rho^*) \stackrel{def}{=} \exists \mathbf{X}(\mathbf{X}(\mathbf{w}) \wedge \mathbf{X}(\mathbf{v}) \wedge \text{bound}(\mathbf{X}, \mathbf{w}, \mathbf{v}) \wedge \text{regular}(\mathbf{X}))$

where $bound(\mathbf{X}, \mathbf{w}, \mathbf{v})$ is defined in Subsection 5.1 and

$$\operatorname{regular}(\mathbf{X}) \stackrel{\operatorname{def}}{=} \forall \mathbf{x}, \mathbf{y} \ \left((\operatorname{succ}(\mathbf{x}, \mathbf{y}) \land \mathbf{X}(\mathbf{x}) \land \mathbf{X}(\mathbf{y})) \to ST_p(\mathbf{x}\mathbf{y}, \rho) \right).$$

Let **T** be a trace of length λ and let v_2 be an assignment such that each $\mathbf{p} \in \mathcal{P}, v_2(\mathbf{P}) = \{x \mid p \in T_x\}$. With this definition we can prove the model correspondence stated in the following theorem.

Theorem 1. Let φ be a dynamic formula. Then, for any trace **T** of length λ ; $k, d \in [0, \lambda)$ and free variables \mathbf{x}, \mathbf{y} , we have

- 1. $\mathbf{T}, k \models \varphi \ iff \ \mathbf{T}, v_1[\mathbf{x} := k], v_2 \models ST_m(\mathbf{x}, \varphi)$
- 2. $(k,d) \in \|\rho\|^{\mathbf{T}}$ iff $\mathbf{T}, v_1[\mathbf{x} := k, \mathbf{y} := d], v_2 \models ST_p(\mathbf{xy}, \rho)$

As an example, the standard translation of the formula $\varphi = \langle ([\tau^*] b)?; \tau \rangle a$ with respect to the free variable **t** is

$$\begin{split} ST_m(\mathbf{t},\varphi) = &\exists \mathbf{v_0} (\exists \mathbf{v_1} (\forall \mathbf{v_2} (\exists \mathbf{X}(\mathbf{t}) \land \mathbf{X}(\mathbf{v_2}) \land \texttt{bound}(\mathbf{X},\mathbf{t},\mathbf{v_2}) \land \\ &\forall \mathbf{x}, \mathbf{y}((\mathbf{X}(\mathbf{x}) \land \mathbf{X}(\mathbf{y}) \land \texttt{succ}(\mathbf{x},\mathbf{y})) \\ &\rightarrow (\mathbf{y} = \mathbf{x} + 1))) \\ &\rightarrow \mathbf{b}(\mathbf{v_2})) \quad (\mathbf{v_0} = \mathbf{v_1} + 1)) \land \mathbf{a}(\mathbf{v_0})) \end{split}$$

5.3 Monadic Second Order Encoding

In this subsection we provide an alternative translation into (MSO(<) where) the second-order encoding consists of a sequence of existential monadic secondorder quantifiers followed by a single universal first-order quantifier. We extend the translation in [21] from LTL_f to the case of LDL_f based on the notion of Fisher-Ladner closure [17].

Definition 5 (LDL_f Monadic Second Order Encoding). Given a dynamic formula φ and a free variable \mathbf{t} , $mso(\mathbf{t}, \varphi)$ states the truth of φ at \mathbf{t} as follows:

$$mso(\mathbf{t},\varphi) \stackrel{def}{=} (\exists \mathbf{Q}_{\theta_{\mathbf{0}}} \cdots \exists \mathbf{Q}_{\theta_{\mathbf{m}}} (\mathbf{Q}_{\varphi}(\mathbf{t}) \land (\forall \mathbf{x}(\wedge_{i=0}^{m} t(\theta_{i},\mathbf{x})))))$$

where, $\theta_i \in cl(\varphi)$, \mathbf{Q}_{θ_i} is a fresh predicate name and $t(\theta_i, \mathbf{x})$ asserts the truth of every non-atomic subformula θ_i in $cl(\varphi)$ at time point \mathbf{x} , imitating the semantics of LDL_f , provided in Table 1.

$\mu \in cl(arphi)$	$t(\mu, \mathrm{x})$
$\neg \psi$	$\mathbf{Q}_{\mu}(\mathbf{x}) \leftrightarrow \neg \mathbf{Q}_{\psi}(\mathbf{x})$
$\langle \tau \rangle \psi$	$\mathbf{Q}_{\mu}(\mathbf{x}) \leftrightarrow (\exists \mathbf{y}(\mathbf{y} = \mathbf{x} + 1 \land (\mathbf{Q}_{\psi}(\mathbf{y}))))$
$\langle \mu ? \rangle \psi$	$\mathbf{Q}_{\mu}(\mathbf{x}) \leftrightarrow (\mathbf{Q}_{\mu}(\mathbf{x}) \wedge \mathbf{Q}_{\mu}(\mathbf{x}))$
$\langle \rho_1 + \rho_2 \rangle \psi$	$\mathbf{Q}_{\mu}(\mathbf{x}) \leftrightarrow (\mathbf{Q}_{\langle \rho_{1} \rangle \psi}(\mathbf{x}) \lor \mathbf{Q}_{\langle \rho_{2} \rangle \psi}(\mathbf{x}))$
$\langle \rho_1; \rho_2 \rangle \psi$	$Q_{\mu}(\mathbf{x}) \leftrightarrow (\mathbf{Q}_{\langle \rho_1 \rangle \langle \rho_2 \rangle \psi}(\mathbf{x}))$
$\langle ho^* angle \psi$	$\mathbf{Q}_{\mu}(\mathbf{x}) \leftrightarrow (\mathbf{Q}_{\psi}(\mathbf{x}) \lor \mathbf{Q}_{\langle ho angle \langle ho^{*} angle \psi}(\mathbf{x}))$
$[\tau] \psi$	$\mathbf{Q}_{\mu}(\mathbf{x}) \leftrightarrow (\forall \mathbf{y}(\mathbf{y} = \mathbf{x} + 1 \rightarrow (\mathbf{Q}_{\psi}(\mathbf{y}))))$
$[\mu?]\psi$	$\mathbf{Q}_{\mu}(\mathbf{x}) \leftrightarrow (\mathbf{Q}_{\mu}(\mathbf{x}) ightarrow \mathbf{Q}_{\mu}(\mathbf{x}))$
$\left[\rho_1 + \rho_2\right]\psi$	$\mathbf{Q}_{\mu}(\mathbf{x}) \leftrightarrow (\mathbf{Q}_{[\rho_{1}]\psi}(\mathbf{x}) \land \mathbf{Q}_{[\rho_{2}]\psi}(\mathbf{x}))$
$\left[ho_{1}; ho_{2} ight] \psi$	$\mathbf{Q}_{\mu}(\mathbf{x}) \leftrightarrow (\mathbf{Q}_{[\rho_1] [\rho_2] \psi}(\mathbf{x}))$
$\left[ho^{*} ight]\psi$	$\mathbf{Q}_{\mu}(\mathbf{x}) \leftrightarrow (\mathbf{Q}_{\psi}(\mathbf{x}) \wedge \mathbf{Q}_{[\rho] \ [\rho^*] \ \psi}(\mathbf{x}))$

Table 1: MSO Translation for subformulas in the closure.

Let **T** be a trace of length λ and let v_2 be a second-order assignment such that for each $p \in \mathcal{P}$, $v_2(\mathbf{P}) = \{x \mid p \in T_x\}$. With this definition we can prove the model correspondence stated in the following theorem.

Theorem 2. Let φ be a dynamic formula. Then, for any trace \mathbf{T} of length λ and time point $k \in [0, \lambda)$, we have that $\mathbf{T}, k \models \varphi$ iff $\mathbf{T}, v_1[\mathbf{t} := k], v_2 \models mso(\mathbf{t}, \varphi)$.

For instance, given $\varphi = \langle ([\tau^*] b)?; \tau \rangle a$,

$$\operatorname{mso}(\mathbf{t},\varphi) = \exists \mathbf{Q}_0 \exists \mathbf{Q}_1 \exists \mathbf{Q}_2 \exists \mathbf{Q}_3 \exists \mathbf{Q}_4 (\mathbf{Q}_0(\mathbf{t}) \land \forall \mathbf{x} (\land_{i=0}^4 t(\mu_i, \mathbf{x})),$$

where each $t(\mu_i, \mathbf{x})$ is defined in Table 2.

Q_{μ}	$\mu \in cl(arphi)$	$t(\mu, \mathrm{x})$
\mathbf{Q}_{0}	$\langle ([\tau^*] b)?; \tau \rangle a$	$\mathbf{Q_0}(\mathbf{x})\leftrightarrow \mathbf{Q_1}(\mathbf{x})$
\mathbf{Q}_1	$\langle ([\tau^*] b)? \rangle \langle \tau \rangle a$	$\mathbf{Q_1}(\mathbf{x}) \leftrightarrow \mathbf{Q_4}(\mathbf{x}) \wedge \mathbf{Q_2}(\mathbf{x})$
\mathbf{Q}_{2}	$[\tau^*] b$	$\mathbf{Q_2}(\mathbf{x})\leftrightarrow \mathbf{Q_b}(\mathbf{x})\wedge \mathbf{Q_3}(\mathbf{x})$
Q_3	$[\tau] [\tau^*] b$	$\mathbf{Q_3}(\mathbf{x}) \leftrightarrow \forall \mathbf{v} \ \mathbf{v} = \mathbf{x} + 1 \rightarrow \mathbf{Q_2}(\mathbf{v})$
Q_4	$\langle \boldsymbol{\tau} \rangle a$	$\mathbf{Q_4}(\mathbf{x}) \leftrightarrow \exists \mathbf{v} \ \mathbf{v} = \mathbf{x} + 1 \land \mathbf{Q_a}(\mathbf{v})$

Table 2: MSO Translation for non atomic subformulas of φ .

6 Using automata for implementing dynamic constraints

Our goal is to investigate alternative ways of implementing constraints imposed by dynamic formulas. To this end, we pursue three principled approaches:

- (\mathfrak{T}) Tseitin-style translation into regular logic programs,
- (\mathfrak{A}) ASP-based translation into alternating automata,
- (\mathfrak{M}) MONA-based translation into deterministic automata, using \mathfrak{M}_m and \mathfrak{M}_s for the Monadic Second Order Encoding and the Standard Translation, respectively.

These alternatives are presented in our systems' workflow ² from Figure 4. The common idea is to compute all fixed-length traces, or plans, of a dynamic problem expressed in plain ASP (in files <ins>.lp and <enc>.lp) that satisfy the dynamic constraints in <dyncon>.lp. All such constraints are of form :-not φ . which is the logic programming representation of the formula $\neg \neg \varphi$. Note that these constraints may give rise to even more instances after grounding. The choice of using plain ASP rather than temporal logic programs, as used in *telingo* [6, 10], is motivated by simplicity and the possibility of using existing ASP benchmarks.

For expressing dynamic formulas all three approaches rely on *clingo*'s theory reasoning framework that allows for customizing its input language with theory-specific language constructs that are defined by a theory grammar [8]. The part *telingo* uses for dynamic formulas is given in Listing 1.

²The source code can be found in https://github.com/potassco/atlingo v1.0.

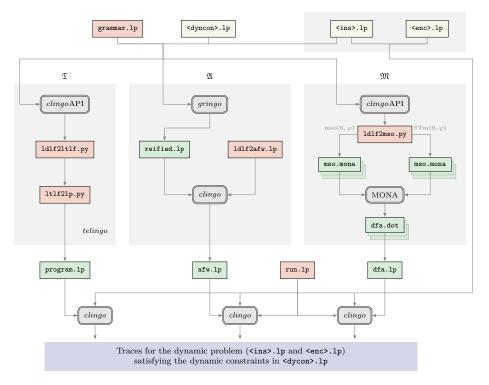


Figure 4: Workflows of our framework. Elements in yellow correspond to user input, green ones are automatically generated, and red ones are provided by the system to solve the problem.

```
#theory del {
1
\mathbf{2}
    formula_body {
        & : 7, unary; ~ : 5, unary;
3
4
          : 4, unary; * : 3, unary; + : 2, binary, left; ;; : 1, binary, left;
        ?
5
     .>? : 0,binary,right;
                                   .>* : 0,binary,right
    };
\mathbf{6}
7
    &del/0 : formula_body, body
8
   }.
```

Listing 1: Theory specification for dynamic formulas (grammar.lp)

The grammar contains a single theory term definition for formula_body, which consists of terms formed from the theory operators in Line 3 to 5 along with basic gringo terms. More specifically, & serves as a prefix for logical constants, eg. &true and &t stand for \top and τ , while ~ stands for negation. The path operators ?, *, +, ; are represented by ?, *, +, ;;, where ? and * are used as prefixes, and the binary dynamic operators $\langle \cdot \rangle$ and [·] by .>? and .>*, respectively (extending telingo's syntax >? and >* for unary temporal operators \Diamond and \Box). Such theory terms can be used within the set associated with the (zero-ary) theory predicate &del/0 defined in Line 7 (cf. [8]). Since we impose our dynamic constraints

through integrity constraints, we restrict the occurrence of corresponding atoms to rule bodies, as indicated by the keyword **body**. The representation of our running example $\langle ([\tau^*] b)?; \tau \rangle a$ as an integrity constraint is given in Listing 2.

:- not &del{ ? (* &t .>* b) ;; &t .>? a }. Listing 2: Representation of ' $\leftarrow \neg \langle ([\tau^*] b)$?; $\tau \rangle a$ ' from (1) (delex.lp)

Once such a dynamic formula is parsed by *gringo*, it is processed in a different way in each workflow. At the end, however, each workflow produces a logic program that is combined with the original dynamic problem in <ins>.lp and <enc>.lp and handed over to *clingo* to compute all traces of length lambda satisfying the dynamic formula(s) in <dyncon>.lp. We also explored a translation from the alternating automata generated in \mathfrak{A} into an NFA using both ASP and python. This workflow, however, did not show any interesting results, hence, due to space limitations it is omitted.

6.1 Tseitin-style translation into logic programs

The leftmost part of the workflow in Figure 4 relies on *telingo*'s infrastructure [6, 10]: Once grounded, a dynamic formula is first translated into a temporal formula (ldlf2ltlf.py), which is then translated into a regular logic program (ltlf2lp.py).³ These translations heavily rely on the introduction of auxiliary variables for subformulas, a technique due to Tseitin [22]. In this way, all integrity constraints in <dyncon>.lp get translated into the ground program program.lp. In the worst case, this program consists of lambda copies of the translated constraint. This approach is detailed in [10, 11].

6.2 ASP-based translation into alternating automata

The approach illustrated in the middle of Figure 4 follows the construction in Section 4. More precisely, it builds the AFW \mathfrak{A}_{φ} for each ground constraint $\neg \neg \varphi$ by taking advantage of Proposition 3. Notably, the approach is fully based on ASP and its meta-programming capabilities: It starts by reifying each $\neg \neg \varphi$ into a set of facts, yielding the single file reified.lp. These facts are then turned into one or more AFW \mathfrak{A}_{φ} through logic program ldlf2afw.lp. In fact, each \mathfrak{A}_{φ} is once more represented as a set of facts, gathered in file afw.lp in Figure 4. Finally, the encoding in run.lp makes sure that the trace produced by the encoding of the original dynamic problem is an accepted run of \mathfrak{A}_{φ} .

In what follows, we outline these three steps using our running example.

The dynamic constraint in Listing 2 is transformed into a set of facts via gringo's reification option --output=reify. The facts provide a serialization of the constraint's abstract syntax tree following the *aspif* format [8]. Among the 42 facts obtained from Listing 2, we give the ones representing subformula $[\tau^*] b$, or '* &t .>* b', in Listing 3. Gringo's reification format uses integers to identify substructures and to tie them together. For instance, the whole expression

³Filenames are of indicative nature only.

```
11 theory_string(5, "*").
12 theory_tuple(1).
13 theory_tuple(1,0,8).
14 theory_function(9,5,1).
15 theory_string(10, "b").
16 theory_string(4, ".>*").
17 theory_tuple(2).
```

- 18 theory_tuple(2,0,9).
- 19 theory_tuple(2,1,10).
- 20 theory_function(11,4,2).

Listing 3: Facts 11-20 obtained by a call akin to gringo --output=reify grammar.lp delex.lp > reified.lp

'* &t .>* b' is identified by 11 in Line 20. Its operator '.>*' is identified by 4 and both are mapped to each other in Line 16. The two arguments '* &t' and 'b' are indirectly represented by tuple 2 in Line 17-19 and identified by 9 and 10, respectively. While 'b' is directly associated with 10 in Line 15, '* &t' is further decomposed in Line 14 into operator '*' (cf. Line 11) and its argument '&t'. The latter is captured by tuple 1 but not further listed for brevity.

The reified representation of the dynamic constraint in Listing 2 is now used to build the AFW in Figure 1 in terms of the facts in Listing 4. As shown in

```
1 prop(10, "b").
2 prop(14, "a").
3 prop(16, "last").
4 state(0,dia(seq(test(box(str(stp),p(10))),stp),p(14))).
5 state(1,p(14)).
6
  state(2,box(str(stp),p(10))).
7
  initial_state(0).
8
  delta(0,0). delta(0,0,out,16). delta(0,0,in,10).
9
               delta(0,0,1). delta(0,0,2).
10 delta(1,0). delta(1,0,in,14).
11 delta(2,0). delta(2,0,out,16). delta(2,0,in,10).
12
               delta(2,0,2).
13
   delta(2,1). delta(2,1,in,16). delta(2,1,in,10).
```

Listing 4: Generated facts representing the AFW in Figure 1 (afw.lp)

Figure 4, the facts in afw.lp are obtained by applying *clingo* to ldlf2afw.lp and reified.lp, the facts generated in the first step.

An automaton \mathfrak{A}_{φ} is represented by the following predicates:

• prop/2, providing a symbol table mapping integer identifiers to atoms,

- state/2, providing states along with their associated dynamic formula; the initial state is distinguished by initial_state/1, and
- delta/2,3,4, providing the automaton's transitions.

The symbol table in Line 1 to 3 in Listing 4 is directly derived from the reified format. In addition, the special proposition last is associated with the first available identifier. The interpretations over a, b, last constitute the alphabet of the automaton at hand.

More efforts are needed for calculating the states of the automaton. Once all relevant symbols and operators are extracted from the reified format, they are used to build the closure $cl(\varphi)$ of φ in the input and to transform its elements into negation normal form. In the final representation of the automaton, we only keep reachable states and assign them a numerical identifier. The states in Line 4 to 5 correspond to the ones labeled q_{φ} , q_a and $q_{\Box b}$ in Figure 1.

The transition function is represented by binary, ternary, and quaternary versions of predicate delta. The representation is centered upon the conjunctions in the set representation of the DNF of $\delta(q, X)$ (cf. Section 3). Each conjunction C represents a transition from state Q and is captuted by delta(Q,C). An atom of form delta(Q,C,Q') indicates that state Q' belongs to conjunction C and delta(Q,C,T,A) expresses the condition that either $A \in X$ or $A \notin X$ depending on whether T equals in or out, respectively. The binary version of delta is needed since there may be no instances of the ternary and quaternary ones.

The facts in Line 8 to 9 in Listing 4 capture the only transition from the initial state in Figure 1, viz. $\delta(q_{\varphi}, X) = \{\{q_{\Box b}, q_a\}\}$. Both the initial state and the transition are identified by 0 in Line 8. Line 8 also gives the conditions $last \notin X$ and $b \in X$ needed to reach the successor states given in Line 9. Line 10 accounts for $\delta(q_a, X) = \{\emptyset\}$, reaching \top (i.e., an empty set of successor states) from q_a provided $a \in X$. We encounter two possible transitions from state 2, or $q_{[\tau^*]b}$. Transition 0 in Line 11 to 12 represents the loop $\delta(q_{[\tau^*]b}, X) = \{\{q_{[\tau^*]b}, \}\}$ for $last \notin X$ and $b \in X$, while transition 1 in Line 13 captures $\delta(q_{[\tau^*]b}, X) = \{\emptyset\}$ that allows us to reach \top whenever $\{last, b\} \subseteq X$.

Finally, the encoding in Listing 5 checks whether a trace is an accepted run of a given automaton. We describe traces using atoms of form trace(A,T),

```
1 node(Q,0) :- initial_state(Q).
3 { select(C,Q,T): delta(Q,C) } = 1 :- node(Q,T), T<=lambda-1.
5 node(Q',T+1) :- select(C,Q,T), delta(Q,C,Q').
7 :- select(C,Q,T), delta(Q,C,in,A), not trace(A,T).
8 :- select(C,Q,T), delta(Q,C,out,A), trace(A,T).</pre>
```

Listing 5: Encoding defining the accepted runs of an automaton (run.lp).

stating that the atom identified by A is true in the trace at time step T. Although

such traces are usually provided by the encoding of the dynamic problem at hand, the accepted runs of an automaton can also be enumerated by adding a corresponding choice rule. In addition, the special purpose atom last is made true in the final state of the trace.

For verifying whether a trace of length lambda is accepted, we build the tree corresponding to a run of the AFW on the trace at hand. This tree is represented by atoms of form node(S,T), indicating that state S exists at depth/time T^4 . The initial state is anchored as the root in Line 1. In turn, nodes get expanded by depth by selecting possible transitions in Line 3. The nodes are then put in place by following the transition of the selected conjunction in Line 5. Lines 7 and 8 verify the conditions for the selected transition.

6.3 MONA-based translation into deterministic automata

The rightmost part of the workflow in Figure 4 relies on our translations of dynamic formulas into MSOs in Section 5. We use the off-the-shelf tool MONA⁵ [9] to translate the resulting MSO formulas into DFAs. More precisely, we use *clingo*'s API to transform each dynamic constraint $\neg\neg\varphi$ in <dyncon>.lp either into MSO formula $mso(0,\varphi)$ or $stm(0,\varphi)$. This results in a file mso.mona in MONA's syntax, which is then turned by MONA into a corresponding DFA in dot format. All these automata are then translated into facts and gathered in dfa.lp (Listing 6) in the same format as used for AFWs. The encoding in Listing 5 can be used to find accepted runs of DFAs by adding the following integrity constraint ensuring that runs end in a final state.

```
:- node(Q,lambda), not final_state(Q).
```

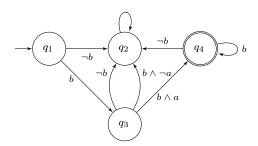


Figure 5: DFA automata computed by MONA for φ (1).

```
1 prop(0, "a").
```

```
2 prop(1, "b").
```

```
3 prop(2, "last").
```

 $^{^{4}}$ Note that we do not need to represent the edges between nodes as their depth is indicative enough for the acceptance. In the literature, runs of AFW are often represented using directed acyclic graphs instead of trees.

 $^{^{5}}$ https://www.brics.dk/mona

```
state(1, "q1").
4
   state(2, "q2").
5
   state(3, "q3").
6
   state(4,"q4").
7
8
   initial_state(1).
9
   delta(1,0). delta(1,0,2). delta(1,0,out,1).
   delta(1,1). delta(1,1,3). delta(1,1,in,1).
10
   delta(2,0). delta(2,0,2).
11
   delta(3,0). delta(3,0,2). delta(3,0,out,0).
12
13
   delta(3,1). delta(3,1,2).
14
                delta(3,1,in,0). delta(3,1,out,1).
15
   delta(3,2). delta(3,2,4).
16
                delta(3,2,in,0). delta(3,2,in,1).
17
   delta(4,0). delta(4,0,2). delta(4,0,out,1).
18
   delta(4,1). delta(4,1,4). delta(4,1,in,1).
19
   final_state(4).
```

Listing 6: Facts representing the DFA in Figure 5 (dfa.lp)

7 Evaluation

For our experimental studies, we use benchmarks from the domain of robotic intra-logistics stemming from the *asprilo* framework [23]. As illustrated in Figure 6 and 7, we consider grids of size 7×7 with $n \in \{2, 3\}$ robots and n * 2 orders of single products, each located on a unique shelf. At each timestep, a robot can: (i) *move* in a direction(ii) *pickup* a shelf (iii) *putdown* a shelf or (iv) *wait*. Moreover, a robot will *deliver* an order if it waits at a picking station while carrying a shelf. The goal is to take each shelf to a picking station; in an optimal plan (wrt. trace length) each robot processes two orders.

				-	
		•	P		
-	-				

Figure 6: Asprilo visualization for two robots instance.

	~			-	
	-		-	-	
	-•	-•			
•	-1	1			

Figure 7: Asprilo visualization for three robots instance.

We consider three different dynamic constraints. The first one restricts plans such that if a robot picks up a shelf, then it must move or wait several times until the shelf is delivered. This is expressed by the dynamic formula φ_1 and represented in Listing 7^6 , were *pickup*_s and *deliver*_s refer to a specific shelf.

 $\varphi_1 = [\tau^*] [pickup_s?] \langle (\tau; (move? + wait?))^*; deliver_s? \rangle \top$

The second one, φ_2 , represents a procedure where robots must repeat a sequence

Listing 7: Dynamic constraint for formula φ_1 .

in which they move towards a shelf, pickup, move towards a picking station, deliver, move to the dropping place and putdown, and finish with waiting until the end of the trace; it is represented in Listing 8.

 $\varphi_2 = \langle (move^*; pickup^*; move^*; deliver; move^*; putdown)^*; wait^* \rangle$ **F**

For our last constraint we use the dynamic formula φ_3 given in Listing 9. This

```
:- not &del{
1
2
               *( *(&t ;; ?move(robot(R))) ;;
3
                  &t ;; ?pickup(robot(R)) ;;
\mathbf{4}
                  *(&t ;; ?move(robot(R))) ;;
5
                   &t ;; ?deliver(robot(R));; ?waits(robot(R)) ;;
\mathbf{6}
                   *(&t ;; ?move(robot(R)));;
                    &t ;; ?putdown(robot(R)))
7
8
                        ;; *(&t ;; ?waits(robot(R)))
9
            .>? &t.>* &false }, robot(R).
```

Listing 8: Dynamic constraint for formula φ_2 .

corresponds to a procedure similar to φ_2 but which relies on a predefined pattern, restricting the direction of movements with $move_r$, $move_l$, $move_u$ and $move_d$ to refer to moving right, left, up and down, respectively. We use the path $\rho = (move_r^* + move_l^*)$ so that robots only move in one horizontal direction. Additionally, each iteration starts by waiting so that whenever a robot starts moving, it fulfills the delivery without intermediate waiting.

 $\varphi_3 = \langle (wait^*; \rho; move_u^*; pickup; \rho; move_u^*; deliver; \rho; move_d^*; putdown)^*; wait^* \rangle$ **F**

We use these constraints to contrast their implementations by means of our workflows $\mathfrak{A}, \mathfrak{T}, \mathfrak{M}_m$ and \mathfrak{M}_s with $\lambda \in \{25, \ldots, 31\}$, while using the option of

⁶We start repetitions with τ as &t, to cope with movements in *asprilo* starting at time point 1.

```
1
    :- not &del{
2
            *(&t ;; ?waits(robot(R))) ;;
        *(
3
               *(&t ;; (?move(robot(R),RIGHT))) +
4
                 *(&t ;; (?move(robot(R),LEFT)))
            );;
5
            *(&t ;; ?move(robot(R),UP) ) ;;
\mathbf{6}
8
            &t ;; ?pickup(robot(R)) ;;
10
               *(&t ;; (?move(robot(R),RIGHT)))
11
                 *(&t ;; (?move(robot(R),LEFT)))
12
            )
              ::
            *(&t ;; ?move(robot(R),UP) ) ;;
13
            &t ;; ?deliver(robot(R));; ?waits(robot(R)) ;;
15
                *(&t ;; (?move(robot(R),RIGHT))) +
17
             (
18
                 *(&t ;; (?move(robot(R),LEFT)))
19
            )
              ::
20
                 *(&t ;; ?move(robot(R),DOWN) ) ;;
22
            &t ;; ?putdown(robot(R)))
23
        ;; *(&t ;; ?waits(robot(R)))
24
    >?
        &t.>* &false },
       robot(R), up(UP), right(RIGHT), left(LEFT), down(DOWN).
25
```

Listing 9: Dynamic constraint for formula φ_3 .

having no constraint, namely NC, as a baseline. The presented results ran using *clingo* 5.4.0 on an Intel Xeon E5-2650v4 under Debian GNU/Linux 9, with a memory of 20 GB and a timeout of 20 min per instance. All times are presented in milliseconds and any time out is counted as 1 200 000 ms in our calculations.

We first compare the size of the automata in Table 3 in terms of the instances of predicates state/2 and delta/2. We see that \mathfrak{A} generates an exponentially smaller automata, a known result from the literature [24]. More precisely, for φ_3 the number of transitions in \mathfrak{M}_s is 90 times larger than for \mathfrak{A} . Furthermore, for this constraint, \mathfrak{M}_m reached the limit of nodes for MONA's BDD-based architecture, thus producing no result. This outcome is based on the fact that the MSO formulas computed by \mathfrak{M}_m are significantly larger than those of \mathfrak{M}_s .

Next, we give the preprocessing times obtained for the respective translations in Table 4. For the automata-based approaches \mathfrak{A} , \mathfrak{M}_m and \mathfrak{M}_s the translation is only performed once and reused in subsequent calls, whereas for \mathfrak{T} the translation is redone for each horizon. The best performing approach is \mathfrak{A} , for the subsequent calls the times were very similar with the exception of \mathfrak{T} . We see how for φ_2 the \mathfrak{M}_m translation takes considerably longer than for \mathfrak{M}_s .

The results of the final solving step in each workflow are summarized in Table 5, showing the geometric mean over all horizons for obtaining a first solution. First of all, we observe that the solving time is significantly lower when using dynamic constraints, no matter which approach is used. For φ_1

φ_i	predicate	A	\mathfrak{M}_m	\mathfrak{M}_s
φ_1	state/2	36	72	72
	delta/2	162	234	216
φ_2	state/2	24	51	51
	delta/2	60	390	471
$arphi_3$	state/2	45	-	372
	delta/2	189	-	16503

Table 3: Automata size for the 3 robots instance showing the number of appearances of each atom.

Table 4: Pre-processing time in milliseconds shown as t_1/t_2 were t_1 is the time for the first horizon and t_2 the average over subsequent calls.

φ_i	#r	A	\mathfrak{M}_m	\mathfrak{M}_s	T	NC
φ_1	2	1194/637	5412/638	5867/604	2696/2992	306/598
	3	1991/600	6280/671	6978/610	3390/3691	302/617
φ_2	2	2182/579	33091/661	4966/598	2 107 /2 814	285/577
	3	1632/608	45303/665	4973/604	2718/3179	318/631
φ_3	2	2533/599	-	12682/766	3343/3280	261/605
	3	3112/600	-	$11,\!001/795$	$3,\!278/3,\!718$	272/598

Table 5: Statistics computed by calculating the geometric mean of all horizons.

	φ_i	#r	થ	\mathfrak{M}_m	\mathfrak{M}_s	T	NC
clingo time	φ_1	2	3 374	2788	2975	3033	21823
		3	23173	27866	27505	23748	249737
	φ_2	2	10840	9424	9484	9347	21378
		3	70709	$\mathbf{58739}$	83521	60765	246739
	φ_3	2	31986	-	606914	16145	21548
		3	67287	-	657633	48190	247718
		3	274851	-	2743736	264847	241752
rules	φ_1	2	89282	97396	97404	96793	77832
		3	172641	196220	190943	189637	147209
	φ_2	2	84180	122003	126634	90178	77832
		3	157525	214454	229063	166391	147209
	φ_3	2	94653	-	4413056	102687	77832
		3	173210	-	3360382	185155	147209
constraints	φ_1	2	146999	146323	146306	140801	132370
		3	275747	274419	274382	260675	241752
	φ_2	2	138418	166449	171796	139909	132370
		3	252023	295946	308204	254020	241752
	φ_3	2	153179	-	3341017	147123	132370

and φ_2 the difference is negligible, whereas for φ_3 , \mathfrak{T} is the fastest, followed by \mathfrak{A} , which is in turn twenty and ten times faster than \mathfrak{M}_s for 2 and 3 robots, respectively. Furthermore, \mathfrak{M}_s times out for φ_3 with $\lambda = 31$ and $\lambda \in \{30, 31\}$ for 2 and 3 robots, respectively. The size of the program before and after *clingo*'s preprocessing can be read off the number of ground rules and internal constraints, with \mathfrak{A} having the smallest size of all approaches. However, once the program is reduced the number of constraints shows a slight shift in favour of \mathfrak{T} .

8 Discussion

To the best of our knowledge, this work presents the first endeavor to represent dynamic constraints with automata in ASP. The equivalence between temporal formulas and automata has been widely used in satisfiability checking, model checking, learning and synthesis [24, 25, 16, 26, 27]. Furthermore, the field of planning has benefited from temporal reasoning to express goals and preferences using an underlying automaton [28, 29, 30]. There exists several systems that translate temporal formulas into automata: SPOT [31] and LTLf2DFA⁷ for linear temporal logic; *abstem* [32] and *stelp* [33] for temporal answer set programming. Nonetheless, there have only been a few attempts to use automata-like definitions in ASP for representing temporal and procedural knowledge inspired from GOLOG programs [34, 35].

We investigated different automata-based implementations of dynamic (integrity) constraints using *clingo*. Our first approach was based on alternating automata, implemented entirely in ASP through meta-programming. For our second approach, we employed the off-the-shelf automata construction tool MONA [9] to build deterministic automata. To this aim, we proposed two translations from dynamic logic into monadic second-order logic. These approaches were contrasted with the temporal ASP solver *telingo* which directly maps dynamic constraints to logic programs. We provided an empirical analysis demonstrating the impact of using dynamic constraints to select traces among the ones induced by an associated temporal logic program. Our study showed that the translation using solely ASP to compute an alternating automata yielded the smallest program in the shortest time. While this approach scaled well for more complex dynamic formulas, the MONA-based implementation performed poorly and could not handle one of our translations into second order formulas. The best overall performance was exhibited by *telingo* with the fundamental downside of having to redo the translation for each horizon.

Our future work aims to extend our framework to arbitrary dynamic formulas in DEL_f . Additionally, the automaton's independence of time stamps points to its potential to detect unsatisfiability and to guide an incremental solving process. Finally, we also intend to take advantage of *clingo*'s application programming interface to extend the model-ground-solve workflow of ASP with automata techniques.

⁷https://github.com/whitemech/LTLf2DFA

References

- V. Lifschitz. Answer set planning. In D. de Schreye, editor, Proceedings of the International Conference on Logic Programming (ICLP'99), pages 23–37. MIT Press, 1999.
- [2] A. Bosser, P. Cabalar, M. Diéguez, and T. Schaub. Introducing temporal stable models for linear dynamic logic. In M. Thielscher, F. Toni, and F. Wolter, editors, *Proceedings of the Sixteenth International Conference* on Principles of Knowledge Representation and Reasoning (KR'18), pages 12–21. AAAI Press, 2018.
- [3] P. Cabalar, M. Diéguez, and T. Schaub. Towards dynamic answer set programming over finite traces. In Balduccini et al. [36], pages 148–162.
- [4] J. Hopcroft and J Ullman. Introduction to Automata Theory, Languages, and Computation. Addison-Wesley, 1979.
- [5] F. Aguado, P. Cabalar, M. Diéguez, G. Pérez, and C. Vidal. Temporal equilibrium logic: a survey. *Journal of Applied Non-Classical Logics*, 23(1-2):2–24, 2013.
- [6] P. Cabalar, R. Kaminski, T. Schaub, and A. Schuhmann. Temporal answer set programming on finite traces. *Theory and Practice of Logic Programming*, 18(3-4):406–420, 2018.
- [7] P. Cabalar, M. Diéguez, T. Schaub, and A. Schuhmann. Towards metric temporal answer set programming. *Theory and Practice of Logic Programming*, 20(5):783–798, 2020.
- [8] R. Kaminski, T. Schaub, and P. Wanko. A tutorial on hybrid answer set solving with clingo. In G. Ianni, D. Lembo, L. Bertossi, W. Faber, B. Glimm, G. Gottlob, and S. Staab, editors, *Proceedings of the Thirteenth International Summer School of the Reasoning Web*, volume 10370 of *Lecture Notes in Computer Science*, pages 167–203. Springer-Verlag, 2017.
- [9] J. Henriksen, J. Jensen, M. Jørgensen, N. Klarlund, R. Paige, T. Rauhe, and A. Sandholm. Mona: Monadic second-order logic in practice. volume 1019 of *Lecture Notes in Computer Science*, pages 89–110. Springer-Verlag, 1995.
- [10] P. Cabalar, R. Kaminski, P. Morkisch, and T. Schaub. telingo = ASP + time. In Balduccini et al. [36], pages 256–269.
- [11] P. Cabalar, M. Diéguez, F. Laferriere, and T. Schaub. Implementing dynamic answer set programming over finite traces. In G. De Giacomo, A. Catalá, B. Dilkina, M. Milano, S. Barro, A. Bugarín, and J. Lang, editors, *Proceedings of the Twenty-fourth European Conference on Artificial Intelligence (ECAI'20)*, volume 325 of *Frontiers in Artificial Intelligence and Applications*, pages 656–663. IOS Press, 2020.

- [12] D. Harel, J. Tiuryn, and D. Kozen. *Dynamic Logic*. MIT Press, 2000.
- [13] G. De Giacomo and M. Vardi. Linear temporal logic and linear dynamic logic on finite traces. In F. Rossi, editor, *Proceedings of the Twenty-third International Joint Conference on Artificial Intelligence (IJCAI'13)*, pages 854–860. IJCAI/AAAI Press, 2013.
- [14] D. Harel, D. Kozen, and J. Tiuryn. Dynamic logic. In D. Gabbay and F. Guenthner, editors, *Handbook of Philosophical Logic*, volume 4, pages 99–107. Springer-Verlag, 2001.
- [15] A. Chandra, D. Kozen, and L. Stockmeyer. Alternation. Journal of the ACM, 28(1):114–133, 1981.
- [16] G. De Giacomo and M. Vardi. Synthesis for LTL and LDL on finite traces. In Q. Yang and M. Wooldridge, editors, *Proceedings of the Twenty-fourth International Joint Conference on Artificial Intelligence (IJCAI'15)*, pages 1558–1564. AAAI Press, 2015.
- [17] M. Fischer and R. Ladner. Propositional dynamic logic of regular programs. Journal of Computer and System Sciences, 18(2):194–211, 1979.
- [18] T. Wolfgang. Languages, automata, and logic. In Grzegorz Rozenberg and Arto Salomaa, editors, *Handbook of Formal Languages, Volume 3: Beyond* Words, pages 389–455. Springer, 1997.
- [19] J. Kamp. Tense Logic and the Theory of Linear Order. PhD thesis, University of California at Los Angeles, 1968.
- [20] H. Jürgen Ohlbach, A. Nonnengart, M. de Rijke, and M. Gabbay. Encoding two-valued nonclassical logics in classical logic. In John Alan Robinson and Andrei Voronkov, editors, *Handbook of Automated Reasoning (in 2 volumes)*, pages 1403–1486. Elsevier and MIT Press, 2001.
- [21] S. Zhu, G. Pu, and M. Vardi. First-order vs. second-order encodings for ltlf-to-automata translation. volume 11436 of *Lecture Notes in Computer Science*, pages 684–705. Springer-Verlag, 2019.
- [22] G. Tseitin. On the complexity of derivation in the propositional calculus. Zapiski nauchnykh seminarov LOMI, 8:234–259, 1968.
- [23] M. Gebser, P. Obermeier, T. Otto, T. Schaub, O. Sabuncu, V. Nguyen, and T. Son. Experimenting with robotic intra-logistics domains. *Theory and Practice of Logic Programming*, 18(3-4):502–519, 2018.
- [24] M. Vardi. An automata-theoretic approach to linear temporal logic. In F. Moller and G. Birtwistle, editors, *Logics for Concurrency: Structure* versus Automata, volume 1043 of *Lecture Notes in Computer Science*, pages 238–266. Springer-Verlag, 1995.

- [25] M. Vardi. Alternating automata: Unifying truth and validity checking for temporal logics. In W. McCune, editor, Proceedings of the Fourteenth International Conference on Automated Deduction (CADE'97), volume 1249 of Lecture Notes in Computer Science, pages 191–206. Springer-Verlag, 1997.
- [26] K. Rozier and M. Vardi. Ltl satisfiability checking. In International SPIN Workshop on Model Checking of Software, pages 149–167. Springer-Verlag, 2007.
- [27] A. Camacho and S. McIlraith. Learning interpretable models expressed in linear temporal logic. In J. Benton, N. Lipovetzky, E. Onaindia, D. Smith, and S. Srivastava, editors, *Proceedings of the Twenty-ninth International Conference on Automated Planning and Scheduling (ICAPS'19)*, pages 621–630. AAAI Press, 2019.
- [28] J. Baier, C. Fritz, Me. Bienvenu, and S. McIlraith. Beyond classical planning: Procedural control knowledge and preferences in state-of-the-art planners. In D. Fox and C. Gomes, editors, *Proceedings of the Twenty-third National Conference on Artificial Intelligence (AAAI'08)*, pages 1509–1512. AAAI Press, 2008.
- [29] G. De Giacomo and S. Rubin. Automata-theoretic foundations of fond planning for LTLf and LDLf goals. In J. Lang, editor, *Proceedings of the Twenty-seventh International Joint Conference on Artificial Intelligence* (IJCAI'18), pages 4729–4735. ijcai.org, 2018.
- [30] J. Baier and S. McIlraith. Planning with first-order temporally extended goals using heuristic search. In Y. Gil and R. Mooney, editors, *Proceedings* of the Twenty-first National Conference on Artificial Intelligence (AAAI'06), pages 788–795. AAAI Press, 2006.
- [31] A. Duret-Lutz, A. Lewkowicz, A. Fauchille, T. Michaud, E. Renault, and L. Xu. Spot 2.0 - A framework for LTL and ω-automata manipulation. In C. Artho, A. Legay, and D. Peled, editors, *Proceedings of Fourteenth International Symposium on Automated Technology for Verification and Analysis (ATVA'16)*, volume 9938 of *Lecture Notes in Computer Science*, pages 122–129, 2016.
- [32] P. Cabalar and M. Diéguez. Strong equivalence of non-monotonic temporal theories. In C. Baral, G. De Giacomo, and T. Eiter, editors, *Proceedings* of the Fourteenth International Conference on Principles of Knowledge Representation and Reasoning (KR'14). AAAI Press, 2014.
- [33] P. Cabalar and M. Diéguez. STELP a tool for temporal answer set programming. In J. Delgrande and W. Faber, editors, Proceedings of the Eleventh International Conference on Logic Programming and Nonmonotonic Reasoning (LPNMR'11), volume 6645 of Lecture Notes in Artificial Intelligence, pages 370–375. Springer-Verlag, 2011.

- [34] T. Son, C. Baral, T. Nam, and S. McIlraith. Domain-dependent knowledge in answer set planning. ACM Transactions on Computational Logic, 7(4):613– 657, 2006.
- [35] M. Ryan. Efficiently implementing GOLOG with answer set programming. In C. Brodley and P. Stone, editors, *Proceedings of the Twenty-Eighth National Conference on Artificial Intelligence (AAAI'14)*, pages 2352–2357. AAAI Press, 2014.
- [36] M. Balduccini, Y. Lierler, and S. Woltran, editors. Proceedings of the Fifteenth International Conference on Logic Programming and Nonmonotonic Reasoning (LPNMR'19), volume 11481 of Lecture Notes in Artificial Intelligence. Springer-Verlag, 2019.

A Proofs

Proof. Theorem 1

By double induction on φ and ρ .

- If $\varphi = p$, with p a propositional variable, $ST_m(\mathbf{x}, p) = \mathbf{P}(\mathbf{x})$. If $\mathbf{T}, k \models p$ then $p \in T_k$. By construction of $v_2, k \in v_2(\mathbf{P})$ so $\mathbf{T}, v_1[\mathbf{x} := k], v_2 \models \mathbf{P}(\mathbf{x})$. Conversely, if $\mathbf{T}, v_1[\mathbf{x} := k], v_2 \models \mathbf{P}(\mathbf{x})$ then $v_1(\mathbf{x}) = k \in v_2(\mathbf{P})$. By the construction of $v_2, p \in T_k$ so $\mathbf{T}, k \models p$.
- The cases \top and \perp are straightforward.
- Negation, disjunction, conjunction and implication are proved directly by using the induction hypothesis.
- If $\varphi = [\rho] \psi$, from left to right, assume by contradiction that $\mathbf{T}, k \models \varphi$ but $\mathbf{T}, v_1[\mathbf{x} := k], v_2 \not\models ST_m(\mathbf{x}, \varphi)$. This means that $\mathbf{T}, v_1[\mathbf{x} := k, \mathbf{y} := d], v_2 \models ST_p(\mathbf{xy}, \rho)$ and $\mathbf{T}, v_1[\mathbf{x} := k, \mathbf{y} := d], v_2 \not\models ST_m(\mathbf{y}, \psi)$ for some $0 \leq d < \lambda$. By induction hypothesis, $(k, d) \in \|\rho\|^{\mathbf{T}}$ and $\mathbf{T}, d \not\models \psi$: a contradiction. Conversely, assume that $\mathbf{T}, k \not\models [\rho] \psi$. This means that $(k, d) \in \|\rho\|^{\mathbf{T}}$ and $\mathbf{T}, d \not\models \psi$. By induction, $\mathbf{T}, v_1[\mathbf{x} := k, \mathbf{y} := d], v_2 \models ST_p(\mathbf{xy}, \rho)$ and $\mathbf{T}, v_1[\mathbf{x} := k, \mathbf{y} := d], v_2 \not\models ST_m(\mathbf{y}, \psi)$. Therefore, $\mathbf{T}, v_1[\mathbf{x} := k, \mathbf{y} := d], v_2 \not\models (ST_p(\mathbf{xy}, \rho) \to ST_m(\mathbf{y}, \psi))$ so, $\mathbf{T}, v_1[\mathbf{x} := k], v_2 \not\models \forall \mathbf{y}$ ($ST_p(\mathbf{xy}, \rho) \to ST_m(\mathbf{y}, \psi)$): a contradiction.
- If $\varphi = \langle \rho \rangle \psi$ then, from left to right, if $\mathbf{T}, k \models \langle \rho \rangle \varphi$, there exists $0 \leq d < \lambda$ such that $(k, d) \in \|\rho\|^{\mathbf{T}}$ and $\mathbf{T}, d \models \psi$. By induction, $\mathbf{T}, v_1[\mathbf{x} := k, \mathbf{y} := d], v_2 \models ST_p(\mathbf{xy}, \rho)$ and $\mathbf{T}, v_1[\mathbf{y} := d], v_2 \models ST_m(\mathbf{y}, \psi)$. Therefore, $\mathbf{T}, v_1[\mathbf{x} := k], v_2 \models \exists \mathbf{y} \ (ST_p(\mathbf{xy}, \rho) \land ST_m(\mathbf{y}, \psi))$. Conversely, if $\mathbf{T}, v_1[\mathbf{x} := k], v_2 \models ST_m(\mathbf{x}, \varphi)$, then $\mathbf{T}, v_1[\mathbf{x} := k, \mathbf{y} := d], v_2 \models ST_p(\mathbf{xy}, \rho)$ and $\mathbf{T}, v_1[\mathbf{x} := k, \mathbf{y} := d], v_2 \models ST_p(\mathbf{xy}, \rho)$ and $\mathbf{T}, v_1[\mathbf{x} := k, \mathbf{y} := d], v_2 \models ST_m(\mathbf{x}, \varphi)$. By induction $(k, d) \in \|\rho\|^{\mathbf{T}}$ and $\mathbf{T}, d \models \psi$. Therefore, $\mathbf{T}, k \models \langle \rho \rangle \psi$.

Let us consider now the case of path formulas.

- If $\rho = \tau$, from left to right, if $(k, d) \in ||\tau||^{\mathbf{T}}$ then d = k + 1. By construction, $\mathbf{T}, v_1[\mathbf{x} := k, \mathbf{y} := d], v_2 \models \mathbf{y} = \mathbf{x} + 1$. Conversely, if $\mathbf{T}, v_1[\mathbf{x} := k, \mathbf{y} := d], v_2 \models \mathbf{y} = \mathbf{x} + 1$ then d = k + 1 holds. Consequently, $(k, d) \in ||\tau||^{\mathbf{T}}$.
- If $\rho = \psi$? then $ST_p(\mathbf{xy}, \rho) = (\mathbf{x} = \mathbf{y}) \wedge ST_m(\mathbf{y}, \psi)$. It holds that $(k, d) \in \parallel \rho \parallel^{\mathbf{T}}$ iff k = d and $\mathbf{T}, d \models \psi$ iff k = d and $\mathbf{T}, v_1[x := k, y := d], v_2, \models ST_m(y, \psi)$ (by induction) iff $\mathbf{T}, v_1[\mathbf{x} := k, \mathbf{y} := d] \models ST_p(\mathbf{xy}, \rho)$.
- If $\rho = \rho_1 + \rho_2$ then $ST_p(\mathbf{xy}\rho) = ST_p(\mathbf{xy},\rho_1) \vee ST_p(\mathbf{xy},\rho_2)$. It holds that $(k,d) \in ||\rho_1 + \rho_2||^{\mathbf{T}}$ iff either $(k,d) \in ||\rho_1||^{\mathbf{T}}$ or $(k,d) \in ||\rho_2||^{\mathbf{T}}$ iff $\mathbf{T}, v_1[\mathbf{x} := k, \mathbf{y} := d], v_2 \models ST_p(\mathbf{xy},\rho_1)$ or $\mathbf{T}, v_1[\mathbf{x} := k, \mathbf{y} := d], v_2 \models ST_p(\mathbf{xy},\rho_2)$ (by induction) iff $\mathbf{T}, v_1[\mathbf{x} := k, \mathbf{y} := d], v_2 \models ST_p(\mathbf{xy},\rho)$.

- If $\rho = \rho_1; \rho_2$ then $ST_p(\mathbf{xy}, \rho) = \exists \mathbf{u}(ST_p(\mathbf{xu}, \rho_1) \land ST_p(\mathbf{uy}, \rho_2))$. It holds that $(k, d) \in || \rho_1; \rho_2 ||^{\mathbf{T}}$ iff there exists d' such that $(w, d') \in || \rho_1 ||^{\mathbf{T}}$ and $(d', v) \in || \rho_2 ||^{\mathbf{T}}$ iff $\mathbf{T}, v_1[\mathbf{x} := k, \mathbf{u} := d'], v_2 \models ST_p(\mathbf{xu}, \rho_1)$ and $\mathbf{T}, v_1[\mathbf{u} := d', \mathbf{y} := d], v_2 \models ST_p(\mathbf{uy}, \rho_2)$ (by induction) iff $\mathbf{T}, v_1[\mathbf{x} := k, \mathbf{y} := d] \models ST_p(\mathbf{xy}, \rho)$.
- If $\rho = \rho^*$ then, from left to right, we will prove that for all $n \ge 0$ and for all $(k, d) \in \mathbb{N} \times \mathbb{N}$ if $(k, d) \in \|\rho^n\|^{\mathbf{T}}$ then $\mathbf{T}, v_1[\mathbf{x} := k, \mathbf{y} := d], v_2 \models ST_p(\mathbf{xy}, \rho^*)$ by induction on n
 - If n = 0 then k = d. Let $v'_2 = v_2[\mathbf{X} := \{k\}]$. Clearly, $\mathbf{T}, v_1[\mathbf{x} := k, \mathbf{y} := d], v'_2 \models \mathbf{X}(\mathbf{x})$ and $\mathbf{T}, v_1[\mathbf{x} := k, \mathbf{y} := d], v'_2 \models \text{bound}(\mathbf{X}, \mathbf{x}, \mathbf{x})$ and $\mathbf{T}, v_1[\mathbf{x} := k, \mathbf{y} := d], v'_2 \models \text{regular}(\mathbf{X})$ since $\mathbf{T}, v_1[\mathbf{x} := k, \mathbf{y} := d], v'_2 \not\models \text{succ}(\mathbf{x}, \mathbf{x})$. Thanks to the second-order semantics we conclude $\mathbf{T}, v_1[\mathbf{x} := k, \mathbf{y} := d], v_2 \models ST_p(\mathbf{x}\mathbf{y}, \rho^*)$.
 - Assume that the claim holds for all $n \ge 0$ and let us prove it for n+1. If $(k, d) \in \|\rho^{n+1}\|^{\mathbf{T}}$ then, by definition, $(k, u) \in \|\rho\|^{\mathbf{T}}$ and $(u, d) \in \|\rho^n\|^{\mathbf{T}}$ for some $0 \le u < \lambda$. By Proposition 1, $0 \le k \le u \le d < \lambda$. By induction on ρ we get $\mathbf{T}, v_1[\mathbf{x} := k, \mathbf{y} := u], v_2 \models ST_p(\mathbf{xy}, \rho)$. By induction on n we get $\mathbf{T}, v_1[\mathbf{x} := u, \mathbf{y} := d], v_2 \models ST_p(\mathbf{xy}, \rho^*)$. From the previous result it follows $\mathbf{T}, v_1[\mathbf{x} := u, \mathbf{y} := d], v'_2 \models \mathbf{X}(\mathbf{x}) \land \mathbf{X}(\mathbf{y}) \land$ bound $(\mathbf{X}, \mathbf{x}, \mathbf{y}) \land \text{regular}(\mathbf{X})$, where v'_2 is an extension of v_2 for which $v'_2(\mathbf{X})$ is defined.

Let v_2'' be an extension of v_2 such that $v_2''(\mathbf{X}) \stackrel{def}{=} v_2'(\mathbf{X}) \cup \{k\}$ and $v_2'' = v_2$ for the rest of second-order variables. Notice that $\mathbf{T}, v_1[\mathbf{x} := k, \mathbf{y} := d], v_2'' \models \mathbf{X}(\mathbf{x})$ and $\mathbf{T}, v_1[\mathbf{x} := k, \mathbf{y} := d], v_2'' \models \mathbf{X}(\mathbf{y})$. From $k \leq u$ and the definition of $v_2''(\mathbf{X})$, we get that $\mathbf{T}, v_1[\mathbf{x} := k, \mathbf{y} := d], v_2'' \models \mathbf{bound}(\mathbf{X}, \mathbf{x}, \mathbf{y})$. To prove that $\mathbf{T}, v_1[\mathbf{x} := k, \mathbf{y} := d], v_2'' \models \mathbf{regular}(\mathbf{X})$, let us take $d_1, d_2 \in v_2''(\mathbf{X})$. We consider three cases:

- * If $d_1, d_2 \in v'_2(\mathbf{X})$ we use the fact that $\mathbf{T}, v_1[\mathbf{x} := u, y := d], v'_2 \models \operatorname{regular}(\mathbf{X})$ to conclude that $\mathbf{T}, v_1[\mathbf{x} := u, \mathbf{y} := d, \mathbf{a} := d_1, \mathbf{b} := d_2], v''_2 \models (\operatorname{succ}(\mathbf{a}, \mathbf{b}) \wedge \mathbf{X}(\mathbf{a}) \wedge \mathbf{X}(\mathbf{b})) \to ST_p(\mathbf{ab}, \rho))$
- * $d_1 = d_2 = k$ then $\mathbf{T}, v_1[\mathbf{x} := u, \mathbf{y} := d, \mathbf{a} := d_1, \mathbf{b} := d_2], v_2'' \models (\operatorname{succ}(\mathbf{a}, \mathbf{b}) \wedge \mathbf{X}(\mathbf{a}) \wedge \mathbf{X}(\mathbf{b})) \to ST_p(\mathbf{ab}, \rho))$ since
- $\mathbf{T}, v_1[\mathbf{x} := u, \mathbf{y} := d, \mathbf{a} := d_1, \mathbf{b} := d_2], v_2'' \not\models (\texttt{succ}(\mathbf{a}, \mathbf{b}).$
- * $d_1 = k$ and $d_2 \neq w$. Necessarily, $d_1 = u$. In this case,
 - $\mathbf{T}, v_1[\mathbf{x} := u, \mathbf{y} := d, \mathbf{a} := d_1, \mathbf{b} := d_2], v_2'' \models$
 - $(\texttt{succ}(\mathbf{a},\mathbf{b}) \land \mathbf{X}(\mathbf{a}) \land \mathbf{X}(\mathbf{b})) \to ST_p(\mathbf{ab},\rho))$

because $\mathbf{T}, v_1[\mathbf{x} := u, \mathbf{y} := d, \mathbf{a} := d_1, \mathbf{b} := d_2], v_2'' \models ST_p(\mathbf{ab}, \rho).$

Thus, we conclude $\mathbf{T}, v_1[\mathbf{x} := k, \mathbf{y} := d], v_2'' \models \mathtt{regular}(\mathbf{X}).$

for the converse direction, if $\mathbf{T}, v_1[\mathbf{x} := k, \mathbf{y} := d], v_2 \models ST_p(\mathbf{xy}, \rho^*)$ then there exists an assignment v'_2 that extends v_2 with an assignment for the second-order variable \mathbf{X} . By definition, it holds that

1. $\mathbf{T}, v_1[\mathbf{x} := k, \mathbf{y} := d], v'_2 \models \mathbf{X}(\mathbf{x})$

- 2. $\mathbf{T}, v_1[\mathbf{x} := k, \mathbf{y} := d], v'_2 \models \mathbf{X}(\mathbf{y})$
- 3. $\mathbf{T}, v_1[\mathbf{x} := k, \mathbf{y} := d], v'_2 \models \mathsf{bound}(\mathbf{X}, \mathbf{x}, \mathbf{y})$
- 4. $\mathbf{T}, v_1[\mathbf{x} := k, \mathbf{y} := d], v'_2 \models \texttt{regular}(\mathbf{X})$

From all those items we get that there exists u_0, u_1, \dots, u_n in $v_2(\mathbf{X})$ such that $u_0 = k$, $u_n = d$ and for all $0 \le i < n$, $(u_i, u_{i+1}) \in \|\rho\|^{\mathbf{T}}$. By using the definition of $\|\rho^*\|^{\mathbf{T}}$, we conclude that $(k, d) \in \|\rho^*\|^{\mathbf{T}}$.

Proof. Theorem 2

If φ is propositional atom p then $\operatorname{mso}(\mathbf{t}, p) = P(\mathbf{t})$. It is true that $\mathbf{T}, k \models \varphi$ iff $\mathbf{T}, v_1[\mathbf{t} := k], v_2 \models \operatorname{mso}(\mathbf{t}, p)$. If φ is a nonatomic formula, we prove this theorem in two directions.

Suppose first that $\mathbf{T}, k \models \varphi$. Let v'_2 be a second-order assignment such that $v'_2(\mathbf{Q}_{\theta_i}) = \{\{x \mid \mathbf{T}, x \models \Theta_i\}\}$ for each $\Theta_i \in cl(\varphi)$ and $v'_2(\mathbf{P}) = v_2(\mathbf{P})$ otherwise. By assumption, $\mathbf{T}, v_1[\mathbf{t} := k], v'_2 \models \mathbf{Q}_{\varphi}(\mathbf{t})$. It remains to prove that $\mathbf{T}, v_1[\mathbf{t} := k], v'_2 \models \forall \mathbf{x}. t(\Theta_i, \mathbf{x})$ for each nonatomic subformula $\Theta_i \in cl(\varphi)$, which we prove by induction over Θ_i

- If $\Theta_i = \neg \Theta_j$, then $t(\Theta_i, \mathbf{x}) = (\mathbf{Q}_{\Theta_i}(\mathbf{x}) \leftrightarrow \neg \mathbf{Q}_{\Theta_j}(\mathbf{x}))$. This holds, since $v'_2(\mathbf{Q}_{\neg \Theta_j}) = \{x \mid \mathbf{T}, x \not\models \Theta_j\}$ and $v'_2(\mathbf{Q}_{\Theta_j}) = \{x \mid \mathbf{T}, x \models \Theta_j\}$.
- If $\Theta_i = \Theta_j \wedge \Theta_k$, then $t(\Theta_i, \mathbf{x}) = (\mathbf{Q}_{\Theta_i}(\mathbf{x}) \leftrightarrow (\mathbf{Q}_{\Theta_j}(\mathbf{x}) \wedge \mathbf{Q}_{\Theta_j}(\mathbf{x})))$. This holds since $v'_2(\mathbf{Q}_{\Theta_j \wedge \Theta_k}) = \{x \mid \mathbf{T}, x \models \Theta_j \text{ and } \mathbf{T}, x \models \Theta_k\}, v'_2(\mathbf{Q}_{\Theta_j}) = \{x \mid \mathbf{T}, x \models \Theta_j\}$ and $v'_2(\mathbf{Q}_{\Theta_k}) = \{x \mid \mathbf{T}, x \models \Theta_k\}$.
- If $\Theta_i = \Theta_j \lor \Theta_k$, then $t(\Theta_i, \mathbf{x}) = (\mathbf{Q}_{\Theta_i}(\mathbf{x}) \leftrightarrow (\mathbf{Q}_{\Theta_j}(\mathbf{x}) \lor \mathbf{Q}_{\Theta_j}(\mathbf{x})))$. This holds since $v'_2(\mathbf{Q}_{\Theta_j}\lor_{\Theta_k}) = \{x \mid \mathbf{T}, x \models \Theta_j \text{ or } \mathbf{T}, x \models \Theta_k\}, v'_2(\mathbf{Q}_{\Theta_j}) = \{x \mid \mathbf{T}, x \models \Theta_j\}$ and $v'_2(\mathbf{Q}_{\Theta_k}) = \{x \mid \mathbf{T}, x \models \Theta_k\}$.
- If $\Theta_i = \Theta_j \to \Theta_k$, then $t(\Theta_i, \mathbf{x}) = (\mathbf{Q}_{\Theta_i}(\mathbf{x}) \leftrightarrow (\mathbf{Q}_{\Theta_j}(\mathbf{x}) \to \mathbf{Q}_{\Theta_j}(\mathbf{x})))$. This holds since $v'_2(\mathbf{Q}_{\Theta_j \to \Theta_k}) = \{x \mid \mathbf{T}, x \not\models \Theta_j \text{ or } \mathbf{T}, x \models \Theta_k\}, v'_2(\mathbf{Q}_{\Theta_j}) = \{x \mid \mathbf{T}, x \models \Theta_k\}$.
- If $\Theta_i = [\Theta_j?] \Theta_k$ we proceed as in the case of implication.
- If $\Theta_i = \langle \Theta_i ? \rangle \Theta_k$ we proceed as in the case of conjunction.
- If $\Theta_i = [\tau] \Theta_j$, then $t(\Theta_i, \mathbf{x}) = \mathbf{Q}_{\Theta_i}(\mathbf{x}) \leftrightarrow (\forall \mathbf{y} \ (\mathbf{y} = \mathbf{x} + 1) \rightarrow \mathbf{Q}_{\Theta_j}(\mathbf{y}))$. This holds since

$$v_{2}'(\mathbf{Q}_{\Theta_{i}}) = \{x \mid \mathbf{T}, x \models [\tau] \Theta_{k}\}$$

= $\{x \mid \text{ for all } (x, y) \text{ if } (x, y) \in ||\tau||^{\mathbf{T}} \text{ then } \mathbf{T}, y \models \Theta_{j}\}$
= $\{x \mid \text{ for all } y, \text{ if } y = x + 1 \text{ then } \mathbf{T}, y \models \Theta_{j}\}.$

and $v'_2(\mathbf{Q}_{\Theta_j}) = \{x \mid \mathbf{T}, x \models \Theta_j\}.$

• If $\Theta_i = \langle \tau \rangle \Theta_j$, then $t(\Theta_i, \mathbf{x}) = \mathbf{Q}_{\Theta_i}(\mathbf{x}) \leftrightarrow (\exists \mathbf{y} \ (\mathbf{y} = \mathbf{x} + 1) \rightarrow \mathbf{Q}_{\Theta_j}(\mathbf{y}))$. This holds because

$$\begin{aligned} v_2'(\mathbf{Q}_{\mathbf{\Theta}_i}) &= \{ x \mid \mathbf{T}, x \models \langle \tau \rangle \, \Theta_j \} \\ &= \{ x \mid \text{ there exits } (x, y) \in \|\tau\|^{\mathbf{T}} \text{ such that } \mathbf{T}, y \models \Theta_j \} \\ &= \{ x \mid \text{ there exits } y = x + 1 \text{ such that } \mathbf{T}, y \models \Theta_j \} \end{aligned}$$

and $v'_2(\mathbf{Q}_{\Theta_j}) = \{x \mid \mathbf{T}, x \models \Theta_j\}.$

- If $\Theta_i = [\rho_1; \rho_2] \Theta_j$, then $t(\Theta_i, \mathbf{x}) = \mathbf{Q}_{\Theta_i}(\mathbf{x}) \leftrightarrow (\mathbf{Q}_{[\rho_1] [\rho_2] \Theta_j}(\mathbf{x}))$. This holds because $v'_2(\mathbf{Q}_{\Theta_i}) = \{x \mid \mathbf{T}, x \models [\rho_1; \rho_2] \Theta_j\} = \{x \mid \mathbf{T}, x \models [\rho_1] [\rho_2] \Theta_j\}$ by Proposition 2 (item 3) and $v'_2(\mathbf{Q}_{[\rho_1] [\rho_2] \Theta_j}) = \{x \mid \mathbf{T}, x \models [\rho_1] [\rho_2] \Theta_j\}$.
- If $\Theta_i = \langle \rho_1; \rho_2 \rangle \Theta_j$, then $t(\Theta_i, \mathbf{x}) = \mathbf{Q}_{\Theta_i}(x) \leftrightarrow (\mathbf{Q}_{\langle \rho_1 \rangle \langle \rho_2 \rangle \Theta_j}(\mathbf{x}))$. This holds because $v'_2(\mathbf{Q}_{\Theta_i}) = \{x \mid \mathbf{T}, x \models \langle \rho_1; \rho_2 \rangle \Theta_j\} = \{x \mid \mathbf{T}, x \models \langle \rho_1 \rangle \langle \rho_2 \rangle \Theta_j\}$ thanks to Proposition 2 (item 4) and $v'_2(\mathbf{Q}_{\langle \rho_1 \rangle \langle \rho_2 \rangle \Theta_j}) = \{x \mid \mathbf{T}, x \models \langle \rho_1 \rangle \langle \rho_2 \rangle \Theta_j\}$.
- If $\Theta_i = [\rho_1 + \rho_2] \Theta_j$, then $t(\Theta_i, \mathbf{x}) = \mathbf{Q}_{\Theta_i}(\mathbf{x}) \leftrightarrow (\mathbf{Q}_{[\rho_1]\Theta_j}(\mathbf{x}) \wedge \mathbf{Q}_{[\rho_2]\Theta_j}(\mathbf{x}))$. This holds because $v'_2(\mathbf{Q}_{\Theta_i}) = \{x \mid \mathbf{T}, x \models [\rho_1 + \rho_2]\Theta_j\} = \{x \mid \mathbf{T}, x \models [\rho_1]\Theta_j \land [\rho_2]\Theta_j\}$ by Proposition 2 (item 1), $v'_2(\mathbf{Q}_{[\rho_1]\Theta_j}) = \{x \mid \mathbf{T}, x \models [\rho_1]\Theta_j\}$ and $v'_2(\mathbf{Q}_{[\rho_2]\Theta_j}) = \{x \mid \mathbf{T}, x \models [\rho_2]\Theta_j\}$.
- If $\Theta_i = \langle \rho_1 + \rho_2 \rangle \Theta_j$, then $t(\Theta_i, \mathbf{x}) = \mathbf{Q}_{\Theta_i}(\mathbf{x}) \leftrightarrow (\mathbf{Q}_{\langle \rho_1 \rangle \Theta_j}(\mathbf{x}) \vee \mathbf{Q}_{\langle \rho_2 \rangle \Theta_j}(\mathbf{x}))$. This holds because $v'_2(\mathbf{Q}_{\Theta_i}) = \{x \mid \mathbf{T}, x \models \langle \rho_1 + \rho_2 \rangle \Theta_j\} = \{x \mid \mathbf{T}, x \models \langle \rho_1 \rangle \Theta_j \vee \langle \rho_2 \rangle \Theta_j\}$ by Proposition 2 (item 2), $v'_2(\mathbf{Q}_{\langle \rho_1 \rangle \Theta_j}) = \{x \mid \mathbf{T}, x \models \langle \rho_1 \rangle \Theta_j\}$ and $v'_2(\mathbf{Q}_{\langle \rho_2 \rangle \Theta_j}) = \{x \mid \mathbf{T}, x \models \langle \rho_2 \rangle \Theta_j\}$.
- If $\Theta_i = [\rho^*] \Theta_j$, then $t(\Theta_i, \mathbf{x}) = \mathbf{Q}_{\Theta_i}(\mathbf{x}) \leftrightarrow (\mathbf{Q}_{\Theta_j}(\mathbf{x}) \wedge \mathbf{Q}_{[\rho]}[\rho^*] \Theta_j(\mathbf{x}))$. This holds since $v'_2(\mathbf{Q}_{\Theta_i}) = \{x \mid \mathbf{T}, x \models [\rho^*] \Theta_j\} = \{x \mid \mathbf{T}, x \models \Theta_j \land [\rho] [\rho^*] \Theta_j\}$ by Proposition 2 (item 5), $v'_2(\mathbf{Q}_{\Theta_j}) = \{x \mid \mathbf{T}, x \models \Theta_j\}$ and $v'_2(\mathbf{Q}_{[\rho]}[\rho^*] \Theta_j) = \{x \mid \mathbf{T}, x \models [\rho] [\rho^*] \Theta_j\}$.
- If $\Theta_i = \langle \rho^* \rangle \Theta_j$, then $t(\Theta_i, x) = \mathbf{Q}_{\Theta_i}(\mathbf{x}) \leftrightarrow (\mathbf{Q}_{\Theta_j}(\mathbf{x}) \vee \mathbf{Q}_{\langle \rho \rangle \langle \rho^* \rangle \Theta_j}(\mathbf{x}))$. This holds since $v'_2(\mathbf{Q}_{\Theta_i}) = \{x \mid \mathbf{T}, x \models \langle \rho^* \rangle \Theta_j\} = \{x \mid \mathbf{T}, x \models \Theta_j \lor \langle \rho \rangle \langle \rho^* \rangle \Theta_j\}$ by Proposition 2 (item 6), $v'_2(\mathbf{Q}_{\Theta_j}) = \{x \mid \mathbf{T}, x \models \Theta_j\}$ and $v'_2(\mathbf{Q}_{\langle \rho \rangle \langle \rho^* \rangle \Theta_j}) = \{x \mid \mathbf{T}, x \models \langle \rho \rangle \langle \rho^* \rangle \Theta_j\}$.

Assume now that $\mathbf{T}, v_1[\mathbf{t} := k], v_2 \models \operatorname{mso}(\mathbf{t}, \varphi)$. This means that there is an assignment v'_2 that extends v_2 by defining $v'_2(\mathbf{Q}_{\theta_i})$ for each predicate \mathbf{Q}_{θ_i} with θ_i being a non-atomic formula in $cl(\varphi)$ and satisfying $\mathbf{T}, v_1[\mathbf{t} := k], v'_2 \models \mathbf{Q}_{\varphi}(\mathbf{t}) \land (\forall \mathbf{x}(\land_{i=0}^m t(\theta_i, \mathbf{x})))$. We now prove by induction on φ that if $\mathbf{T}, v_1[\mathbf{t} := k, \mathbf{x} := d], v'_2 \models \mathbf{Q}_{\varphi}(\mathbf{x})$ then $\mathbf{T}, d \models \varphi$ for all $0 \le d < \lambda$ so $\mathbf{T}, v_1[\mathbf{t} := k, \mathbf{x} := k], v'_2 \models \mathbf{Q}_{\varphi}(\mathbf{x})$ indicates that $\mathbf{T}, k \models \varphi$.

• If $\varphi = \neg \Theta_j$, then $t(\varphi, \mathbf{x}) = (\mathbf{Q}_{\varphi}(\mathbf{x}) \leftrightarrow \neg \mathbf{Q}_{\Theta_j}(\mathbf{x}))$. Since $\mathbf{T}, v_1[\mathbf{t} := k, \mathbf{x} := d], v'_2 \models t(\varphi, \mathbf{x})$ for all $0 \le d < \lambda$, it holds that $d \in v'_2(\mathbf{Q}_{\varphi})$ iff $d \notin v'_2(\mathbf{Q}_{\Theta_j})$. By induction we get $\mathbf{T}, d \not\models \Theta_j$. Thus, $\mathbf{T}, d \models \varphi$.

- If $\varphi = \Theta_j \wedge \Theta_k$ then $t(\varphi, \mathbf{x}) = (\mathbf{Q}_{\varphi}(\mathbf{x}) \leftrightarrow \mathbf{Q}_{\Theta_j}(\mathbf{x}) \wedge \mathbf{Q}_{\Theta_k}(\mathbf{x}))$. Since $\mathbf{T}, v_1[\mathbf{t} := k, \mathbf{x} := d], v'_2 \models t(\varphi, \mathbf{x})$ for all $0 \leq d < \lambda$, it follows that $d \in v'_2(\mathbf{Q}_{\varphi})$ iff $d \in v'_2(\mathbf{Q}_{\Theta_k}) \cap v'_2(\mathbf{Q}_{\Theta_j})$. By induction $\mathbf{T}, d \models \Theta_j$ and $\mathbf{T}, d \models \Theta_k$.
- If $\varphi = \Theta_j \vee \Theta_k$ then $t(\varphi, \mathbf{x}) = (\mathbf{Q}_{\varphi}(\mathbf{x}) \leftrightarrow \mathbf{Q}_{\Theta_j}(\mathbf{x}) \vee \mathbf{Q}_{\Theta_k}(\mathbf{x}))$. Since $\mathbf{T}, v_1[\mathbf{t} := k, \mathbf{x} := d], v'_2 \models t(\varphi, \mathbf{x})$ for all $0 \le d < \lambda$, it follows that $d \in v'_2(\mathbf{Q}_{\varphi})$ iff $d \in v'_2(\mathbf{Q}_{\Theta_k}) \cup v'_2(\mathbf{Q}_{\Theta_j})$. By induction $\mathbf{T}, d \models \Theta_j$ or $\mathbf{T}, d \models \Theta_k$.
- If $\varphi = \Theta_j \to \Theta_k$ then $t(\varphi, \mathbf{x}) = (\mathbf{Q}_{\varphi}(\mathbf{x}) \leftrightarrow (\mathbf{Q}_{\Theta_j}(\mathbf{x}) \to \mathbf{Q}_{\Theta_k}(\mathbf{x})))$. Since $\mathbf{T}, v_1[\mathbf{t} := k, \mathbf{x} := d], v'_2 \models t(\varphi, \mathbf{x})$ for all $0 \le d < \lambda$, it follows that $v_1(\mathbf{x}) \in v'_2(\mathbf{Q}_{\varphi})$ iff $d \in v_2(\mathbf{Q}_{\Theta_k}) \cup v'_2(\mathbf{Q}_{\Theta_j})$. By induction $\mathbf{T}, d \not\models \Theta_j$ and $\mathbf{T}, d \models \Theta_k$ meaning that $\mathbf{T}, d \models \Theta_j \to \Theta_k$.
- If $\varphi = [\Theta_k?] \Theta_j$ we proceed as for implication.
- If $\varphi = \langle \Theta_k ? \rangle \Theta_j$ we proceed as for conjunction.
- If $\varphi = [\mathbf{\tau}] \Theta_j$ then $t(\varphi, \mathbf{x}) = (Q_{\varphi}(x) \leftrightarrow (\forall \mathbf{y}, \mathbf{y} = \mathbf{x} + 1 \rightarrow \mathbf{Q}_{\Theta_j}(\mathbf{y})))$. Since $\mathbf{T}, v_1[\mathbf{t} := k, \mathbf{x} := d], v'_2 \models t(\varphi, \mathbf{x})$ for all $0 \leq d < \lambda$, it follows that $d \in v'_2(\mathbf{Q}_{\varphi})$ iff for all $\mathbf{y}, \mathbf{y} = \mathbf{d} + 1$ implies $\mathbf{y} \in v'_2(\mathbf{Q}_{\Theta_j})$. By induction it follows that either $d + 1 = \lambda$ or $\mathbf{T}, d + 1 \models \Theta_j$ so $\mathbf{T}, d \models \varphi$.
- If $\varphi = \langle \tau \rangle \Theta_j$ then $t(\varphi, \mathbf{x}) = (\mathbf{Q}_{\varphi}(\mathbf{x}) \leftrightarrow (\exists \mathbf{y} \ (\mathbf{y} = \mathbf{x} + 1 \land \mathbf{Q}_{\Theta_j}(\mathbf{y}))))$. Since $\mathbf{T}, v_1[\mathbf{t} := k, \mathbf{x} := d], v'_2 \models t(\varphi, \mathbf{x})$ for all $0 \leq d < \lambda$, it follows that $d \in v'_2(\mathbf{Q}_{\varphi})$ iff there exists $\mathbf{y} = d + 1$ and $\mathbf{y} \in v'_2(\mathbf{Q}_{\Theta_j})$. By induction it follows that $d + 1 < \lambda$ and $\mathbf{T}, d + 1 \models \Theta_j$ so $\mathbf{T}, d \models \varphi$.
- If $\varphi = [\rho_1; \rho_2] \Theta_j$ then $t(\varphi, \mathbf{x}) = (\mathbf{Q}_{\varphi}(\mathbf{x}) \leftrightarrow \mathbf{Q}_{[\rho_1]}[\rho_2] \Theta_j(\mathbf{x}))$. Since $\mathbf{T}, v_1[\mathbf{t} := k, \mathbf{x} := d], v'_2 \models t(\varphi, \mathbf{x})$ for all $0 \le d < \lambda$, it follows that $d \in v'_2(\mathbf{Q}_{\varphi})$ iff $d \in v'_2(\mathbf{Q}_{[\rho_1]}[\rho_2] \Theta_j)$. By induction it follows that there $\mathbf{T}, d \models [\rho_1] [\rho_2] \Theta_j$ and, by Proposition 2 (item 3) so $\mathbf{T}, d \models \varphi$.
- If $\varphi = \langle \rho_1; \rho_2 \rangle \Theta_j$ then $t(\varphi, \mathbf{x}) = (\mathbf{Q}_{\varphi}(\mathbf{x}) \leftrightarrow \mathbf{Q}_{\langle \rho_1 \rangle \langle \rho_2 \rangle \Theta_j}(\mathbf{x}))$. Since $\mathbf{T}, v_1[\mathbf{t} := k, \mathbf{x} := d], v'_2 \models t(\varphi, \mathbf{x})$ for all $0 \leq d < \lambda$, it follows that $d \in v'_2(\mathbf{Q}_{\varphi})$ iff $d \in v'_2(\mathbf{Q}_{\langle \rho_1 \rangle \langle \rho_2 \rangle \Theta_j})$. By induction it follows that there $\mathbf{T}, d \models \langle \rho_1 \rangle \langle \rho_2 \rangle \Theta_j$ and, by Proposition 2 (item 4) so $\mathbf{T}, d \models \varphi$.
- If $\varphi = [\rho_1 + \rho_2] \Theta_j$ then $t(\varphi, \mathbf{x}) = (\mathbf{Q}_{\varphi}(\mathbf{x}) \leftrightarrow (\mathbf{Q}_{[\rho_1]\Theta_j}(\mathbf{x}) \wedge \mathbf{Q}_{[\rho_2]\Theta_j}(\mathbf{x})))$. Since $\mathbf{T}, v_1[\mathbf{t} := k, \mathbf{x} := d], v'_2 \models t(\varphi, \mathbf{x})$ for all $0 \le d < \lambda$, it follows that $d \in v'_2(\mathbf{Q}_{\varphi})$ iff $d \in v'_2(\mathbf{Q}_{[\rho_1]\Theta_j}) \cap v'_2(\mathbf{Q}_{[\rho_2]\Theta_j})$. By induction it follows that there $\mathbf{T}, d \models [\rho_1] \Theta_j \wedge [\rho_2] \Theta_j$ and, by Proposition 2 (item 1) so $\mathbf{T}, d \models \varphi$.
- If $\varphi = \langle \rho_1 + \rho_2 \rangle \Theta_j$ then $t(\varphi, \mathbf{x}) = (\mathbf{Q}_{\varphi}(\mathbf{x}) \leftrightarrow (\mathbf{Q}_{\langle \rho_1 \rangle \Theta_j}(\mathbf{x}) \vee \mathbf{Q}_{\langle \rho_2 \rangle \Theta_j}(\mathbf{x})))$. Since $\mathbf{T}, v_1[\mathbf{t} := k, \mathbf{x} := d], v'_2 \models t(\varphi, \mathbf{x})$ for all $0 \le d < \lambda$, it follows that $d \in v'_2(\mathbf{Q}_{\varphi})$ iff $d \in v'_2(\mathbf{Q}_{\langle \rho_1 \rangle \Theta_j}) \cup v'_2(\mathbf{Q}_{\langle \rho_2 \rangle \Theta_j})$. By induction, it follows that there $\mathbf{T}, d \models \langle \rho_1 \rangle \Theta_j \vee \langle \rho_2 \rangle \Theta_j$ and, by Proposition 2 (item 2) so $\mathbf{T}, d \models \varphi$.

- If $\varphi = [\rho^*] \Theta_j$ then $t(\varphi, \mathbf{x}) = (\mathbf{Q}_{\varphi}(\mathbf{x}) \leftrightarrow (\mathbf{Q}_{\Theta_j}(\mathbf{x}) \wedge \mathbf{Q}_{[\rho]}[\rho^*]_{\Theta_j}(\mathbf{x})))$. Since $\mathbf{T}, v_1[\mathbf{t} := k, \mathbf{x} := d], v'_2 \models t(\varphi, \mathbf{x})$ for all $0 \le d < \lambda$, it follows that $d \in v'_2(\mathbf{Q}_{\varphi})$ iff $d \in v'_2(\mathbf{Q}_{\Theta_j}) \cap v'_2(\mathbf{Q}_{[\rho]}[\rho^*]_{\Theta_j})$. By induction it follows that there $\mathbf{T}, d \models \Theta_j \wedge [\rho][\rho^*]_{\Theta_j}$. By Proposition 2 (item 5) so $\mathbf{T}, d \models \varphi$.
- If $\varphi = \langle \rho^* \rangle \Theta_j$ then $t(\varphi, x) = (Q_{\varphi}(x) \leftrightarrow (Q_{\Theta_j}(x) \vee Q_{\langle \rho \rangle \langle \rho^* \rangle \Theta_j}(x)))$. Since $\mathbf{T}, v_1[\mathbf{t} := k, \mathbf{x} := d], v'_2 \models t(\varphi, \mathbf{x})$ for all $0 \leq d < \lambda$, it follows that $d \in v'_2(\mathbf{Q}_{\varphi})$ iff $d \in v'_2(\mathbf{Q}_{\Theta_j}) \cup v'_2(\mathbf{Q}_{[\rho]}[\rho^*]_{\Theta_j})$. By induction it follows that there $\mathbf{T}, d \models \Theta_j \vee \langle \rho \rangle \langle \rho^* \rangle \Theta_j$. By Proposition 2 (item 6) so $\mathbf{T}, d \models \varphi$.

B Detailed results tables

In the following tables, lambdas appear crossed out when the instance was UNSAT with the corresponding constraint. The results are for finding the first model and the best performance excluding NC is found in bold.

	λ	A	\mathfrak{M}_m	\mathfrak{M}_s	T	NC
translation time	$\frac{7}{25}$	1 194	$\frac{5412}{5412}$	5867	\sim 2696	305
	$\frac{26}{26}$	557	451	725	$\frac{2}{3}\frac{000}{407}$	397
	$\frac{20}{27}$	837	914	638	2683	558
	$\frac{21}{28}$	589	648	617	$\frac{2}{3}\frac{2}{218}$	454
	$\frac{20}{29}$	508	670	448	2873	799
	$\frac{-0}{30}$	663	445	472	2197	768
	31	672	701	724	3574	614
clingo time	25	3 3 9 5	2 387	2775	2657	10104
0	26	3900	3732	3016	3375	14131
	27	4497	2335	2128	3769	31167
	28	2153	3779	3509	2434	29118
	29	3032	2826	2796	3280	25184
	30	2700	2183	2332	3730	24176
	31	4744	2700	5059	${\bf 2348}$	29871
choices	$\overline{25}$	15 197	14196	16509	11267	51711
	$\frac{26}{26}$	24236	21258	17956	14982	91708
	27	27412	15038	15995	19005	120714
	28	17473	23631	41320	12952	124386
	29	25394	20823	20373	17310	121999
	30	23611	16924	18829	21436	125925
	31	37079	$\mathbf{20815}$	36333	21725	150685
conflicts	$\overline{25}$	5916	5927	6933	4986	31 833
	$\frac{26}{26}$	9397	9302	7627	6551	40969
	27	10591	5608	5710	7832	80625
	28	5255	9671	8523	4241	77873
	29	7281	7353	6550	6029	71170
	30	6391	5065	5577	7012	71750
	31	11 411	6690	13001	3443	84 896
rules	$\frac{25}{25}$	77980	85216	85224	84688	67749
	26	81860	89396	89404	88 842	71213
	27	85 740	93576	93584	92 996	74677
	28	89 620	97 756	97764	97 150	78141
	29	93 500	101 936	101 944	101 304	81 605
	30	97 380	106 116	106 124	105 458	85 069
	31	101 260	110 296	110 304	109612	88 533
constraints	$\frac{25}{26}$	125 800	124948	124932	120596	113 198
	26 97	133 109	132321	132305	127561	119809
	27	140 418	139694	139678	134526	126 420
	28	147 727	147067	147 051	141 491	133 031
	29 20	155 036	154 440	154424	148456	139642
	30 21	162345 160.654	161 813 160 186	161797 160 170	155421	146253
	31	169654	169186	169170	162386	152864

Table 6: Statistics for constraint φ_1 and the 2 robots instance.

	λ	A	\mathfrak{M}_m	\mathfrak{M}_s	T	NC
translation time	$\overline{25}$	1 991	6280	6978	3390	301
	$\frac{26}{26}$	474	477	689	4123	477
	$\overline{27}$	670	937	632	3316	611
	$\frac{28}{28}$	633	634	637	3578	388
	$\frac{29}{29}$	574	712	476	3240	751
	30	628	501	490	3601	842
	31	623	767	738	4289	629
clingo time	$\overline{25}$	12069	11375	11 196	10687	49 097
	$\frac{26}{26}$	12487	15689	13500	13588	77250
	$\overline{27}$	16865	26711	20568	17957	193067
	$\frac{28}{28}$	38528	$\mathbf{28985}$	29708	38543	530237
	$\frac{29}{29}$	49117	52888	60487	49148	796953
	30	36833	62928	55439	36765	508369
	31	20253	28378	38456	23454	385140
choices	$\overline{25}$	59635	49477	117691	45287	173746
	$\frac{26}{26}$	64653	64926	62331	$\boldsymbol{59828}$	245978
	$\overline{27}$	91121	239786	84908	71137	417294
	$\frac{28}{28}$	311375	252341	$\boldsymbol{98109}$	237270	912562
	$\frac{29}{29}$	144001	350208	151183	132747	2561235
	30	145468	464029	156648	285323	3058806
	31	381453	130569	425412	264940	2508802
conflicts	$\overline{25}$	21663	19473	21694	18113	106 940
	$\frac{26}{26}$	21750	26160	24368	24112	154251
	$\overline{27}$	$\mathbf{28000}$	46206	34613	29302	284788
	$\frac{28}{28}$	55972	48958	41437	55795	670627
	$\frac{29}{29}$	64615	76098	70879	65578	956430
	30	55678	92900	67725	54496	753632
	31	35980	46615	58403	38162	576474
rules	$\overline{25}$	151147	172162	167464	166327	128422
	$\frac{26}{26}$	158522	180413	175517	174322	134873
	$\overline{27}$	165897	188664	183570	182317	141 324
	$\frac{28}{28}$	173272	196915	191623	190312	147775
	$\frac{29}{29}$	180647	205166	199676	198307	154226
	30	188022	213417	207729	206302	160677
	31	195397	221668	215782	214297	167128
constraints	$\frac{25}{25}$	236285	234560	234524	223456	206819
	$\frac{26}{26}$	249887	248306	248270	236284	218864
	$\frac{27}{27}$	263489	262052	262016	249112	230909
	$\frac{28}{28}$	277091	275798	275762	261940	242954
	$\frac{29}{29}$	290693	289544	289508	274768	254999
	30	304295	303290	303254	$\mathbf{287596}$	267044
	31	317897	317036	317000	300424	279089

Table 7: Statistics for constraint φ_1 and the 3 robots instance.

	λ	A A	\mathfrak{M}_m	\mathfrak{M}_s	T	NC
translation time	$\overline{25}$	2 1 8 2	33 091	4 966	2107	285
	$\frac{26}{26}$	529	522	670	3006	444
	27	548	904	624	2150	560
	28	592	620	633	2372	377
	29	504	719	478	2533	729
	30	653	488	476	3254	807
	31	650	714	711	3572	577
clingo time	$\overline{25}$	5 815	5712	6921	7081	9845
_	$\frac{26}{26}$	8 9 1 8	10307	12229	7465	13729
	27	13 902	9206	8105	11135	30361
	28	11543	11859	9095	6658	28158
	29	10057	7346	10258	7486	25309
	30	13708	10204	10993	16829	23784
	31	15338	13696	9805	12628	29339
choices	$\overline{25}$	33 023	39073	42068	33878	51711
	$\frac{26}{26}$	45972	50647	62204	39592	91708
	27	61491	55236	50548	53343	120714
	28	59980	65021	57297	$\mathbf{38631}$	124386
	29	57594	188241	67603	42736	121999
	30	71743	66340	72332	80171	125925
	31	80675	75532	285296	69654	150685
conflicts	$\overline{25}$	18 989	19514	18501	19431	31 833
	$\frac{26}{26}$	27 180	27906	33399	$\mathbf{20912}$	40969
	27	38262	26728	24532	30634	80625
	28	34453	33157	26112	18682	77873
	29	31597	18412	28473	20295	71170
	30	40 803	28115	30613	43978	71750
	31	44385	35627	$\mathbf{23957}$	35219	84896
rules	$\overline{25}$	73406	106969	111079	78734	67749
	$\frac{26}{26}$	77106	112126	116414	82663	71213
	27	80 806	117283	121749	86592	74677
	28	84506	122440	127084	90521	78141
	29	88 206	127597	132419	94450	81605
	30	91 906	132754	137754	98379	85069
	31	95 606	137911	143089	102308	88533
constraints	$\overline{25}$	118320	142056	146621	119776	113198
	$\frac{26}{26}$	125251	150471	155306	126717	119809
	27	132182	158886	163991	133658	126420
	28	139113	167301	172676	140599	133031
	29	146044	175716	181361	147540	139642
	30	152975	184131	190 046	154 481	146 253
	31	159906	192546	198 731	161422	152864

Table 8: Statistics for constraint φ_2 and the 2 robots instance.

	λ	A	\mathfrak{M}_m	\mathfrak{M}_s	T	NC
translation time	$\overline{25}$	1632	45303	4973	2718	317
	$\frac{26}{26}$	567	479	718	3389	450
	$\overline{27}$	557	889	635	2676	533
	$\frac{28}{28}$	599	652	558	2779	523
	$\frac{29}{29}$	564	718	490	3160	800
	30	680	495	455	3289	888
	31	683	762	769	3786	592
clingo time	$\overline{25}$	17910	14564	16993	14647	47 761
	$\frac{26}{26}$	33219	26979	36179	29358	75161
	$\overline{27}$	40397	42075	50820	35071	195261
	$\frac{28}{28}$	74244	59909	78488	69510	539328
	$\frac{29}{29}$	110278	104918	122672	91111	786940
	30	177537	197182	402643	186005	496808
	31	252945	117736	234057	172171	376699
choices	$\overline{25}$	79355	89839	82854	68478	173746
	$\frac{26}{26}$	126138	117782	137992	113770	245978
	$\overline{27}$	141902	167256	178598	131983	417294
	$\frac{28}{28}$	222615	215795	215028	199998	912562
	$\frac{29}{29}$	284038	300505	279271	251921	2561235
	$\frac{30}{30}$	388048	464021	1733075	401158	3058806
	31	539032	348336	1475025	430008	2508802
conflicts	$\overline{25}$	41 110	39086	37373	33142	106 940
	$\frac{26}{26}$	72849	58218	69422	61248	154251
	$\overline{27}$	81352	86506	95104	$\mathbf{71633}$	284788
	$\frac{28}{28}$	137837	117090	120923	117023	670627
	$\frac{29}{29}$	181467	180692	163538	151996	956430
	$\frac{30}{30}$	259733	294888	434690	258368	753632
	31	364780	203024	302537	260559	576474
rules	$\overline{25}$	137614	188131	201109	145489	128422
	$\frac{26}{26}$	144449	197159	210695	152663	134873
	$\overline{27}$	151284	206187	220281	159837	141324
	$\frac{28}{28}$	158119	215215	229867	167011	147775
	$\frac{29}{29}$	164954	224243	239453	174185	154226
	30	171789	233271	249039	181359	160677
	31	178624	242299	258625	188533	167128
constraints	$\frac{25}{25}$	215577	253048	263456	217522	206819
	$\frac{26}{26}$	$\boldsymbol{228144}$	267841	278888	230104	218864
	$\frac{27}{27}$	$\mathbf{240711}$	282634	294320	242686	230909
	$\frac{28}{28}$	253278	297427	309752	255268	242954
	$\frac{29}{29}$	265845	312220	325184	267850	254999
	30	278412	327013	340616	280432	267044
	31	290979	341806	356048	293014	279089

Table 9: Statistics for constraint φ_2 and the 3 robots instance.

	λ	A	\mathfrak{M}_m	\mathfrak{M}_s	T	NC
translation time	$\overline{25}$	2533	-	12682	3343	260
	$\frac{26}{26}$	517	-	926	3717	436
	$\overline{27}$	606	-	578	2781	599
	$\frac{28}{28}$	623	-	834	2864	381
	$\frac{29}{29}$	547	-	739	3429	761
	30	654	-	754	3276	822
	31	652	-	-	3613	630
clingo time	$\overline{25}$	12253	-	229981	9291	9904
	$\frac{26}{26}$	25188	-	359347	13359	14406
	$\frac{27}{27}$	41 912	-	575544	12090	30541
	$\frac{28}{28}$	42 680	-	898255	16686	28792
	$\frac{29}{29}$	46213	-	837573	18315	24138
	30	36066	-	706322	17020	23975
	31	37229	-	-	36629	29704
choices	$\overline{25}$	54885	-	15989429	44122	51711
	$\frac{26}{26}$	96641	-	26420540	57103	91708
	$\overline{27}$	140631	-	53728668	53232	120714
	$\frac{28}{28}$	140053	-	75682776	70231	124386
	$\frac{29}{29}$	148264	-	70859664	$\mathbf{78123}$	121999
	30	130536	-	29387312	71563	125925
	31	133751	-	-	131548	150685
conflicts	$\overline{25}$	38 229	-	42422	$\mathbf{28841}$	31833
	$\frac{26}{26}$	70619	-	54901	38380	40969
	$\overline{27}$	106770	-	91584	35137	80625
	$\frac{28}{28}$	105411	-	123025	47733	77873
	$\frac{29}{29}$	110 880	-	120513	52747	71170
	30	95068	-	106837	46265	71750
	31	96 986	-	-	$\boldsymbol{93448}$	84896
rules	$\overline{25}$	82732	-	3970094	89873	67749
	$\frac{26}{26}$	86 824	-	4151638	94270	71213
	$\overline{27}$	90 916	-	4333182	98667	74677
	$\frac{28}{28}$	95008	-	4514726	103064	78141
	$\frac{29}{29}$	99 100	-	4696270	107461	81605
	30	103192	-	4877814	111858	85069
	31	107284	-	-	116255	88533
constraints	$\frac{25}{25}$	130 874	-	2856055	126120	113198
	$\frac{26}{26}$	138567	-	3057106	133359	119809
	$\frac{27}{27}$	146 260	-	3258157	140598	126420
	$\frac{28}{28}$	153953	-	3459208	147837	133031
	$\frac{29}{29}$	161 646	-	3660259	155076	139642
	30	169339	-	3861310	162315	146253
	31	177032	-	-	169554	152864

Table 10: Statistics for constraint φ_3 and the 2 robots instance.

	λ	A	\mathfrak{M}_m	\mathfrak{M}_s	T	NC
translation time	$\overline{25}$	3112	-	11 001	3278	271
	$\frac{26}{26}$	481	_	864	3895	441
	$\overline{27}$	621	-	851	3314	546
	$\frac{28}{28}$	627	-	760	3375	449
	$\frac{29}{29}$	531	-	708	3855	777
	30	679	-	-	3351	815
	$\frac{31}{31}$	663	-	-	4519	555
clingo time	$\overline{25}$	23 083	-	407903	14376	49 111
	$\frac{26}{26}$	29884	-	364093	21753	74915
	$\frac{27}{27}$	36847	-	472354	30569	195389
	$\frac{28}{28}$	60786	-	476299	45751	526867
	$\frac{29}{29}$	107503	-	1105621	78207	796914
	30	151375	-	-	108197	500901
	$\overline{31}$	248384	-	-	163082	378597
choices	$\overline{25}$	98424	-	36202304	60 086	173746
	$\frac{26}{26}$	110269	-	26575984	86056	245978
	$\overline{27}$	111872	-	32814318	103601	417294
	$\frac{28}{28}$	170755	-	297764	142450	912562
	$\frac{29}{29}$	259262	-	57960092	200553	2561235
	$\frac{30}{30}$	310797	-	-	262182	3058806
	$\frac{31}{31}$	460825	-	-	350260	2508802
conflicts	$\overline{25}$	63019	-	97082	36166	106 940
	$\frac{26}{26}$	72644	-	81166	53689	154251
	$\frac{27}{27}$	75839	-	129245	66361	284788
	$\frac{28}{28}$	116876	-	136306	93099	670627
	$\frac{29}{29}$	184608	-	249421	137604	956430
	$\frac{30}{30}$	230970	-	-	185500	753632
	$\frac{31}{31}$	347612	-	-	254287	576474
rules	$\frac{25}{25}$	151581	-	3083856	162198	128422
	$\frac{26}{26}$	159003	-	3225088	170074	134873
	$\frac{27}{27}$	166425	-	3366320	177950	141324
	$\frac{28}{28}$	173847	-	3507552	185826	147775
	$\frac{29}{29}$	181269	-	3648784	193702	154226
	30	188691	-	-	201578	160677
	$\frac{31}{31}$	196113	-	-	209454	167128
constraints	$\frac{25}{25}$	235091	-	2435143	$\boldsymbol{227044}$	206 819
	$\frac{26}{26}$	248 801	-	2594044	240073	218 864
	27	262 511	-	2752945	253102	230 909
	28	276 221	-	2911846	266131	242 954
	29	289 931	-	3070747	279160	254 999
	30	303 641	-	-	292 189	267 044
	31	317351	-	-	305218	279089

Table 11: Statistics for constraint φ_3 and the 3 robots instance.