Theory for Identification and Inference with Synthetic Controls: A Proximal Causal Inference Framework

Xu Shi^{1*}, Kendrick Qijun Li^{1*}, Wang Miao², Mengtong Hu¹, and Eric Tchetgen Tchetgen³

and Enc Tchetgen Tchetgen

¹Department of Biostatistics, University of Michigan

³ Statistics Department, The Wharton School, University of Pennsylvania

* indicates co-first author

Abstract

Synthetic control (SC) methods are commonly used to estimate the treatment effect on a single treated unit in panel data settings. An SC is a weighted average of control units built to match the treated unit, with weights typically estimated by regressing (summaries of) pre-treatment outcomes and measured covariates of the treated unit to those of the control units. However, it has been established that in the absence of a good fit, such regression estimator will generally perform poorly. In this paper, we introduce a proximal causal inference framework to formalize identification and inference for both the SC and ultimately the treatment effect on the treated, based on the observation that control units not contributing to the construction of an SC can be repurposed as proxies of latent confounders. We view the difference in the post-treatment outcomes between the treated unit and the SC as a time series, which opens the door to various time series methods for treatment effect estimation. The proposed framework can accommodate nonlinear models, which allows for binary and count outcomes that are understudied in the SC literature. We illustrate with simulation studies and an application to evaluation of the 1990 German Reunification.

Keywords: panel data; proximal causal inference; synthetic control; time series

Contents

1	Introduction	3
2	Review of classical synthetic control methods	6
3	A proximal causal inference approach to SC	12
	3.1 Identification and estimation of synthetic control weights	12
	3.2 Estimation and inference of the causal effect on the treated	16
	3.3 Nonparametric identification and estimation	21
4	Simulation	24
5	Application: the 1990 German reunification	29
6	Discussion	31

1 Introduction

Synthetic control (SC) methods are commonly used to estimate the impact of an intervention when one has observed time series data on a single treated unit and multiple untreated units in both pre- and post- treatment periods (Abadie & Gardeazabal 2003, Abadie et al. 2010). The treated unit is matched to a weighted average of control units, referred to as an "SC", such that the SC's post-treatment outcome predicts the treated unit's unobserved potential outcome under no treatment.

In practice, this is often operationalized by regressing (summaries of) the pre-treatment outcome and covariates of the treated unit on those of the control units using ordinary or weighted least squares (OLS/WLS) under the constraints that the coefficients are nonnegative and sum to one, and taking the estimated regression coefficients as SC weights. The treatment effect on the treated unit is then estimated as the difference of posttreatment outcomes between the treated unit and its SC.

The SC method has become increasingly popular in recent years with a surge of new methods including methods for multiple treated units (Abadie & L'Hour 2021, Ben-Michael et al. 2021<u>a</u>), matrix completion and matrix estimation (Athey et al. 2021, Bai & Ng 2021, Amjad et al. 2018), penalization (Doudchenko & Imbens 2016, Ben-Michael et al. 2021<u>b</u>), and statistical inference (Li 2020, Chernozhukov et al. 2021, Cattaneo et al. 2021).

The original SC method of Abadie et al. (2010) was shown to have good theoretical properties assuming a perfect match can be obtained in the observed data, i.e., there exists a set of weights such that the weighted average of the pre-treatment outcomes and covariates among control units is equal to that of the treated unit. In practice, Abadie et al. (2010) suggested empirically checking if the characteristics of the SC and the treated unit are sufficiently matched in the pre-treatment period and recommended not to use an SC if the fit is poor. In the scenario where there is not a good match to the treated unit,

an alternative framework widely studied in the SC literature is to assume a perfect match of the underlying unobserved factor loadings rather than the observed data (Ferman & Pinto 2019, Amjad et al. 2018, Powell 2018, Ferman 2021). In this setting, Ferman & Pinto (2019) showed that the OLS estimates of the SC weights can be inconsistent. Intuitively, the pretreatment outcome trajectories of control units are proxies of time-varying latent factors but are measured with error. When such proxies of the latent factors are used as independent variables in OLS/WLS, estimated regression coefficients will generally be inconsistent due to the well-known errors-in-variables regression problem (Carroll et al. 2006). To address this problem, Ferman & Pinto (2019) proposed to use lagged control unit outcomes as instrumental variables to construct unbiased estimating equations. Amjad et al. (2018) proposed to de-noise the data via singular value thresholding. However, both required that idiosyncratic error terms are independent across units and time.

In this paper, focusing on the setting where there is a good match of the factor loadings but the pre-treatment fit might be poor, we take a completely different view: we argue that the outcomes of control units are essentially proxies of the latent factors. Rather than directly regressing the outcome on all such proxies, one can split the set of proxies into two, thus leveraging one set of proxies to assist the construction of a SC defined in terms of the other set of proxies. In fact, generally not all control units contribute to the construction of an SC in practice. The outcomes of control units not included in the SC can be repurposed to construct identifying moment equations of SC weights. Besides outcomes of control units, measured covariates contemporaneous with outcomes of the treated and control units can also serve as candidate proxies. As we show in this paper, leveraging such proxies of latent factors can yield identification of SC weights under certain conditions, which is motivated by recent work on proximal causal inference (Miao, Geng & Tchetgen Tchetgen 2018, Tchetgen Tchetgen et al. 2020). Under certain identifiable conditions, our methods produce consistent estimators of SC weights and the treatment effect allowing for serial correlation of error terms, as well as both stationary and non-stationary latent factors (Hsiao et al. 2012, Ferman & Pinto 2019). We also establish nonparametric identification which relaxes the linear factor model assumption. Moreover, we propose to view the difference in the post-treatment outcomes between the treated unit and the SC as a time series where the treatment effect on the treated unit is captured by a deterministic time trend. This observation opens the door to a rich and extensive literature on time series analysis for estimation of the treatment effect.

Our paper is organized as follows. We review classical SC methods and discuss the potential failure of existing SC methods under imperfect pre-treatment fit of OLS/WLS estimation, even if a perfect match of latent factor loadings can reasonably be assumed, in Section 2. We then propose a proximal causal inference method for consistent estimation and formal statistical inference in Section 3. Specifically, we first focus on estimation of the SC weights in Section 3.1. Then we propose time series analysis of the time-varying treatment effects on the treated unit, as well as joint estimation and inference for both SC weights and deterministic trends describing the treatment effect trajectory on the treated unit in Section 3.2. We then show that the fixed effects model and the corresponding identification conditions are a special case of a more general identification framework in Section 3.3. In fact, we establish nonparametric identification of the treatment effect on the treated which accommodates nonlinear models and different types of outcomes such as binary or count outcomes. We illustrate our proposed methods with simulation studies in Section 4 and an application to evaluation of the 1990 German reunification in Section 5.

Throughout, notions of consistency and valid statistical inference about causal effects are studied under an asymptotic regime with diverging time points, but a fixed number of units. We close with a brief discussion in Section 6. Various extensions of interest are further considered in the Supplementary Material, including a conformal prediction approach grounded in our proximal inference framework in Section A, which may be used to retrospectively infer treatment effects for the treated unit in settings where the post-treatment period is of short to moderate length; and a proximal approach for uniquely identifying and inferring causal effects non-parametrically using proxies in Section E, without necessarily assuming a unique SC.

2 Review of classical synthetic control methods

Suppose N + 1 units indexed by i = 0, ..., N are observed over T time periods indexed by t = 1, ..., T. Consider a binary treatment that impacts unit i = 0 after a certain time point. Let T_0 and $T_1 = T - T_0$ denote the number of pre- and post-treatment periods, respectively. Units i = 1, ..., N are untreated control units. We focus on the scenario where N is fixed and T_0 and T_1 are both large and of roughly the same magnitude. In Section A of the Supplementary Material, we consider inference for causal effects where there are only a few post-treatment periods. Let Y_t and W_{it} denote the observed outcome of the treated unit and the *i*-th control unit, respectively, at time period *t*. Likewise, let $(Y_t(1), Y_t(0))$ and $(W_{it}(1), W_{it}(0))$ denote the pair of potential outcomes of the treated and *i*-th control units one would have observed if, possibly contrary to fact, treatment had or had not been assigned to the treated unit at time period *t*. We are interested in the average treatment effect on the treated unit (ATT) at time t post-treatment, i.e.,

$$\tau_t = E[Y_t(1) - Y_t(0)]$$

for any $t \ge T_0$. We assume that the observed outcome is a realization of the potential outcome under the assigned treatment value:

Assumption 1 (Consistency). For any unit i, $Y_t = Y_t(0)$ and $W_{it} = W_{it}(0)$ for $t \le T_0$ and $Y_t = Y_t(1)$ and $W_{it} = W_{it}(1)$ for $t > T_0$.

A common SC model in the literature assumes that the outcomes of the treated and control units follow the data generating mechanism (Bai 2009) below:

Assumption 2 (Interactive fixed effects model). For any unit i and time t,

$$Y_{t} = \begin{cases} \beta_{t} + \mu_{0}^{\mathsf{T}} \lambda_{t} + \varepsilon_{0t} & \text{if } t > T_{0} \\ \mu_{0}^{\mathsf{T}} \lambda_{t} + \varepsilon_{0t} & \text{if } t \leq T_{0} \end{cases}$$

$$W_{it} = \mu_{i}^{\mathsf{T}} \lambda_{t} + \varepsilon_{it}, \qquad (1)$$

where β_t is the time-varying coefficient of treatment (assumed to be fixed) at each $t; \lambda_t \in \mathbb{R}^r$ is an $r \times 1$ vector of unmeasured common factors (assumed to be random but with no distributional restrictions imposed for identification, and thus can be either stationary or non-stationary); $\mu_i \in \mathbb{R}^r$, i = 0, ..., N is an $r \times 1$ vector of unit-specific factor loadings (assumed to be fixed); and ε_{it} , i = 0, ..., N is the error term with

$$E[\varepsilon_{it} \mid \lambda_t] = E[\varepsilon_{it}] = 0 \text{ for all } i \text{ and } t.$$
(2)

Note that the treatment status of the treated unit at each time period is not exogenous

but rather depends on $\mu_i^{\mathsf{T}}\lambda_t$, i = 0, ..., N. The interactive effect $\mu_i^{\mathsf{T}}\lambda_t$ can be viewed as the main source of unmeasured confounding because it is associated with the treatment status and is also predictive of the outcome. Therefore, we also refer to λ_t as the unmeasured confounder. Figure 1 presents a graphical illustration of our model assumptions.

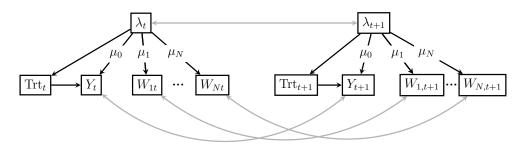


Figure 1: A graphical illustration of the relationships among the treatment status at each time point (Trt_t) , the observed outcomes of the treated unit Y_t and the control units $W_{it}, i \neq 0$, and the unobserved common factor λ_t at each time point t. Measured covariates are suppressed for simplicity.

Remark 1. Our proposed method can also accommodate additive fixed effects (a special case of $\mu_i^{\mathsf{T}}\lambda_t$) with $Y_t(0) = \mu_0^{\mathsf{T}}\lambda_t + \delta_t + \zeta_0 + \varepsilon_{0t}$ and $W_{it} = \mu_i^{\mathsf{T}}\lambda_t + \delta_t + \zeta_i + \varepsilon_{it}$, i = 1, ..., N, as considered in Ferman & Pinto (2021), where factor loadings of the unknown common factors δ_t remains constant across units and the unknown intercepts ζ_i are unit-specific.

Under Assumptions 1 and 2, we have

$$Y_t = \begin{cases} Y_t(0) = \mu_0^{\mathsf{T}} \lambda_t + \varepsilon_{0t} & \text{when } t \le T_0, \\ \end{cases}$$
(3)

$$= \int_{T_t} V_t(1) = Y_t(0) + \beta_t \quad \text{when } T_0 < t < T,$$
(4)

$$W_{it} = W_{it}(1) = W_{it}(0) = \mu_i^{\mathsf{T}} \lambda_t + \varepsilon_{it}, \text{ for any } i, t.$$
(5)

By Eq. (4) and the assumption that β_t is a deterministic function of time (i.e., non-random), we have, in the classical SC setting,

$$\beta_t = Y_t(1) - Y_t(0) = \tau_t.$$

Eq. (5) implies no interference, i.e., the treatment assigned to the treated unit does not impact the outcomes of the control units. In the post-treatment period, $Y_t(1) = Y_t$ is always observed while $Y_t(0)$ is unobserved. Our goal is to find an SC such that the post-treatment outcome of the SC can predict the unobserved $Y_t(0)$ of the treated unit.

A key assumption of the proposed SC methods is that the unmeasured confounding effect on the treated unit can be matched by a weighted average of the unmeasured confounding effect on a set of the control units, referred to as the "donor pool". Let \mathcal{D} index the control units selected into the "donor pool", and let $|\mathcal{D}|$ denote the number of control units in the donor pool. For a sequence of unit-specific values $a_i \in \mathcal{R}, i = 1, ..., N$, let $a_{i,i\in\mathcal{D}}$ denote the $|\mathcal{D}| \times 1$ vector of a_i 's for $i \in \mathcal{D}$, i.e., units in the donor pool; if $a_i \in \mathcal{R}^d$ is a *d*-dimensional vector, then $a_{i,i\in\mathcal{D}}$ is a $d \times |\mathcal{D}|$ matrix. Similarly, let $W_{it,i\in\mathcal{D}}$ denote the $|\mathcal{D}| \times 1$ vector of W_{it} 's for $i \in \mathcal{D}$. The assumption below is key to identification of an SC, an extension of which to nonlinear setting is provided in Section 3.3.

Assumption 3 (Existence of synthetic control). There exist a set of weights $\alpha_{i,i\in\mathcal{D}}$ with $\alpha_i \in \mathcal{R}$ such that

$$\mu_0 = \sum_{i \in \mathcal{D}} \alpha_i \mu_i. \tag{6}$$

As we formalize below in Theorem 1, the mean potential outcome of the treated unit under no treatment in the post-treatment period is $E[Y_t(0)] = E[\sum_{i \in D} \alpha_i W_{it}]$, proved in Section B of the Supplementary Material.

Theorem 1. Under Assumptions 1-3, we have $E[Y_t(0)] = E[\sum_{i \in D} \alpha_i W_{it}]$ for any t, and the ATT at time t for any $t \ge T_0$ is

$$\tau_t = E[Y_t - \sum_{i \in \mathcal{D}} \alpha_i W_{it}]. \tag{7}$$

Remark 2. Abadie et al. (2010) assume that the weights are non-negative and sum to one, such that the SC lies in the convex hull of the donors' characteristics. The sum-to-one condition is implied by Assumption 3 when there exist unknown common factors δ_t with constant factor loadings as discussed in Remark 1. The non-negative condition is primarily useful for interpretation sake. Because $\alpha_{i,i\in\mathcal{D}}$ is estimated by regression, when the number of parameters, $|\mathcal{D}|$, is larger than the sample size, the convex hull assumption can bypass the need for regularization. Relaxations of the convex hull restriction are discussed in Doudchenko & Imbens (2016). It is important to note that while $\alpha_{i,i\in\mathcal{D}}$ satisfying Assumption 3 may not be unique, i.e., there may not be a unique SC, all SCs satisfying Assumption 3 lead to the same $E[Y_t(0)]$ using our proposed method, for any t as stated in Theorem 1. As such, the ATT at time t is identified as long as one can identify at least one set of SC weights $\alpha_{i,i\in\mathcal{D}}$ satisfying Assumption 3. Our proposed method does not preclude the possibility to further require SCs to fall within the convex hull of donor characteristics, which as argued by Abadie et al. (2010) can provide an appealing interpretation.

Under Assumptions 2 and 3 we have that in the pre-treatment period,

$$Y_t = \sum_{i \in \mathcal{D}} \alpha_i W_{it} + \left(\varepsilon_{0t} - \sum_{i \in \mathcal{D}} \alpha_i \varepsilon_{it}\right), \text{ for any } t \le T_0.$$
(8)

Thus a natural approach to estimate $\alpha_{i,i\in\mathcal{D}}$ is regression using pre-treatment data, viewing the observed outcomes $W_{it} = \mu_i^{\mathsf{T}} \lambda_t + \varepsilon_t$ as proxies of the unobserved latent factors λ_t with measurement error ε_t . The following constrained OLS is widely used to construct and SC

$$\widehat{\alpha}_{i,i\in\mathcal{D}} = \operatorname*{arg\,min}_{\alpha_1 \ge 0, \sum_{i\in\mathcal{D}}\alpha_i = 1} \frac{1}{T_0} \sum_{t=1}^{T_0} \left(Y_t - \sum_{i\in\mathcal{D}} \alpha_i W_{it} \right)^2.$$
(9)

However, the (constrained) OLS weights are generally inconsistent even when $T_0 \to \infty$,

and thus treatment effect estimates will generally be biased (Ferman & Pinto 2021). This is because in Eq. (8), the residual $\varepsilon_{0t} - \sum_{i \in \mathcal{D}} \alpha_i \varepsilon_{it}$ is correlated with the regressor $W_{it,i\in\mathcal{D}}$, therefore the coefficients $\widehat{\alpha}_{i,i\in\mathcal{D}}$ obtained from (constrained) OLS is inconsistent unless ε_{it} is zero, i.e., a noiseless setting. The inconsistency of $\widehat{\alpha}_{i,i\in\mathcal{D}}$ in the large T_0 setting has been pointed out by Ferman & Pinto (2019) and Powell (2018). They showed that $\widehat{\alpha}_{i,i\in\mathcal{D}}$ converges to a set of weights that not only attempt to match the latent factors as in Assumption 3, but also strain to minimize the noise in the synthetic outcome.

It is important to note that this result does not necessarily conflict with that of Abadie et al. (2010), because rather than assuming perfect match of μ_i , they require a good match of (summaries of) the observed outcomes and covariates with the chosen control units such that the right-hand side of Eq. (9) is approximately zero. Under certain regularity conditions they established that the bias of the estimated treatment effect is bounded by a function that goes to zero as T_0 goes to infinity, or as the maximal variance of ε_{it} goes to zero. This provides theoretical guarantees a user might expect in a setting where a good fit can be obtained in the pre-treatment period. As suggested by Abadie et al. (2010), one can empirically verify whether there is a good match to the treated unit that can serve as an SC, and one should not use an OLS-based SC if the pre-treatment characteristics of the treated unit and the SC are not adequately matched. Our approach introduced below complements traditional SC methods by focusing on the match of underlying population parameters rather than match of the observed characteristics, and as such accommodates an imperfect SC pre-treatment match. We view this contribution as expanding the scope of applications of SC methods.

3 A proximal causal inference approach to SC

In this section, we introduce a proximal causal inference framework for SC. Our proposal mitigates the inconsistency in the estimation of SC weights and ATT by leveraging supplemental proxies that are not included in the construction of an SC for identification of the SC. We also demonstrate that $E[Y_t(0)]$ may be recovered by a general function of the donors' outcomes and measured covariates which goes beyond linear combination of the control units and extends the linear interactive fixed effects model. For ease of exposition, we introduce our framework ignoring measured covariates unless stated explicitly. Technical details of our approach to incorporate measured covariates is relegated to Section C of the Supplementary Material.

3.1 Identification and estimation of synthetic control weights

Theorem 1 illustrates the pivotal role the SC weights play in identification of treatment effects. As discussed in Section 2, in the presence of latent variables λ_t , direct regression adjustment of $W_{it,i\in\mathcal{D}}$, which are valid proxies of latent variables, will generally fail to be consistent due to measurement errors ε_{it} . However, as we establish below, consistent estimation is possible if one has access to supplemental proxies which, although not used directly to form an SC, may be used to identify SC weights. Specifically, suppose that additional proxies of λ_t are available, which are a priori known to be associated with the treated and donor units in the pre-treatment period only through λ_t . Formally,

Assumption 4 (Existence of proxy). We have observed Z_t such that $Z_t \perp \{Y_t, W_{it,i \in \mathcal{D}}\} \mid \lambda_t$ for any $t \leq T_0$.

We argue that such proxy variables are often available in SC settings. Assuming independence of the error terms between the donors and the rest of the control units, i.e.

 $\{\varepsilon_{0t}, \varepsilon_{i,i\in\mathcal{D}}\} \perp \varepsilon_{j,j\in[N]\setminus\mathcal{D}}$, then as mentioned in Section 1, a reasonable candidate for proxy variables is the outcome of units excluded from the donor pool, i.e., $Z_t = W_{jt,j \in [N] \setminus \mathcal{D}}$, where $[N] = \{1, \ldots, N\}$. In practice, Assumption 3 may require only a subset of control units that provide a good match to the treated unit, i.e., not all control units are used to construct the SC. In fact, it is customary to restrict \mathcal{D} to units with similar pre-treatment outcome trajectories and covariates. Methods for selection of donors have been discussed in Doudchenko & Imbens (2016), Chernozhukov et al. (2021), and Li & Bell (2017). In addition, a control unit is often excluded from \mathcal{D} if it might experience a spillover effect from the treatment on the treated unit or an intervention that conflicts with the control condition under consideration, both of which violate the no-interference assumption in Eq. (5), but do not invalidate such units as valid proxy Z_t . For instance, in the influential tobacco control program studied by Abadie et al. (2010), 38 out of 50 states were considered but 11 states introducing similar interventions were excluded from the donor pool, and only 5 states ended up forming an SC. Such data may be repurposed towards identification and thus continue to play an important role as valid proxy variables. Other candidate proxy variables are measured covariates of units in the donor pool that are contemporaneous with $\{Y_t, W_{it,i\in\mathcal{D}}\}$, because they do not have a causal impact on the outcomes but are associated with λ_t and X_t .

We now introduce our proposed identification and estimation strategy leveraging proxy variable(s) Z_t . Under Assumptions 2-3 we have, in the pre-treatment period,

$$E[Y_t \mid \lambda_t] = E[\sum_{i \in \mathcal{D}} \alpha_i W_{it} \mid \lambda_t], \quad \forall t \le T_0.$$
(10)

By Assumption 4 we have

$$E[Y_t \mid \lambda_t, Z_t] = E[\sum_{i \in \mathcal{D}} \alpha_i W_{it} \mid \lambda_t, Z_t], \quad \forall t \le T_0.$$
(11)

Marginalizing over λ_t on each side of (11) with respect to $f(\lambda_t \mid Z_t)$ gives

$$E[Y_t \mid Z_t] = E[\sum_{i \in \mathcal{D}} \alpha_i W_{it} \mid Z_t], \quad \forall t \le T_0.$$
(12)

Eq. (12) indicates that $\alpha_{i,i\in\mathcal{D}}$ can in fact be identified upon re-framing the approach in terms of proxies. We now formalize the above results for SC weights.

Theorem 2 (Moment condition for $\alpha_{i,i\in\mathcal{D}}$). Under Assumptions 1-4, the SC weights $\alpha_{i,i\in\mathcal{D}}$ satisfies the moment condition $E[Y_t - \sum_{i\in\mathcal{D}} \alpha_i W_{it} \mid Z_t] = 0$ for any $t \leq T_0$.

Theorems 1 and 2 establish a connection between SC methods and the recently proposed proximal causal inference (PI) framework (Miao, Geng & Tchetgen Tchetgen 2018, Miao, Shi & Tchetgen Tchetgen 2018, Tchetgen Tchetgen et al. 2020, Cui et al. 2020). Acknowledging that measured covariates are often imperfect proxies of the underlying unobserved confounding factor in practice, the PI framework leverages such proxies to to identify causal effects without necessarily invoking a no unmeasured confounding assumption. The proposed formulation of the SC framework can be viewed as a special case of the more general proximal causal inference framework with W_{it} and Z_t serving as proxies of the latent factors λ_t .

Based on the above identification results, we propose to estimate $\alpha_{i,i\in\mathcal{D}}$ using pretreatment data with the following estimating function

$$U_t(\alpha_{i,i\in\mathcal{D}}) = g(Z_t) \left(Y_t - \sum_{i\in\mathcal{D}} \alpha_i W_{it} \right), \ t = 1, \dots, T_0,$$
(13)

where $g(\cdot)$ is a d-dimensional $(d \ge |\mathcal{D}|)$ vector of user-specified functions. We show that

$$E[U_t(\alpha_{i,i\in\mathcal{D}})] = 0 \tag{14}$$

for any $t \leq T_0$ in Section D of the Supplementary Material. The above moment equation motivates using generalized method of moments (GMM) with $U_t(\alpha_{i,i\in\mathcal{D}})$ as the identifying moment restrictions (Hansen 1982). The GMM solves

$$\widehat{\alpha}_{i,i\in\mathcal{D}} = \operatorname*{arg\,min}_{\alpha_{i,i\in\mathcal{D}}} m(\alpha_{i,i\in\mathcal{D}})^{\mathsf{T}} \Omega m(\alpha_{i,i\in\mathcal{D}})$$

where $m(\alpha_{i,i\in\mathcal{D}}) = 1/T_0 \sum_{t=1}^{T_0} U_t(\alpha_{i,i\in\mathcal{D}})$ is the pre-treatment sample moments evaluated at $\alpha_{i,i\in\mathcal{D}}$ and Ω is a $d \times d$ user-specified symmetric and positive-definite weight matrix.

Remark 3. A sufficient condition for a unique solution to Eq. (14) is that the $d \times |\mathcal{D}|$ matrix $E[g(Z_t)W_{it,i\in\mathcal{D}}]$ is full row rank for any $t \leq T_0$. As the existence of multiple solutions may complicate inference, hereafter we assume the full-rank condition which guarantees unique identification of $\alpha_{i,i\in\mathcal{D}}$. We refer the readers to Shi, Miao, Nelson & Tchetgen Tchetgen (2020) when multiple sets of SC weights may exist in the categorical data setting. More generally, one may define additional criteria for an "optimal" set of synthetic control weights. A recent manuscript by a subset of the authors, formally studying such a strategy in a proximal causal inference setting is adapted to SC setting in Section E of the Supplementary Material.

Example 1. As discussed above, when available, the outcome of supplemental control unit(s) not in the donor pool, $W_{jt,j\in[N]\setminus\mathcal{D}}$ may be used as proxy variables, assuming conditionally independent errors $\{\varepsilon_{0t}, \varepsilon_{i,i\in\mathcal{D}}\} \perp \varepsilon_{j,j\in[N]\setminus\mathcal{D}} \mid \lambda_t$ for all t. Then our proposed method

entails estimating $\alpha_{i,i\in\mathcal{D}}$ based on the following estimating function

$$U_{PI,t}(\alpha_{i,i\in\mathcal{D}}) = g\left(W_{jt,j\in[N]\setminus\mathcal{D}}\right)\left(Y_t - \sum_{i\in\mathcal{D}}\alpha_i W_{it}\right), \ t = 1,\ldots,T_0.$$

Importantly, the residual, $Y_t - \sum_{i \in D} \alpha_i W_{it} = \varepsilon_{0t} - \sum_{i \in D} \alpha_i \varepsilon_{it}$, is independent of $W_{jt,j\in[N]\setminus D}$ given λ_t in the pre-treatment period, hence one can show that $U_{PI,t}(\alpha_{i,i\in D})$ is an unbiased estimating function with mean zero. In contrast, the moment function used in the classical OLS-based SC method is the standard normal equation

$$U_{OLS,t}(\alpha_{i,i\in\mathcal{D}}) = W_{it,i\in\mathcal{D}}\left(Y_t - \sum_{i\in\mathcal{D}}\alpha_i W_{it}\right), \ t = 1,\dots,T_0,$$

which does not have mean zero and therefore fails to be unbiased because $W_{it,i\in\mathcal{D}}$ is correlated with the residual.

3.2 Estimation and inference of the causal effect on the treated

At each time point t, only a single realization of $(Y_t, W_{it,i\in\mathcal{D}})$ is available, which is clearly insufficient to consistently estimate τ_t via Theorem 1 and perform inference. Therefore, we propose to estimate treatment effects using parametric models under the setting where both numbers of pre- and post-treatment periods are large and diverge at the same rate, i.e. $T_0, T_1 \to \infty$ and $T_0/T_1 \to \rho \in (0, \infty)$ as $T \to \infty$, where ρ is a fixed constant. In such a setting, it is possible to pool information across time via some form of smoothing to infer a deterministic trend, e.g., a parametric model encoding smooth dependence on t. For example, when appropriate, one may assume that $\tau_t = \tau(t/T; \gamma)$ is a function of time indexed by a finite-dimensional parameter $\gamma \in \mathcal{R}^k$, such as $\tau_t = \gamma_0 + \gamma_1 t/T$.

More generally, τ_t can be estimated quite flexibly using standard time series analysis.

To see this, we define the following post-treatment contrast for $t \leq T_0$

$$e_t = Y_t - \sum_{i \in \mathcal{D}} \alpha_i W_{it} = \tau_t + r_t,$$

which may be viewed as a standard time series where τ_t captures deterministic trends over time, including potential secular and seasonal patterns, and $r_t = \varepsilon_{0t} - \sum_{i \in \mathcal{D}} \alpha_i \varepsilon_{it}$ is a mean zero residual process. For estimation and inference, we will assume that the residual process $\{r_t\}_{t=T_0+1}^T$ is stationary and weakly dependent across time periods. Formally,

Assumption 5. The process r_t is stationary (i.e., identically distributed across time periods) and weakly dependent process (i.e., asymptotically uncorrelated with $corr(r_t, r_{t+h}) \xrightarrow{h \to \infty} 0$).

Remark 4. A sufficient condition for Assumption 5 is that ϵ_t and ϵ_{it} for each unit i are all stationary and weakly dependent processes. Previous literature such as the laggedoutcome method of Ferman & Pinto (2019) assumed that the error terms r_t are independent both across units and over time to ensure identification and consistent estimation. Abadie et al. (2010) indicate that though their finite sample bound on the bias predicated on good fit relies on independent errors, their bias bounds result could in principle be extended to cases with time-dependent errors, ϵ_{it} . For example, as mentioned by a reviewer, under an MA(1) model for ϵ_{it} , it would presumably be enough to exclude the outcome of the last period before the intervention from the variables fitted by the SC. Our analysis using proximal causal inference allows for dependence of errors across donor units and over time. In particular, we allow ϵ_{it} to be serially correlated over time, e.g. MA(1) and AR(1) time series. Therefore, our weakly dependent assumption replaces the assumption of independent and identically distributed errors while ensuring that ergodic laws of large numbers and central limit theorems apply.

Given a consistent estimator $\hat{\alpha}_{i,i\in\mathcal{D}}$ based on pre-treatment data using the methods described in Section 3.1, one can estimate e_t with $\hat{e}_t = Y_t - \sum_{i \in \mathcal{D}} \hat{\alpha}_i W_{it}$ in the posttreatment period, which can in turn be analyzed as time series data. For example, one may first inspect the estimated time series \hat{e}_t to determine an appropriate functional form for $\tau(t/T; \gamma)$, which may then be used to estimate γ by standard regression techniques. Alternatively, one may estimate τ_t by standard time series smoothing techniques such as moving averages. When both secular and seasonal pattern exist, one may estimate both components, say using an autoregressive-moving-average (ARMA) model or possible generalizations of the latter with the goal of producing stationary residuals, a process sometimes referred to as pre-whitening a time series. Nonparametric regression methods such as series estimation (e.g. smoothing splines, polynomials, wavelets) for estimation of τ_t have also been proposed in Dong & Linton (2018). As there exist a rich and extensive literature on such standard time series modeling techniques, we do not further discuss them here, and instead refer the readers to the monograph Hamilton (1994) for more detailed exposition of such techniques. Effect estimation by viewing e_t as a time series has also been considered by Abadie & Gardeazabal (2003), in which a smooth treatment effect curve was fit using moving averages of e_t to inspect the economic costs of terrorist activities for the Basque Country.

To illustrate, we focus on the special case of $\tau_t = \tau$, i.e., the causal effect is constant over time, which we refer to as the constant average treatment effect on the treated (CATT). If the causal effect is not constant, CATT estimates the (weighted) average treated effect on the treated over the post-treatment period. Based on Theorem 1, we propose to estimate τ using all post-treatment data with

$$\widehat{\tau} = \frac{1}{\sum_{t=T_0+1}^{T} v_t} \sum_{t=T_0+1}^{T} v_t \left(Y_t - \sum_{i \in \mathcal{D}} \widehat{\alpha}_i W_{it} \right)$$
(15)

for user-specified weights v_t . The most commonly used weight is equal weight, i.e., $v_t = 1$, in which case $\hat{\tau} = \sum_{t=T_0+1}^{T} \{Y_t - \sum_{i \in D} \hat{\alpha}_i W_{it}\}/T_1$.

We note that the above two-stage estimation of $\alpha_{i,i\in\mathcal{D}}$ using pre-treatment data followed by τ using post-treatment data can be achieved by stacking Eqs. (13) and (15) into a combined estimating function for simultaneous estimation of both parameters. We illustrate in the scenario when $v_t = 1$. Let $\mathcal{D}_t = \{W_{it,i\in\mathcal{D}}^{\mathsf{T}}, \mathbb{1}(t > T_0)\}^{\mathsf{T}} \in \mathcal{R}^{|\mathcal{D}|+1}, , \mathcal{V}_t = \{\mathbb{1}(t \leq T_0)g(Z_t)^{\mathsf{T}}, \mathbb{1}(t > T_0)\}^{\mathsf{T}} \in \mathcal{R}^{d+1}$, and $\theta = (\alpha_{i,i\in\mathcal{D}}^{\mathsf{T}}, \tau)^{\mathsf{T}}$, then $\widetilde{U}_t(\theta) = \mathcal{V}_t^{\mathsf{T}}(Y_t - \mathcal{D}_t^{\mathsf{T}}\theta)$. That is,

$$\widetilde{U}_{t}(\theta) = \begin{pmatrix} \mathbb{1}(t \leq T_{0})U_{t}(\alpha_{i,i\in\mathcal{D}})\\ \mathbb{1}(t > T_{0})(Y_{t} - \mathcal{D}_{t}^{\mathsf{T}}\theta) \end{pmatrix} = \begin{pmatrix} \mathbb{1}(t \leq T_{0})g(Z_{t})\\ \mathbb{1}(t > T_{0}) \end{pmatrix} \begin{pmatrix} Y_{t} - \mathbb{1}(t > T_{0})\tau - \sum_{i\in\mathcal{D}}\alpha_{i}W_{it} \end{pmatrix}.$$
(16)

We show that $E[\tilde{U}_t(\theta)] = 0$ in Section D of the Supplementary Material. Then we have that the two-stage estimation of $\alpha_{i,i\in\mathcal{D}}$ followed by τ can be equivalently achieved as

$$\widehat{\theta} = \arg\min_{\theta} \widetilde{m}(\theta)^{\mathsf{T}} \Omega \widetilde{m}(\theta)$$

where $\widetilde{m}(\theta) = 1/T \sum_{t=1}^{T} \widetilde{U}_t(\theta) = 1/T \sum_{t=1}^{T} \mathcal{V}_t(Y_t - \mathcal{D}_t^{\mathsf{T}}\theta)$ and $\widetilde{\Omega}$ is a $(d+1) \times (d+1)$ weighting matrix whose upper-left submatrix equals Ω , lower-right entry equals one, and the rest entries equal zero. The resulting estimator $\widehat{\theta}$ satisfies the following theorem proved in Section D of the Supplementary Material.

Theorem 3. Under Assumptions 1-5 with $\tau_t = \tau$, regularity conditions D.1-D.10 listed in Section D of the Supplementary Material, and the condition that the matrix $E[g(Z_t)W_{it,i\in\mathcal{D}}]$ is full row rank for any $t \leq T_0$, we have $\sqrt{T}(\widehat{\theta} - \theta) \xrightarrow{d} N(0, \Sigma)$, as $T \to \infty$

where $\Sigma = \Sigma_0 S \Sigma_0^{\mathsf{T}}$, in which $S = \lim_{T \to \infty} Var[\sqrt{T} \widetilde{m}(\theta)]$ is the variance-covariance matrix of the limiting distribution of $\sqrt{T} \widetilde{m}(\theta)$, and $\Sigma_0 = (E[\mathcal{V}_t \mathcal{D}_t^{\mathsf{T}}]^{\mathsf{T}} \widetilde{\Omega} E[\mathcal{V}_t \mathcal{D}_t^{\mathsf{T}}])^{-1} E[\mathcal{V}_t \mathcal{D}_t^{\mathsf{T}}]^{\mathsf{T}} \widetilde{\Omega}$.

In Section D of the Supplementary Meterials, we also included a generalization of Theorem 3 to incorporate any user-specified parametric models for time-varying treatment effects. A consistent estimator of Σ , denoted as $\hat{\Sigma}$ can be computed with $\hat{\Sigma}_0 \hat{S} \hat{\Sigma}_0^{\mathsf{T}}$, where \hat{S} is a heteroskedasticity consistent (HC) estimator of S when U_t is serially uncorrelated (White 1980), and the heteroskedasticity and autocorrelation consistent (HAC) estimator of S when U_t is serially correlated (Newey & West 1986), and $\hat{\Sigma}_0$ is the empirical version of Σ_0 with the estimate of θ plugged in.

Both estimation and inference can be implemented with off-the-shelf R package such as gmm. For instance, one can conveniently call the gmm function of the gmm package as follows gmm::gmm(g=Y~X+W,x=~X+Z), where Z denotes the data object for $1(t \le T_0) * Z_t$, W for $W_{it,i\in\mathcal{D}}$, X for $1(t > T_0)$, and Y for Y_t . One can further specify whether U_t is serially independent or correlated. When U_t is serially independent and homoskedastic, our proposed estimator is equivalent to a simple two stage least squares estimator (Miao, Shi & Tchetgen Tchetgen 2018, Tchetgen Tchetgen et al. 2020).

Remark 5. When Z_t satisfies $Z_t \perp (Y_t, W_{it,i\in\mathcal{D}}) \mid \lambda_t$ for any t, a stronger assumption than Assumption 4, we have that under the CATT model (i.e. $\tau_t = \tau$), $E[Y_t \mid Z_t] = E[\mathbb{1}(t > T_0)\tau + \sum_{i\in\mathcal{D}} \alpha_i W_{it} \mid X_t = x_t, Z_t]$ for any t. Therefore, instead of Eq. (16) which estimates $\alpha_{i,i\in\mathcal{D}}$ using pre-treatment data and τ using post-treatment data, one may jointly estimate θ using $\widetilde{U}_t(\theta) = \widetilde{g}(Z_t, \mathbb{1}(t > T_0))(Y_t - \mathbb{1}(t > T_0)\tau - \sum_{i\in\mathcal{D}} \alpha_i W_{it}), t = 1, \ldots, T$, where $\widetilde{g}(\cdot)$ is a \widetilde{d} -dimensional ($\widetilde{d} \ge 1 + |\mathcal{D}|$) vector of user-specified functions. One could enrich $\widetilde{g}(\cdot)$ by $\widetilde{g}(t, Z_t)$ to allow for flexible parameter estimation using a subset of data within a specified time period. With appropriate choice of \tilde{g} , this framework unifies both two-stage estimation approach ($\tilde{g} = \{\mathbb{1}(t \leq T_0)g(Z_t)^{\mathsf{T}}, \mathbb{1}(t > T_0)\}^{\mathsf{T}}$) and joint estimation approach ($\tilde{g} = \tilde{g}(Z_t, \mathbb{1}(t > T_0))$). The advantage of joint estimation may be particularly notable in case of a short pre-treatment period relative to post-treatment period, as it could lead to efficiency improvements because both pre- and post-treatment data contribute to estimation of $\alpha_{i,i\in\mathcal{D}}$. Joint estimation can also be achieved in R using $gmm::gmm(g=Y\sim X+W, x=\sim X+Z)$ where Z is the the data object for Z_t and the rest are the same as before.

So far, we have focused on a setting where there are many post-treatment time periods so that it is possible to make inference by pooling information over time. When there are only a few post-treatment time periods, Chernozhukov et al. (2021) proposed a conformal inference approach to perform hypothesis testing and construct prediction intervals for the treatment effects $\eta_t = Y_t(1) - Y_t(0)$ without smoothing. Their method can be readily adapted to the case where the SC weights $\alpha_{i,i\in\mathcal{D}}$ are estimated using the proposed proximal inference approach as described in Section A of the Supplementary Material where we construct prediction intervals for the treatment effects.

3.3 Nonparametric identification and estimation

The proximal causal inference framework is in fact far more general than the interactive fixed effects model thus far highlighted. It allows for nonparametric identification of causal effects in the sense that one can uniquely express the causal effect as a function of the observed data distribution without necessarily assuming a linear model (Miao, Shi & Tch-etgen Tchetgen 2018). In this section, we establish conditions for such nonparametric identification for SC. Our framework allows for nonlinear models that can be applied to e.g., binary or count outcomes, which are currently under-studied in the SC literature.

We first extend previous Assumptions 2-3.

In order to establish nonparametric identification we require the no interference assumption previously discussed in Eq (5):

Assumption 2' (No interference). $W_{it}(1) = W_{it}(0)$ for any i and t.

We further extend Assumption 3 to the following assumption that the mechanism by which latent factors affect the potential outcome $Y_t(0)$ can be adequately captured by an unknown function of a sufficiently rich set of proxies $W_{it,i\in\mathcal{D}}(0)$ in the absence of treatment.

Assumption 3' (Existence of confounding bridge). There exists a function $h(W_{it,i\in\mathcal{D}})$ such that the outcome model for $Y_t(0)$ is equivalent to a model for $h(W_{it,i\in\mathcal{D}}(0))$:

$$E[Y_t(0) \mid \lambda_t] = E[h(W_{it,i\in\mathcal{D}}(0)) \mid \lambda_t], \quad \forall t \ge 1.$$
(17)

Assumption 3' states that in the absence of treatment, the effect of λ_t on the treated unit can be uncovered by the effect of λ_t on the donor units encoded by an unknown function $h(\cdot)$, referred to as a confounding bridge function in the proximal causal inference literature (Miao, Shi & Tchetgen Tchetgen 2018, Tchetgen Tchetgen et al. 2020). We show existence of $h(\cdot)$ under sufficient conditions in Section F of the Supplementary Material. Below we provide two examples of confounding bridge functions under linear and nonlinear models.

Example 2 (Classical setting). Assumption 3' is a generalization of Assumptions 2-3 to the nonparametric setting. Specifically, Assumptions 2-3 imply Eq. (10), i.e., $E[Y_t(0) | \lambda_t] = E[\sum_{i \in \mathcal{D}} \alpha_i W_{it}(0) | \lambda_t]$, which is a special case of Eq. (17) with $h(W_{it,i \in \mathcal{D}}(0)) = \sum_{i \in \mathcal{D}} \alpha_i W_{it}(0)$. In this case, identification of the confounding bridge function is equivalent to identification of the SC weights $\alpha_{i,i \in \mathcal{D}}$. **Example 3** (Count outcome). For count outcomes, it is more natural to assume a multiplicative model, e.g., $E[Y_t(0) \mid \lambda_t] = \exp[\mu_0 \lambda_t]$ for any t. Then Assumption 3' holds with $h(W_{it,i\in\mathcal{D}}(0)) = \exp[f(W_{it,i\in\mathcal{D}}(0))]$ if f satisfies $E[\exp[f(W_{it,i\in\mathcal{D}}(0))] \mid \lambda_t] = \exp[\mu_0 \lambda_t]$ for all t. In particular, if $f(\cdot)$ is linear in $W_{it}(0)$, then this condition involves the moment generating function and may hold for Normal and Poisson distributed outcomes.

Because $Y_t(1)$ is observed in the post-treatment period, one only needs to identify $E[Y_t(0)]$ to obtain the ATT at time $t > T_0$. We have the following nonparametric identification result, which is proved in Section G of the Supplementary Material.

Theorem 4 (Nonparametric identification of ATT). Under Assumptions 1, 2' and 3', we have $E[Y_t(0)] = E[h(W_{it,i\in\mathcal{D}})]$ for any t, and therefore the ATT at time t for any $t > T_0$ is $\tau_t = E[Y_t - h(W_{it,i\in\mathcal{D}})].$

One cannot directly identify $h(\cdot)$ from Eq. (17) because λ_t is unobserved. Nevertheless, when supplemental proxy variables Z_t satisfying Assumption 4 are available, $h(\cdot)$ can be inferred from observed data, as stated in Theorem 5 below and proved in Section G of the Supplementary Material.

Theorem 5 (Moment condition for $h(\cdot)$). Under Assumptions 1, 3' and 4, for any $t \leq T_0$, the confounding bridge function $h(\cdot)$ satisfies the moment condition

$$E[Y_t - h(W_{it,i\in\mathcal{D}}) \mid Z_t] = 0.$$
(18)

Theorems 1 and 2 are a special case of Theorems 4 and 5 under more stringent model assumptions, i.e., Assumptions 2-3. In general, there may exist multiple solutions to Eq. (18). In Section H of the Supplementary Material, we show under additional assumptions that (i) the distribution of λ_t is complete with respect to Z_t and that (ii) the conditional distribution $(Y_t(0), W_t(0)) | \lambda_t$ is stationary, any solution to Eq. (18) is a confounding bridge function that satisfies Eq. (17). As such, multiple confounding bridge functions might exist and lead to the same $E[Y_t(0)]$. In the presence of multiple solutions of Eq. (18), we present a nonparametric series estimator of the confounding bridge function and the ATT in Section E of the Supplementary Material, based on recent work by a subset of the authors Zhang et al. (2023) which is currently under review elsewhere. On the other hand, the confounding bridge function can be uniquely identified if the distribution of $W_{it,i\in\mathcal{D}}$ is complete with respect to Z_t , which we also establish in Section H of the Supplementary Material. Unique identification of h significantly simplifies estimation and inference. Suppose a suitable parametric model $h(W_{it,i\in\mathcal{D}}; \alpha)$ is posited for the confounding bridge function, where α is a finite-dimensional indexing parameter. Then, identification of α can be expressed as the more standard condition: $E[h(W_{it,i\in\mathcal{D}}; \alpha) - h(W_{it,i\in\mathcal{D}}; \alpha') | Z_t] \neq 0$ with a positive probability for any $\alpha \neq \alpha'$ and $t \leq T_0$.

Similar to Section 3.2, having identified $h(W_{it,i\in\mathcal{D}})$, the residual process $e_t = Y_t - h(W_{it,i\in\mathcal{D}}) = \tau_t + r_t$ $(t = T_0 + 1, \dots, T)$ may again be viewed as a standard time series where $\tau_t = \tau(t/T)$ is an unknown smooth function of $t/T \in (0, 1]$ that captures deterministic time trends, and $r_t = Y_t(0) - h(W_{it,i\in\mathcal{D}})$ is a mean zero error term by Theorem 4. Methods in Section 3.2 can still be applied for effect estimation with simple modification.

4 Simulation

We investigate the finite sample performance of our proposed method under various conditions. We simulate time series data on N control units and one treated unit over $T_0 = 50,100$, or 200 time period pre-treatment and the same time length post-treatment, i.e., $T_0 = T_1$. We assume the following data generating mechanism

$$Y_{t} = \begin{cases} \tau + \mu_{0}^{\mathsf{T}} \lambda_{t} + C_{0t}^{\mathsf{T}} \xi + \varepsilon_{0t} & \text{if } t > T_{0} \\ \\ \mu_{0}^{\mathsf{T}} \lambda_{t} + C_{0t}^{\mathsf{T}} \xi + \varepsilon_{0t} & \text{if } t \leq T_{0} \end{cases}$$

$$W_{it} = \qquad \mu_{i}^{\mathsf{T}} \lambda_{t} + C_{it}^{\mathsf{T}} \xi + \varepsilon_{it}, \qquad (19)$$

where $\tau = 2$ for all $t, \xi = 1$ or 0 corresponds to scenarios with or without measured covariates, $C_{it} \stackrel{i.i.d}{\sim} N(0,1)$ denotes a measured covariate, and $\varepsilon_{it} \stackrel{i.i.d}{\sim} N(0,1)$ denotes the random errors. Under Assumption 1 we have that τ is the CATT, i.e., $\tau_t = \tau = 2$. We simulate a vector of latent factors $\lambda_t = (\lambda_{t1}, \ldots, \lambda_{tr})^{\mathsf{T}}$, where $\lambda_{tk} \stackrel{i.i.d}{\sim} N(\log(t), 1), k =$ $1, \ldots, r,$ and r = 1, 5 or 10. That is, we generate three settings with one, five, or ten latent factors. For each setting, we assume the number of control units N = 2r, and the first half of the control units $(i = 1, \ldots, r)$ constitute the donor pool with $|\mathcal{D}| = r$. We specify factor loadings μ_i , $i = 0, \ldots, N$ as follows. For the treated unit, the factor loading is $\mu_0 = (1, \ldots, 1)^{\mathsf{T}}$. For the control units, the first half of the control units $(i = 1, \ldots, r)$ have factor loadings μ_i and corresponding SC weights $\alpha_{i,i\in\mathcal{D}}$ satisfying Assumption 3 as follows

$$\begin{pmatrix} 1 \\ \vdots \\ 1 \end{pmatrix} = \begin{pmatrix} 1 \\ & \ddots \\ & & 1 \end{pmatrix} \begin{pmatrix} 1 \\ & \ddots \\ & & 1 \end{pmatrix} \begin{pmatrix} 1 \\ \vdots \\ & & 1 \end{pmatrix} \text{ for } r = 1, 5, 10.$$

Notably, the SC weights $\alpha_{i,i\in\mathcal{D}}$ do not sum to one. The second half of the control units $(i = r + 1, \ldots, N)$ have identical factor loadings as the first half. That is, $\mu_{r+k} = \mu_k$, for $k = 1, \ldots, r$.

To estimate τ , we implement our proposed method taking the first half of control units

as donors $W_{it,i\in\mathcal{D}}$ and second half of control units as supplemental proxies $W_{jt,j\in[N]\setminus\mathcal{D}}$. When there exists a measured covariate (i.e., $\xi = 1$) which is predictive of the outcome, we implement our method with and without covariate adjustment to investigate whether there is an efficiency gain from adjusting for such a predictor of the outcome. For inference, we compute an estimate of HC variance-covariance matrix as detailed in Section 3.2.

To compare with the classical SC method, we implement both the constrained OLS proposed in Abadie et al. (2010) and the unconstrained OLS, taking all N control units as donors. For the unconstrained OLS method, we fit the following linear regression model: $Y_t = \mathbb{1}(t > T_0)\tau + \sum_{i=1}^N \tilde{\alpha}_i W_{it} + C_0 \xi_i + \nu_{it}, t = 1, \ldots, T$, where ν_{it} is some random error. When $\xi = 0$, i.e., when there are no measured covariates, this is equivalent to the classical SC method without the constraint that $\tilde{\alpha}_i \geq 0, i \in \mathcal{D}$ and $\sum_{i=1}^N \tilde{\alpha}_i = 1$. When $\xi = 1$, i.e., with measured covariates, this model is an unconstrained version of the estimator proposed by Li (2020) for covariate adjustment in SC methods. For the constrained OLS method, we use the Synth package (Abadie et al. 2011) with pre-treatment covariates and outcomes as training data, leaving all hyperparameters at their default value. We extract the estimated SC weights to predict $Y_t(0)$ in the post-treatment period and then estimate τ . The performance of the constrained OLS in terms of bias is generally worse than the bias of the unconstrained OLS, therefore we only present results for the latter. Simulation results are summarized over 2,000 Monte Carlo samples.

Figure 2 presents bias and 95% Monte Carlo confidence interval (CI) of the τ estimates based on the unconstrained regression method (OLS) and our proposed proximal inference method (PI). As expected from theory, the negligible bias of PI approach decreased with increasing T_0 and T_1 . In contrast, the unconstrained OLS regression estimates were substantially biased. This is also consistent with our theoretical expectation, as pointed out in Section 2, that the regression based estimator solves an estimating equation that is biased, and thus does not consistently estimate τ . We also note that such a bias does not decrease as the number of control units increases. This is because, as discussed in Ferman (2021), OLS-based weight estimate $\hat{\alpha}_{i,i\in\mathcal{D}}$ converges to weights that attempt to minimize the variance of $\sum_{i\in\mathcal{D}} \alpha_i \varepsilon_{it}$, which does not vanish in our setting as $\alpha_{i,i\in\mathcal{D}}$ does not decrease with increasing N. In addition, our proposed method successfully adjusts for measured covariates with similar bias but higher efficiency as indicated by narrower Monte Carlo CI compared to the PI method without covariate adjustment. Table 1 presents Monte Carlo coverage probabilities for PI and unconstrained OLS methods when $\xi = 0$ or 1, with covariate adjustment in the $\xi = 1$ scenario. The OLS method had poor coverage across all scenarios, nearly equal to zero for large T_0 . In contrast, the PI method had coverage probabilities close to their nominal level of 95% across all settings considered.

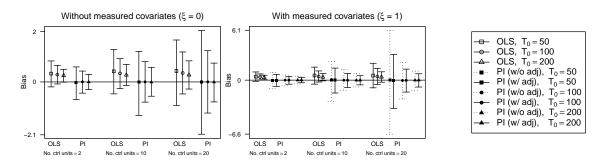


Figure 2: Bias and 95% Monte Carlo confidence interval of τ estimates based on the unconstrained regression method (OLS) and our proposed proximal inference method (PI), with a range of number of control units N = 2, 10, or 20 and pre- and post-treatment time period $T_0 = T_1 = 50, 100$, or 200.

Table 1: Coverage probability based on the unconstrained regression method (OLS) and our proposed proximal inference method (PI), with a range of number of control units N = 2, 10, or 20 and pre- and post-treatment time period $T_0 = T_1 = 50, 100$, or 200.

No.	No. Without measured covariates $(\xi = 0)$							With measured covariates $(\xi = 1)$						
$\operatorname{control}$	trol OLS			PI				OLS				PI		
units	50	100	200	50	100	200		50	100	200	50	100	200	
2	75.7%	66.5%	53.7%	94.8%	95.7%	95.8%		65.2%	52.2%	33.6%	93.3%	94.8%	95.1%	
10	84.6%	78.8%	75.0%	96.2%	95.7%	94.6%		79.6%	74.2%	66.7%	95.6%	95.7%	96.1%	
20	88.5%	86.4%	84.0%	97.4%	95.2%	95.7%		87.4%	83.6%	78.8%	98.8%	96.7%	96.2%	

We conduct additional simulation studies under a weakly dependent residual error setting where ε_{it} is an AR(1) process with coefficient 0.1, i.e., $\varepsilon_{it} = 0.1\varepsilon_{i,t-1} + \nu_{it}$ with $\nu_{it} \stackrel{i.i.d}{\sim} N(0, 1)$. For PI inference, we report results implementing the HAC estimator of standard errors. The results are similar to those reported above and are presented in Section I.1 of the Supplementary Material. We further study a time-varying treatment effect setting with $\tau(t/T;\gamma) = \gamma_0 + \gamma_1 t/T$ where $\gamma = (1,1)^{\intercal}$ and we standardize time index tby total time points T to avoid diverging regressors, as recommended by Chapter 16.1 of Hamilton (1994). The results are similar to the above and are presented in Section I.2 of the Supplementary Material. In addition, we investigate a setting where outcomes are Poisson distributed count variables, a setting which, to the best of our knowledge, has not been formally studied in the SC literature. As shown in Section I.3 of the Supplementary Material, the bias of PI approach again decreased with increasing sample size, with coverage probabilities close to the nominal level. Covariate adjustment tends to be slightly unstable compared to the linear model setting and hence may require relatively larger sample size.

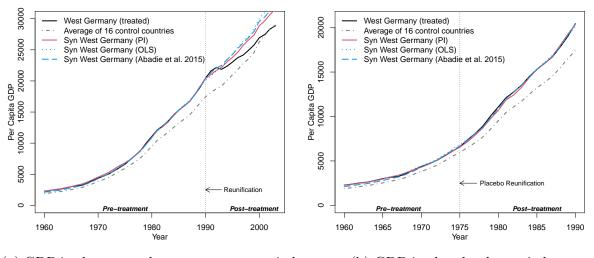
The reported bias of constrained OLS in our simulation study is in line with the warning given by Abadie et al. (2010), Abadie (2021) and Abadie & Vives-i Bastida (2022) who recommend use of the constrained OLS estimator only when estimated weights can produce synthetic controls that are a good match for the treated unit. Note that we did not evaluate the fit in advance in our simulation and found that the results are a good illustration of their warning.

Finally, we perform simulation studies to evaluate the conformal inference method for prediction intervals of $\eta_t = Y_t(1) - Y_t(0)$ with the SC weights estimated using the proposed proximal inference approach. We generate the data under Eq. (19), same as before, but set $T_1 = 1$. We evaluate the average length and coverage rate of the 90% prediction intervals for τ_{T_0+1} over 2,000 Monte Carlo samples. We show the results in Section A.2 of the Supplementary Material. The conformal prediction intervals are well-calibrated in all settings, but appear to be much wider than the ones for the τ_t estimates above obtained based on data of many post-treatment periods.

5 Application: the 1990 German reunification

We illustrate the use of our proposed PI method by applying it to a comparative case study of the 1990 German reunification. Abadie et al. (2015) studied the effect of the German reunification on per-capita GDP in West Germany using the regression-based SC method with the additional restriction that the weights are non-negative and normalized to one. They collected annual country-level panel data in 1960-2003 for both West Germany, the treated unit, and 16 untreated Organisation for Economic Co-operation and Development (OECD) countries. Data and code to replicate results in Abadie et al. (2015) are available online (Hainmueller 2014).

The outcome of West Germany, Y_t , and the control countries, W_{it} , is the annual percapita GDP measured in 2002 U.S. dollars (USD) in country i at time t, i = 1, ..., 16, t = 1, ..., 44. Among the 16 control countries, five (Austria, Japan, Netherlands, Switzerland, USA) were eventually given non-zero weights in Abadie et al. (2015) to construct a synthetic West Germany, while the other 11 states were excluded with zero weights. We hence take outcome trajectories of the five countries as $W_{it,i\in\mathcal{D}}$ and leverage the rest of countries as supplemental proxies, i.e., $Z_t = W_{jt,j\in[N]\setminus\mathcal{D}}$. We further adjust for three predictors of GDP, denoted as C_{it} , i = 0, ..., 16, which include inflation rate (annual percentage change in consumer prices relative to 1995), industry (industry share of value added), and trade openness (measured by export plus imports as percentage of GDP), with missing values imputed via last observation carried forward within each country. Other covariates used in Abadie et al. (2015) were not employed in our analysis due to excessive missing values. Assuming a linear additive model adjusting for measured covariates, each with unit-specific effects (Assumption 2" in Section C of the Supplementary Material), we estimate $\alpha_{i,i\in\mathcal{D}}$ and ξ using the pre-treatment data in 1960-1990 via GMM with a pre-specified identity weighting matrix. We then use the estimated coefficients to compute the synthetic West Germany that aims to replicate the GDP that would have evolved in the absence of the reunification.



(a) GDP in the pre- and post-treatment period (b) GDP in the placebo period

Figure 3: Trajectory in per-capita GDP in West Germany and synthetic West Germany. PI: prosimal inference method, OLS: unconstrained OLS regression, Abadie et al. 2015: regression-based method with the additional restriction that the weights are non-negative and sum to one.

Figure 3 (a) presents the trends of per-capita GDP in West Germany and synthetic West Germany based on (1) a simple average of all 16 control units (2) the PI method, (3) the unconstrained OLS method, and (4) the SC method in Abadie et al. (2015) which further restricts the weights to be non-negative and sum to one. In the pre-treatment period, the difference in per-capita GDP comparing West Germany and its synthetic counterpart is close to zero from all methods except for the simple average. After 1990 the trends of per-capita GDP diverged.

We estimate the CATT post reunification using the GMM approach with Eq. (S.7) in Section C of the Supplementary Material as the estimating function, where $\tilde{g}(\widetilde{W}_{jt,j\in[N]\setminus\mathcal{D}}) =$ $[\mathbbm{1}(t \leq T_0)]\widetilde{W}_{jt,j\in[N]\setminus\mathcal{D}}^{\mathsf{T}}, \mathbbm{1}(t > T_0)]^{\mathsf{T}}$. We inferred that, in the post-reunification period, per capita GDP was reduced, with estimated causal effect -1200 USD (95%CI: -2021, -380 (HC); -2369, -32 (HAC)), suggesting a negative impact of reunification on West Germany's GDP. The corresponding estimate in Abadie et al. (2015) was somewhat larger, approximately -1600 USD, although formal statistical inference was not available. We also apply the conformal inference approach to construct prediction intervals for $\eta_t = Y_t(1) - Y_t(0)$, causal effects on the treated unit post reunification. We present the results in Section A.3 of the Supplementary Material.

To validate the results, we further conducted a falsification study by restricting estimation to the pre-treatment period, during which the causal effect is expected to be null. We artificially define a placebo-reunification time of 1975, which falls in the middle of the pretreatment period. Figure 3 (b) presents the per-capita GDP trajectories in West Germany and synthetic West Germany computed using the placebo period. The estimated placebo effect was 125 USD (95%CI: -289, 539 (HC); -282, 532 (HAC)) using the PI method and -243 USD using the method of Abadie et al. (2015). These results do not provide any evidence invalidating the PI approach.

6 Discussion

In this paper, we have proposed a new framework for evaluating the impact of an intervention when time series data on a single treated unit and multiple untreated units are observed, in pre- and post- treatment periods. Our proposal is motivated by recent work on proximal causal inference (Miao, Shi & Tchetgen Tchetgen 2018, Tchetgen Tchetgen et al. 2020, Cui et al. 2020), which is closely related to negative control methods recently developed for analysis of observational data subject to potential unmeasured confounding bias (Lipsitch et al. 2010, Shi, Miao, Nelson & Tchetgen Tchetgen 2020, Shi, Miao & Tchetgen Tchetgen 2020). Our proposed framework complements traditional SC methods in settings with imperfect match of the treated units' and donor units' characteristics, formalizes estimation and inference of the average treatment effect on the treated unit via the generalized method of moments, and also complements the literature on instrumental variables to correct measurement error in panel data (Schennach 2016). In addition, our observation that the post-treatment outcome differences between the treated unit and the SC is a time series with treatment effect captured by a deterministic time trend opens the door to various methods on time series analysis for estimation of the treatment effect. We further extend the traditional linear interactive effect model to more general cases such as nonlinear models allowing for binary and count outcomes which are rarely studied in the SC literature. Our methods can conveniently be extended to accommodate multiple treated units (Abadie & L'Hour 2021, Ben-Michael et al. 2021a). A simplest approach might be to do separate PI analyses for each treated unit allowing for different confounding bridge functions and possibly different donor pools. Then unit specific treatment effects could be aggregated in a meta analytic fashion either by assuming, when appropriate, a shared common effect by inverse variance weighted estimation or by allowing for heterogeneous unit-specific effects pooled via random effect approach.

We present two approaches for inference of causal effects: the GMM approach and the conformal inference approach inspired by Chernozhukov et al. (2021). The former approach produces inference for τ_t when there are many post-treatment time points, allowing smoothing over time via a parametric model $\tau(t/T; \gamma)$, while the latter produces inference for the causal effects at each time point or γ when the number of time points in the posttreatment period is small. Cattaneo et al. (2021) proposed an alternative approach for obtaining prediction intervals one might potentially consider in combination with our PCI framework. We leave this to future research.

Our work has several limitations. First, in Sections 3-5, we do not impose the common restriction on the SC weights that they are positive and sum to one. We argue that such restrictions are not necessary because we consider the SC weights that reconstruct the factor loading of the treated unit in the data generating mechanism rather than the observed data. Having said that, incorporating additional restrictions is possible but may result in irregular estimators of the treatment effects (Andrews 1999). Second, in our analysis of German Reunification data, we adjust for measured predictors of GDP. As these measured covariates may also be subject to the impact of reunification, adjusting for them may cause post treatment bias and alter the interpretation of estimated effects. In such cases, methods in mediation analysis may be adapted to estimate alternative causal effect of interest, such as direct effects (Acharya et al. 2016, Dukes et al. 2021). Third, future research might consider incorporating formal donor selection methods to improve inference and take into account that construction of donor pool may implicitly use information on all units.

Supplementary Material

The Supplementary Material contains proofs and derivations of all technical results presented in the paper and further discussions.

References

- Abadie, A. (2021), 'Using synthetic controls: Feasibility, data requirements, and methodological aspects', Journal of Economic Literature **59**(2), 391–425.
- Abadie, A., Diamond, A. & Hainmueller, J. (2010), 'Synthetic Control Methods for Comparative Case Studies: Estimating the Effect of California's Tobacco Control Program', Journal of the American Statistical Association 105(490), 493–505.
- Abadie, A., Diamond, A. & Hainmueller, J. (2011), 'Synth: An R Package for Synthetic Control Methods in Comparative Case Studies', Journal of Statistical Software **42**(13).
- Abadie, A., Diamond, A. & Hainmueller, J. (2015), 'Comparative Politics and the Synthetic Control Method', American Journal of Political Science 59(2), 495–510.
- Abadie, A. & Gardeazabal, J. (2003), 'The Economic Costs of Conflict: A Case Study of the Basque Country', American Economic Review **93**(1), 113–132.
- Abadie, A. & L'Hour, J. (2021), 'A Penalized Synthetic Control Estimator for Disaggregated Data', Journal of the American Statistical Association (just-accepted), 1–34.
- Abadie, A. & Vives-i Bastida, J. (2022), 'Synthetic controls in action', <u>arXiv preprint</u> arXiv:2203.06279.
- Acharya, A., Blackwell, M. & Sen, M. (2016), 'Explaining causal findings without bias: Detecting and assessing direct effects', <u>American Political Science Review</u> 110(3), 512– 529.
- Amjad, M., Shah, D. & Shen, D. (2018), 'Robust Synthetic Control', The Journal of Machine Learning Research **19**(1), 802–852.
- Andrews, D. W. (1999), 'Estimation when a parameter is on a boundary', <u>Econometrica</u> 67(6), 1341–1383.
- & Athey, S., Bayati, М., Doudchenko, Ν., Imbens, G. Khosravi, Κ. (2021),'Matrix Completion Methods for Causal Panel Data Models', Journal of the American Statistical Association pp. 1–15.
- Bai, J. (2009), 'Panel Data Models With Interactive Fixed Effects', <u>Econometrica</u> **77**(4), 1229–1279.

- Bai, J. & Ng, S. (2021), 'Matrix Completion, Counterfactuals, and Factor Analysis of Missing data', Journal of the American Statistical Association.
- Ben-Michael, E., Feller, A. & Rothstein, J. (2021<u>a</u>), Synthetic controls with staggered adoption, Technical report, National Bureau of Economic Research.
- Ben-Michael, E., Feller, A. & Rothstein, J. (2021b), 'The Augmented Synthetic Control Method', Journal of the American Statistical Association (just-accepted), 1–34.
- Carroll, R. J., Ruppert, D., Stefanski, L. A. & Crainiceanu, C. M. (2006), <u>Measurement Error in Nonlinear Models: A Modern Perspective</u>, Chapman & Hall/CRC.
- Cattaneo, M. D., Feng, Y. & Titiunik, R. (2021), 'Prediction intervals for synthetic control methods', Journal of the American Statistical Association **116**(536), 1865–1880.
- Chernozhukov, V., Wüthrich, K. & Zhu, Y. (2021), 'An Exact and Robust Conformal Inference Method for Counterfactual and Synthetic Controls', Journal of the American Statistical Association pp. 1–16.
- Cui, Y., Pu, H., Shi, X., Miao, W. & Tchetgen Tchetgen, E. J. (2020), 'Semiparametric proximal causal inference', arXiv preprint arXiv:2011.08411.
- Dong, C. & Linton, O. (2018), 'Additive nonparametric models with time variable and both stationary and nonstationary regressors', Journal of Econometrics **207**(1), 212–236.
- Doudchenko, N. & Imbens, G. W. (2016), Balancing, Regression, Difference-in-Differences and Synthetic Control Methods: A synthesis, Technical report, National Bureau of Economic Research.
- Dukes, O., Shpitser, I. & Tchetgen, E. J. T. (2021), 'Proximal mediation analysis', <u>arXiv</u> preprint arXiv:2109.11904.
- Ferman, B. (2021), 'On the Properties of the Synthetic Control Estimator with Many Periods and Many Controls', <u>Journal of the American Statistical Association</u> (justaccepted), 1–24.
- Ferman, B. & Pinto, C. (2019), 'Synthetic Controls with Imperfect Pre-Treatment Fit', arXiv preprint arXiv:1911.08521v1. https://arxiv.org/abs/1911.08521v1.
- Ferman, B. & Pinto, C. (2021), 'Synthetic controls with imperfect pretreatment fit', Quantitative Economics **12**(4), 1197–1221.

- Hainmueller, J. (2014), 'Replication data for: Comparative Politics and the Synthetic Control Method'. data retrieved from Harvard Dataverse, https://doi.org/10.7910/ DVN/24714.
- Hamilton, J. D. (1994), Time Series Analysis, Princeton university press.
- Hansen, L. P. (1982), 'Large Sample Properties Of Generalized Method Of Moments Estimators', Econometrica pp. 1029–1054.
- Hsiao, C., Ching, S. H. & Wan, S. K. (2012), 'A Panel Data Approach for Program Evaluation: Measuring the Benefits of Political and Economic Integration of Hong Kong With Mainland China', Journal of Applied Econometrics 27(5), 705–740.
- Li, K. T. (2020), 'Statistical Inference for Average Treatment Effects Estimated by Synthetic Control Methods', <u>Journal of the American Statistical Association</u> 115(532), 2068–2083.
- Li, K. T. & Bell, D. R. (2017), 'Estimation of average treatment effects with panel data: Asymptotic theory and implementation', Journal of Econometrics **197**(1), 65–75.
- Lipsitch, M., Tchetgen Tchetgen, E. J. & Cohen, T. (2010), 'Negative Controls: A Tool for Detecting Confounding and Bias in Observational Studies', Epidemiology 21(3), 383.
- Miao, W., Geng, Z. & Tchetgen Tchetgen, E. J. (2018), 'Identifying causal effects with proxy variables of an unmeasured confounder', Biometrika **105**(4), 987–993.
- Miao, W., Shi, X. & Tchetgen Tchetgen, E. J. (2018), 'A Confounding Bridge Approach for Double Negative Control Inference on Causal Effects', arXiv e-prints pp. arXiv-1808.
- Newey, W. K. & West, K. D. (1986), A Simple, Positive Semi-definite, Heteroskedasticity and Autocorrelation Consistent Covariance Matrix, Technical report, National Bureau of Economic Research.
- Powell, D. (2018), 'Imperfect Synthetic Controls: Did the Massachusetts Health Care Reform Save Lives?', Available at SSRN 3192710.
- Schennach, S. M. (2016), 'Recent advances in the measurement error literature', <u>Annual</u> Review of Economics 8, 341–377.

- Shi, X., Miao, W., Nelson, J. C. & Tchetgen Tchetgen, E. J. (2020), 'Multiply robust causal inference with double-negative control adjustment for categorical unmeasured confounding', <u>Journal of the Royal Statistical Society: Series B (Statistical Methodology)</u> 82(2), 521–540.
- Shi, X., Miao, W. & Tchetgen Tchetgen, E. J. (2020), 'A Selective Review of Negative Control Methods in Epidemiology', Current Epidemiology Reports pp. 1–13.
- Tchetgen Tchetgen, E. J., Ying, A., Cui, Y., Shi, X. & Miao, W. (2020), 'An Introduction to Proximal Causal Learning', arXiv preprint arXiv:2009.10982.
- White, H. (1980), 'A Heteroskedasticity-consistent Covariance Matrix Estimator and a Direct Test for Heteroskedasticity', Econometrica pp. 817–838.
- Zhang, J., Li, W., Miao, W. & Tchetgen Tchetgen, E. (2023), 'Proximal causal inference without uniqueness assumptions'. Under review.