# TweetBLM: A Hate Speech Dataset and Analysis of Black\_Lives\_Matter-related Microblogs on Twitter

Sumit Kumar\* Birla Institute of Technology Mesra, India sumit.atlancey@gmail.com

#### Abstract

In the past few years, there has been a significant rise in toxic and hateful content on various social media platforms. Recently Black Lives Matter movement came into the picture, causing an avalanche of user-generated responses on the internet. In this paper, we have proposed a Black Lives Matter-related tweet hate speech dataset- TweetBLM. Our dataset comprises 9165 manually annotated tweets that target the Black Lives Matter movement. We annotated the tweets into two classes, i.e., "HATE" and "NON-HATE" based on their content related to racism erupted from the movement for black community. In this work, we also generated useful statistical insights on our dataset and performed a systematic analysis of various machine learning models such as Random Forest, CNN, LSTM, Bi-LSTM, Fasttext,  $BERT_{base}$  and  $BERT_{large}$  for the classification task on our dataset. Through our work, we aim at contributing to the substantial efforts of the research community for the identification and mitigation of hate speech on the internet. The dataset is publicly available.

#### 1 Introduction

The rapid development of social media networks and blogging websites has surpassed 3.8 billion active users who use text as a primary mode of digital communication. Researchers have been using Twitter as a pool of evidence for hate speech (Garland et al., 2020) since it has 330 million monthly active users. It also enables one to identify trends within ethnically diverse and disadvantaged audiences. A small percentage of users use discriminatory speech to ridicule and harass particular groups of people based on their gender, ethnicity, sexual identity, or other attributes that have become an obstructive byproduct of social media's development. Raj Ratn Pranesh\* Birla Institute of Technology Mesra, India raj.ratn18@gmail.com

The global outbreak of Black Lives Matter protest has resulted in a general disturbance in the personal and social lives of the people. The disruption has resulted in an increased level of anxiety, fear, and an outbreak of sturdy emotions (Ahorsu et al., 2020). This has led to bitter incidents across the world, for instance, acts of verbal and physical abuse, online harassment, aggression for black communities (Ziems et al., 2020). The protest started on May 26, 2020, the day after an African-American man, was killed during a police arrest. The Movement peaked on June 6, 2020, and is still undergoing, Reports show that around half a million people turned out in nearly 550 places across the United States.

While it has made efforts to educate about racial justice and counter hate via social media campaigns (e.g. the #BLM campaign), but their success, effectiveness, and reach remain unclear. Online hate speech has a severe negative impact on the victims, often deteriorating their mental health and causing anxiety (Saha et al., 2019).

Thus, it is critical to study the prevalence and impact of online hate and counter hate speech. In this paper, we presented a new hate speech classification tweet dataset focusing on the Black Life Matter movement. The proposed dataset is consist of tweets having two labels: hate and non-hate.

**Contribution** The three key contribution in this paper is:

- In this work we have published a novel hate speech detection dataset 3 comprising over 9165 manually annotated Black Life Matter tweets in two classes- 'Hate' and 'Non-Hate'. We presented a statistical analysis on the proposed dataset 3.3.
- We performed a systematic comparative analysis 6 of various deep learning models for hate detection task on our dataset.

**êqual** contribution

## 2 Related Work

In the past few years, a lot of research has been done in hate speech detection through natural language processing, which involves analyzing and exploring Hate speech hidden in textual representations. For instance, previous works relied on binary classification such as (Kwok and Wang, 2013), (Djuric et al., 2015) and by (Nobata et al., 2016).

The foremost challenge in creating a robust hate speech detection system for social media is to have a high-quality dataset. For a machine learning model to understand and generalize on a classification task, it is very important to have an accurately annotated dataset with minimum noise. Most commonly available hate speech classification datasets are comprise binary classes (hate and non-hate) (Davidson et al., 2017), (Gao and Huang, 2017), (Ribeiro et al., 2018), (Qian et al., 2019). They collected these datasets from large social media platforms such as Gab, Twitter, Facebook, Reedit.

Apart from binary classification datasets, researchers have also worked toward the idea of more fine-grain classification and presented datasets with more specific classes. For example, (Rezvan et al., 2018) focuses on the creation of a quality tweet dataset related to five types of harassment content like sexual, racial, appearance, intellectual, and politics. (Waseem, 2016). (Jha and Mamidi, 2017) proposed the datasets with classes belonging to sexist, racist, benevolent sexism, and hostile sexism.

Multilingual (Ousidhoum et al., 2019), (Chung et al., 2019) and multimodal (Gomez et al., 2020) hate speech datasets also played a very crucial role in understanding the diversity and extent of hate speech across different languages and modality.

Although previously proposed datasets uniquely contributed to the ongoing hate speech research, much less attention has been given to the detection and analysis of hate speech focusing on the black people's community specifically related to Black Life Matter movement. Therefore, we created TweetBLM to address this challenge.

# 3 Dataset

This section will explain the generation process and description of the dataset that we introduced in this paper. We condense the approach for collecting and Pre-processing the user-generated dataset through the tweets to come up with a final dataset. We have summarised the features of the dataset through some examples 1, along with the data annotation schemes and guidelines.

### 3.1 Data Collection

We crawled Twitter data using the Tweepy<sup>1</sup> which is a Python library for accessing Twitter Application Programming Interface (API<sup>2</sup>), and collected a sample of tweets between 27th May 2020 and 26th July 2020. The sample comprised an average of 1,025,286 million tweets per day. Out of the 7,346,842 tweets, English-written tweets were considered for the dataset, and we selected users having over 150 followers for further steps in order to remove the spam tweets written by bots.

To extract Black Lives Matter movementrelated tweets, we build a set of keywords related to the usage of hashtags in the semantic sentence (e.g., #BLM, #BlackLives-Matter) in both lowercase and uppercase. The following keywords such as #Atlanta protest, #BLM, #ChangeTheSystem, #JusticeForGeorgeFloyd,

#BlueLivesMatter were used to collect hate speech specific tweets. Hence, the final collected dataset contains 9165 tweets.

#### 3.2 Data Annotation

We annotated the gathered data based on two categories: Hate and Non-Hate. The categories were chosen based on the frequency of the occurrence of hate and non-hate text associated with tweets.

We give a general description of each class below.

**Mention of Hateful text**: This category of tweets containing information that is broadly defined as a form of expression that "attacks or diminishes, that incites violence or hate against groups, based on specific characteristics such as physical appearance, religion, descent, national or ethnic origin, sexual orientation, gender identity, or other, and it can occur with different linguistic styles, even in subtle forms or when humor is used (Fortuna and Nunes, 2018)".

Mention of Non-Hateful text: This category of tweets contains texts that have information that is neutral and doesn't follow the above category or doesn't harm or demeans the emotion and sentiment of a person, group, community, and culture.

<sup>2</sup>https://developer.twitter.com/en/docs/twitterapi/v1/tweets/search/api-reference/get-search-tweets

<sup>&</sup>lt;sup>1</sup>https://www.tweepy.org/

Label	Examples					
Hate	"Between 50-75, #BlackLivesMatter members surrounded Officer Joseph Mensah's girlfriend's house,					
	assaulted and physical"					
	"#BlackLivesMatter are a bunch of #terrorists, Trump must win #BlueLivesMatte #All-					
	LivesMatter @realDonaldTrump"					
	"#BlackLivesMatter Wake Up you are Pawns Being used by the #Democrats Your Lives					
	mean nothing to them! They are insane"					
Non Hate	"#BlackLivesMatter This should not be a controversial statement. #BLM"					
	"#BlackLivesMatter Trump supporters are seeding violence. This is also happening in					
	Seattle, Portland, and the areas"					
	"#BlackLivesMatter #CorneliusFredericks We Demand Justice For Cornelius Fredericks"					

Table 1: Example tweets from our collected dataset

Class	Number of sentence text		
Hate	3084		
Non-Hate	6081		
Total	9165		

Table 2: Class distribution of TweetBLM datset

Five human annotators of socio-linguistic background and proficiency did annotation of the dataset to detect hate speech related to Black Lives Matter. In this work, we use 5 annotators to annotate the gathered dataset. The annotators were males having age between 20-25, out of which 3 are undergraduate students and 2 are Master's students. To begin with annotations, we collected 11029 tweets from the crawling process. Three annotators annotated each tweet separately. We considered those tweets for our dataset which have 100% agreement between at least two annotators among the three annotators. And we decided on the final label by the 100% agreement of the remaining other two annotators. The tweets were deleted if there is no agreement between the remaining other 2 annotators. This gathered data is reliable for performing experiments. Finally, we get 9165 tweets comprising 3084 hate speech and 6081 non-hate speech. The class distribution of the TweetBLM dataset is given in Table 2.

# 3.3 Dataset Analysis

In this section, we analyzed our collected dataset in order to generate some useful insights. We discovered the top 10 most frequent unigrams, bi-grams, and tri-grams present in the dataset. We also extracted the most frequent hashtags present in the tweets. **Data Preprocessing :** Before conducting the analysis and experiments, we preprocessed tweets by firstly converting them to lowercase representation. We also made the tweets free from any unnecessary elements such as username, mentions, links, retweets. We used NLTK<sup>3</sup>, a Python module for text processing that removed the English stop words and performed lemmatization of tweets.

**Method :** Scikit-learn's CountVectorizer<sup>4</sup> module could convert a collection of text documents to a vector of term/token counts. Using CountVectorizer we tokenized the text of the tweet, build a vocabulary of known words, and extracted features from the text of the tweet. As shown in the figure 1 and 2, we then extracted and visualised the top 10 most frequent unigrams (black, matter, blm, life, live, people, police, protest, say, white) and bigrams(life matter, black life, live matter, blacklives matter, donald trump, matter protest, matter blm, black people, matter black) present in our tweet dataset respectively. We also extracted the top 5 most frequently used hashtags(blacklivesmatter, blm, metoo, portlandprotests and portlandpolice) present in the tweets(see figure 3).

# 4 Methodology

In this section, we have sequentially discussed the architecture of various classification models used in our experiment. We used the Random Forestbased classification model. CNN and RNN(LSTM and BiLSTM) based deep learning models. We also used FastText and BERT( $BERT_{base}$  and  $BERT_{large}$ ) pretrained encoder for building classification model.

<sup>&</sup>lt;sup>3</sup>https://www.nltk.org/

<sup>&</sup>lt;sup>4</sup>https://scikit-learn.org/stable/modules/generated/sklearn .feature\_extraction.text.CountVectorizer.html

Model	Accuracy	<b>F1</b>	Precision	Recall
Random Forest	0.773	0.775	0.785	0.767
LSTM	0.762	0.767	0.775	0.759
BiLSTM	0.775	0.789	0.855	0.733
CNN	0.794	0.796	0.802	0.791
FastText	0.827	0.829	0.833	0.825
$BERT_{base}$	0.874	0.869	0.921	0.823
$BERT_{large}$	0.891	0.889	0.934	0.850

Table 3: Performance score of various models.

## 5 Experiments

In this section, we described the experiment setup for various classification models used in the experiment. We divided the tweets into train and test dataset. Out of total 9165 tweets, we used 80% of the data for training the models and rest 20% of the data was used for the validation. The hyper-parameters were fine-tuned on the validation dataset. For the Random Forest, we set the  $n_{estimators} = 100, max_{depth} = 5, max_{features}$ = 'auto' and rest of the parameters were set to default configuration. For CNN and RNN models, we set the max length(max\_length) of input sequence as 120 and used GloVe embedding (Pennington et al., 2014) of size 300 at embedding layer. In CNN, the convolution layer had *filters* = 300,  $kernel_size = 3$ , stride = 1 with relu activation(Nair and Hinton, 2010). For RNN models, we used a *SpatialDropout*(p = 0.2), single LSTM(with dropout = 0.2) and BiLSTM(with dropout = 0.2) layer were for the LSTM and BiLSTM model, respectively. In both CNN and RNN model, a fully connected layer classify the tweet into hate and nonhate class. We used *categorical\_crossentropy* loss with Adam optimizer(Kingma and Ba, 2014). For the **BERT** models-  $BERT_{base}$  and  $BERT_{large}$ , the model had the learning rate of 1e-4 with Adam optimizer(Kingma and Ba, 2014) and textitcategorical\_crossentropy as loss function. For the experiment, the model was fine-tuned for 5 epochs. The Random Forest, CNN and RNN models were trained for 25 epochs.

#### 6 Results and Discussion

In this section, we have summarised the result obtained in our experiment and also discussed the performance of various classification models on our dataset. As seen in the table 3, the  $BERT_{base}$ and  $BERT_{large}$  was the best performing models. They could surpass the other models with the highest accuracy score of 87.45% and 89.13% respectively. The explanation is that because of the large data used for pretraining of the BERTbase and BERT<sub>large</sub> models and transfer learning increased their contextual understanding and models could generalize better. Following the BERT model, the FastText model could achieve an accuracy of 82.77. With RNN models, BiLSTM performed better than the LSTM model by achieving higher accuracy of 77.58% which was 1.37% more than LSTM. The CNN model outperformed both RNN models with an accuracy score of 79.46%. Random Forest reported an accuracy score of 77.35%, which was a slight improvement of 1.14% over the LSTM model.

# 7 Conclusions

In this paper, we presented the Black Lives Matter dataset: TweetBLM. We collected 9165 usergenerated Black Lives Matter movement-related tweet data which were manually labeled into two classes. We presented statistical insights into our dataset by extracting frequent n-grams and hashtags. Using our dataset, we also performed a comparative analysis of various machine learning models as an attempt to understand how well these models are able to generalize and perform classification on our dataset. The experiment results show that one application of our approach might be the identification and filtering of hateful textual contents on social media platforms, but there is still room for improvement. We can do future work such as (i) Expanding our data for annotating more tweets that would be beneficial for the research community, (ii) Providing additional features for fine-grained classification.

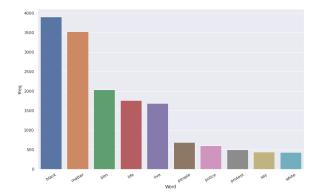


Figure 1: 10 most frequent unigram

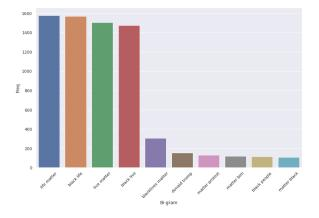


Figure 2: 10 most frequent bi-gram

### References

- Daniel Kwasi Ahorsu, Chung-Ying Lin, Vida Imani, Mohsen Saffari, Mark D Griffiths, and Amir H Pakpour. 2020. The fear of covid-19 scale: development and initial validation. *International journal of mental health and addiction*.
- Yi-Ling Chung, Elizaveta Kuzmenko, Serra Sinem Tekiroglu, and Marco Guerini. 2019. Conancounter narratives through nichesourcing: a multilingual dataset of responses to fight online hate speech. *arXiv preprint arXiv:1910.03270*.
- Thomas Davidson, Dana Warmsley, Michael Macy, and Ingmar Weber. 2017. Automated hate speech detection and the problem of offensive language. In *Proceedings of the International AAAI Conference on Web and Social Media*, volume 11.
- Nemanja Djuric, Jing Zhou, Robin Morris, Mihajlo Grbovic, Vladan Radosavljevic, and Narayan Bhamidipati. 2015. Hate speech detection with comment embeddings. In *Proceedings of the 24th international conference on world wide web*, pages 29–30.
- Paula Fortuna and Sérgio Nunes. 2018. A survey on automatic detection of hate speech in text. ACM Computing Surveys (CSUR), 51(4):1–30.
- Lei Gao and Ruihong Huang. 2017. Detecting on-

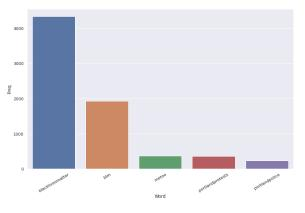


Figure 3: 5 most frequent hashtags

line hate speech using context aware models. *arXiv* preprint arXiv:1710.07395.

- Joshua Garland, Keyan Ghazi-Zahedi, Jean-Gabriel Young, Laurent Hébert-Dufresne, and Mirta Galesic. 2020. Countering hate on social media: Large scale classification of hate and counter speech. *arXiv preprint arXiv:2006.01974*.
- Raul Gomez, Jaume Gibert, Lluis Gomez, and Dimosthenis Karatzas. 2020. Exploring hate speech detection in multimodal publications. In Proceedings of the IEEE/CVF Winter Conference on Applications of Computer Vision, pages 1470–1478.
- Akshita Jha and Radhika Mamidi. 2017. When does a compliment become sexist? analysis and classification of ambivalent sexism using twitter data. In *Proceedings of the second workshop on NLP and computational social science*, pages 7–16.
- Diederik P Kingma and Jimmy Ba. 2014. Adam: A method for stochastic optimization. *arXiv preprint arXiv:1412.6980*.
- Irene Kwok and Yuzhou Wang. 2013. Locate the hate: Detecting tweets against blacks. In *Twenty-seventh AAAI conference on artificial intelligence*.
- Vinod Nair and Geoffrey E Hinton. 2010. Rectified linear units improve restricted boltzmann machines. In *ICML*.
- Chikashi Nobata, Joel Tetreault, Achint Thomas, Yashar Mehdad, and Yi Chang. 2016. Abusive language detection in online user content. In *Proceedings of the 25th international conference on world wide web*, pages 145–153.
- Nedjma Ousidhoum, Zizheng Lin, Hongming Zhang, Yangqiu Song, and Dit-Yan Yeung. 2019. Multilingual and multi-aspect hate speech analysis. *arXiv preprint arXiv:1908.11049*.
- Jeffrey Pennington, Richard Socher, and Christopher D Manning. 2014. Glove: Global vectors for word representation. In *Proceedings of the 2014 conference on empirical methods in natural language processing (EMNLP)*, pages 1532–1543.

- Jing Qian, Anna Bethke, Yinyin Liu, Elizabeth Belding, and William Yang Wang. 2019. A benchmark dataset for learning to intervene in online hate speech. *arXiv preprint arXiv:1909.04251*.
- Mohammadreza Rezvan, Saeedeh Shekarpour, Lakshika Balasuriya, Krishnaprasad Thirunarayan, Valerie L Shalin, and Amit Sheth. 2018. A quality typeaware annotated corpus and lexicon for harassment research. In *Proceedings of the 10th ACM Conference on Web Science*, pages 33–36.
- Manoel Ribeiro, Pedro Calais, Yuri Santos, Virgílio Almeida, and Wagner Meira Jr. 2018. Characterizing and detecting hateful users on twitter. In *Proceedings of the International AAAI Conference on Web and Social Media*, volume 12.
- Koustuv Saha, Eshwar Chandrasekharan, and Munmun De Choudhury. 2019. Prevalence and psychological effects of hateful speech in online college communities. In *Proceedings of the 10th ACM Conference on Web Science*, pages 255–264.
- Zeerak Waseem. 2016. Are you a racist or am i seeing things? annotator influence on hate speech detection on twitter. In *Proceedings of the first workshop on NLP and computational social science*, pages 138–142.
- Caleb Ziems, Bing He, Sandeep Soni, and Srijan Kumar. 2020. Racism is a virus: Anti-asian hate and counterhate in social media during the covid-19 crisis. *arXiv preprint arXiv:2005.12423*.