# 

# DSKReG: Differentiable Sampling on Knowledge Graph for Recommendation with Relational GNN

Yu Wang, Zhiwei Liu, Ziwei Fan {ywang617,zliu213,zfan20}@uic.edu University of Illinois at Chicago USA Lichao Sun lis221@lehigh.edu Lehigh University USA Philip S. Yu psyu@uic.edu University of Illinois at Chicago USA

### ABSTRACT

In the information explosion era, recommender systems (RSs) are widely studied and applied to discover user-preferred information. A RS performs poorly when suffering from the cold-start issue, which can be alleviated if incorporating Knowledge Graphs (KGs) as side information. However, most existing works neglect the facts that node degrees in KGs are skewed and massive amount of interactions in KGs are recommendation-irrelevant. To address these problems, in this paper, we propose Differentiable Sampling on Knowledge Graph for Recommendation with Relational GNN (DSKReG) that learns the relevance distribution of connected items from KGs and samples suitable items for recommendation following this distribution. We devise a differentiable sampling strategy, which enables the selection of relevant items to be jointly optimized with the model training procedure. The experimental results demonstrate that our model outperforms state-of-the-art KG-based recommender systems. The code is available online at https://github.com/YuWang-1024/DSKReG.

# **CCS CONCEPTS**

• Information systems → Collaborative filtering; Recommender systems; Personalization.

### **KEYWORDS**

Recommender Systems, Knowledge Graph, Graph Neural Network

### **ACM Reference Format:**

Yu Wang, Zhiwei Liu, Ziwei Fan, Lichao Sun, and Philip S. Yu. 2021. DSKReG: Differentiable Sampling on Knowledge Graph for Recommendation with Relational GNN. In *Proceedings of the 30th ACM International Conference on Information and Knowledge Management (CIKM '21), November 1–5, 2021, Virtual Event, QLD, Australia.* ACM, New York, NY, USA, 5 pages. https: //doi.org/10.1145/3459637.3482092

### **1** INTRODUCTION

Recommender systems have become essential tools for Internet applications to discover potential users' interests [3, 4, 21, 30, 32].

CIKM '21, November 1-5, 2021, Virtual Event, QLD, Australia

© 2021 Association for Computing Machinery.

ACM ISBN 978-1-4503-8446-9/21/11...\$15.00

https://doi.org/10.1145/3459637.3482092

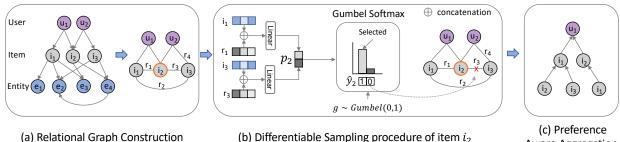
The crucial part in a recommender system is to characterize collaborative signals from user-item interactions, and recommend similar users with correlated items [7, 14, 23]. However, only leveraging user-item interactions spoils recommendation performance when the data suffers cold-start issues [12, 22]. Therefore, existing works [1, 19, 22] propose to incorporate knowledge graphs (KGs) as side information [11], which afford additional semantics among items through intermediate entities, thus alleviating cold-start issues from item perspectives.

Leveraging the information from KGs requires the model aggregating relevant interactions among items for recommendation [5, 22]. The successes of Graph Neural Networks (GNNs) [6, 9, 13, 17, 26] inspire the community designing novel methods for information aggregation. KGCN [20] is one of the pioneering work that adopts GCN [9] layers to aggregate entities in KGs to infer item embeddings. KGNN-LS [19] further extends this idea by assigning user-specific scores on interactions, thus characterizing personalized interests. KGAT [22] employs graph attention layers [17] to aggregate both item and user embeddings from KGs. Moreover, ATBRG [5] constructs sub-graphs from KGs and proposes a relation-aware graph attention layer to adaptively search relevant interactions.

Despite the effectiveness of existing methods, two limitations are still under-explored: 1) node degree skewness and 2) noisy interactions. Node degree skewness refers that the number of edges for nodes in KGs exhibits a power-law distribution [2]. On the one hand, due to large number of nodes with low degrees and insufficient neighbors, a multi-layer GNN aggregation is required to receive high-order information [22]. On the other hand, high-order aggregation for nodes with high degrees leads to exponential growth of their receptive field [29], thus suffering the over-smoothing problem [10, 16]. The second limitation results from massive amount of recommendation-irrelevant interactions in KGs [5]. Existing methods infer item embeddings by aggregating all connected entities in KGs. However, directly aggregating those irrelevant entities has no contributions to the representation learning and even increases computational costs, which degrades the performance.

To address the limitations above, we propose a sampling-based relational GNN to extract recommendation-relevant information from KGs. First, we connect items in KGs according to their intermediate entities and create new relations, such as creating a *co-director* relation if two movies are connected by a common director. We illustrate this process in Figure 1(a). This relational graph construction is inspired by works in heterogeneous graph [24, 27]. In this way, we could explicitly reveal the item relationships. Second, we adopt sampling-based aggregation of neighbors to avoid the exponential growth of neighbor size, thus alleviating the over-smoothing issue.

Permission to make digital or hard copies of all or part of this work for personal or classroom use is granted without fee provided that copies are not made or distributed for profit or commercial advantage and that copies bear this notice and the full citation on the first page. Copyrights for components of this work owned by others than ACM must be honored. Abstracting with credit is permitted. To copy otherwise, or republish, to post on servers or to redistribute to lists, requires prior specific permission and/or a fee. Request permissions from permissions@acm.org.



(b) Differentiable Sampling procedure of item  $i_2$ 



Figure 1: A toy example reflecting the framework of DSKReG. a) We construct user-item graph according to users' collaborative interactions, and construct item-item graph by connecting high-order neighbor items. b) For the item  $i_2$ , we compute the relevance score vector  $p_2$  that consists of scores of neighbor items  $i_1$  and  $i_3$ . Afterwards, we apply Gumbel-Softmax over  $p_2$  to obtain an approximated one-hot encoder  $\hat{y}_2$ . The value of  $\hat{y}_2$  indicates that neighbor item  $i_3$  should be ignored. c) We apply attentive aggregation on relational graph guided by users' preferences.

However, it is rather challenging to devise a suitable sampling method. Most sampling-based GNNs in KG-based recommendation employ uniform sampling [18-20] of neighbors, which is unable to distinguish recommendation-relevant relations. Moreover, existing sampling strategies [6, 25, 31, 33] are independent of the optimization process, which further hinder the end-to-end training manner. RippleNet [18] detachedly samples a fixed-size set of neighbors to infer item embeddings. KGPolicy [25] employs a disjoint reinforcement learning agents to discover high-quality negative examples in KGs. Both methods separate the sampling procedure from the training phase, resulting in a sub-optimal selection of neighbors.

Therefore, we propose a novel model, Differentiable Sampling on Knowledge Graph for Recommendation with Relational GNN (DSKReG). Given an item, we first compute relevance scores of connected items conditioned on their associated relations and node embeddings. Relevance scores are used to sample top-K relevant neighbor items. As such, our model can distinguish the recommendationrelevant items among connected neighbors according to relation and item types. We also adopt Gumbel-Softmax reparameterization trick [8, 28] into the sampling procedure, which approximates the sampling probability from a categorical distribution, thus enabling the sampling procedure to be differentiable. Therefore, the sampling component is optimized jointly with the training objective, thus enjoying an end-to-end fashion.

Our contributions are summarized as follows: 1) We compute relevance scores according to relation and item types for sampling, which can navigate model to select recommendation-relevant items. 2) We devise a differentiable sampling strategy to enable the model to refine the sampling procedure jointly with the model optimization. 3) We conduct experiments on three public datasets, and demonstrate the effectiveness of our model.

### **OUR APPROACH** 2

In this section, we first formulate the problem of knowledge-aware recommendation. Then, we propose the DSKReG framework, which is shown in Figure 1.

### 2.1 **Problem Definition**

The objective of knowledge-aware recommendation is to predict whether user u has interest in item v given historical interactions and the KG. Formally, the historical interactions from a set of users  ${\mathcal U}$  with the set of items  ${\mathcal V}$  are represented as a user-item bipartite graph  $\mathcal{G}_{\mathbf{Y}} = \{(u, y_{uv}, v) | u \in \mathcal{U}, v \in \mathcal{V}\}$ , where  $y_{uv} = 1$  denotes that the user u is interacted with the item v through clicking, purchasing, and etc. The KG consists of item related properties, such as genres, directors, and casts for movies. We format the KG as a directed heterogeneous graph  $\mathcal{G}_{\mathbf{K}} = \{(h, r, t) | h, t \in \mathcal{E}, r \in \mathcal{R}\}$ , such as (James Cameron, isdirectorof, Titanic), where  $\mathcal{E}$  and  $\mathcal{R}$  denote the set of entities and relations respectively. Thus, the knowledge-aware recommendation task can be formalized as follows:

$$\hat{y}_{uv} = \mathcal{F}(u, v | \Theta, \mathcal{G}_{\mathbf{Y}}, \mathcal{G}_{\mathbf{K}}), \tag{1}$$

where  $\hat{y}_{uv}$  is the prediction of user's interest in item v, and  $\mathcal{F}$  is the learned prediction function with weights  $\Theta$ .

### **Relational Neighborhood Construction** 2.2

The node degree skewness limits the pool of available neighbor items for items with scarce connections in a KG. We propose "cointeract" patterns to build up higher order item-item relationships for shortening the path distance between correlated items. Intuitively, those co-interact patterns are important for the recommendation. For example, a user might be interested in books written by the same author. We extract co-interact patterns from input KG  $\mathcal{G}_{\mathbf{K}}$ and construct an item-item co-interact undirected graph  $\mathcal{G}_{co}$  with a new set of co-relations, which is defined as follows:

$$\mathcal{G}_{co} = \{(i_1, r', i_2) | \text{ if } (i_1, r, t) \in \mathcal{G}_{\mathbf{K}} \text{ and } (i_2, r, t) \in \mathcal{G}_{\mathbf{K}} \}, (2)$$

where r' denotes the new "co-r" relationship. Following the navigation of these relations, we connect items that have co-interact patterns and construct the item-item graph as shown in Figure 1(a). In this way, we can connect high-order neighbors directly and avoid exponential growth of the receptive field. We unify both user-item bipartite graph  $G_{\rm Y}$  and item-item co-interact graph  $G_{\rm co}$  into one single graph denoted as relational graph. Thus, we can consider all these relations between users and items for subsequent tasks.

### 2.3 Differentiable Sampling

Here, we introduce the proposed differentiable sampling for neighbors selection. We only illustrate it from item's perspective because it is the same process for users. The relevance of co-interact relationships to recommendation varies across users. For example, same genre has more impacts than co-director. Moreover, co-interact relationships are imbalanced. For example, item-item pairs of codirector are much less than the ones of the same category. This brings up an issue that highly relevant neighbors diminish when the pool of potential neighbors is large. The uniform sampling technique adopted by existing works [19, 20] still fails to tackle this issue. In order to filter out the noise and retain the truly relevant information, we introduce the relation-aware sampling method that assigns weights from relation perspective, as shown in Figure 1(b). The sampling procedure first defines a novel relation-aware relevance score distribution for each item and then samples from it. The relation-aware relevance score distribution of an item *i* on its co-related neighbors  $\mathcal{N}(i)$  is defined as follows:

$$p(v_{i,j} = 1 | \mathbf{w}, b) = \frac{\exp(\mathbf{w}[\mathbf{r}_{ij} | | \mathbf{e}_j] + b)}{\sum_{m \in \mathcal{N}(i)} \exp(\mathbf{w}[\mathbf{r}_{im} | | \mathbf{e}_m] + b)}, \qquad (3)$$

where  $p(v_{i,j} = 1 | \mathbf{w}, b)$  denotes the plausibility of item *j* being relevant to the target item *i*;  $\mathbf{w} \in \mathbb{R}^d$  and  $b \in \mathbb{R}$  are the learnable weight and bias;  $\mathbf{r}_{ij} \in \mathbb{R}^d$  and  $\mathbf{e}_j \in \mathbb{R}^d$  are embeddings of relation and neighbor item respectively, and *d* is the dimension of embeddings. The co-relation and neighbor item together determine its neighbor relevance probability, which emphasizes the necessity of relation-awareness in relevance calculation for the sampling. We apply the same relevance calculation process to users.

Given the calculated relevance distribution, we thus only select top-*K* most relevant items. Selection procedure of previous works [5] is independent of optimization. In other words, the recommendation performance is highly contingent on the result of selection procedure. To make this procedure differentiable and joint with optimization process, we apply the Gumbel-Softmax reparameterization trick. Given a Gumbel noise  $\mathbf{g} \sim Gumbel(0, 1)$ , we can draw a soft categorical sample with the following equation:

$$\hat{\mathbf{y}}_{\mathbf{i}} = \text{Softmax}((\log(\mathbf{p}_{i})) + \mathbf{g})/\tau),$$
 (4)

where  $\mathbf{p}_i \in \mathbb{R}^d$  consists of relevance score  $p(v_{i,j})$  for all the neighbors  $j \in \mathcal{N}(i)$  defined in Eq. (3), and  $\tau$  is the annealing temperature. It has been proved [8, 28] that  $\hat{y}_i$  is approximate to a one-hot encoder as  $\tau$  goes to 0. We repeat the above procedure for *K* times and sum the approximated one-hot encoders. At each time, the relevance score in  $\mathbf{p}_i$  of selected items will be set as 0. In this way, we can obtain a *K*-hot vector representing the top-*K* relevant items selected for subsequent learning procedures.

### 2.4 Preference Aware Aggregation

Besides the factor of relations, we should also consider user preference in the top-*K* neighbor messages propagation process. As users might have different preferences towards various relations, we take the relations into account in the aggregation. The aggregation procedure, as shown in Figure 1(c), infers the embedding of item *i* as follows:

$$\hat{\mathbf{e}}_{i} = \sigma(\mathbf{W}(\mathbf{e}_{i} + \sum_{j \in \mathcal{N}(i)} \phi_{ij}\mathbf{e}_{j}) + b),$$

$$\phi_{ij} = \frac{a_{ij}\exp(\langle \mathbf{e}_{u}, \mathbf{r}_{ij} \rangle)}{\sum_{m \in \mathcal{N}(i)}\exp(\langle \mathbf{e}_{u}, \mathbf{r}_{im} \rangle)},$$
(5)

where  $a_{ij}$  is the *j*-th position value in the *K*-hot vector of the item *i* obtained from sampling procedure, which indicates whether the item *j* is selected as a neighbor of item *i*. The  $\mathbf{e}_u \in \mathbb{R}^d$  is user's embedding. For users, we obtain the inferred user embedding  $\hat{e}_u$  in a similar procedure, but the attentions are calculated using the connected item embeddings.

### 2.5 Prediction and Optimization

We use the dot-product to generate the preference score of user u to item i with the inferred user/item embeddings  $\hat{\mathbf{e}}_u$  and  $\hat{\mathbf{e}}_i$ , respectively. The prediction is calculated as follows:

$$\hat{y}_{ui} = \sigma(\hat{\mathbf{e}}_u^{\mathsf{T}} \hat{\mathbf{e}}_i). \tag{6}$$

We use the pairwise BPR loss [15] to optimize top-*N* recommendation, which is defined as follows:

$$\mathcal{L}_{bpr} = \sum_{(u,i,j) \in \mathcal{D}} -\log\sigma\left(\hat{y}(u,i) - \hat{y}(u,j)\right) + \lambda ||\Theta||_2^2, \qquad (7)$$

where  $\mathcal{D}$  is a set of triplets, each of them is composed of user *u*, an interacted item *i* and one sampled negative item from items that user *u* never interacts with.

### **3 EXPERIMENTS**

In this section, we introduce the experimental settings and compare our model with state-of-the-art methods on three common benchmark recommendation datasets. Then, we perform the ablation study and discuss effects of the model's components.

### 3.1 Experimental Settings

**Datasets.** To evaluate the effectiveness of our model, we perform experiments on three benchmark datasets: Last.FM, BookCrossing and MovieLens-Sub. Last.FM is a set of online listening information from Last.fm website. BookCrossing contains users' ratings of books. MovieLens-Sub comes from a widely used benchmark dataset: MovieLens-1M, which contains users' ratings of movies from MovieLens website. Table 2 provides detail empirical statistics of these datasets. We define the density of a dataset as the division of the number of ratings by the number of users, which indicates the average number of ratings per user. During the empirical study of these datasets, we found the density of original MovieLens-1M is 62.4, which is extremely large compared to other datasets. To make the dataset fit the cold-start scenario, we only randomly chose 10% of all ratings to construct MovieLens-Sub.

**Baselines.** We compare our model with state-of-the-art methods: KGAT [22], KGNN-LS [19], RippleNet [18] and knowledge embedding based method CFKG [1].

### 3.2 Results

To evaluate top-*N* recommendation and preference ranking performance, we use three standard metrics: Recall, Precision, and NDCG.

### **Table 1: Overall Comparison**

		Recall			Precision			NDCG		
Dataset	Model	R@5	R@10	R@20	P@5	P@10	P@20	N@5	N@10	N@20
Last.FM	CFKG	0.0028	0.0069	0.0069	0.0011	0.0011	0.0006	0.0024	0.0042	0.0042
	KGAT	0.0661	0.0996	0.1483	0.0209	0.0174	0.0131	0.0627	0.0781	0.0951
	KGNN-LS	0.0801	0.1297	0.2073	0.0275	0.0229	0.0178	0.0518	0.0705	0.0929
	RippleNet	0.0762	0.0962	0.1313	0.0253	0.0163	0.0114	0.0595	0.0672	0.0776
	DSKReG	0.0870	0.1481	0.2084	0.0298	0.0253	0.0178	0.0621	0.0889	0.1086
	Improvement	8.6%	14.1%	0.5%	8.4%	10.5%	0.0%	-0.9%	13.8%	14.2%
BookCrossing	CFKG	0.0403	0.0403	0.0406	0.0156	0.0078	0.0041	0.0661	0.0661	0.0668
	KGAT	0.0059	0.0141	0.0321	0.0044	0.0046	0.0041	0.0117	0.0170	0.0242
	KGNN-LS	0.0437	0.0528	0.0761	0.0181	0.0119	0.0089	0.0425	0.0455	0.0519
	RippleNet	0.0387	0.0457	0.0596	0.0157	0.0097	0.0070	0.0424	0.0442	0.0485
	DSKReG	0.0506	0.0593	0.0763	0.0201	0.0125	0.0088	0.0722	0.0782	0.0882
	Improvement	15.8%	12.3%	0.2%	11.0%	5.0%	-1.1%	9.2%	18.3%	32.0%
MoiveLens-Sub	CFKG	0.0013	0.0057	0.0086	0.0017	0.0014	0.0010	0.0030	0.0059	0.0076
	KGAT	0.0205	0.0361	0.0699	0.0071	0.0060	0.0059	0.0184	0.0254	0.0386
	KGNN-LS	0.0201	0.0325	0.0678	0.0067	0.0055	0.0058	0.0154	0.0205	0.0313
	RippleNet	0.0246	0.0535	0.1097	0.0089	0.0091	0.0087	0.0175	0.0289	0.0450
	DSKReG	0.0295	0.0618	<u>0.1086</u>	0.0107	0.0107	0.0095	0.0275	0.0432	0.0619
	Improvement	19.9%	15.5%	-1.0%	20.2%	17.6%	9.2%	49.4%	49.5%	37.5%

**Table 2: Dataset Statistics** 

Dataset	# user	# item	# train user	# test user	# rating	density	#entity	#relation	# triples
Last.FM	1,872	3,846	1,872	363	21,173	11.3	9,366	60	15,518
BookCrossing	17,860	14,967	17,860	497	69,873	3.9	77,903	25	151,500
MovieLens-Sub	5,423	2,445	6,036	563	37,858	7.0	125,061	12	539,350

For each dataset, we randomly sample a subset of users for evaluation. Then, we rank the users' preference scores over all items except training items. Finally, we compute the Recall, Precision, and NDCG on top 5, top 10, and top 20 items, respectively.

As Table 1 shows, our model outperforms state-of-the-art methods significantly in most cases. Compared to the strongest baseline model, we manage to improve the performance by 7.73%, 6.2%, and 9.03% on Last.FM on average for Recall, Precision, and NDCG respectively. Similarly, we outperform the best baseline model by 9.43%, 4.97%, and 19.83% on BookCrossing. On the MovieLens-Sub dataset, we improve the performance by 11.47%, 15.60%, and 45.47% respectively. These results indicate the effectiveness of our model. Surprisingly, our model improve the NDCG by a significant margin. Specifically, we improve the NDCG@20 by 14.2%, 32.0%, and 37.5% on three datasets respectively. Since NDCG measures the recommendation quality taking position significance and the number of items into account, these results demonstrate the superiority of our model in recommendation.

## 3.3 Ablation Study

In this section, we perform the ablation study to better understand effects of different components of our model.

The Effect of Relation-aware Sampling. To examine the effect of relation-aware sampling, we compare our model with different sampling strategies. As shown in Figure 2, uniform indicates we randomly select K neighbors for each item; L2 means we use the




Figure 2: Recall@20 using different sampling strategy




Figure 3: Recall@20 with different neighbor size

L2-norm of difference between relation and neighbor item embeddings as the categorical sampling distribution; Inner represents that we use the inner product between relation and item embeddings as sampling probability; We denote the differentiable sampling method using Gumbel-Softmax as GS. The experimental results indicate that the GS outperforms the others on Last.FM and MovieLens-Sub. On BookCrossing, models using L2 distance and Inner product metrics can achieve comparable results with GS. The possible reason is that relations among items in this dataset are relatively simple. As shown in Table 2, BookCrossing has smaller number of relations in the original KG dataset than that in Last.FM, and smaller number of triples than that in MovieLens-Sub. The L2 distance and Inner product metric are sufficient to model the item relations. However, in dealing with complex item relations, GS significantly outperforms the other metrics.

*The Effect of Sampling Size.* To examine the effectiveness of neighbor size, we perform experiments with different *K*, which is the size of the neighborhood after sampling. As shown in Figure 3, the best neighbor size is 8 for Last.FM, BookCrossing, and MovieLens-Sub. This indicates that only a small portion of items are relevant.

Our model can correctly select this valuable information for aggregation, which enables our model to achieve the best performance with only eight neighbors.

## 4 CONCLUSION

In this paper, we proposed a novel framework DSKReG to alleviate the node degree skewness and noisy interactions limitations when tackling KG-based recommendation. DSKReG is a sampling-based relational GNN, which extracts recommendation-relevant information from KGs. We devised a differentiable sampling strategy for DSKReG, which is jointly optimized with the model to learn how to select top-*K* relevant items for aggregation. We conducted experiments on three public dataset to demonstrate the effectiveness of DSKReG in improving the recommendation performance.

### **5** ACKNOWLEDGEMENTS

This work is supported in part by NSF under grants III-1763325, III-1909323, III-2106758, and SaTC-1930941.

### REFERENCES

- Qingyao Ai, Vahid Azizi, Xu Chen, and Yongfeng Zhang. 2018. Learning heterogeneous knowledge base embeddings for explainable recommendation. *Algorithms* 11, 9 (2018), 137.
- [2] Aaron Clauset, Cosma Rohilla Shalizi, and Mark EJ Newman. 2009. Power-law distributions in empirical data. SIAM review 51, 4 (2009), 661–703.
- [3] Ziwei Fan, Zhiwei Liu, Jiawei Zhang, Yun Xiong, Lei Zheng, and Philip S. Yu. 2021. Continuous-Time Sequential Recommendation with Temporal Graph Collaborative Transformer. In Proceedings of the 30th ACM International Conference on Information and Knowledge Management. ACM.
- [4] Ziwei Fan, Zhiwei Liu, Lei Zheng Zheng, Shen Wang, and S. Philip Yu. 2021. Modeling Sequences as Distributions with Uncertainty for Sequential Recommendation. In Proceedings of the 30th ACM International Conference on Information and Knowledge Management. ACM.
- [5] Yufei Feng, Binbin Hu, Fuyu Lv, Qingwen Liu, Zhiqiang Zhang, and Wenwu Ou. 2020. ATBRG: Adaptive Target-Behavior Relational Graph Network for Effective Recommendation. In Proceedings of the 43rd International ACM SIGIR Conference on Research and Development in Information Retrieval. 2231-2240.
- [6] Will Hamilton, Zhitao Ying, and Jure Leskovec. 2017. Inductive representation learning on large graphs. In Advances in neural information processing systems. 1024–1034.
- [7] Xiangnan He, Lizi Liao, Hanwang Zhang, Liqiang Nie, Xia Hu, and Tat-Seng Chua. 2017. Neural collaborative filtering. In Proceedings of the 26th international conference on world wide web. 173–182.
- [8] Eric Jang, Shixiang Gu, and Ben Poole. 2016. Categorical reparameterization with gumbel-softmax. arXiv preprint arXiv:1611.01144 (2016).
- [9] Thomas N Kipf and Max Welling. 2016. Semi-supervised classification with graph convolutional networks. arXiv preprint arXiv:1609.02907 (2016).
- [10] Qimai Li, Zhichao Han, and Xiao-Ming Wu. 2018. Deeper insights into graph convolutional networks for semi-supervised learning. In *Proceedings of the AAAI Conference on Artificial Intelligence*, Vol. 32.

- [11] Ye Liu, Yao Wan, Lifang He, Hao Peng, and Philip S Yu. 2020. KG-BART: Knowledge Graph-Augmented BART for Generative Commonsense Reasoning. arXiv preprint arXiv:2009.12677 (2020).
- [12] Zhiwei Liu, Ziwei Fan, Yu Wang, and Philip S. Yu. 2021. Augmenting Sequential Recommendation with Pseudo-Prior Items via Reversely Pre-training Transformer. In Proceedings of the 44th International ACM SIGIR Conference on Research and Development in Information Retrieval.
- [13] Zhiwei Liu, Mengting Wan, Stephen Guo, Kannan Achan, and Philip S Yu. 2020. BasConv: Aggregating Heterogeneous Interactions for Basket Recommendation with Graph Convolutional Neural Network. In Proceedings of the 2020 SIAM International Conference on Data Mining. SIAM, 64–72.
- [14] Zhiwei Liu, Lei Zheng, Jiawei Zhang, Jiayu Han, and S Yu Philip. 2019. JSCN: Joint spectral convolutional network for cross domain recommendation. In 2019 IEEE International Conference on Big Data (Big Data). IEEE, 850–859.
- [15] Steffen Rendle, Christoph Freudenthaler, Zeno Gantner, and Lars Schmidt-Thieme. 2012. BPR: Bayesian personalized ranking from implicit feedback. arXiv preprint arXiv:1205.2618 (2012).
- [16] Yu Rong, Wenbing Huang, Tingyang Xu, and Junzhou Huang. 2019. Dropedge: Towards deep graph convolutional networks on node classification. arXiv preprint arXiv:1907.10903 (2019).
- [17] Petar Veličković, Guillem Cucurull, Arantxa Casanova, Adriana Romero, Pietro Lio, and Yoshua Bengio. 2017. Graph attention networks. arXiv preprint arXiv:1710.10903 (2017).
- [18] Hongwei Wang, Fuzheng Zhang, Jialin Wang, Miao Zhao, Wenjie Li, Xing Xie, and Minyi Guo. 2018. Ripplenet: Propagating user preferences on the knowledge graph for recommender systems. In Proceedings of the 27th ACM International Conference on Information and Knowledge Management. 417–426.
- [19] Hongwei Wang, Fuzheng Zhang, Mengdi Zhang, Jure Leskovec, Miao Zhao, Wenjie Li, and Zhongyuan Wang. 2019. Knowledge-aware graph neural networks with label smoothness regularization for recommender systems. In Proceedings of the 25th ACM SIGKDD International Conference on Knowledge Discovery & Data Mining. 968–977.
- [20] Hongwei Wang, Miao Zhao, Xing Xie, Wenjie Li, and Minyi Guo. 2019. Knowledge graph convolutional networks for recommender systems. In *The world wide web* conference. 3307–3313.
- [21] Jizhe Wang, Pipei Huang, Huan Zhao, Zhibo Zhang, Binqiang Zhao, and Dik Lun Lee. 2018. Billion-scale commodity embedding for e-commerce recommendation in alibaba. In Proceedings of the 24th ACM SIGKDD International Conference on Knowledge Discovery & Data Mining. 839–848.
- [22] Xiang Wang, Xiangnan He, Yixin Cao, Meng Liu, and Tat-Seng Chua. 2019. Kgat: Knowledge graph attention network for recommendation. In Proceedings of the 25th ACM SIGKDD International Conference on Knowledge Discovery & Data Mining. 950–958.
- [23] Xiang Wang, Xiangnan He, Meng Wang, Fuli Feng, and Tat-Seng Chua. 2019. Neural graph collaborative filtering. In Proceedings of the 42nd international ACM SIGIR conference on Research and development in Information Retrieval. 165–174.
- [24] Xiao Wang, Houye Ji, Chuan Shi, Bai Wang, Yanfang Ye, Peng Cui, and Philip S Yu. 2019. Heterogeneous graph attention network. In *The World Wide Web Conference*. 2022–2032.
- [25] Xiang Wang, Yaokun Xu, Xiangnan He, Yixin Cao, Meng Wang, and Tat-Seng Chua. 2020. Reinforced Negative Sampling over Knowledge Graph for Recommendation. In *Proceedings of The Web Conference 2020*. 99–109.
- [26] Yu Wang, Yuesong Shen, and Daniel Cremers. 2021. Explicit Pairwise Factorized Graph Neural Network for Semi-Supervised Node Classification. In Proceedings of the 37th Conference on Uncertainty in Artificial Intelligence (UAI).
- [27] Xiaokai Wei, Zhiwei Liu, Lichao Sun, and Philip S Yu. 2018. Unsupervised meta-path reduction on heterogeneous information networks. arXiv preprint arXiv:1810.12503 (2018).
- [28] Sang Michael Xie and Stefano Ermon. 2019. Reparameterizable subset sampling via continuous relaxations. arXiv preprint arXiv:1901.10517 (2019).
- [29] Keyulu Xu, Chengtao Li, Yonglong Tian, Tomohiro Sonobe, Ken-ichi Kawarabayashi, and Stefanie Jegelka. 2018. Representation learning on graphs with jumping knowledge networks. In *International Conference on Machine Learn*ing, PMLR, 5453–5462.
- [30] Liangwei Yang, Zhiwei Liu, Yingtong Dou, Jing Ma, and Philip S. Yu. 2021. ConsisRec: Enhancing GNN for Social Recommendation viaConsistent Neighbor Aggregation. Proceedings of the 44th international ACM SIGIR conference on Research and development in information retrieval.
- [31] Hanqing Zeng, Hongkuan Zhou, Ajitesh Srivastava, Rajgopal Kannan, and Viktor Prasanna. 2019. Graphsaint: Graph sampling based inductive learning method. arXiv preprint arXiv:1907.04931 (2019).
- [32] Lei Zheng, Ziwei Fan, Chun-Ta Lu, Jiawei Zhang, and Philip S. Yu. 2019. Gated Spectral Units: Modeling Co-Evolving Patterns for Sequential Recommendation. In ACM SIGIR. Association for Computing Machinery, New York, NY, USA, 1077–1080.
- [33] Difan Zou, Ziniu Hu, Yewen Wang, Song Jiang, Yizhou Sun, and Quanquan Gu. 2019. Layer-dependent importance sampling for training deep and large graph convolutional networks. arXiv preprint arXiv:1911.07323 (2019).