# Mapping as a probe for heating suppression in periodically driven quantum many-body systems

Etienne Wamba<sup>1,2,3,4</sup>, Axel Pelster<sup>1</sup>, James R. Anglin<sup>1\*</sup>

1 State Research Center OPTIMAS and Fachbereich Physik, Technische Universität Kaiserslautern, 67663 Kaiserslautern, Germany

2 Faculty of Engineering and Technology, University of Buea, P.O. Box 63 Buea, Cameroon

3 STIAS, Wallenberg Research Centre at Stellenbosch University, Stellenbosch 7600, South

Africa

4 International Center for Theoretical Physics, 34151 Trieste, Italy \* anglin@rhrk.uni-kl.de

August 17, 2021

# <sup>1</sup> Abstract

Experiments on periodically driven quantum systems have effectively realized 2 quasi-Hamiltonians, in the sense of Floquet theory, that are otherwise inaccessi-3 ble in static condensed matter systems. Although the Floquet quasi-Hamiltonians 4 are time-independent, however, these continuously driven systems can still suf-5 fer from heating due to a secular growth in the expectation value of the time-6 dependent physical Hamiltonian. Here we use an exact space-time mapping to 7 construct a class of many-body systems with rapid periodic driving which we 8 nonetheless prove to be completely free of heating, by mapping them exactly onto 9 time-independent systems. The absence of heating despite the periodic driving 10 occurs in these cases of harmonically trapped dilute Bose gas because the driving 11 is a certain periodic but anharmonic modulation of the gas's two-body contact 12 interaction, at a particular frequency. Although we prove that the absence of 13 heating is exact within full quantum many-body theory, we then use mean-field 14 theory to simulate 'Floquet heating spectroscopy' and compute the heating rate 15 when the driving frequency is varied away from the critical value for zero heating. 16 In both weakly and strongly non-linear regimes, the heating rate as a function of 17 driving frequency appears to show a number of Fano resonances, suggesting that 18 the exactly proven absence of heating at the critical frequency may be explained 19 in terms of destructive interferences between excitation modes. 20

2	1	

# 22 Contents

1	Intr	oduction	2
<b>2</b>	Maj	oping and driving	4
	2.1	Mapping identities	4
	2.2	Driving without heating	5
	2.3	Mapping of times	7
	2	<ol> <li>Map</li> <li>2.1</li> <li>2.2</li> </ol>	<ol> <li>Introduction</li> <li>Mapping and driving         <ol> <li>Mapping identities</li> <li>Driving without heating</li> <li>Mapping of times</li> </ol> </li> </ol>

	2.4	Why the absence of heating?	8
3	3 Mapping and driving in mean-field theory		
	3.1	Numerical experiments with a pair of evolutions	8
	3.2	Mapping the two numerical experiments	8
	3.3	How is heating avoided?	10
<b>4</b>	Hea	ting rate and suppression	10
	4.1	Numerical method for estimating heating	10
	4.2	Heating rate for different interaction strengths	12
	4.3	Heating rate for different driving frequencies: heating avoidance and hidden	
		adiabaticity	12
<b>5</b>	Maj	oping interaction modulation to trap modulation	16
	5.1	Mapping to experiments with constant interaction strength	16
	5.2	Mapping the mean-field energy	17
	5.3	Absence of Bose fireworks from intermittent anti-trapping	18
6	Cor	clusion and outlook	19
Re	efere	nces	20
	4 5 6	<ul> <li>3 Maj         <ul> <li>3.1                 <ul></ul></li></ul></li></ul>	<ul> <li>3 Mapping and driving in mean-field theory</li> <li>3.1 Numerical experiments with a pair of evolutions</li> <li>3.2 Mapping the two numerical experiments</li> <li>3.3 How is heating avoided?</li> <li>4 Heating rate and suppression</li> <li>4.1 Numerical method for estimating heating</li> <li>4.2 Heating rate for different interaction strengths</li> <li>4.3 Heating rate for different driving frequencies: heating avoidance and hidden adiabaticity</li> <li>5 Mapping interaction modulation to trap modulation</li> <li>5.1 Mapping to experiments with constant interaction strength</li> <li>5.2 Mapping the mean-field energy</li> <li>5.3 Absence of Bose fireworks from intermittent anti-trapping</li> </ul>

45

# 46 1 Introduction

If a quantum Hamiltonian depends on time periodically, then the system possesses a discrete 47 time translation symmetry, analogous to the discrete spatial translation symmetry of a lattice 48 potential. Analogous to Bloch waves, the periodically driven system allows a complete set 49 of solutions to the time-dependent Schrödinger equation, which have the form of a quasi-50 energy phase factor times a time-periodic wave function. The Fourier series components of 51 the periodic wave function obey time-independent Schrödinger equations, and in this sense 52 periodic driving can effectively realize new time-independent Hamiltonians [1–3]. The growing 53 subject of *Floquet engineering* [4–10] seeks to exploit this possibility to simulate exotic many-54 body dynamics that is not found in static condensed matter systems [11–13], in order to 55 answer fundamental questions or develop technological applications. Floquet engineering is 56 now a widespread tool in the realm of ultracold quantum gases [14–20]. Among many other 57 utilizations, it may allow achieving the Mott-insulator-to-superfluid transition of two-species 58 hardcore bosons [21]. 59

The initial states that can actually be prepared in a driven system, however, may be limited by the actual time-dependent Hamiltonian rather than by the corresponding Floquet effective Hamiltonian, because it is still the time-dependent Hamiltonian which actually determines the system's time evolution. Measurable observables likewise evolve under the actual timedependent Hamiltonian. Even though the Floquet effective Hamiltonian is time-independent, therefore, it is a generic problem for Floquet engineering that a continuously driven system typically suffers from heating [20, 22–26]. For initial quantum states that can be prepared in experiments, the physical energy of the system, *i.e.* the expectation value of the actual timedependent Hamiltonian, may not merely be periodic and bounded, but may grow secularly

<sup>69</sup> over long times. This long-term heating may mask the more interesting phenomena which

<sup>70</sup> are the target of Floquet engineering.

In a Fermi-Hubbard system [27], deviations from the expected behavior in the effective 71 Hamiltonian may clearly arise for long modulation times when heating processes dominate. 72 For quantum critical systems described at low energy by a conformal field theory, multiple 73 dynamical regimes clearly occur depending on the drive frequency. For slow driving and long 74 times, the system becomes unstable and heats up to infinite temperature. In the limit where 75 the driving frequency is much faster than any natural frequencies of the problem, one can use 76 the Magnus expansion to find an appropriate Floquet Hamiltonian which is robust against 77 heating [3]. In some cases interference effects have also been shown to limit heating [25, 28]. 78 Further examples showing ways to avoid heating by periodic driving are, however, of interest. 79 One technique, which has vielded exact results in many-body theory, is the use of space-80 time mappings to relate non-trivial systems to simpler ones. This approach has been ap-81 plied to quantum gases in various special regimes of inter-particle interaction or dimen-82 sions [29–31]. In these cases the mappings have been performed by constructing exact non-83 trivial time-dependent many-body wave functions from simpler wave functions that were 84 previously known, by appropriately transforming space and time coordinates. In general the 85 previous use of space-time mappings in many-body theory has been restricted to looking for 86 exact solutions in special cases. In a recent work, however, we showed that beyond the use 87 of space-time mappings for exact solution, a much more general kind of exact mapping turns 88 out to be possible between pairs of many-body time evolutions [32]. Even though the ex-89 act solutions may no longer be available for either evolution, the mapping between the two 90 potentially very different evolutions remains exact. And in Ref [33], it was shown that that 91 this intriguing mapping between many-body quantum systems can even be extended to open 92 systems. 93

In the present paper, we apply our mapping to address the heating problem of Floquet 94 engineering in quantum many-body systems. The structure of the paper is as follows: Sec-95 tion 2 reviews the quantum field mapping scheme for dilute quantum gases and uses it to 96 construct a class of periodic modulations of the interaction strength, which must have exactly 97 zero heating, because they can be mapped onto a time-independent system. Such a class is 98 discussed in section 3 with a detailed example, where the evolution of a quantum gas with 99 periodically driven interactions in a static harmonic trap is mapped onto the evolution of the 100 gas with un-driven interaction in a (different) static harmonic trap. 101

Our main results begin in section 4, where we shift attention away from the exact mapping 102 to investigate why heating vanishes in this special case, by examining a larger class of peri-103 odic modulations which includes our special zero-heating case, but should otherwise exhibit 104 heating. In particular we consider a quasi-one-dimensional Bose gas in a harmonic trap, with 105 contact interactions of periodically modulated strength; since exact solutions of the full quan-106 tum problem are unavailable, we fall back on Gross-Pitaevskii mean-field theory. Mean-field 107 theory reproduces the exact quantum many-body result of zero heating at a critical modula-108 tion frequency (double the trap frequency), but also allows us to compute heating rates for 109 a range of different driving frequencies, in different regimes of both driving amplitude and 110 interaction strength. We find Fano-like resonances in the heating rate, suggesting a generic 111 mechanism for heating suppression in Floquet systems. 112

<sup>113</sup> In Section 5 we then apply our mapping to the cases with heating, mapping experiments

with modulated interactions in static traps onto experiments with constant interactions in modulated traps. Here our results are more cautionary: plausible arguments based on the modulated-trap version of the experiments may predict dramatic 'Bose fireworks' heating in cases where it does *not* in fact occur, at least in mean-field theory. Section 6 concludes the work and draws some perspectives.

# <sup>119</sup> 2 Mapping and driving

In this section we review the exact mapping identities of [32] and [33] and use them to construct a rapidly driven system which has zero heating because it is only a spacetime transformation of an undriven system. Although the mapping is also applicable for general two-particle interactions [32], we focus here on systems of dilute Bose gas with contact interactions.

## 124 2.1 Mapping identities

<sup>125</sup> Consider a quantum gas in D dimensions with particles of mass M subject to contact two-<sup>126</sup> body interactions. Evolution of the gas is described in the Heisenberg picture of quantum <sup>127</sup> dynamics by a time-dependent quantum field operator  $\hat{\psi}(\mathbf{r}, t)$  that satisfies the Heisenberg <sup>128</sup> equation of motion

$$i\hbar\frac{\partial}{\partial t}\hat{\psi} = -\frac{\hbar^2}{2M}\nabla^2\hat{\psi} + V(\mathbf{r},t)\hat{\psi} + g(t)\hat{\psi}^{\dagger}\hat{\psi}^2 , \qquad (1)$$

where  $V(\mathbf{r}, t)$  denotes the trapping potential, and g(t) stands for the two-particle interaction strength. Highly controllable time-dependent interactions are routinely achieved in current quantum gas laboratories, for example via Feshbach resonance management [34–38]. Experiments with time-dependent interactions are currently of high interest in investigating non-equilibrium many-body evolutions [39–41].

Our spacetime mapping identities is the following. If  $\hat{\psi}_A(\mathbf{r},t)$  is a solution to (1) for potential  $V = V_A(\mathbf{r},t)$  and interaction strength  $g(t) = g_A(t)$ , then the following  $\hat{\psi}_B(\mathbf{r},t)$  is a solution for the following  $V = V_B$  and  $g = g_B$ :

$$\hat{\psi}_B(\mathbf{r},t) = e^{-\frac{iM}{2\hbar}\frac{\dot{\lambda}}{\lambda}r^2}\lambda^{D/2}\hat{\psi}_A(\lambda\mathbf{r},\tau(t))$$

$$V_B(\mathbf{r},t) = \lambda^2 V_A(\lambda\mathbf{r},\tau(t)) + \frac{Mr^2}{2}\lambda^3 \left(\frac{1}{\lambda^2}\frac{d}{dt}\right)^2 \lambda$$

$$g_A(t) \mapsto g_B(t) = \lambda(t)^{2-D}g_A(\tau(t))$$

$$\tau(t) = \int_0^t \lambda(t')^2 dt' , \qquad (2)$$

where  $\lambda = \lambda(t)$  is an arbitrary function subject only to the constraints  $\lambda(0) = 1$ ,  $\dot{\lambda}(0) = 0$ , for 137  $\dot{\lambda}(t) \equiv d\lambda/dt$ . If we impose the Heisenberg-picture initial condition  $\psi_A(\mathbf{r},0) = \psi_B(\mathbf{r},0)$  then 138 the two time-dependent field operators  $\hat{\psi}_{A,B}$  describe two different experiments on a dilute 139 Bose gas prepared in the same initial state. Since  $V_A$  and  $V_B$  as well as  $g_A$  and  $g_B$  can easily 140 be quite different, the A and B experiments can involve very different manipulations of the 141 gas sample. Nonetheless the two second-quantized destruction fields are exactly related by 142 this simple mapping, which involves a time- and space-dependent phase factor and a rescaling 143 of space, and which relates the two experiments at different times, such that  $t_A = \tau(t_B)$ . 144

Any possible experimental observables can be represented as expectation values of *N*-point functions of the second-quantized field operators,

$$F_{\rm ex}(\mathbf{R}, \mathbf{R}', t) = \left\langle \prod_{j=1}^{N} \hat{\psi}_{\rm ex}^{\dagger}(\mathbf{r}'_{j}, t) \prod_{j=1}^{N} \hat{\psi}_{\rm ex}(\mathbf{r}_{j}, t) \right\rangle,$$
(3)

where the subscript ex refers to any of the experiments A and B. The mapping between the quantum fields relates the N-point functions to each other as follows:

$$F_B(\mathbf{R}, \mathbf{R}', t) = \lambda^{ND} e^{-\frac{iM}{2\hbar} \frac{\lambda}{\lambda} \sum_{j=1}^{N} (r_j^2 - r_j'^2)} F_A(\lambda \mathbf{R}, \lambda \mathbf{R}', \tau(t)),$$
(4)

where  $t \equiv t_B$ ,  $\tau(t) \equiv t_A$ . Thus the mapping truly implies that either of the two experiments is a perfect analog simulation of the other one, with any measurements at any times in one experiment corresponding, according to (4), to measurements at corresponding (different!) times in the other experiment. The mapping identities for field operators, trapping potentials, interaction strengths and N-point functions hold for any initial state of the system, pure or mixed and no matter how far from equilibrium it is, as long as the initial state is the same in both experiments A and B.

One practical application of the mapping, as indicated in [32], is to use it to simulate 156 a more difficult experiment B exactly by mapping to it from a technically more feasible 157 experiment A. An example given in [32] was a mapping between an A in which the harmonic 158 trap is simply turned off (a ballistic expansion experiment) and a B in which the contact 159 interaction strength is ramped to infinity. The mapping is valid, however, for arbitrary  $\lambda(t)$ . 160 With periodic  $\lambda(t)$ , therefore, one can effectively achieve more complex periodically driven 161 experiments, for instance with periodic modulation of the interaction strength, by performing 162 only simpler ones, in which for example only the trapping potential is varied. 163

In this paper we will begin with the most trivial limit of this application: the effective realization of a periodically driven experiment B from a *time-independent* experiment A. The point of this especially simple mapping is not just that a time-independent experiment is easier than a time-dependent one: it is that in a time-independent experiment there can be no secular heating, and so therefore any experiment which can be mapped exactly onto a time-independent one according to (2) must also avoid secular heating, even if it includes driving.

## 171 2.2 Driving without heating

Any particular mapping between two experiments A and B is defined by the arbitrary function  $\lambda(t)$  of Eqs. (2). A concrete example, which as we will see will map an undriven evolution in A onto an experiment B with periodic driving in the contact interaction strength  $g_B(t)$ , is

$$\lambda(t) = \frac{1}{\sqrt{\frac{1-\gamma^2}{2}\cos(2\omega t) + \frac{1+\gamma^2}{2}}},$$
(5)

where  $\omega$  and  $\gamma$  are arbitrary constants, taken as positive without loss of generality.

This  $\lambda(t)$  is periodic in time, with  $\lambda(n\pi/\omega) = 1$ ,  $\dot{\lambda}(n\pi/\omega) = 0$  for all integer *n*. The general mapping (2) thus implies that

$$\hat{\psi}_A(\mathbf{r},\tau(\frac{n\pi}{\omega})) = \hat{\psi}_B(\mathbf{r},\frac{n\pi}{\omega}) , \qquad (6)$$

Submission

<sup>178</sup> so that all possible observables in experiment A at times  $t_A = \tau (n\pi/\omega) = \gamma^{-1}n\pi/\omega$  will <sup>179</sup> exactly coincide with those in experiment B at times  $t_B = n\pi/\omega$ . If there is no secular <sup>180</sup> heating in experiment A, therefore, there cannot be any secular heating in experiment B.

<sup>181</sup> To ensure that there is no secular heating in experiment A, we simply choose

$$V_A = \gamma^2 \frac{M\omega^2 |\mathbf{r}|^2}{2} \tag{7}$$

for the same arbitrary  $\gamma$  and  $\omega$  that appear in  $\lambda(t)$ , and select any *time-independent* contact interaction strength  $g_A = g_0$ . This makes the Hamiltonian for the gas in experiment A completely time-independent. The mapping (2), however, yields

$$V_B = \frac{M\omega^2 |\mathbf{r}|^2}{2} \tag{8}$$

$$g_B(t) = g_A \lambda(t)^{2-D} . (9)$$

Experiment B thus also has a static harmonic trap with frequency  $\omega_B = \omega$ , generally different (since  $\gamma$  can be anything) from the trap frequency  $\omega_A = \gamma \omega$  in experiment A. In experiment B, however, the contact interaction strength  $g_B(t)$  is time-dependent whenever  $\gamma \neq 1$  and the effective dimensionality of the trapped gas is  $D \neq 2$ .

In particular  $g_B(t)$  is anharmonically modulated (except for the degenerate case  $\gamma = 1$ ) with frequency  $2\omega = 2\omega_B$  and with an amplitude that depends on  $\gamma$ , as illustrated for the case  $\gamma = 1.5$  in Fig. 1. For a quasi-1D Bose gas (D = 1) we have simply  $g_B(t) = g_0\lambda(t)$ when  $g_A = g_0$  is constant; the time average of the interaction strength felt by the atoms in experiment B is

$$\langle g_B \rangle = \frac{\omega_B}{\pi} \int_0^{\pi/\omega_B} g_A \lambda(t) \, dt = \frac{2}{\pi} g_A \mathcal{K}(1 - \gamma^2), \tag{10}$$

where K denotes the complete elliptic integral of the first kind. The interaction strength  $g_B(t)$  oscillates in time around  $\langle g_B \rangle$ , as in Fig. 1(b). This specific time dependence of  $g_B(t)$ is naturally an experimental challenge to realize precisely but the experimental technology to achieve it for trapped ultracold gases certainly exists.

In spite of this possibly (depending on  $\gamma$ ) strong modulation of  $g_B(t)$ , however, the exact 198 quantum field mapping of (2) ensures that all observables in experiments A and B are always 199 related, at the different times  $t_B = t$  and  $t_A = \tau(t)$ , by the simple scaling relation (4), which 200 in particular reduces to identity after every driving period. If the shared initial state of the 201 two experiments is time-independent in A, then the time-dependent state in B will simply 202 oscillate forever periodically. Regardless of the initial state, the evolution in A will obviously 203 conserve energy, and since the mapping between the two systems is periodic, there can never 204 be any secular growth in the energy in B. 205

The particular form of  $\lambda(t)$  chosen in (5) is a convenient example because according to (2) 206 it yields a time-independent  $V_B$ , so that only the interaction is modulated in experiment B. 207 With a generic periodic  $\lambda(t)$  the time-independent experiment A would be mapped onto a class 208 of B experiments with arbitrary periodic driving in  $g_B(t)$ , but with a simultaneous modulation 209 of  $V_B(t)$  that has to be synchronized non-trivially with  $q_B(t)$ , in accordance with (2). Our 210 mapped B experiments with exactly no heating are thus always quite special cases of periodic 211 driving; we continue with (5) and its static  $V_B$  for the rest of this paper simply because the 212 cases with time-dependent  $V_B$  are equally special and more complicated to describe. 213

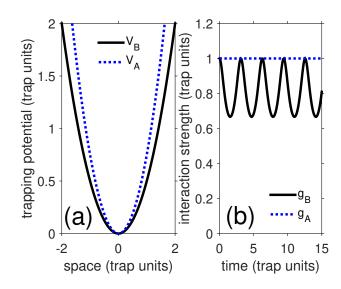


Figure 1: Sketch of (a) trapping potentials  $V_B = M\omega_B^2 x^2/2$  and  $V_A = M\gamma^2 \omega_B^2 x^2/2$  over space x, and (b) interaction strengths in both experiments A and B over time t according to Eq. (8). The time is measured in the trap units of Experiment B. Experiment A is a static evolution as both the trap and interaction strengths are kept constant in time. In experiment B, while the harmonic trap is static, the scattering length is periodically driven in time in such a way that the interaction strength is modulated with driving frequency  $2\omega_B$ . We used  $\gamma = 1.5$  and  $g_A = 1$ , which yields  $\langle g_B \rangle \approx 0.8$ .

### 214 2.3 Mapping of times

We will describe our evolutions in the time  $t = t_B$  of experiment B, but it is straightforward to derive the corresponding time in experiment A. From Eqs. (2), we find

$$t_A = \frac{\tan^{-1}[\gamma \tan(\omega_B t_B)] + n_B \pi}{\gamma \omega_B}, \qquad (11)$$

where  $n_B = \lfloor \frac{2\omega_B t_B + \pi}{2\pi} \rfloor$ , with  $\lfloor \dots \rfloor$  denoting the floor function. Inversely, then we also have

$$t_B = \frac{\arctan[\gamma^{-1}\tan(\omega_A t_A)] + n_A \pi}{\gamma^{-1}\omega_A}, \qquad (12)$$

where  $n_A = \lfloor \frac{2\omega_A t_A + \pi}{2\pi} \rfloor$ . Inserting (12) into (5), we can express the factor  $\lambda(t)$  in terms of the time in experiment B as  $\lambda(t(\tau)) =: \tilde{\lambda}(\tau) \equiv \tilde{\lambda}(t_A)$ 

$$\tilde{\lambda}(t_A) = \sqrt{\frac{1-\gamma^{-2}}{2}\cos(2\omega_A t_A) + \frac{1+\gamma^{-2}}{2}}.$$
(13)

The reciprocal relationship between  $\lambda$  in (5) and  $\tilde{\lambda}$  in (13) is generic for the spacetime mapping (2): the inverse mapping from B back to A is always simply the mapping with  $\lambda \to 1/\lambda$  and  $t_A$  and  $t_B$  exchanged.

# 223 2.4 Why the absence of heating?

Our mapping has thus already shown the existence of a class of special cases of periodically 224 driven quantum many-body systems with exactly no secular heating. Our further goal in this 225 paper is to shed light on the mechanism by which these special cases avoid heating, since 226 this mechanism will likely operate to some degree in a much broader range of cases of driving 227 and is therefore of general interest. Since we cannot actually solve the full quantum many 228 body problem, however, we will proceed to investigate dynamical mechanisms for avoidance 229 of heating within Gross-Pitaevskii mean-field theory for the quasi-one-dimensional (quasi-230 ) condensed Bose gas with weak contact interactions. It is straightforward to show [32] that 231 the mapping (2), which is exact in the Heisenberg picture of the full quantum theory, is also 232 valid in the corresponding mean-field theory. 233

# <sup>234</sup> 3 Mapping and driving in mean-field theory

We illustrate concretely how the mapping between the time-independent and periodically driven experiments works within 1D mean-field theory for condensed bosons.

## <sup>237</sup> 3.1 Numerical experiments with a pair of evolutions

We consider as a sample quantum gas a cigar-shaped (to the point of being quasi-onedimensional) Bose-Einstein condensate that is described with a *c*-number field  $\psi(x,t)$ , the condensate wave function, governed by a Gross-Pitaevskii (GP) equation which is the meanfield counterpart of the Heisenberg equation (1),

$$i\hbar\frac{\partial}{\partial t}\psi = -\frac{\hbar^2}{2M}\frac{\partial^2}{\partial x^2}\psi + \frac{M[\omega(t)]^2x^2}{2}\psi + g(t)|\psi|^2\psi.$$
(14)

The interparticle interaction is constant and the gas is confined in a harmonic trap with trap frequency  $\omega(t)$  as sketched in Fig. 1(a). In order to solve the GP equation numerically, we prepare the initial state within the Thomas-Fermi regime using imaginary time relaxation. The same initial state will be used for both experiments A and B.

In experiment A the un-driven system will simply remain in its initial ground state forever, 246 while in experiment B the interaction strength is periodically modulated according to Eq. (8); 247 as one could anticipate the gas density profile will not remain constant in B, since in B the 248 Hamiltonian is periodically time-dependent. The implication of our mapping, however, is 249 that all that will happen in B is a collective breathing mode, of which the amplitude will 250 remain constant forever with zero secular growth. Without invoking our mapping, but simply 251 numerically solving the Gross-Pitaevskii equation for B with the initial state as in A, we 252 indeed obtain just such a breathing: see Fig. 2(b). 253

## <sup>254</sup> 3.2 Mapping the two numerical experiments

We now directly confirm that experiments A and B as shown in Fig. 2 are mapped onto each other by (2) with the operator fields  $\hat{\psi}_{A,B}$  replaced by the c-number order parameters  $\psi_{A,B}$ . Figure 3 shows the correspondingly obtained densities  $|\psi_B(x,t)|^2_{\text{map}}$  and  $|\psi_A(x,t)|^2_{\text{map}}$ obtained by mapping the densities  $|\psi_A(x,t)|^2$  and  $|\psi_B(x,t)|^2$  given by the Gross-Pitaevskii evolution that were displayed in panels (a) and (b) of Fig. 2. Comparing Figs. 2 and 3, it is

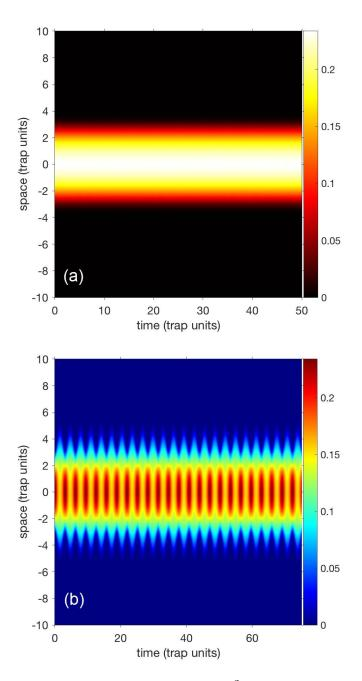


Figure 2: Density evolution in space and time  $|\psi(x,t)|^2$  in two different experiments, namely (a) a static problem A and, (b) a Floquet problem B. In experiment A, we used the trapping frequency  $\omega_A = 1.5\omega$  and the interaction strength  $g_A = g_0 = 1.0$ . In experiment B, the trapping frequency is  $\omega_B = \omega$  and the interaction strength  $g_B(t) = g_0\lambda(t)$  for  $\lambda(t)$  given by (5) with  $\gamma = 1.5$ . The time is measured in units of  $1/\omega$  and position in units of the corresponding trap length.

<sup>&</sup>lt;sup>260</sup> impossible to tell that the plots have not just been swapped for each other. The mapping is <sup>261</sup> exact.

The mapping is however not trivial. The space and time axes in both plots, along with the density scales, have been transformed according to (2) and its inverse. Note in particular the difference of the time spans in panels (a) and (b). At the end of the displayed experiments, we have  $t_A \equiv 50$  and  $t_B \equiv 75$  in the same trap-B-based natural units, as is readily obtained from Eq. (11).

## <sup>267</sup> 3.3 How is heating avoided?

The complete absence of heating in this special one-parameter family of periodic driving experiments, with the interaction strength modulated at exactly twice the static trap frequency and with a very particular  $\gamma$ -dependent anharmonic time dependence, makes this special case interesting. It shows by example that secular heating can be avoided. In itself it is a mere curiosity, though. The more generally interesting phenomenon which this special case may reveal is the dynamical mechanism of heating avoidance, since this mechanism can be expected to operate, with greater or lesser effect, in a wide range of cases.

We therefore expand our attention now to a wider range of periodically driven experiments, beyond those which lack heating because they map onto undriven experiments. In particular we consider experiments of the same form as our previous experiment B for D = 1 as above, and in which the temporal modulation of g(t) has the same anharmonic form (5,8) as in our mapped B experiments, but now with an arbitrary driving frequency:

$$g(t) = g_0 \left(\frac{1+\gamma^2}{2} + \frac{1-\gamma^2}{2}\cos(\nu\omega t)\right)^{-1/2}$$
(15)

for arbitrary real  $\gamma$ ,  $g_0$ , and  $\nu$ . Our mapping results so far show that there will be no heating for  $\nu = 2$ . What happens away from  $\nu = 2$ ?

# <sup>282</sup> 4 Heating rate and suppression

In this our main section we first face the basic question of how driving-induced heating can be quantified from numerical computations within mean-field theory. We show how the heating rate can be computed numerically. We then employ this method to see how heating rate in our driven 1D (quasi-)condensate varies with driving frequency  $\nu\omega$  and interaction strength g. We will find that the heating rate shows troughs and peaks of a particular form that suggests, by analogy with other dynamical systems, that heating avoidance occurs through destructive interference of competing collective modes.

## <sup>290</sup> 4.1 Numerical method for estimating heating

The secular heating rate is defined here as the average rate of change of the instantaneous energy of the system at long times; we express the heating rate dimensionlessly in terms of trap units  $\hbar\omega^2$ . In order to compute this heating rate, we first compute the instantaneous energy and then determine its long-term average. As a trivial simplification we subtract the initial energy and compute  $\Delta E(t) = E(t) - E(0)$ .

<sup>296</sup> Within Gross-Pitaevskii mean-field theory for the (quasi-)condensed 1D Bose gas, the

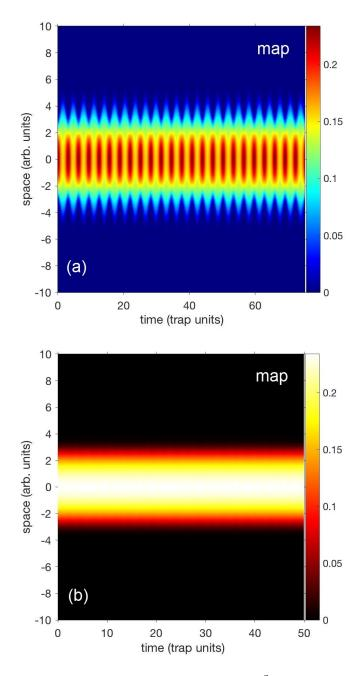


Figure 3: Space-time evolution of the densities (a)  $|\psi_B(x,t)|^2_{\text{map}}$  and (b)  $|\psi_A(x,t)|^2_{\text{map}}$ , obtained by mapping the densities obtained in experiments A and B, respectively, using the relation (2) and its inverse. There are no differences between these plots and those of Fig. 2, confirming that our quantum field mapping is also exact in mean-field theory.

<sup>297</sup> instantaneous energy is

$$E(t) \to E_{\rm GP}(t) = \int dx \left[ \frac{\hbar^2}{2M} \left| \frac{\partial \psi}{\partial x} \right|^2 + V(x) |\psi|^2 + \frac{g(t)}{2} |\psi|^4 \right].$$
(16)

The energy difference  $\Delta E(t)$  is in general not constant and may have complicated temporal behavior. It exhibits multiple time scales, including a driving period and a beat period, as well as some longer time scales. At large enough times, however, we find numerically that  $\Delta E(t)$  becomes dominated by a linear growth with a well-defined slope. We identify this slope as the heating rate.

It is straightforward to detect the emergence of the linear energy growth because it continues steadily until it dominates clearly. We therefore simply evolve numerically under the Gross-Pitaevskii nonlinear Schrödinger equation (14) over a total time  $\tau$  (many trap periods), recording the energy  $\Delta E(t)$  at a discrete set of evenly spaced  $t_n$  which are all whole-number multiples of the driving period  $2\pi/(\nu\omega)$ . On this sequence of  $\Delta E(t_n)$  we then perform a linear regression analysis, fitting it to the linear model

$$\Delta E(t) \approx \mathcal{E} + \beta_{\tau} t, \text{ with } t \in [0, t_{\max}].$$
(17)

See Fig. 4(a). While the intercept fitting parameter  $\mathcal{E}$  is of no particular importance in our problem, the slope or gradient fitting parameter  $\beta_{\tau}$  represents the secular power gain rate of the system, due to the driving, over the time scale  $\tau$ . By comparing  $\beta_{\tau}$  for different large values of  $\tau$  (up to thousands of trap periods) we find that although there is an initial transient regime in which  $\beta_{\tau}$  varies significantly with  $\tau$ , at large enough  $\tau$  the heating rate approaches a constant (see (Fig. 4(b)), which we then identify as the heating rate  $\Gamma := \beta_{\infty}$ .

## <sup>315</sup> 4.2 Heating rate for different interaction strengths

Thanks to sophisticated Feshbach techniques available in present-day quantum gas laboratories, numerous experiments have been achieved with variable interaction strengths [34–38]. We therefore pause briefly here to investigate how the heating of our 1D mean-field gas is affected by the interaction strength prefactor  $g_0$ . This serves as a generic check on our method for determining heating; we must expect that heating is generally weaker for weakly interacting systems that are periodically driven, since driven harmonic oscillators reach constantamplitude steady states, except exactly on resonance.

Since the only driving in our system is in the interaction we can have no heating at all for  $g_0 \rightarrow 0$ , but we can confirm the reasonable behavior of our numerical heating rates by seeing how they tend to increase with  $g_0$ , as shown in Fig. 5. Globally, the heating rate increases with the interaction strength for all driving frequencies  $\nu\omega$ . The average rate of heating rate increase with  $g_0$  itself increases with the driving frequency. In agreement with the results in our earlier sections, the heating rate remains zero for all  $g_0$  in the special non-heating case  $\nu = 2$  that can be mapped onto the time-independent system by the space-time rescaling (2). 30

# 4.3 Heating rate for different driving frequencies: heating avoidance and hidden adiabaticity

We now proceed to consider the effect on heating of the driving frequency  $\nu\omega$ ; this is the core of our paper, and the heating spectrum shown in Fig. 6 is our main numerical result. Our results shown for  $t_{\rm max} = 2500$  are not discernibly different from those with  $t_{\rm max} = 1125$ , confirming that we are analyzing the asymptotic long-time regime of secular heating. For  $\nu = 0$  heating must vanish exactly, since the system is static, and for sufficiently low  $\nu$  the system should still avoid heating, because it should adapt to the slowly modulated Hamiltonian adiabatically.

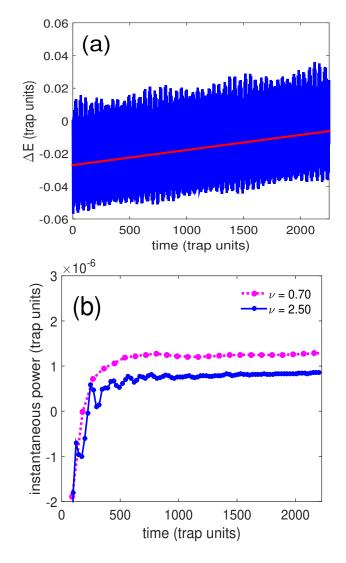


Figure 4: (a) Time evolution of the energy difference  $\Delta E$  along with the fitting model (red straight line). (b) Instantaneous power  $\beta_{\tau}$  received by the gas from the drive for two different driving frequencies  $\nu = 0.7$  and 2.5; we used the interaction strength in the form (8) with  $g_0 = 1.0$  and modulation amplitude parameter  $\gamma = 1.5$ . The power is measured in trap units of  $\hbar \omega^2$ . The time when the power stops changing considerably allows us to determine the long-time regime, which is roughly  $t \in [600, \infty[$  and  $[1000, \infty[$  for the frequencies  $\nu = 0.7$  and 2.5, respectively. To obtain the power  $\beta_{\tau}$ , we considered  $\Delta E(t)$  at times  $t = 2(n+n_0)\pi/(\nu\omega) \equiv t_n$ , for  $n = 0, 1, \dots, N$  and  $t_N \leq t_{\text{max}}$ . Then we obtained  $\beta_{\tau}$  through a linear fit of the data in the set  $\{\Delta E(t_0), \dots, \Delta E(\tau)\}$  for  $\tau \in \{t_1, \dots, t_N\}$ . We used  $n_0 = 4$ .

We do not see this in Fig. 6, however, because in fact the lowest  $\nu$  that we computed was  $\nu = 0.05$ , which is evidently not slow enough for the system to remain adiabatic over very long times. For  $\nu < 2$  we do see the heating increasing slightly with drive frequency, as we noted in Fig. 5 above. Over the extended range  $2 < \nu < 10$ , however, this increasing trend does not continue and instead the background heating rate remains nearly constant. Heating should again decrease trivially at very high frequencies, as the system responds only to the

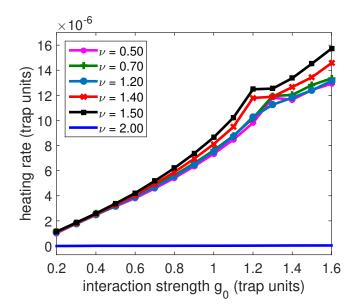


Figure 5: Heating rate as a function of interaction strength at small driving frequencies and at the heating trough frequency. The frequencies are given by  $\nu = 0.5, 0.7, 1.20, 1.40, 1.5$  (less than the sharp resonance frequency  $\nu \approx 1.9$ ) and 2.0 (heating zero); we used the runtime  $t_{\text{max}} = 1125$  and driving strength parameter  $\gamma = 1.5$ .

static time-averaged potential, but our one-dimensional Gross-Pitaevskii system has many high-frequency collective modes, and it is a nonlinear system with finite-amplitude driving; the time-averaged high-frequency limit is clearly well above  $\nu = 10$ .

Against the essentially flat background heating in Fig. 6, two dramatic features are seen: sharp dips and spikes in the heating rate at a number of particular driving frequencies.

Heating spikes. Many heating spikes can be seen in the heating spectrum. They appear close to frequencies that are associated with parametric resonances [42–45]. In general parametric resonance can be excited whenever the driving frequency  $\nu \omega = 2\Omega_n/m$ , where  $\Omega_n$  is an eigenfrequency of the system and m any positive integer.

For vanishing interactions the eigenfrequencies in our dimensionless trap units are  $\Omega_n =$ 354  $n\omega$ , with n being any positive integer. With  $g_0 = 1$  the collective mode frequencies as given by 355 Bogoliubov-de Gennes linearization of the Gross-Pitaevskii equation (14) around our initial 356 ground state are slightly shifted from the non-interacting frequencies; they are shown as dotted 357 vertical lines in Fig. 6. In the Thomas-Fermi limit where there is an infinitely large interaction 358 strength, we anticipate that the heating spikes would appear close to the eigenfrequencies 359  $\Omega_n^{\rm TF} = \sqrt{n(n+1)/2\omega}$ . It is clear that most of our heating spikes are appearing very close 360 to these collective mode resonances. The reflection symmetry of our trapping potential and 361 initial state means that only even-parity collective modes can be excited by our driving. 362

Heating spikes at odd-parity Bogoliubov-de Gennes frequencies, or in between frequencies, are due to subharmonic excitation with m > 1. With  $\gamma = 1.5$  our periodic driving is significantly but not extremely anharmonic, so that subharmonics with large m or of higher modes do not seem to cause significant heating, but subharmonics with m = 2 or m = 3 are clearly visible for some of the lower modes, as seen in Fig. 6(b). The moderate driving amplitude of

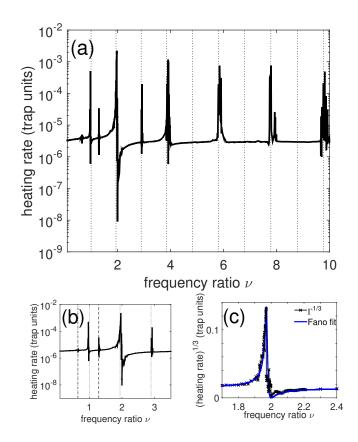


Figure 6: Heating rate as a function of driving frequency  $\nu\omega$  for runtimes taken in the long-time regime; we used the interaction strength  $g_0 = 1.0$  and driving strength parameter  $\gamma = 1.5$ . The horizontal axis does not really begin at  $\nu = 0$ , but at  $\nu = 0.05$  (the lowest value we simulated), and so the quasi-static limit of very small  $\nu$  does not appear in the plot. Dotted lines correspond to Bogoliubov – de Gennes excitation frequencies while dash-dotted and dashed lines correspond to the 1/3 and 1/2 of these frequencies, respectively. (a) Heating rate in the frequency spectrum in the semilog plot; (b) A zoom of the range of smaller frequencies where subharmonics are excited; (c) The heating rate to the power 1/3 is fitted to a Fano resonance peak around the exact heating zero at  $\nu = 2$ .

 $\gamma = 1.5$  is also evidently sufficient to produce slight nonlinear shifting of the resonance peaks away from the linear Bogoliubov-de Gennes resonances. We realize that the heating spikes lower and broaden as the frequency is getting higher. In addition the heating rate slowly softens on average as one would naturally expect when the frequency increases.

Heating trough. As noted above, there must be a trivial heating minimum around  $\omega = 0$ , because for very slow modulation of g the system will react adiabatically; this trough is not seen in Fig. 6 because we do not actually show results below  $\nu = 0.05$ . Our focus is not on the adiabatic limit, but rather on the non-trivial heating minima such as the one at  $\nu = 2$ , which is the zero-heating case that was identified above by our mapping. From the zoomed-in Fig. 6c) it is clear that this zero-heating case is not a unique point, but rather the bottom of a finite heating trough of low heating rates.

**Fano resonances.** Very close to this heating trough, furthermore, there is a huge heating 379 spike which may suggest the existence of a hidden compensation mechanism leading to the 380 heating suppression. In the low heating region, the system evidently responds to the drive 381 in a nearly adiabatic way. Even though adiabatic following is normally observed only for 382 slow external driving, the heating trough thus reveals a kind of hidden adiabaticity in a 383 rapidly driven many-body system. The appearance of the heating trough close to a heating 384 spike, forming a distinctly asymmetric trough-peak pattern, reminds us of the so-called Fano 385 resonance that occurs in nanoscale structures [46, 47]. Even though very mild oscillations of 386 the actual heating curve  $\Gamma(\nu)$  can be seen during the sharp resonance and heating trough, the 387 curve is fit quite well by the Fano function, which in this case is given by 388

$$\Gamma^{1/3} = 1.55 \,\sigma \frac{(\nu - 2)^2}{\sigma^2 + (\nu - 2 - \delta)^2},\tag{18}$$

where the dimensionless width is  $\sigma = 1/105$  and the asymmetry is due to  $\delta = -0.027$ . This 389 Fano profile is shown in Fig. 6(c). Fano resonances are the result of an interference between 390 an excitation of a single mode and an excitation of a broad spectrum of modes [47]. Such a 391 process occurs for example in atomic physics, in the excitation of an electronic configuration 392 that has an energy higher than that needed to ionize the atom. Fano resonances generally 393 appear in the context of single-particle systems where Floquet theory is applicable to the linear 394 equations that describe the system [50, 51]. In those systems, Fano resonances at dynamically 395 created bound states in the continuum may lead to points of zero transmission where the 396 so-called quantum resonance catastrophe occurs. In this work, however, similar resonances 397 happen in the realm of many-body physics where interactions between the atoms are normally 398 expected to yield a more complex behavior. A deeper investigation of such resonances would 399 require elaborate methods that are beyond the scope of this paper but may be addressed in 400 future work; here we simply observe that our numerical mean-field results seem to suggest 401 their existence in periodically driven interacting Bose gases. 402

# <sup>403</sup> 5 Mapping interaction modulation to trap modulation

The 'heating rate spectroscopy' of section 4 has identified Fano-like resonances in the heating 404 rate as a function of the frequency with which the contact interaction strength of a dilute 405 Bose gas is modulated, while the gas remains trapped in static harmonic potential of trap 406 frequency  $\omega$ . The resonances appear near collective mode frequencies and their subharmonics; 407 close beside these resonance peaks are narrow minima (troughs) in the heating rate. At the 408 special heating trough at drive frequency  $\omega_{\text{drive}}/\omega = \nu = 2$ , the heating rate falls all the way to 409 zero, as the exact mapping described in section 3 demands. While it is only this single special 410 heating trough that is mapped exactly onto a static experiment, we can still ask whether 411 the mapping may shed further light on heating in many-body Floquet systems, by mapping 412 experiments with  $\nu \neq 2$  onto other experiments which might be easier to analyze. 413

## <sup>414</sup> 5.1 Mapping to experiments with constant interaction strength

We therefore now consider the evolutions of section 4 as A experiments, with constant trap frequency  $\omega_A = \omega$  and modulated interaction strength  $g_A(t) = g(t)$  as given by (15), with arbitrary overall interaction strength  $g_0$ , modulation amplitude  $\gamma$ , and drive frequency  $\nu\omega$ . The exact mapping (2) with

$$\lambda(t) = \sqrt{\frac{1 - \gamma^2}{2} \cos(\nu \omega \tau(t)) + \frac{1 + \gamma^2}{2}} \Longrightarrow \tan\left(\frac{\gamma \nu \omega}{2}t\right) = \gamma \tan\left(\frac{\nu \omega}{2}\tau\right)$$
(19)

then yields a B experiment for every value of  $\nu$  in which the interaction strength has been mapped to the *time-independent*  $g_B = g_A(\tau)/\lambda(t) \equiv g_0$  but, except for  $\nu = 2$ , the trap frequency  $\omega_B(t)$  is now a periodic function:

$$\omega_B^2(t) = \omega^2 \lambda^4 + \lambda^3 \frac{d^2 \lambda}{d\tau^2} = \omega^2 \left( \frac{1 - \frac{\nu^2}{4}}{\left(\frac{1 + \gamma^{-2}}{2} + \frac{1 - \gamma^{-2}}{2}\cos(\gamma\nu\omega t)\right)^2} + \frac{\nu^2 \gamma^2}{4} \right) .$$
(20)

In the case  $\nu = 2$  we thus recover the entirely static experiment with trap frequency  $\gamma \omega$ , 422 from which we constructed the heating-free driven experiment in the first place, via the inverse 423 of this mapping. For  $\nu \neq 2$  we now have a class of experiments with constant interactions and 424 modulated trapping frequencies, which are mapped exactly as quantum many-body problems 425 onto the experiments that we analyzed in mean-field theory in section 4. We still cannot solve 426 these new evolution problems exactly, and solving them in mean-field theory will only yield the 427 image under the mapping of our results from section 4 above. It might be possible, however, 428 to obtain some insight or intuition about our heating peaks and troughs by considering these 429 physically quite different experiments which are exactly mapped versions of the previous ones. 430

## <sup>431</sup> 5.2 Mapping the mean-field energy

We can establish that a B experiment will show long-term heating if and only if the corresponding A experiment shows long-term heating. This is intuitive but not quite obvious,
because it is straightforward to show that the mapping (2) transforms the Gross-Pitaevskii
mean-field energy (16) as

$$E_B(t_B) = \lambda^2 E_A(t_A) + \frac{M}{4} \left(\frac{d^2 \lambda^2}{dt_A^2}\right) \int dx \, x^2 |\psi_A(x, t_A)|^2 - \frac{M}{4} \left(\frac{d\lambda^2}{dt_A}\right) \frac{d}{dt_A} \int dx \, x^2 |\psi_A(x, t_A)|^2$$
(21)

for  $t_A = \tau(t_B)$ . Thus the energies in the two experiments are not simply the same.

Suppose, however, that  $E_A$  does not show secular growth. In this case  $\int dx x^2 |\psi_A|^2$  cannot show secular growth, either, because  $E_A$  is a sum of positive definite terms, one of which is proportional to  $\int dx x^2 |\psi_A|^2$ , so that if  $\int dx x^2 |\psi_A|^2$  grew secularly then  $E_A$  would have to grow secularly as well. Thus if  $E_A$  does not show secular growth, then neither can  $E_B$ , because it consists only of non-growing terms multiplied by periodic functions.

Suppose now that  $E_B$  does not show secular growth. As we observed above, it is straightforward to confirm from our mapping definition (2) that the inverse transformation which maps from B to A is simply the mapping with  $\lambda \to 1/\lambda$ . Hence we also have

$$E_A(t_A) = \lambda^{-2} E_B(t_B) + \frac{M}{4} \left( \frac{d^2 \lambda^{-2}}{dt_B^2} \right) \int dx \, x^2 |\psi_B(x, t_B)|^2 - \frac{M}{4} \left( \frac{d\lambda^{-2}}{dt_B} \right) \frac{d}{dt_B} \int dx \, x^2 |\psi_B(x, t_B)|^2 \,.$$
(22)

Hence by the same argument that we have just made above, if  $E_B$  does not show secular growth then neither can  $E_A$ . Thus it is impossible for  $E_A$  to grow secularly without  $E_B$  also growing secularly.

The questions of secular heating in A and B experiments are therefore really both the 448 same question. Whatever mechanisms cause or suppress heating in one kind of experiment 449 will be the images, under our mapping, of the mechanisms that cause or suppress heating in 450 the other kind of experiment. Unfortunately, however, this does not necessarily mean that 451 the mechanisms are obvious in either case. To illustrate the kind of subtle problem that can 452 occur even in the comparatively simple B experiments, in which only the trap potential is 453 modulated, we will propose an argument for explosive heating in some A experiments, which 454 should seem plausible but has in fact already been disproven by our results in section 4 above. 455

#### 456 5.3 Absence of Bose fireworks from intermittent anti-trapping

**Repulsive potentials.** For  $\gamma \neq 1$  and  $\nu$  above a  $\gamma$ -dependent threshold  $\nu_{-}(\gamma)$ ,  $\omega_{B}^{2}(t)$  as given by (20) can become negative within certain time intervals. The threshold  $\nu$  above which  $\omega_{B}^{2} < 0$  is

$$\nu > \nu_{-}(\gamma) = \begin{cases} \frac{1}{\sqrt{1-\gamma^{2}}} &, & \gamma < 1\\ \frac{\gamma}{\sqrt{\gamma^{2}-1}} &, & \gamma > 1 \end{cases}$$
(23)

There are no values of  $\gamma$  and  $\nu$  for which the trapping strength  $\omega_B^2$  becomes negative for all t, but for  $\nu$  above a higher threshold  $\nu_c(\gamma)$  the *average* trap strength over a driving period does become negative:

$$\langle \omega_B^2 \rangle = \frac{\gamma \omega \nu}{\pi} \oint \omega_B^2(\tau) d\tau = \frac{\gamma \omega^2}{2} \left( 1 + \gamma^2 - \frac{\nu^2}{4} (1 - \gamma)^2 \right)$$
$$\implies \nu_c(\gamma) = 2 \frac{\sqrt{1 + \gamma^2}}{|1 - \gamma|} \equiv \nu_c(1/\gamma) . \tag{24}$$

**Bose fireworks?** It seems plausible that heating should increase in some significant way 463 when  $\nu > \nu_{-}(\gamma)$ , since then the quasi-one-dimensional gas is being repeatedly subjected to 464 a repulsive potential instead of a trap. And it seems plausible that heating should become 465 quite strong indeed for  $\nu > \nu_c(\gamma)$ , since then the gas is actually being anti-trapped, rather 466 than trapped, for most of the time. Moreover the thresholds  $\nu > \nu_{-}$  for  $\omega_B^2(t) < 0$  and  $\nu > \nu_c$ 467 for  $\langle \omega_B^2 \rangle < 0$  have nothing to do with the mean-field approximation; they are facts about the 468 time-dependent potential strength  $\omega_B^2(t)$  which remain true in the full quantum many-body 469 problem. It may therefore not seem too much to expect that our mapped B experiments are 470 here predicting something like the so-called 'Bose fireworks' that have been seen in A-like 471 experiments with modulated interaction strength [48,49]. 472

**No.** In fact, however, Fig. 6 has already shown that there is no substantial increase in the heating rate for either  $\nu > \nu_{-}$  or  $\nu > \nu_{c}$ . Whether or not this is counter-intuitive, the particular form of modulated potential (20) simply does not cause any fireworks-like heating. The slow, linear heating that we have seen in section 4 above does occur, as long as  $g_0 \neq 0$ ,  $\gamma \neq 1$ , and  $\nu \neq 2$ . In the B experiments this heating is produced by the modulated trapping potential alone, with the interaction strength  $g_B = g_0$  constant. The fact that this form of potential modulation does not generate abundant heat by itself, however, can be seen by considering the non-interacting case  $g_0 = 0$ . One might expect the modulating potential to heat the non-interacting gas, but for  $g_0 = 0$  the A experiment to which all the B experiments can be mapped has time-independent trap strength  $\omega^2$  and also  $g_A = 0$ . There is therefore no heating at all for  $g_0 = 0$  in either A or B experiments, for any values of  $\nu$  or  $\gamma$ .

We must therefore recognize that neither  $\omega_B^2(t) < 0$  nor even  $\langle \omega_B^2 \rangle < 0$  has to imply dramatic heating. Evidently in the intervals of positive  $\omega_B^2$  the trap can be strong enough to pull the gas back together again after it has been dispersed during the anti-trapping intervals of negative  $\omega_B^2$ .

The analogy between our A experiments with modulated interaction and the actual 'Bose 488 fireworks' experiments is also evidently not as close as it might at first seem. First of all 489 in [48, 49] the interaction strength q(t) was much more strongly modulated than our q(t)490 from (15) can allow for any  $\gamma$ : the real experiments had q(t) oscillating between positive and 491 negative values, with an amplitude some twelve times greater than the mean value of q(t). 492 With large  $\gamma$  we can achieve arbitrarily large amplitude in q(t) but our (15) does not allow q(t)493 to change sign. Secondly the real experiments used a trapping potential of finite depth, and 494 for highly excited atoms this is qualitatively different from our parabolic potential extending 495 to infinity. 496

# 497 6 Conclusion and outlook

Periodically driven many-body quantum systems are a useful experimental tool for under-498 standing non-equilibrium physics, but one phenomenon of non-equilibrium physics which they 499 cannot in general avoid is the problematic phenomenon of secular heating. Our exact space-500 time mapping between quantum fields provides a limited range of results for such problems, 501 but in the special cases that the mapping provides, it is exact, and so it can supply us with 502 instructive examples. We have used it to identify a special form of periodic modulation of the 503 strength of the contact interaction in a dilute Bose gas: a special case in which there is no 504 heating at all. This shows the possibility of a kind of hidden adiabaticity in rapidly driven 505 interacting quantum systems. 506

We have further explored this phenomenon with numerical calculations for quasi-one-507 dimensional Bose-Einstein condensates in Gross-Pitaevskii mean-field theory, showing that 508 the heating rate in this kind of system can show Fano-like resonances as a function of driving 509 frequency. The exact zero-heating case found by our mapping appears to be one of these 510 resonances, but many similarly narrow, deep troughs in the heating rate can also appear. 511 From our failed speculations about dramatic heating in section 5, the cautionary lesson must 512 be drawn that the exact mapping may not always be able to simplify complex experiments by 513 mapping them onto simple ones. Sometimes it will instead reveal that the seemingly simple 514 experiments are not really as simple as they seemed. This is also learning something, however. 515 Further applications of the exact spacetime mapping of quantum fields [32,33] to periodically 516 driven quantum many-body systems will be well worth pursuing. 517

# 518 Acknowledgements

<sup>519</sup> The authors would like to thank Sebastian Eggert and Christoph Dauer for discussions.

Funding information EW acknowledges financial support from the Abdus Salam International Center for Theoretical Physics, through a Simons Associateship, and from the Alexander von Humboldt Foundation under the grant number 3.4-KAM/1159208 STP. The work is also funded by the Deutsche Forschungsgemeinschaft (DFG, German Research Foundation) under the project number 277625399 - TRR 185.

# 525 **References**

- [1] A. Polkovnikov, K. Sengupta, A. Silva, and M. Vengalattore, Nonequilibrium dynamics
   of closed interacting quantum systems, Rev. Mod. Phys. 83, 863 (2011).
- J. Eisert, M. Friesdorf, and C. Gogolin, *Quantum many-body systems out of equilibrium*,
   Nature Phys. 11, 124 (2015).
- [3] M. Bukov, L. D'Alessio, and A. Polkovnikov, Universal high-frequency behavior of periodically driven systems: from dynamical stabilization to Floquet engineering, Adv. Phys.
   64, 139 (2015).
- [4] S. Higashikawa, H. Fujita, M. Sato, *Floquet engineering of classical systems*, arXiv: 1810.01103.
- [5] C. Ma, Y.-S. Wang, and J.-H. An, Floquet engineering of localized propagation of light in a waveguide array, Phys. Rev. A **97**, 023808 (2018).
- [6] M.G. Bukov, Floquet engineering in periodically driven closed quantum systems: from dynamical localisation to ultracold topological matter, PhD thesis, Boston University (2017).
- [7] A. Eckardt, Colloquium: Atomic quantum gases in periodically driven optical lattices,
   Rev. Mod. Phys. 89, 011004 (2017).
- [8] F. Meinert, M.J. Mark, K. Lauber, A.J. Daley, and H.-C. Nägerl, *Floquet Engineering of Correlated Tunneling in the Bose-Hubbard Model with Ultracold Atoms*, Phys. Rev. Lett. 116, 205301 (2016).
- [9] D.N. Basov, R.D. Averitt, and D. Hsieh, *Towards properties on demand in quantum materials*, Nature Materials **16**, 1077 (2017).
- [10] T. Oka and S. Kitamura, *Floquet Engineering of Quantum Materials*, Ann. Rev. Cond.
   Mat. Phys. 10, 1146 (2019).
- [11] G.-M. Choi, A. Schleife, and D.G. Cahill, Optical-helicity-driven magnetization dynamics
   *in metallic ferromagnets*, Nature Commun. 8, 15085 (2017).
- [12] A. Kirilyuk, A.V. Kimel, and T. Rasing, Ultrafast optical manipulation of magnetic order,
   Rev. Mod. Phys. 82, 2731 (2010); Erratum: Rev. Mod. Phys. 88, 039904 (2016).

- <sup>552</sup> [13] M.A. Kozhaev et al., Giant peak of the Inverse Faraday effect in the band gap of magne-<sup>553</sup> tophotonic microcavity, Scientific Reports 8, 11435 (2018).
- [14] A. Rubio-Abadal et al., Floquet Prethermalization in a Bose-Hubbard System, Phys. Rev.
   X 10, 021044 (2020).
- <sup>556</sup> [15] C. Schweizer et al., Floquet approach to  $Z_2$  lattice gauge theories with ultracold atoms in <sup>557</sup> optical lattices, Nat. Phys. **15**, 1168 (2019).
- <sup>558</sup> [16] F. Görg et al., Realization of density-dependent Peierls phases to engineer quantized gauge
   <sup>559</sup> fields coupled to ultracold matter, Nat. Phys. 15, 1161 (2019).
- [17] K. Sandholzer et al., Quantum Simulation Meets Nonequilibrium Dynamical Mean-Field
   Theory: Exploring the Periodically Driven, Strongly Correlated Fermi-Hubbard Model,
   Phys. Rev. Lett. 123, 193602 (2019).
- [18] N. Fläschner et al., Observation of dynamical vortices after quenches in a system with
   topology, Nat. Phys. 14, 265 (2018).
- <sup>565</sup> [19] M. Tarnowski *et al.*, Measuring topology from dynamics by obtaining the Chern number <sup>566</sup> from a linking number, Nat. Commun. **10**, 1728 (2019).
- [20] B. Shteynas et al., How to Dress Radio-Frequency Photons with Tunable Momentum,
   Phys. Rev. Lett. 123, 033203 (2019).
- [21] T. Wang, S. Hu, S. Eggert, M. Fleischhauer, A. Pelster, and X.-F. Zhang, Floquet-induced superfluidity with periodically modulated interactions of two-species hardcore bosons in a one-dimensional optical lattice, Phys. Rev. Research 2, 013275 (2020).
- <sup>572</sup> [22] J.-R. Li, B. Shteynas, and W. Ketterle, *Floquet heating in interacting atomic gases with* <sup>573</sup> *an oscillating force*, Phys. Rev. A **100**, 033406 (2019).
- [23] M. Genske, Periodically driven many-body quantum systems: Quantum Ratchets, Topological States and the Floquet-Boltzmann Equation, PhD thesis (Universität zu Köln, Cologne, 2017)
- <sup>577</sup> [24] S. A. Weidinger and M. Knap, *Floquet prethermalization and regimes of heating in a* <sup>578</sup> periodically driven, interacting quantum system, Scientific Reports 7, 45382 (2017).
- [25] M. Reitter, J. Näger, K. Wintersperger, C. Sträter, I. Bloch, A. Eckardt, and U. Schneider, *Interaction Dependent Heating and Atom Loss in a Periodically Driven Optical Lattice*, Phys. Rev. Lett. **119**, 200402 (2017).
- [26] S.A. Sato, U. De Giovannini, S. Aeschlimann, I. Gierz, H. Hübener, and A. Rubio, *Floquet states in dissipative open quantum systems*, J. Phys. B: At. Mol. Opt. Phys. 53, 225601 (2020).
- [27] W. Berdanier, M. Kolodrubetz, R. Vasseur, and J.E. Moore, *Floquet Dynamics of Boundary-Driven Systems at Criticality*, Phys. Rev. Lett. **118**, 260602 (2017).
- [28] H. Lignier, C. Sias, D. Ciampini, Y. Singh, A. Zenesini, O. Morsch, and E. Arimondo,
   *Dynamical Control of Matter-Wave Tunneling in Periodic Potentials*, Phys. Rev. Lett.
   99, 220403 (2007).

- [29] S.C. Benjamin, L. Quiroga, and N.F. Johnson, Analytic results for the linear and nonlinear response of atoms in a trap with a model interaction, Phys. Rev. A 54, 4309 (1996).
- [30] Y. Castin, Exact scaling transform for a unitary quantum gas in a time-dependent har monic potential, Compt. Rend. Phys. 5, 407 (2004).
- L.P. Pitaevskii and A. Rosch, Breathing modes and hidden symmetry of trapped atoms
   in two dimensions, Phys. Rev. A 55, R853 (1997).
- [32] E. Wamba, A. Pelster, and J.R. Anglin, Exact quantum field mappings between different
   *experiments on quantum gases*, Phys. Rev. A **94**, 043628 (2016).
- [33] E. Wamba and A. Pelster, Exact N-point-function mapping between pairs of experiments
   with Markovian open quantum systems, Phys. Rev. A 102, 043320 (2020).
- [34] S.E. Pollack, D. Dries, M. Junker, Y. P. Chen, T.A. Corcovilos, and R.G. Hulet, *Extreme Tunability of Interactions in a* <sup>7</sup>Li *Bose-Einstein Condensate*, Phys. Rev. Lett. **102**, 090402 (2009).
- <sup>603</sup> [35] P. Makotyn, C.E. Klauss, D.L. Goldberger, E.A. Cornell, and D.S. Jin, Universal dy-<sup>604</sup> namics of a degenerate unitary Bose gas, Nature Physics **10**, 116 (2014).
- [36] C. Chin, R. Grimm, P. Julienne, and E. Tiesinga, *Feshbach resonances in ultracold gases*,
   Rev. Mod. Phys. 82, 1225 (2010).
- [37] M.W. Zwierlein, J.R. Abo-Shaeer, A. Schirotzek, C.H. Schunck, and W. Ketterle, Vortices
   and Superfluidity in a Strongly Interacting Fermi Gas, Nature 435, 1047 (2005).
- [38] F. Wang, X. He, X. Li, B. Zhu, J. Chen, and D. Wang, Formation of ultracold NaRb
   Feshbach molecules, New J. Phys. 17, 035003 (2015).
- [39] E. Haller et al., Confinement-Induced Resonances in Low-Dimensional Quantum Systems,
   Phys. Rev. Lett. 104, 153203 (2010).
- [40] S. Braun et al., Emergence of coherence and the dynamics of quantum phase transitions,
   Proc. Natl. Acad. Sci. USA 112, 3641 (2015).
- [41] S. E. Pollack, Collective excitation of a Bose-Einstein condensate by modulation of the atomic scattering length, Phys. Rev. A 81, 053627 (2010).
- [42] I. Vidanović, A. Balăz, H. Al-Jibbouri, and A. Pelster, Nonlinear Bose-Einsteincondensate dynamics induced by a harmonic modulation of the s-wave scattering length,
   Phys. Rev. A 84, 013618 (2011).
- [43] E. Wamba, A. Mohamadou, T.B. Ekogo, J. Atangana, and T.C. Kofané, Effects of three body interactions in the parametric and modulational instabilities of Bose-Einstein con densates, Phys. Lett. A 375, 4288 (2011).
- <sup>623</sup> [44] W. Cairncross and A. Pelster, *Parametric resonance in Bose-Einstein condensates with* <sup>624</sup> periodic modulation of attractive interaction, Eur. Phys. J. D **68**, 106(2014).

- [45] T. Wang, X.-F. Zhang, F.E.A. dos Santos, S. Eggert, and A. Pelster, *Tuning the quantum phase transition of bosons in optical lattices via periodic modulation of the s-wave scattering length*, Phys. Rev. A **90**, 013633 (2014).
- [46] U. Fano, Effects of configuration interaction on intensities and phase shifts, Phys. Rev.
   124, 1866 (1961).
- [47] A. E. Miroshnichenko, S. Flach, and Yu.S. Kivshar, *Fano resonances in nanoscale struc- tures*, Rev. Mod. Phys. 82, 2257 (2010).
- [48] L. W. Clark, A. Gaj, L. Feng, and C. Chin, Collective emission of matter-wave jets from
   driven Bose-Einstein condensates, Nature 551, 356 (2017).
- [49] H. Fu et al., Density Waves and Jet Emission Asymmetry in Bose Fireworks, Phys. Rev.
   Lett. 121, 243001 (2018).
- <sup>636</sup> [50] D. Thuberg, S. A. Reyes, and S. Eggert, *Quantum resonance catastrophe for conductance* <sup>637</sup> *through a periodically driven barrier*, Phys. Rev. B **93**, 180301(R) (2016).
- [51] S. A. Reyes, D. Thuberg, D. Pérez, C. Dauer, and S. Eggert, Transport through an AC
   driven impurity: Fano interference and bound states in the continuum, New J. Phys. 19, 043029 (2017).