HCR-NET: A DEEP LEARNING BASED SCRIPT INDEPENDENT HANDWRITTEN CHARACTER RECOGNITION NETWORK

Vinod Kumar Chauhan Department of Engineering Science, University of Oxford UK vinod.kumar@eng.ox.ac.uk

Sukhdeep Singh D.M. College, Panjab University, Chandigarh, Moga, Punjab, India sukha13@ymail.com

Anuj Sharma* Department of Computer Science and Applications,

Panjab University, Chandigarh, India anujs@pu.ac.in Homepage: https://anuj-sharma.in

February 20, 2024

ABSTRACT

Handwritten character recognition (HCR) remains a challenging pattern recognition problem despite decades of research, and lacks research on script independent recognition techniques. This is mainly because of similar character structures, different handwriting styles, diverse scripts, handcrafted feature extraction techniques, unavailability of data and code, and the development of script-specific deep learning techniques. To address these limitations, we have proposed a script independent deep learning network for HCR research, called HCR-Net, that sets a new research direction for the field. HCR-Net is based on a novel transfer learning approach for HCR, which partly utilizes feature extraction layers of a pre-trained network. Due to transfer learning and image augmentation, HCR-Net provides faster and computationally efficient training, better performance and generalizations, and can work with small datasets. HCR-Net is extensively evaluated on 40 publicly available datasets of Bangla, Punjabi, Hindi, English, Swedish, Urdu, Farsi, Tibetan, Kannada, Malayalam, Telugu, Marathi, Nepali and Arabic languages, and established 26 new benchmark results while performed close to the best results in the rest cases. HCR-Net showed performance improvements up to 11% against the existing results and achieved a fast convergence rate showing up to 99% of final performance in the very first epoch. HCR-Net significantly outperformed the state-of-the-art transfer learning techniques and also reduced the number of trainable parameters by 34% as compared with the corresponding pre-trained network. To facilitate reproducibility and further advancements of HCR research, the complete code is publicly released at https://github.com/jmdvinodjmd/HCR-Net.

Keywords Handwritten character recognition · deep learning · transfer learning · offline handwriting · script independent

1 Introduction

^{*}Correspondence to: anujs@pu.ac.in

Handwritten character recognition (HCR) is a widely studied and an important pattern recognition problem, e.g., [31, 3, 34, 55]. It has a variety of useful applications, including, developing applications to help visually impaired people, classroom teaching, digitizing ancient documents, converting handwritten notes on tablets to text [95, 89], writer age estimation [38], gender identification [21], disease detection [100], reading doctor prescriptions and in the automated processing of forms in railways, post-offices and government offices [52, 6].

Handwriting recognition, depending upon the type of data as online and offline, can be broadly classified into two categories [95, 91] and so need different techniques for recognition. Online data consists of a series of points (x, y) where x and y are coordinates, recorded between pen down and pen up on a digital surface. On the other hand, offline data consists of images of characters. Online data can be converted to offline and then offline techniques can be applied to online data which can sometimes give better results, e.g., [92]. So, this paper focuses only on offline HCR but presents examples of online handwriting datasets IAPR-11 and UJIPenChars, which are first converted to images and then the proposed recognition technique is applied.

Based on research approaches used for HCR, the research can be broadly classified into two categories: conventional approaches and deep learning based approaches, as shown in Fig. 1 and discussed in detail in Section 2. The conventional approaches focus on the development of feature extraction techniques and classifiers for recognition. Feature extraction involves finding distinct elements of characters which help to distinguish them from others. Generally, feature extraction develops handcrafted features based on the morphological or structural appearance of characters, which are domain/script specific and are not always available. Feature extraction can use statistical features, like zoning, histograms, and moments etc., or structural features, like the number of loops, intersections, and endpoints etc. [25, 24, 79, 89]. Support vector machine (SVM), hidden Markov model (HMM), decision trees, k-nearest neighbour (k-NN) and multi-layer perceptrons (MLP) are widely used for recognition under the conventional approaches [22, 94, 36]. Unlike conventional approaches, deep learning provides end-to-end learning, i.e., performs both automated feature extraction and recognition. The recent success of deep learning, especially convolutional neural networks (CNN), also referred to as ConvNets, has shown impressive results in HCR and has become the first choice of the researchers, e.g., [95, 64, 32].

HCR has been studied for a few decades [31] but it is still an unsolved challenging learning problem in pattern recognition [69, 39]. This is mainly because of the following reasons: (i) every person has their own writing style and no two persons' handwriting match, and that's why it is considered as a unique biometric identifier of a person, (ii) most of the scripts have characters which are similar in their structure, e.g., 'ta' and 'na' in Devanagari look similar, as shown in Sub-figs. 6e and 6f, (iii) noisy data due to errors in the recording process, such as unwanted marks in the background of characters or errors in cropping images, e.g., in Sub-fig. 6d 'digit_9' is not cropped properly, (iv) bad handwriting, e.g., in Sub-fig. 6c 'digit_7' appears as 'digit_0', (v) recursive nature of scripts, e.g., Bangla, and (vi) unavailability of public datasets and code-repositories to reproduce and extend the existing results.

For some scripts, like Chinese, Japanese and Latin, there has been extensive research [53, 63, 54, 29, 60]. However, for some other scripts, such as Gurmukhi, the research is still in its infancy. Since the research on individual scripts is considered an open problem and is ongoing [92], so there is little research on multi-script models. This is due to the following reasons: (i) the conventional research was focused on handcrafted features which are domain/script specific and are not always available, (ii) a large variety of scripts and their diversity, (iii) unavailability of datasets and code-repositories for extending and for reproducibility of results etc., and (iv) the existing deep learning techniques are developed for specific scripts only.

From the above discussion, it is clear that HCR remains a challenging pattern recognition problem and lacks the development of script independent recognition techniques. Deep learning offers end-to-end learning solutions for HCR, however, the existing deep learning techniques are customized to specific scripts/datasets, are computationally expensive and also lack reproducible code. Thus, the objective of the study is to develop a script independent, computationally efficient, faster, robust, publicly available and reproducible script independent deep learning technique for HCR.

Building on the recent success and capability of end-to-end learning of deep learning, and the availability of publicly available datasets, this paper proposes the first script independent deep convolutional network for HCR, called HCR-Net. The proposed network is a script independent technique as it is not dependent on script-specific handcrafted features which might not be available for all the scripts. HCR-Net is based on a novel transfer learning approach for HCR, which *partly utilizes* feature extraction layers of a pre-trained network, unlike the existing techniques [32] that use the entire feature extraction layers. The proposed transfer learning approach is based on our hypothesis that the HCR task is simpler than those for which pre-trained models, like VGG16 [87] are developed, so the HCR does not need complex models. HCR-Net has been extensively evaluated on 40 publicly available datasets and has established several new benchmarks, as discussed in Section 4.

The key contributions of the paper are summarized below.

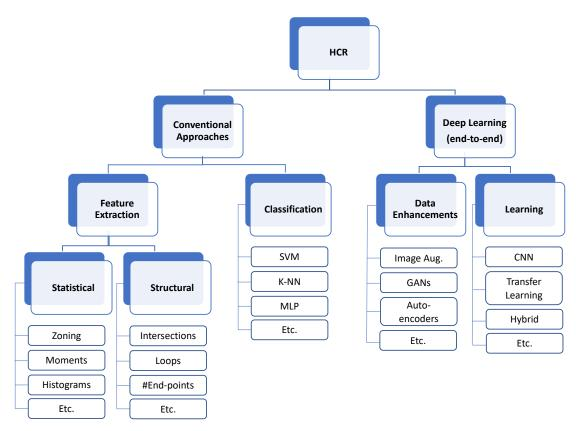


Figure 1: Handwritten character recognition research

- (a) This paper proposes the first script independent novel deep convolutional network for end-to-end HCR, called HCR-Net, and sets a new research direction for the HCR field.
- (b) HCR-Net develops a novel transfer learning approach for HCR research by partly utilizing feature extraction layers of a pre-trained VGG16 to initialize some of its lower layers, unlike the existing research which utilizes all feature extraction layers of the pre-trained models. Transfer learning along with image augmentation helps HCR-Net in faster, computationally efficient and robust learning and learning even on trivial datasets as compared with CNN models developed from scratch.
- (c) HCR-Net is extensively evaluated on 40 publicly available datasets of Bangla, Punjabi, Hindi, English, Swedish, Urdu, Farsi, Tibetan, Kannada, Malayalam, Telugu, Marathi, Nepali and Arabic languages, and established 26 new benchmark results while performing very close to the best results in the rest cases. HCR-Net showed performance improvements up to 11% against the existing results. HCR-Net achieved a fast convergence rate and showed up to 99% of final performance in the very first epoch. HCR-Net also significantly (p-value=0.00099 using Student's t-test) outperformed the existing transfer learning techniques and showed a 34% reduction in the number of trainable parameters as compared with the corresponding pre-trained network.
- (d) For reproducibility and advancement of the HCR research, the complete code is released at: https://github.com/jmdvinodjmd/HCR-Net.

Organization of rest of the paper: Section 2 presents a literature review and discusses conventional approaches and recent deep learning based approaches for HCR. Section 3 discusses HCR-Net and Section 4 presents experimental results on different scripts. Finally, Section 5 concludes the paper.

2 Literature review

In this section, literature on HCR is briefly discussed which can be broadly classified into two categories, conventional approaches and deep learning based approaches, as depicted in Fig. 1 and discussed in the following subsections.

2.1 Conventional approaches

HCR field has been studied extensively for more than five decades [31, 28, 52, 53, 7, 25, 1, 94, 85, 56, 93, 65, 74]. Earlier, the focus of research was mainly on developing feature extraction techniques and applying different classification techniques for recognition. Feature extraction is the process of finding key features which can distinguish different classes correctly and is a critical factor for the performance of machine learning models. Feature extraction can be further broadly classified into statistical and structural feature extraction techniques. Statistical feature extraction considers features based on pixel distribution in an image, e.g., histograms, zoning and moments. But structural feature extraction techniques consider features based on the structure of characters, such as loops, intersections, and number of endpoints. On the other hand, classification techniques are machine learning tools which learn to classify/recognize a script from a given feature/dataset. For example, SVM (for more details refer to [13]), k-NN and MLP are the most widely used classifiers in the conventional approaches [25, 24, 22, 36, 79, 33]. A few representative conventional approaches are discussed below.

[31] proposed a Fourier transformation-based feature extraction along with a non-optimized decision method for the recognition of handwritten characters. [52] developed a system for the recognition of unconstrained handwritten digits using feature extraction based on geometric primitives containing topological information such as convex polygons and line segments, with a relaxation matching classifier. [66] proposed a novel feature extraction method based on the concept of water overflow from a reservoir as well as statistical and topological features along with a tree-based classifier for unconstrained offline handwritten Bangla numerals. [8] used wavelet-based multi-resolution features with multi-layer perceptron classifiers for digit recognition. [25] proposed genetic algorithm (GA), simulated annealing and hill climbing techniques to sample regions to select local features. They used an SVM classifier for handwritten digit recognition. [24] proposed principal component analysis (PCA), modular PCA and quad-tree-based hierarchically derived longest-run features with SVM for recognition of numerals of Devanagari, Telugu, Bangla, Latin and Arabic scripts. [22] presented a benchmark offline dataset of isolated handwritten Bangla compound characters, called CMATERdb 3.1.3.3. The recognition was performed using quad-tree-based features with SVM. [30] studied a multi-script numeral recognition for Bangla, Arabic, Telugu, Nepali, Assamese, Gurmukhi, Latin and Devanagari scripts. They used a histogram of oriented pixel positions and point-light source-based shadow feature extractors with k-NN, random forest, MLP, simple logistic and sequential minimal optimization as classifiers.

2.2 Deep learning approaches

The recent success of deep learning models, especially CNN, has revolutionized the artificial intelligence world and has found applications in different fields like, image processing, computer vision, healthcare and natural language processing [50, 97, 96, 14, 12, 15, 16, 88, 17]. The success of deep learning models can be attributed, mainly to the advancements in the hardware technology, new optimization algorithms and availability of large number of data sources. CNN has shifted the paradigm from handcrafted features to automated features learned directly from the input images. CNN also outperforms all other machine learning techniques for HCR and has become the choice of researchers [27, 32, 62, 79, 77, 4]. However, the main limitations of CNN are that they need large amounts of data, great computing resources and large training time if trained from scratch. These limitations are overcome with the use of image augmentation and transfer learning techniques. The CNN are the state-of-art for HCR research and a few important studies are discussed below.

[48] proposed a CNN-based architecture for Hangul HCR and reported results of 95.96% and 92.92% on SERI95a and PE92 datasets, respectively. [79] employed a layer-wise training of CNN-based architecture for isolated Bangla compound character recognition. The proposed model was reported to outperform conventional shallow models, like SVM, as well as regular CNN. [54] proposed a cascaded CNN with weighted average pooling for reducing the number of parameters for Chinese HCR. They reported 97.1% results on the ICDAR-2013 dataset. [61] also proposed a CNN-based architecture utilizing scattering transform-based wavelet filters in the first convolutional layer for Malayalam HCR. [77] designed a lighter multi-channel residual CNN network (similar to GoogLeNet [97]) for handwritten digit recognition and reported results on mnist and SVHN datasets. [45] proposed a CNN-based architecture for offline Tamil HCR on HP Labs India dataset and achieved an accuracy of 97.7%. [46] developed a CNN-based architecture for low-memory GPU for offline Bangla HCR. They used spatial pyramid pooling and fusion of features from different CNN layers. [32] proposed DevNet, a CNN-based architecture with five convolutional layers followed by max pooling, one fully connected layer and one fully connected layer as output, for Devanagari HCR. [63] presented a high-performance CNN-based architecture using global weighted output average pooling to calculate class activation maps for offline Chinese HCR. [36] introduced the Meitei Mayek (Manipuri script) handwritten character dataset. They reported results using handcrafted features such as HOG and discrete wavelet transform (DWT), and image pixel intensities with random forest, k-NN, SVM and also using CNN-based architecture. CNN model provided benchmark results of 95.56%. [56] used a CNN-based architecture which uses a self-adaptive lion algorithm for fine-tuning fully connected layers and

weights for Tamil HCR. [40] proposed a three-channel CNN architecture using gradient direction, gradient magnitude and greyscale images for Meitei Mayek HCR.

Transfer learning is very successful in working with small datasets, including HCR [72, 32, 27, 92]. For example, [27] used fine-tuned VGG16 in two stages for recognition of Devanagari and Bangla scripts. [72] also used fine-tuning of pre-trained AlexNet and VGG16 on some Indic scripts. Image augmentation, generative adversarial networks (GANs) and auto-encoders also help to work with limited datasets [27, 20, 96, 44, 4, 49]. Image augmentation artificially expands datasets by using operations, such as translation, flip, rotation, shear and zoom. on the input images. This helps in developing a robust classifier with limited datasets because the model is trained on the modified variants of the training images, e.g., [27, 20, 96]. GANs are deep neural networks which are used to generate new, synthetic data, similar to real data. For example, [44] used GANs for Devanagari handwritten character generation. Auto-encoders are also deep neural networks which are used to learn compact representations of the data, like PCA and also for generating synthetic data, e.g., [4] used deep encoder and CNN for recognition of handwritten Urdu characters.

In addition, a hybrid of conventional and deep learning approaches is also developed for HCR. For example, [59] used LeNet-5 for feature extraction and SVM as a classifier for recognition of Bangla, Devanagari, Latin, Oriya and Telugu. [62] used scattering CNN with SVM for Malayalam HCR. [85] proposed a multi-column multi-scale CNN architecture based on a multi-scale deep quad tree-based feature extraction and used SVM as a classifier. They reported their results with Bangla, Tamil, Telugu, Hindi and Urdu scripts.

Thus, from the brief literature review, we find that conventional approaches are not suitable for script independent HCR due to the use of handcrafted features or manually designed features based on morphological or structural appearance, which might not be available all the time. On the other hand, recent developments in deep learning approaches due to their end-to-end learning approach are suitable but are studied a little for multi-script HCR. Moreover, the existing deep learning techniques are computationally expensive, lack reproducible code and are developed specifically for some scripts and may not work on other scripts.

3 HCR-Net

In this section, we discuss the architecture of HCR-Net, the contribution of transfer learning and image augmentation to HCR-Net, and the discussion and analysis of the two phase training of the proposed network.

3.1 Proposed architecture

HCR-Net is a CNN-based end-to-end architecture for offline HCR whose lower and middle layers act as feature extractors and upper layers act as classifiers. HCR-Net partly utilizes the feature extraction layers of a pre-trained VGG16 network (as shown in Fig. 2) for initializing some of its lower layers, and trains in two phases. It is based on the hypothesis that the HCR is a relatively simple task as compared to ImageNet tasks on which most of the pre-trained deep learning networks are developed, e.g., VGG16 was originally trained on ImageNet with 14 million images and 1000 classes [87]. So, the use of only some of the lower layers of pre-trained models could be sufficient and could give better results for the HCR, and this is supported by our empirical results. This is also the reason for using VGG16 in HCR-Net and not using complex and powerful architectures, such as ResNet, DenseNet and Inception that have a large number of layers but are not useful for HCR.

Fig. 2 presents the architecture of HCR-Net. It takes an input as a greyscale image of 32×32 pixels and produces output as class probabilities, and the class with the highest probability is predicted as a target. The architecture consists of convolutional, pooling, batch normalization, dropout and dense layers. The lower part of the architecture, enclosed inside the red square in Fig. 2, is similar to VGG16 architecture up to block4_conv2 layer and acts as a feature extractor. It has four convolutional blocks: the first has two convolution layers with 64 filters followed by a max-pooling layer, the second block has two convolutional layers with 128 filters followed by max-pooling, the third block has three convolutional layers with 512 filters. All the convolutional layers use a stride of one and padding as 'same', and all the pooling layers use a stride of two and padding as 'valid'. The convolutional blocks are followed by one batch-normalization layer and two dense layers each of which has 512 neurons and is followed by batch-normalization + dropout (with 35% rate) layers. The last layer is a dense layer with neurons equal to the number of output classes. All convolutional and dense layers use ReLU as an activation function except the output dense layer which uses softmax because it is faster and helps to avoid the gradient vanishing problem. Categorical cross-entropy is used as a loss function with Root Mean Square Propagation (RMSprop)² as an optimizer to update weights/parameters of the network. The complexity of a deep CNN, and hence of HCR-Net is $\Omega(n)$, where *n* is the number of pixels in an image.

²http://www.cs.toronto.edu/~tijmen/csc321/slides/lecture_slides_lec6.pdf

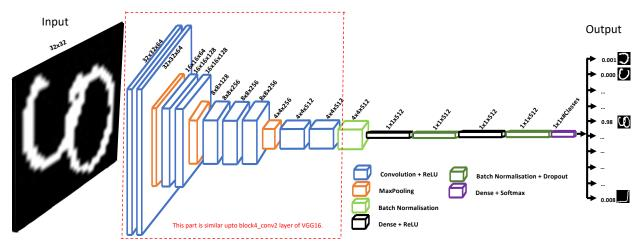


Figure 2: Proposed architecture of HCR-Net

For an input vector x, label vector p, predicted probability vector \hat{p} and for C classes, ReLU, softmax, categorical cross-entropy and RMSprop's weight update rules are given below [75].

$$ReLU(x) = \max\left(0, x\right),\tag{1}$$

$$softmax(x)_i = \frac{exp(x_i)}{\sum_j exp(x_j)},\tag{2}$$

$$l(p, \hat{p}) = -\sum_{i=1}^{C} p_i \log(\hat{p}_i),$$
(3)

$$v_{t} = \beta v_{t-1} + (1 - \beta)g_{t}^{2},$$

$$W_{t+1} = W_{t} - \alpha_{t}V_{t}^{-1/2}g_{t}$$
(4)

with
$$V_t^{-1/2} = \operatorname{diag}(v_t + \epsilon),$$

where v_t is velocity term, $g_t = \nabla f(W_t, \xi_t)$, $\beta \in [0, 1]$, α_t is learning rate (also called as step size), W_t , ξ_t are model weights and randomness at step t, and ϵ is a very small number for numerical stability. The different layers of HCR-Net are discussed below.

Convolution layers are the heart and soul of CNN and also give the network its name. It applies convolution operation which is a repeated application of a set of weights, called a filter, to the input image, and generates a feature map and helps in learning some specific feature during training. So, the use of multiple filters generates multiple feature maps, each learning some aspect of the image. Convolutions are very useful for learning spatial relationships in the input and reducing parameters by sharing weights. Let there are l input feature maps of size m * m, convolutional filter size is n * n with stride s, padding p, number of feature maps k and output size o * o, then the number of parameters and output size in a convolutional layer is given below.

$$#Params = (n * n * l + 1) * k,$$

$$o = \lfloor \frac{m + 2p - n}{s} \rfloor + 1.$$
(5)

Pooling layers (PLs) are commonly inserted after successive convolutional layers. Its function is to down-sample the feature maps obtained from convolutional layers. So, it helps in reducing computations and the number of parameters, hence it avoids over-fitting and helps in achieving local translation invariance. PL uses filters, smaller than feature maps, on patches of feature maps and summarizes the information. The most commonly used pooling operations are max pooling and average pooling, which return the most activated feature and average feature, respectively. Let m * m be the input size of one feature map, n * n be the filter size with stride s and output o * o, then the number of parameters and output size in a pooling layer is given below.

#Params = 0,

$$o = \lfloor \frac{m-n}{s} \rfloor + 1.$$
(6)

Layer (type)	Output Shape	#Params	
Input layer	(None, 32, 32, 3)	0	
block1_conv1 (Conv2D)	(None, 32, 32, 64)	1792	
block1_conv2 (Conv2D)	(None, 32, 32, 64)	36928	
<pre>block1_pool (MaxPooling2D)</pre>	(None, 16, 16, 64)	0	
block2_conv1 (Conv2D)	(None, 16, 16, 128)	73856	
block2_conv2 (Conv2D)	(None, 16, 16, 128)	147584	
block2_pool (MaxPooling2D)	(None, 8, 8, 128)	0	
block3_conv1 (Conv2D)	(None, 8, 8, 256)	295168	
block3_conv2 (Conv2D)	(None, 8, 8, 256)	590080	
block3_conv3 (Conv2D)	(None, 8, 8, 256)	590080	
block3_pool (MaxPooling2D)	(None, 4, 4, 256)	0	
block4_conv1 (Conv2D)	(None, 4, 4, 512)	1180160	
block4_conv2 (Conv2D)	(None, 4, 4, 512)	2359808	
batch_normalization	(None, 4, 4, 512)	2048	
flatten (Flatten)	(None, 8192)	0	
dense (Dense)	(None, 512)	4194816	
batch_normalization_1	(None, 512)	2048	
dropout (Dropout)	(None, 512)	0	
dense_1 (Dense)	(None, 512)	262656	
batch_normalization_2	(Batch (None, 512)	2048	
dropout_1 (Dropout)	(None, 512)	0	
dense_2 (Dense)	(None, 10)	5130	

Table 1: Summary of different layers and parameters of the proposed HCR-Net for an example with 10 classes

Batch-normalization layers It is a technique for training very deep neural networks that normalizes inputs of neural network layers coming from previous layers, and since this is done in batches so the name batch-normalization [41]. It helps to stabilize the training of deep neural networks and get faster convergence. Chen et al. [18] argued that a combination of batch-normalization and dropout outperforms the baselines and gives better training stability and faster convergence. So, we have used a combination of batch-normalization and dropout with dense layers in HCR-Net. Let x_i is *i*-th *d*-dimensional input point, say an image, and x_i^k refers to its *k*-th dimension, *B* be a mini-batch of data points of size *b*, then mean and variance over *B* is,

$$\mu_B = \frac{1}{b} \sum_{i=1}^{b} x_i, \text{ and } \sigma_B^2 = \frac{1}{b} \sum_{i=1}^{b} (x_i - \mu_B)^2.$$
(7)

For d-dimensional input, each dimension is normalized as,

$$\hat{x}_{i}^{(k)} = \frac{x_{i}^{(k)} - \mu_{B}^{(k)}}{\sqrt{\sigma_{B}^{(k)^{2}} + \epsilon}}, \text{ where } k \in [1, d], i \in [1, m],$$
(8)

 ϵ is an arbitrarily small constant added for numerical stability, and the transform is given below,

$$y_i^{(k)} = \gamma^{(k)} x_i^{(k)} + \beta^{(k)}, \tag{9}$$

where y_i refers to output corresponding to input x_i , and $\gamma^{(k)}$ and $\beta^{(k)}$ are parameters learned during training. So, batch-normalization transform is $BN_{\gamma^{(k)}\beta^{(k)}}: x_{i=1,2,..,m}^{(k)} \to y_{i=1,2,..,m}^{(k)}$, with output equal to input and number of parameters equal to 2d.

Dropout layers randomly and temporarily remove a given percentage of neurons from the hidden layers. This is one of the regularization techniques in deep learning and helps neural networks to avoid over-fitting because it helps neural networks remove dependency on any specific neuron. This is not a computationally expensive regularization technique as it does not require any specific implementation or new parameters. The output from the dropout layer is equal to the input of the layer. Mostly, it is used after a dense layer, but it can be used with other layers.

Dense layers This is the most commonly used layer in neural networks. The dense layer, also called the fully connected layer, contains a given number of neurons each of which is connected to all neurons in the previous layer. The output layer is mostly a dense layer which has neurons equal to the number of classes, representing different class

probabilities. Let n_i and n_o be the number of neurons in input and output for a dense layer, then the following equation provides the computation of the number of parameters (#Params) and output size in a Dense layer of a neural network.

$$#Params = n_i * n_o + n_o,$$

Output size = n_o . (10)

Table 1 presents different layers of HCR-Net along with their types, outputs and number of parameters. In the first phase, layers up to block4_conv2 are initialized from pre-trained VGG16 layers and are frozen, i.e., parameters/weights are not updated, and the rest of the layers are trained, so the number of trainable parameters in the first phase is 4,465,674 of total parameters 9,744,202. Moreover, for the second phase, all layer weights are updated so the number of trainable parameters is 9,741,130 while 3,072 are non-trainable. The non-trainable parameters belong to the batch-normalization layer because for each dimension batch-normalization maintains four parameters to keep track of the distributions, out of which two parameters are non-trainable (i.e., moving_mean and moving_variance).

3.2 Transfer learning

In deep learning, transfer learning is a technique to transfer knowledge learned on one task to another related task. For example, use of a pre-trained deep learning network, like VGG16 which is trained on ImageNet, for HCR research. Thus, transfer learning enables the reuse of pre-trained models on a new but related problem. Transfer learning is very useful in faster training, mostly better results and learning on small datasets which otherwise will need large amounts of data for deep learning models [27]. For transfer learning, either pre-trained models can be used, or a source model can be trained first where a large amount of data is available and then the source model can be reused on the target problem. In both cases, the entire model can be reused or part of it. As discussed in Section 2.2, transfer learning has already been studied in HCR and has helped to get better performance, e.g., [72, 32, 27].

As shown in Fig. 2, HCR-Net architecture partly utilizes VGG16 up to block4_conv2 layer and initializes those layers with the pre-trained VGG16. Thus, our use of transfer learning is novel in HCR research to the best of our knowledge as it reuses pre-trained model partly, unlike existing research which uses entire pre-trained models [72, 27]. Moreover, this approach enables to use of transfer learning without using complex models. Details on the training of HCR-Net are provided in Subsection 3.4.

3.3 Image augmentation

Image augmentation is a data augmentation technique which helps to artificially expand the training dataset by creating modified versions of the training images. For example, an input image can be modified by rotation, shear, translation, flip (vertical or horizontal), zoom and their hybrid combinations etc. This helps to apply deep learning techniques for problems with limited datasets which otherwise might not be possible to train on such a dataset. Image augmentation also helps a model to generalize well on the test dataset because of its training on different variants of training images. Some HCR studies have already used image augmentation and reported improvements in the performance of the model, e.g., [20, 27, 96].

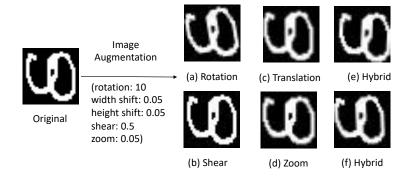


Figure 3: An example of mage augmentation using rotation, translation, shear, zoom and hybrid operations

The application of image augmentation is crucial in improving model performance and generalization capabilities. Image augmentation encompasses a diverse array of transformative operations essential for enriching the training dataset. For example, rotation introduces variations in orientation by rotating images within a certain angle range (-45 to 45 degrees), offering distinct perspectives for model learning. Shearing involves selectively shifting parts of an image, such as slanting or skewing characters, enhancing the model's adaptability to different character structures. Translation

displaces images horizontally or vertically, simulating changes in position and introducing spatial variations. Flipping, whether vertically or horizontally, mirrors the image and is approached cautiously in HCR to preserve character handedness. Zooming adjusts the image scale, providing the model with varying levels of detail, which is especially beneficial for capturing intricate character features. Hybrid combinations allow the simultaneous application of multiple operations, contributing to the creation of a more diverse set of augmented images. Fig. 3 presents an example of image augmentation on a character image and applies rotation, shear, translation, zoom and hybrid operations. It is to be noted that image augmentation should be applied carefully to HCR as it is different from other image classification tasks because it can distort the structure of a character and change its meaning, e.g., horizontal flip or large translation. For specific values for different image augmentation operations, please refer to Section 4.2.

3.4 Two phase training

HCR-Net trains in two phases due to transfer learning. In the first phase, parameters initialized from pre-trained weights of VGG16 are frozen and the rest of the parameters are updated. The model trains faster in the first phase than the second phase and is quite powerful because most of the time it can achieve up to 99% of the final accuracy in just the first epoch and converges in a few epochs. The model obtained after the first phase is sufficient for most of the datasets like handwritten digit recognition.

Table 2: Analysis of two phase training of HCR-Net							
Dataset	Without aug	mentation	With augmentation				
Dataset	First phase	Second phase	First phase	Second phase			
	first Last epoch	last epoch	first Last epoch	last epoch			
Gurmukhi_1.1	96.82 99.28	99.31	94.67 99.18	99.47			
Kannada-mnist	84.05 84.90	85.46	84.45 86.43	88.26			
Mnist	99.05 99.42	99.49	98.87 99.31	99.55			
UCI Devanagari	98.04 99.30	99.42	97.71 99.13	99.59			

In the second training phase of HCR-Net, all the parameters of the network are updated. However, for the first few epochs learning rate is kept very small to avoid abrupt changes to the parameters and avoid losing information. Then, the learning rate is increased, as discussed in Subsec. 4.2. The second phase is useful for complex datasets, is computationally expensive and requires more epochs to converge with little improvements.

Table 2 presents convergence analysis for two phases of HCR-Net. As it is clear from the table, without image augmentation, the first phase can get up to 99% (and more in some cases) of final accuracy in just the first epoch. Moreover, there is a very slight improvement in the second phase. With image augmentation, test accuracy in the first epoch of first-phase training is lower as compared with without augmentation because training images have more diversity and hence more to learn due to modified variants of the images. Further, the with-augmentation second phase shows relatively more improvement over the first phase, as compared with without-augmentation.

Fig. 4 presents convergence analysis of two phases, averaged over five runs, of HCR-Net using RMSprop optimizer on Gurmukhi_1.1 dataset, where the first phase runs for 30 epochs while the second phase runs for 20 epochs. The figure shows how accuracy improves and loss/error reduces with each epoch (i.e., pass through the data), where solid lines represent average results and shaded regions around the lines represent standard deviation in the performance. As it is clear from the figure, HCR-Net shows small deviations in the performance over multiple runs. HCR-Net also converges very quickly in a few epochs, and it is difficult to detect the slight performance improvement obtained in the second phase with bare eyes. Moreover, a small gap between test and train performance shows a nice convergence of the model without over-fitting, obtained with the use of dropout.

4 Experimental results

This section presents statistics about datasets used in the experiments, provides experimental settings, compares HCR-Net against different benchmark studies and some of the state-of-the-art transfer learning techniques, and also discusses error analysis.

4.1 Datasets

The experiments use publicly available datasets from Bangla, Punjabi, Hindi, English, Swedish, Urdu, Farsi, Tibetan, Kannada, Malayalam, Telugu, Marathi, Nepali and Arabic languages belonging to Bangla, Gurmukhi, Devanagari,

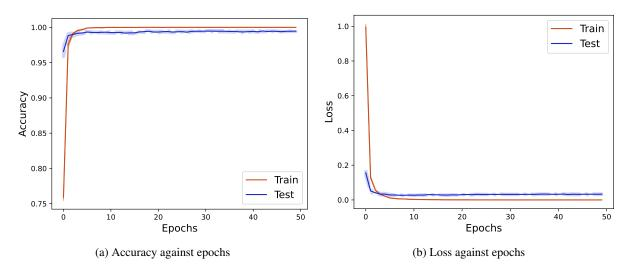


Figure 4: Convergence analysis of HCR-Net on Gurmukhi_1.1 dataset, where the first phase takes the first 30 epochs and the second phase uses the remaining 20 epochs.


Latin, Urdu, Farsi, Tibetan, Kannada, Malayalam, Telugu and Arabic scripts. The statistics of 41 datasets used in the experiments are given in Table 3. The datasets contain two online handwriting datasets (shown with 'O' in the name), namely, IAPR TC-11 and UJIPenChars. The online datasets are first converted to offline images and then the proposed model is applied.

Dataset	Writers	Samples per class	Classes	Training Samples	Testing samples	Total samples
Gurmukhi						
HWRGurmukhi_1.1 [43]	1	100	35	2450	1050	3500
HWRGurmukhi_1.2 [43]	10	10	35	2450	1050	3500
HWRGurmukhi_1.3 [43]	100	1	35	2450	1050	3500
HWRGurmukhi_2.1 [43]	1	100	56	3920	1680	5600
HWRGurmukhi_2.2 [43]	10	10	56	3920	1680	5600
HWRGurmukhi_2.3 [43]	100	1	56	3920	1680	5600
HWRGurmukhi_3.1 [43]	200	1	35	4900	2100	7000
Devanagari						
Nepali (combined) [67]	40	-	58	-	_	12,912
Nepali numeral [67]	40	-	10	-	_	2880
Nepali vowels [67]	40	-	12	-	_	2652
Nepali consonants [67]	40	-	36	-	_	7380
Marathi numerals [27]	100	100	10	800	200	1000
Marathi characters [27]	100	100	48	3840	960	4800
Marathi combined [27]	100	100	58	4640	1160	5800
UCI Devanagari [1] numerals	-	2000	10	17,000	3,000	20,000
UCI Devanagari [1] characters	-	2000	36	61,200	10,800	72,000
UCI Devanagari [1] total	-	2000	46	78,200	13,800	92,000
CMATERdb_3.2.1 Devanagari [25, 24] Numeral	_	_	10	2400	600	3000
IAPR TC-11 (O) [83]	25	_	36	_	_	1800
Bangla CMATERdb_3.1.1 (Bangla numeral) [25]	_	_	10	4089	1019	5108

Table 3: Statistics for different HCR datasets

CMATERdb_3.1.2 (Bangla character) [23]	_	300	50	12,000	3,000	15,000
CMATERdb 3.1.3.3						
(Bangla compound [22]	335	_	171	44,152	11,126	55,278
character)						
Banglalekha-isolated [10]			10	15802	3946	19748
	_	_	10	15002	3940	19740
Banglalekha-isolated [10]	_	_	50	79179	19771	98950
character			50	17117	17771	70750
Banglalekha-isolated [10]	_	_	84	132914	33191	166105
comonica			-			
ISI Bangla [7]	-	-	10	19392	4000	23,392
Latin						
UJIPenchars (O) [57]	11	-	35	1240	124	1364
mnist [53]	-	7,000	10	60,000	10,000	70,000
ARDIS-II [51]	-	_	10	6602	1000	7602
ARDIS-III [51]	_	-	10	6600	1000	7600
ARDIS-IV [51]	_	-	10	6600	1000	7600
Malayalam*						
Amrita_MalCharDb [62]	77	_	85	17,236	6,360	29,302
Malayalam_DB [61]	77	_	85	22,942	6,360	29,302
Telugu						
CMATERdb 3.4.1 [25]			10	2400	(00	2000
(Telugu numeral) [25]	_	-	10	2400	600	3000
Kannada						
Kannada-mnist [70]	_	_	_	10	60,000	10,240
					60,000	10,000
Urdu					,	
Urdu [4]	_	_	10	6,606	1,414	8020
Farsi				0,000	-,	
Farsi [47]	_	_	10	60,000	20,000	80,000
Tibetan				-		·
Tibetan-mnist	_	_	10	14,214	3,554	17,768
Arabic				,	*	,
MADBase	_	_	10	60,000	10,000	70,000
* D 1 1	1 1100 1	1 11	-	, •	- , •	,

* Both datasets are the same but differ in the splitting.



Few samples of some scripts are presented in Table 4, where samples are taken from UCI Devanagari, CMATERdb 3.1.1 & CMATERdb 3.1.2 (Bangla) and UJIPenChars (Latin) datasets. This highlights structural differences in different scripts, e.g., a horizontal line above the character is used in Devanagari and Bangla scripts but not in Latin script. This table also shows some noise (for Bangla) in recording different characters, which makes HCR a challenging task.

4.2 Experimental setup

Different hyperparameters of the HCR-Net, e.g., learning rate, mini-batch size, number of layers, neurons and optimizer are selected by trial over a range of values. Each experiment uses a mini-batch size of 32 and RMSprop as an optimizer.

Although, RMSprop and Adam (Adaptive Moment Estimation), which are popular in HCR research, show similar test accuracy but RMSprop is selected because it takes less time for training. Image augmentation uses rotation of 10 degrees, horizontal and vertical shift of 0.05, shear of 0.5 and zoom of 0.05. Experiments use a staircase learning rate to better control the convergence of the learning algorithms. The first phase starts with a high learning rate of 1e-4 to get faster convergence up to five epochs, and then the learning rate is decreased to 5e-5 for the rest of the epochs.

In the second phase, up to five epochs learning rate is 1e-7 to avoid abrupt changes in weights, for the rest of the epochs except the last five, the learning rate is increased to 5e-6 and then further decreased to 1e-6 in the last five epochs. The number of epochs required to train HCR-Net is dependent on the dataset and trained until test accuracy becomes stable. Generally, without image augmentation, the first phase is run for 30 epochs and the second phase is run for at least 20 epochs. With image augmentation, the first phase is run for 10 epochs and the second phase is run for at least 50 epochs, this is because training with image augmentation learns more on diverse images than without augmentation and takes longer to converge. All the experiments are implemented using Keras library³, averaged over five runs and executed on MacBook Pro (RAM 16 GB, Core-i7).

The datasets are partitioned into 80:20 ratios for train and test, respectively wherever test sets are not separately available. The experimental results are reported on the test dataset using accuracy, precision, recall and F1-score. But, as it is clear from experiments with different datasets, all the metrics have almost similar values due to class-balanced datasets, so accuracy is a sufficient metric for HCR. Some authors also present test error/cost as a metric, since cost is dependent on the objective function/model used for recognition so cost is not a good metric and is not used. Moreover, test accuracy is reported at the last epoch of the network training, unlike some authors reporting the best accuracy which is not the correct way. This is because, during the training of a model, there may be a spike in test accuracy, i.e., the optimizer may enter the best solution region for a given test set but that might not give the best generalization at that epoch because the decision to select the model is based on the test dataset. So, the test accuracy is reported using test accuracy at the last epoch of training or reports should be reported at the last epoch of training or reports should be reported at the last epoch of training or reports should be reported on a separate dataset not used to decide the model, e.g., dividing the dataset into train, validation and test sets where train and validation may be used for training and final performance should be reported on the test set. Similarly, the training accuracy is also not a good metric for reporting HCR results because that does not reflect the generalization of the model may be overfitting on the training dataset.

Table 5: Performance of HCR-Net on Gurmukhi script without with augmentation							
Dataset	Precision	Recall		Accuracy			
Dataset	1 recision	Ketan		At last epoch	Best		
HWRGurmukhi_1.1	99.34 99.48	99.31 99.47	99.31 99.47	99.31 99.47	99.49 99.52		
HWRGurmukhi_1.2	99.53 98.31	99.50 98.17	99.50 98.16	99.50 98.17	99.81 98.63		
HWRGurmukhi_1.3	96.71 96.02	96.53 95.64	96.53 95.66	96.53 95.64	96.69 95.96		
HWRGurmukhi_2.1	98.95 98.91	98.94 98.83	98.93 98.83	98.94 98.83	99.18 99.02		
HWRGurmukhi_2.2	94.58 93.85	94.11 93.37	93.95 93.20	94.11 93.37	94.30 93.76		
HWRGurmukhi_2.3	93.74 93.52	93.37 93.25	93.19 93.04	93.37 93.25	93.68 93.45		
HWRGurmukhi_3.1	97.40 96.90	97.34 96.68	97.33 96.66	97.34 96.68	97.4996.99		

4.3 Preprocessing

This paper does not use extensive preprocessing but simple preprocessing techniques as a generic architecture is developed for different scripts. HCR-Net uses greyscale character images of size 32×32 as inputs, and if image augmentation is turned on, then during the training on the fly applies image augmentation of rotation (10 degrees), translation (0.05), sheer (0.05), zoom (0.05) and hybrid combinations. Wherever possible, the character images are plotted against a black background to simplify the computations. All image pixel intensities are scaled to a range of 0 to 1.

4.4 Comparative study

This subsection provides experimental results and comparisons with the literature. The performance of HCR-Net is reported on the test dataset using accuracy, precision, recall and F1-score without and with augmentation, respectively and is separated using '|'. We also present the best accuracy, in addition to accuracy at the last epoch just to show that the best test accuracy during training is almost all the time more than accuracy at the last epoch. However, we compare

³https://keras.io

Dataset	Reference	Methodology	Accuracy
HWRGurmukhi_1.	1 [43]	Random forest with diagonal features	97.40
	HCR-Net	our work	99.47
HWRGurmukhi_1.2	2 [43]	Random forest with intersection and open end	93.50
		points features	
	HCR-Net	our work	99.50
HWRGurmukhi_1.	3 [43]	MLP with directional features	91.70
	HCR-Net	our work	96.53
HWRGurmukhi_2.	1 [43]	Random forest with diagonal features	92.60
	HCR-Net	our work	98.94
HWRGurmukhi_2.2	2 [43]	MLP with zoning features	91.50
	HCR-Net	our work	94.11
HWRGurmukhi_2.	3 [43]	Random forest with intersection and open end	85.30
		points features	
	HCR-Net	our work	93.37
HWRGurmukhi_3.	1 [43]	Random forest with diagonal features	90.50
	HCR-Net	our work	97.34

 Table 6: Recognition rates on Gurmukhi datasets

only test accuracy at the last epoch with the existing results. The following subsections discuss the results for different scripts.

4.4.1 Gurmukhi script

Table 5 presents the performance of HCR-Net on the Gurmukhi script. All the performance metrics for each dataset show similar results because datasets are class-balanced. HCR-Net performs very well even though the datasets are quite small, and that is because of the power of transfer learning from VGG16. Moreover, image augmentation shows improvement only on HWRGurmukhi_1.1 but for the rest of the datasets it leads to a reduction in performance. This is because the datasets are collected in controlled environments and have lesser noise than real-world handwriting so expansion of the datasets with image augmentation techniques does not improve recognition.

Table 6 presents a comparative study of HCR-Net against the state-of-art results. Since these are recently released public datasets so there is not much literature to compare. From the table, it is clear that HCR-Net outperforms existing results and provides new benchmarks on all seven datasets, and shows up to seven percent improvement in the test accuracy. This is because [43] has used traditional machine learning techniques with handcrafted features. In the comparison of 1.1 with 1.3 or comparison of 2.1 with 2.3, cases with an equal number of samples and classes but 1 and 100 writers, respectively, show a decrease in test accuracy with an increase in number of writers. This makes the point that different people have different writing styles which impact the performance.

4.4.2 Devanagari script

Table 7 presents the performance of HCR-Net on Nepali, Hindi and Marathi languages which share Devanagari script. All the performance metrics for each dataset show similar results because datasets are class-balanced. Image augmentation shows slight improvement on most of the datasets. It is to be noted that datasets with low performance, e.g., Marathi character and IAPR TC-11 (O) etc., show better improvements with image augmentation than others because others, like UCI Devanagari, have already reached a high level of performance and have a large number of samples.

Table 8 presents a comparative study of HCR-Net against the state-of-art results. From the table, it is clear that HCR-Net performs quite well and provides new benchmarks on Marathi numeral, UCI Devanagari (numeral and character) and Nepali (numeral, vowel consonants and combined). For the Nepali combined dataset, there is no reported result so there is not any literature to compare. The IAPR TC-11 dataset is a small online handwriting dataset which is converted to image form, and HCR-Net is able to beat the baseline model for the IAPR TC-11 dataset. So, this demonstrates HCR-Net's capability to recognize online handwriting, and it can perform better if datasets are larger. HCR-Net shows the largest improvements with the Nepali vowel dataset because the baseline uses handcrafted features with shallow learning, unlike HCR-Net which is powered by deep learning, image augmentation and transfer learning techniques. Additionally, the experiments were able to achieve a perfect score of 100% test accuracy on the UCI numeral dataset four out of five times, which averaged 99.99%. This is due to the large size of the UCI numeral dataset.

Dataset	Precision	Precision Recall		Accu	racy
Dataset	Precision	Kecan	F1-score	At last epoch	Best
UCI Devanagari numeral	99.97 99.99	99.97 99.99	99.97 99.99	99.97 99.99	99.99 100.00
UCI Devanagari character	99.33 99.45	99.33 99.45	99.33 99.45	99.33 99.45	99.34 99.48
UCI Devanagari combined	99.42 99.59	99.42 99.59	99.42 99.59	99.42 99.59	99.45 99.61
Marathi numeral	99.05 98.86	99.00 98.80	99.00 98.80	99.00 98.80	99.20 99.30
Marathi character	94.36 95.34	94.12 94.97	94.10 95.00	94.12 94.97	94.33 95.20
Marathi combined	95.02 95.80	94.77 95.51	94.76 95.52	94.77 95.51	94.96 95.84
CMATERdb 3.2.1	98.67 98.26	98.63 98.23	98.64 98.24	98.63 98.23	99.03 98.57
Nepali combined	95.03 95.20	94.68 94.80	94.66 94.77	94.99 95.10	95.17 95.28
Nepali numeral	99.79 99.59	99.79 99.58	99.79 99.58	99.79 99.58	99.89 99.82
Nepali vowel	98.37 97.54	98.26 97.39	98.26 97.39	98.26 97.39	98.86 97.92
Nepali consonants	93.98 94.07	93.56 93.60	93.50 93.53	93.56 93.60	93.96 94.09
IAPR TC-11 (O)	95.05 95.71	94.39 95.28	94.24 95.19	94.39 95.28	95.22 96.00

Table 7: Performance	e of HCR-Net o	on Devanagari	script without	with augmentation

Table 8: Recognition rates on Devanagari datasets

Dataset	Reference	Methodology	Accuracy
Marathi character	[27]	fine-tuned VGG16	97.20
	HCR-Net	our work	94.97
Marathi numeral	[27]	fine-tuned VGG16	95.50
	HCR-Net	our work	99.00
Marathi combined	[27]	fine-tuned VGG16	96.55
	HCR-Net	our work	95.51
IAPR TC-11 (O)	[83]	hierarchical stroke clustering and stroke-matching technique	95.00
	[82]	hierarchical stroke clustering and stroke-matching technique	97.00
	HCR-Net	our work	95.28
UCI Devanagari nu- meral	[1]	Deep CNN	98.47
		LeNet	98.26
	[84]	Back-propagation neural network with projection histogram	92.20
		Back-propagation neural network with chain code histogram	92.70
		Deep Auto-encoder network	98.20
	[85]	a multi-column multi-scale CNN architecture + SVM	99.50
	[27]	fine-tuned VGG16	99.40
	HCR-Net	our work	99.99
UCI Devanagari charac- ter	[80]	CNN	93.00
	[33]	Multi-objective (recognition accuracy, redundancy of local regions and average recognition time per image) optimiza- tion to find the informative regions of the character image. Histogram of gradients (HOG) features+Convex hull fea- tures + quad-tree based Longest run features + SVM	94.15
	[27]	fine-tuned VGG16	97.80
	HCR-Net	our work	99.45
UCI Devanagari com- bined	[1]	deep CNN architecture	98.47
	[76]	CNN architecture with 8 Layers	96.90
	[58]	GAN + CNN Classifier	97.38
	[32]	deep CNN architecture	99.54

		DenseNet-121	99.60*
	HCR-Net	our work	99.59
CMATERdb 3.2.1 (De-	[30]	Histogram of Oriented Pixel Positions and Point-Light	98.01
vanagari numeral)		Source-based Shadow with random forest	
-	[32]	deep CNN architecture	98.70
	[24]	modular Principal Component Analysis + quadtree based	98.70
		Longest-Run (QTLR) features + SVM	
	[85]	a multi-column multi-scale CNN architecture + SVM	99.50
	HCR-Net	our work	98.63
Nepali numeral	[67]	directional features, moment invariant features, Euler num-	94.44
		ber, centroid of image, eccentricity and area of character	
		skeleton + MLP and radial basis function	
	[30]	Histogram of Oriented Pixel Positions and Point-Light	98.60
		Source-based Shadow with k-NN	
	HCR-Net	our work	99.79
Nepali vowel	[67]	directional features, moment invariant features, Euler num-	86.04
		ber, centroid of image, eccentricity and area of character	
		skeleton + MLP and radial basis function	
	HCR-Net	our work	98.26
Nepali consonants	[67]	directional features, moment invariant features, Euler num-	80.25
		ber, centroid of image, eccentricity and area of character	
		skeleton + MLP and radial basis function	
	HCR-Net	our work	93.60
Nepali (combined)	HCR-Net	our work	95.10

* it appears authors have reported the max accuracy obtained during the training without averaging

4.4.3 Latin script

Table 9 presents the performance of HCR-Net on Swedish and English languages sharing Latin script. All the performance metrics for each dataset show similar results because the datasets are class-balanced. Image augmentation shows slight improvement on all of the datasets except ARDIS-III where there is a very slight drop in performance. This is because the datasets are large and already show good performance so there is little scope for improvement. The performance of UJIPenchars (O), an online handwriting dataset, is low compared to other datasets and shows the highest improvement with image augmentation. This is because it has only 1240 training points with 35 classes which are much smaller than the rest of the datasets.

Table 9: Performance of HCR-Net on Latin script without with augmentation

Dataset	Dragician	recision Recall	F1-score	Accuracy	
Dataset	Frecision			At last epoch	Best
mnist	99.50 99.55	99.48 99.54	99.49 99.55	99.49 99.55	99.54 99.61
ARDIS-II	99.68 99.78	99.68 99.78	99.68 99.78	99.68 99.78	99.80 99.96
ARDIS-III	99.84 99.80	99.84 99.80	99.84 99.80	99.84 99.80	100.00 99.96
ARDIS-IV	99.40 99.49	99.40 99.48	99.40 99.48	99.40 99.48	99.56 99.62
UJIPenchars (O)	85.70 86.05	86.86 87.71	84.76 85.20	87.74 88.23	89.19 89.68

Table 10 presents a comparative study of HCR-Net against the state-of-art results. From the table, it is clear that HCR-Net performs quite well and provides new benchmarks on the ARDIS dataset (II, III and IV). mnist is a widely used benchmark dataset in computer vision and has extensive literature, here we have presented some representative studies only. Despite being a generic architecture, HCR-Net shows good performance on mnist with a very low error. ARDIS dataset is present in three different formats with different preprocessing and noise levels. HCR-Net outperforms on all datasets, including results given in literature without the name of the exact variant of ARDIS. Our proposed method shows large improvements as compared with the existing literature for ARDIS. Moreover, there is no result reported in the literature for the ARDIS-IV dataset so there is nothing to compare. It is further noted that HCR-Net performs consistently across different variants of the ARDIS dataset and shows near-perfect performance, despite different noise levels. This demonstrates the robust performance of the proposed script independent network. HCR-Net does not perform well on the UJIPenchars (O), an online dataset, because it is a very small online handwriting dataset but the performance is still comparable to the existing literature.

Dataset	Reference	Methodology	Accuracy
mnist	[61]	CNN based on scattering transform-based wavelet filters	99.31
	[33]	Multi-objective (recognition accuracy, redundancy of local	98.92
		regions and average recognition time per image) optimiza-	
		tion to find the informative regions of character image +	
		SVM	
	[99]	CNN based architecture with DropConnect layer	99.79
	HCR-Net	our work	99.55
ARDIS	[51]	CNN	98.60
	[42]	pre-trained LeNet	98.20
ARDIS-II	[30]	Histogram of Oriented Pixel Positions and Point-Light	94.27
		Source-based Shadow with random forest	
	HCR-Net	our work	99.78
ARDIS-III	[30]	Histogram of Oriented Pixel Positions and Point-Light	94.27
		Source-based Shadow with sequential minimal optimiza-	
		tion	
	HCR-Net	our work	99.84
ARDIS-IV	HCR-Net	our work	99.48
UJIPenchars (O)	[57]	Microsoft Tablet PC SDK recognition engine	91.60
	[73]	approximate dynamic time warping	89.10
	HCR-Net	our work	88.23

Table 10: Recognition rates on Latin datasets

4.4.4 Telugu, Malayalam and Kannada scripts

Table 11 presents the performance of HCR-Net on Telugu, Malayalam and Kannada scripts' datasets. All the performance metrics for each dataset show similar results. Image augmentation shows slight improvement on most of the datasets except CMATERdb 3.4.1 where there is a very slight drop in performance. Kannada-mnist comes with two test sets, one of which is an out-of-distribution noisy test set, called Dig-mnist. Interestingly, image augmentation shows a sharp improvement of around three percent in the test accuracy for Dig-mnist, this is because image augmentation produces modified variants of images which are not present in the training set and helps in better generalization, which is more helpful in this case because Dig-mnist is an out-of-distribution noisy dataset. Moreover, best accuracy values are missing for the Kannada-mnist test set because it was used for final evaluation and Dig-mnist was used for evaluation during the training.

Detect	Precision	Recall	E1 coore	Accuracy		
Dataset	Precision	Recall	F1-score	At last epoch Best		
CMATERdb 3.4.1	98.80 98.40	98.77 98.30	98.77 98.30	98.77 98.30	99.13 98.57	
Amrita_MalCharDb	94.98 95.32	94.73 94.99	94.77 95.05	94.84 95.15	94.87 95.28	
Malayalam_DB	95.12 95.45	94.87 95.16	94.91 95.20	94.95 95.32	95.02 95.42	
Kannada-mnist (test-set)	98.08 98.30	98.05 98.27	98.05 98.26	98.05 98.27		
Kannada-mnist (Dig-mnist)	86.00 88.57	85.46 88.26	85.45 88.28	85.46 88.26	86.61 88.72	

Table 12 presents a comparative study of HCR-Net against the state-of-art results. From the table, it is clear that HCR-Net performs quite well and provides new benchmarks on Amrita_MalCharDb, Malayalam_DB and Kannada-mnist (Dig-mnist) datasets. CMATERdb 3.4.1 has few versions and it appears that [24] used a different version as the dataset statistics are different than the one used in our work. We obtained a huge improvement of over 11% on Dig-mnist, which is an out-of-distribution noisy dataset collected from a practical situation, because of image augmentation (as reported in Table 11) and transfer learning. This demonstrates the robustness of the proposed HCR-Net and its suitability for practical real-world applications where data are noisy and have different styles.

Dataset	Reference	Methodology	Accuracy
CMATERdb 3.4.1	[24]	Modular Principal Component Analysis + quadtree based	99.20
		Longest-Run (QTLR) features + SVM	
	[85]	a multi-column multi-scale CNN architecture + SVM	99.5 0*
	[30]	Histogram of Oriented Pixel Positions and Point-Light	99.03
		Source-based Shadow with random forest	
	HCR-Net	our work	98.77
Malayalam_DB	[61]	CNN based on scattering transform-based wavelet filters	93.77
-		SmallResnet based on scattering transform-based wavelet	92.85
		filters	
		SmallResnet based on scattering transform-based wavelet	95.27
		filters + image augmentation	
	HCR-Net	our work	95.32
Amrita_MalCharDb	[62]	CNN based on scattering transform-based wavelet filters as	91.05
		feature extractor and Linear SVM as classifier	
	HCR-Net	our work	95.15
Kannada-mnist (test	[70]	End-to-end training using CNN based architecture	96.80
set)			
	[58]	GAN + CNN Classifier	98.70
	[81]	deep residual network ResNeXt	97.36
	HCR-Net	our work	98.27
Kannada-mnist (Dig-	[70]	End-to-end training using CNN based architecture	76.10
mnist)			
	[81]	deep residual network ResNeXt	79.06
	HCR-Net	our work	88.26

T-1-1- 10. D • . • T-1-M-1-1 JIZ

* authors used different training dataset

4.4.5 Bangla script

Bangla is one of the widely studied Indian scripts and it has several public datasets which further enhance the research of this script (refer to [90] for a survey on Bangla handwritten numeral recognition). Table 13 presents the performance of HCR-Net on Bangla script datasets. All the performance metrics for each dataset show similar results. Image augmentation shows slight improvement on most of the datasets except 3.1.1 and 3.1.2 where there is a slight drop in performance and 3.1.3.3 shows large improvements. This is because the 3.1.3.3 dataset has low performance compared to the others and hence there is more scope for improvement.

Table 13: Performance of HCR-Net on Bangla script without with augmentation

Dataset	Precision	Recall	F1-score	Accuracy	
Dataset	Trecision	Recall F1-score		At last epoch	Best
CMATERdb 3.1.1	98.86 98.52	98.84 98.49	98.84 98.49	98.84 98.49	98.98 98.74
CMATERdb 3.1.2	97.46 96.69	97.42 96.61	97.42 96.60	97.42 96.61	97.59 96.77
CMATERdb 3.1.3.3	89.09 92.53	88.75 92.17	88.81 92.21	88.73 92.19	88.81 92.35
ISI Bangla	99.26 99.44	99.26 99.44	99.25 99.43	99.26 99.44	99.33 99.51
Bangalalekha_isolated numerals	99.24 99.40	99.24 99.40	99.24 99.40	99.24 99.40	99.30 99.50
Bangalalekha_isolated characters	96.96 97.32	96.94 97.30	96.94 97.30	96.95 97.30	96.99 97.31
Bangalalekha_isolated combined	95.74 96.21	95.69 96.18	95.69 96.18	95.70 96.19	95.74 96.20

Table 14 presents a comparative study of HCR-Net against the state-of-art results. From the table, it is clear that HCR-Net performs quite well and provides a few new benchmarks on Banglalekha-isolated (numerals, characters and combined). It is observed that HCR-Net lags for complex problems with a large number of classes, like CMATERdb 3.1.3.3 which has 171 classes, and also trains slowly and takes a large number of epochs, 180 in this case. However, HCR-Net performs second-best for CMATERdb 3.1.3.3, while the rest show a large performance gap. It is also noted that among Bangla datasets, CMATERdb 3.1.3.3 obtains the lowest performance due large number of classes. Moreover, it is

Dataset	Reference	ecognition rates on Bangla datasets Methodology	Accuracy
CMATERdb 3.1.1	[25]	SVM classifier using GA for region subsampling of local	97.70
(Bangla numeral)	[=0]	features	21110
(8)	[24]	Modular Principal Component Analysis and Quad-tree	98.55
		based hierarchically derived Longest-Run features + SVM	
	[78]	Axiomatic Fuzzy Set theory to calculate features' combined	97.45
		class separability + quad-tree based longest-run feature set	
		and gradient-based directional feature set + SVM	
	[85]	a multi-column multi-scale CNN architecture + SVM	100.00*
	[46]	spatial pyramid pooling and fusion of features from different	98.80
		layers of CNN	
	[27]	fine-tuned VGG16	97.45
	[30]	Histogram of Oriented Pixel Positions and Point-Light	98.50
		Source-based Shadow with random forest	
	HCR-Net	our work	98.84
CMATERdb 3.1.2	[9]	local chain code histograms + SVM	92.14
(Bangla basic charac- ter)			
,	[85]	a multi-column multi-scale CNN architecture + SVM	100.00
	[20]	CNN based architecture	93.37
	[46]	spatial pyramid pooling and fusion of features from different	98.56
		layers of CNN	
	[27]	fine-tuned VGG16	95.83
	HCR-Net	our work	97.42
CMATERdb 3.1.3.3 (compound character)	[26]	Genetic algorithm based Two pass approach + SVM	87.50
-	[22]	A convex hull and quad tree-based features + SVM	79.35
	[79]		90.33
	[85]	a multi-column multi-scale CNN architecture + SVM	98.12 *
	[71]		88.74
	[46]	spatial pyramid pooling and fusion of features from different layers of CNN	95.70
	HCR-Net	our work	92.19
ISI Bangla	[42]	pre-trained LeNet	97.05
	[8]	multilayer perceptron classifiers using wavelet-based multi- resolution features	98.20
	[86]	Multi-objective (recognition accuracy and recognition cost	98.23
		per image) optimization to find the informative regions of character image + SVM	
	[33]	Multi-objective (recognition accuracy, redundancy of local	98.61
	[55]	regions and average recognition time per image) optimiza-	70.01
		tion to find the informative regions of character image + SVM	
	[96]	densely connected CNN and image augmentation	99.78
	HCR-Net	our work	99.44
Banglalekha-isolated	[20]	CNN based architecture (2 Conv2D)	95.25
combined	HCR-Net	our work	96.19
Banglalekha-isolated numbers	[42]	pre-trained LeNet	94.86
numbers	HCR-Net	our work	99.40
Banglalekha-isolated	HCR-Net	our work	97.30
characters			21100

* authors used a different version of dataset

observed that a multi-column multi-scale CNN architecture proposed by [85] performs exceptionally well for the Bangla script.

4.4.6 Few other scripts

Table 15 presents the performance of HCR-Net on Farsi, Urdu, Tibetan and Arabic scripts' datasets. All the performance metrics for each dataset show similar results. Image augmentation does not show consistent improvements on most of the datasets as there are slight changes in the performance which could be because of randomness associated with the experiments and the fact that these datasets already show high performance without image augmentation, leaving little space for further improvements.

Table 15: Performance of HCR-Net on Farsi, Urdu, Tibetan and Arabic scripts without with augmentation

Dataset	Precision	Recall	F1-score	Accuracy	
	Precision	Recall	r 1-score	At last epoch	
Farsi	99.38 99.29	99.38 99.28	99.38 99.28	99.38 99.28	99.39 99.35
Urdu	98.63 98.83	98.66 98.83	98.64 98.83	98.66 98.84	98.95 99.01
Tibetan-mnist	99.37 99.26	99.37 99.27	99.37 99.26	99.35 99.24	99.43 99.41
MADBase	99.21 99.26	99.21 99.25	99.21 99.25	99.21 99.25	99.32 99.33

Table 16 presents a comparative study of HCR-Net against the state-of-art results. From the table, it is clear that HCR-Net performs quite well and provides new benchmarks on Urdu, Tibetan-mnist and MADBase datasets. For FARSI, DenseNet based model performs the best followed by HCR-Net with a very small margin. It is also noted that among these scripts Urdu has the smallest dataset and HCR-Net performs the best with more than one and a half percent improvement over the baselines leading to near-perfect performance.

Dataset	Reference	Methodology	Accuracy
FARSI	[68]	PCA+SVM	99.07
	[2]	CNN based architecture	99.34
	[11]	DenseNet + data augmentation	99.49
	HCR-Net	our work	99.38
Urdu	[42]	pre-trained LeNet	97.31
	[2]	CNN based architecture	96.57
	[4]	autoencoder and CNN architecture	97.00
	HCR-Net	our work	98.84
Tibetan-mnist	[42]	pre-trained LeNet	98.31
	HCR-Net	our work	99.35
MADBase	[42]	pre-trained LeNet	98.93
	[5]	LeNet + LSTM	98.47
	HCR-Net	our work	99.25

Table 16: Recognition rates Farsi, Urdu, Tibetan and Arabic scripts' datasets

Thus, from these experiments, we conclude that HCR-Net is a script independent architecture which can handle different scripts. It performs very well and establishes several new benchmarks. It is observed that HCR-Net shows very high performance on datasets with a smaller number of classes, like numerals. The image augmentation component of HCR-Net shows great performance improvement when the test dataset is out-of-distribution and noisy, e.g., Dig-mnist (Table 11) and ARDIS (Table 9. Transfer learning helps HCR-Net to get faster convergence, robust results and better generalization (Fig. 4 and Table 2).

4.4.7 Comparison with transfer learning techniques

Here, we compare HCR-Net against some of the popularly used state-of-the-art transfer learning techniques for HCR as VGG16 [87], Xception [19], ResNet50 [35], InceptionV3 [98] and DenseNet121 [37]. Fig. 5 presents the comparative study in terms of test accuracy and number of trainable parameters to measure the computational performance using the UCI Devanagari Numeral dataset. The experimental setup for HCR-Net and other transfer learning techniques is the same. All methods train in two phases, where the first phase trains only the classifier layer while the second phase trains the entire network. From the figure, it is clear that HCR-Net significantly (p-value=0.00099 using Student's t-test) outperforms the rest of the transfer learning techniques, and VGG16 is the second-best technique. ResNet50 is the worst performer in terms of test accuracy. However, all the transfer learning approaches show impressive performance and that is why they are widely used in the HCR research. It is also observed that only HCR-Net shows fast convergence and could achieve high performance immediately after the first epoch (please refer to Subsec. 3.4 for HCR-Net convergence, however, the convergence of the rest of the techniques is not shown here). In terms of computational efficiency,

DenseNet121 and HCR-Net are the first and second best techniques, respectively, and have a large gap from the rest of the techniques. HCR-Net reduces the number of trainable parameters of the corresponding VGG16 by 34% and thus is a computationally efficient technique.

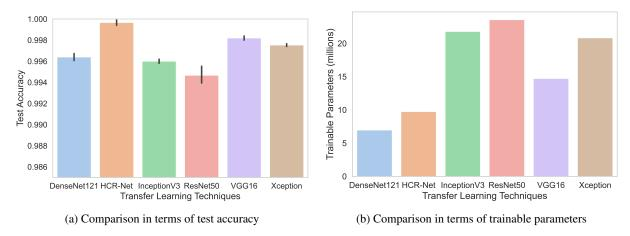


Figure 5: Performance comparison of HCR-Net against state-of-the-art transfer learning techniques for HCR

4.5 Misclassification analysis

In this subsection, the causes of misclassifications are analysed by taking examples of the UCI Devanagari numeral dataset and the IAPR-11 Devanagari dataset, where HCR-Net outperforms and lacks, respectively.

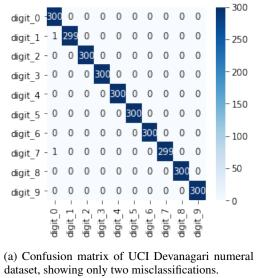




Figure 6: Miss-classification analysis: (a) confusion matrix of UCI Devanagari numeral dataset, (b) actual 'digit_0' in UCI Devanagari numeral dataset, (c) and (d) show 'digit_7' and 'digit_9', respectively, miss-classified as 'digit_0' on UCI Devanagari numeral dataset, (e) and (f) actual 'ta' and 'na' which is miss-classified as 'ta' on IAPR-11 (O) Devanagari dataset.

Sub-fig. 6a presents a confusion matrix which shows only two misclassifications where 'digit_1' and 'digit_7' are classified as 'digit_0'. For 'digit_1', this is due to deviations in the structure by the writer, i.e., due to bad handwriting

and for 'digit_7', this appears to be noise in the recording process as some part of the character seems to be cropped, and it is impossible even for humans to find the class of the character.

Sub-figs. 6e and 6f study misclassifications on the IAPR-11 dataset, which is a small dataset. Here, one reason for the misclassifications is due to the similarity in the structure of the characters. As it is clear from the figures, the character 'na' is miss-classified as 'ta' because they look quite similar, in fact, this is the major cause for misclassifications. Thus, as observed in the literature [27], bad handwriting, errors/noises in the recording process and similarity in the structure of characters cause misclassifications.

5 Conclusion and discussion

HCR is a widely studied challenging learning problem in pattern recognition, which has a variety of applications, like in the automated processing of documents. However, there is a lack of research on script independent HCR. This is mainly because of the focus of conventional research on handcrafted feature extraction techniques, the diversity of different scripts and the unavailability of existing datasets and code repositories. Moreover, deep learning, especially CNN, provides a great opportunity to develop script independent models, however, deep learning research in handwriting is still in its infancy and models developed for HCR are focused on specific scripts.

This paper proposed the first script independent deep learning architecture for HCR, called HCR-Net, and started a new research direction for HCR research to develop script independent techniques. HCR-Net uses a novel transfer learning approach for HCR, which partly utilizes a pre-trained VGG16 network to initialize some parts of HCR-Net, unlike the existing techniques which utilize the entire feature extraction layers. The proposed transfer learning technique is based on the hypothesis that HCR is a simpler task as compared to tasks for which pre-trained networks are developed so HCR does not need all the feature extraction layers of the pre-trained networks. Powered by transfer learning and image augmentation, HCR-Net is a computationally efficient technique which can learn faster, and learn on small datasets, unlike standard deep learning techniques which need large amounts of data, and provide better generalizations across several scripts. This work is reproducible, and publicly released at https://github.com/jmdvinodjmd/HCR-Net.

The empirical results proved the efficacy of HCR-Net on 40 publicly available datasets of Bangla, Punjabi, Hindi, English, Swedish, Urdu, Farsi, Tibetan, Kannada, Malayalam, Telugu, Marathi, Nepali and Arabic languages. These datasets do not contain any sensitive information about the writers, mitigating privacy concerns. HCR-Net established 26 new benchmark results while performing close to the best results in the rest cases, and showed performance improvements up to 11% against the existing results, which presents HCR-Net as a script independent architecture for HCR. HCR-Net also significantly outperformed state-of-the-art transfer learning techniques for HCR and was able to reduce number number of trainable parameters of corresponding VGG16 by 34%. In addition to that, among the transfer learning techniques, HCR-Net has the fastest convergence rate as it can achieve up to 99% of final performance in the very first epoch. From miss-classification analysis, it is observed that errors occur mainly due to noisy datasets, bad handwriting and similarity in different characters. We acknowledge that while most of the datasets are recorded in controlled writer conditions, we observed the largest performance improvement with Kannada-mnist, which was collected from practical real-world situations. This indicates that HCR-Net is capable of handling dataset biases and adapting to diverse handwriting styles, even those encountered in real-world scenarios.

HCR-Net is a promising deep learning technique for HCR, but it has room for improvement, especially in languages with large character sets. In the future, we plan to specialize and extend HCR-Net for these languages, as well as explore hierarchical versions to address the issue of misclassifications due to character similarity. Additionally, as we move towards data-centric AI, we believe there are opportunities to improve HCR by developing specialized pre-processing pipelines and leveraging advanced data-centric methodologies. Aligned with our overarching research thrust towards script independence, we envision the seamless integration of HCR-Net into a comprehensive handwriting recognition system. This integrated system positions handwriting recognition as a pivotal constituent and necessitates nuanced treatment of handwriting independent of scripts and languages. This strategic integration seeks to contribute to the broader landscape of handwriting recognition, emphasizing adaptability across diverse linguistic and script domains.

Disclosure statement

The authors report there are no competing interests to declare.

Data availability statement

All the datasets used in the paper are publicly available and the code to reproduce results is released on GitHub at: https://github.com/jmdvinodjmd/HCR-Net.

References

- Shailesh Acharya, Ashok Kumar Pant, and Prashnna Kumar Gyawali. Deep learning based large scale handwritten devanagari character recognition. In 2015 9th International conference on software, knowledge, information management and applications (SKIMA), pages 1–6. IEEE, 2015.
- Maryam Akhlaghi and Vahid Ghods. Farsi handwritten phone number recognition using deep learning. SN Applied Sciences, 2(3):1–10, 2020.
- [3] Ebrahim Al-wajih and Rozaida Ghazali. Threshold center-symmetric local binary convolutional neural networks for bilingual handwritten digit recognition. *Knowledge-Based Systems*, 259:110079, 2023.
- [4] Hazrat Ali, Ahsan Ullah, Talha Iqbal, and Shahid Khattak. Pioneer dataset and automatic recognition of urdu handwritten characters using a deep autoencoder and convolutional neural network. SN Applied Sciences, 2(2):1–12, 2020.
- [5] Rami S Alkhawaldeh. Arabic (indian) digit handwritten recognition using recurrent transfer deep architecture. Soft Computing, 25(4):3131–3141, 2021.
- [6] Subhadip Basu, Nibaran Das, Ram Sarkar, Mahantapas Kundu, Mita Nasipuri, and Dipak Kumar Basu. A novel framework for automatic sorting of postal documents with multi-script address blocks. *Pattern Recognition*, 43(10):3507–3521, 2010.
- [7] U. Bhattacharya and B.B. Chaudhuri. Databases for research on recognition of handwritten characters of indian scripts. In *Eighth International Conference on Document Analysis and Recognition (ICDAR'05)*, pages 789–793 Vol. 2, Aug 2005.
- [8] Ujjwal Bhattacharya and B.B. Chaudhuri. Handwritten numeral databases of indian scripts and multistage recognition of mixed numerals. *IEEE Transactions on Pattern Analysis and Machine Intelligence*, 31(3):444–457, 2009.
- [9] Ujjwal Bhattacharya, Malayappan Shridhar, and Swapan K Parui. On recognition of handwritten bangla characters. In *Computer vision, graphics and image processing*, pages 817–828. Springer, 2006.
- [10] Mithun Biswas, Rafiqul Islam, Gautam Kumar Shom, Md Shopon, Nabeel Mohammed, Sifat Momen, and Anowarul Abedin. Banglalekha-isolated: A multi-purpose comprehensive dataset of handwritten bangla isolated characters. *Data in brief*, 12:103–107, 2017.
- [11] Mahdi Bonyani, Simindokht Jahangard, and Morteza Daneshmand. Persian handwritten digit, character and word recognition using deep learning. *International Journal on Document Analysis and Recognition (IJDAR)*, pages 1–11, 2021.
- [12] Vinod K Chauhan, Soheila Molaei, Marzia Hoque Tania, Anshul Thakur, Tingting Zhu, and David A Clifton. Adversarial de-confounding in individualised treatment effects estimation. In *International Conference on Artificial Intelligence and Statistics*, pages 837–849. PMLR, 2023.
- [13] Vinod Kumar Chauhan, Kalpana Dahiya, and Anuj Sharma. Problem formulations and solvers in linear SVM: a review. *Artificial Intelligence Review*, 52(2):803–855, 2019.
- [14] Vinod Kumar Chauhan, Anshul Thakur, Odhran O'Donoghue, and David Andrew Clifton. COPER: Continuous patient state perceiver. In 2022 IEEE-EMBS International Conference on Biomedical and Health Informatics (BHI), pages 1–4. IEEE, 2022.
- [15] Vinod Kumar Chauhan, Anshul Thakur, Odhran O'Donoghue, Omid Rohanian, and David A Clifton. Continuous patient state attention models. *medRxiv*, DOI: 10.1101/2022.12.23.22283908, 2022.
- [16] Vinod Kumar Chauhan, Jiandong Zhou, Ping Lu, Soheila Molaei, and David A Clifton. A Brief Review of Hypernetworks in Deep Learning. *arXiv preprint arXiv:2306.06955*, 2023.
- [17] Vinod Kumar Chauhan, Jiandong Zhou, Soheila Molaei, Ghadeer Ghosheh, and David A Clifton. Dynamic Intertreatment Information Sharing for Individualized Treatment Effects Estimation. arXiv preprint arXiv:2305.15984, 2023.

- [18] Guangyong Chen, Pengfei Chen, Yujun Shi, Chang-Yu Hsieh, Benben Liao, and Shengyu Zhang. Rethinking the usage of batch normalization and dropout in the training of deep neural networks. *arXiv preprint arXiv:1905.05928*, 2019.
- [19] François Chollet. Xception: Deep learning with depthwise separable convolutions. In *Proceedings of the IEEE conference on computer vision and pattern recognition*, pages 1251–1258, 2017.
- [20] Rumman Rashid Chowdhury, Mohammad Shahadat Hossain, Raihan ul Islam, Karl Andersson, and Sazzad Hossain. Bangla handwritten character recognition using convolutional neural network with data augmentation. In 2019 Joint 8th International Conference on Informatics, Electronics & Vision (ICIEV) and 2019 3rd International Conference on Imaging, Vision & Pattern Recognition (icIVPR), pages 318–323. IEEE, 2019.
- [21] Shaveta Dargan, Munish Kumar, Ajay Mittal, and Krishan Kumar. Handwriting-based gender classification using machine learning techniques. *Multimedia Tools and Applications*, pages 1–25, 2023.
- [22] Nibaran Das, Kallol Acharya, Ram Sarkar, Subhadip Basu, Mahantapas Kundu, and Mita Nasipuri. A benchmark image database of isolated bangla handwritten compound characters. *International Journal on Document Analysis and Recognition (IJDAR)*, 17(4):413–431, 2014.
- [23] Nibaran Das, Subhadip Basu, Ram Sarkar, Mahantapas Kundu, Mita Nasipuri, et al. An improved feature descriptor for recognition of handwritten bangla alphabet. *arXiv preprint arXiv:1501.05497*, 2015.
- [24] Nibaran Das, Jagan Mohan Reddy, Ram Sarkar, Subhadip Basu, Mahantapas Kundu, Mita Nasipuri, and Dipak Kumar Basu. A statistical-topological feature combination for recognition of handwritten numerals. *Applied Soft Computing*, 12(8):2486–2495, 2012.
- [25] Nibaran Das, Ram Sarkar, Subhadip Basu, Mahantapas Kundu, Mita Nasipuri, and Dipak Kumar Basu. A genetic algorithm based region sampling for selection of local features in handwritten digit recognition application. *Applied Soft Computing*, 12(5):1592–1606, 2012.
- [26] Nibaran Das, Ram Sarkar, Subhadip Basu, Punam K Saha, Mahantapas Kundu, and Mita Nasipuri. Handwritten bangla character recognition using a soft computing paradigm embedded in two pass approach. *Pattern Recognition*, 48(6):2054–2071, 2015.
- [27] Shalaka Prasad Deore and Albert Pravin. Devanagari handwritten character recognition using fine-tuned deep convolutional neural network on trivial dataset. *Sādhanā*, 45(1):1–13, 2020.
- [28] B Duerr, Willi Hättich, Hermann Tropf, and G Winkler. A combination of statistical and syntactical pattern recognition applied to classification of unconstrained handwritten numerals. *Pattern Recognition*, 12(3):189–199, 1980.
- [29] Ji Gan, Yuyan Chen, Bo Hu, Jiaxu Leng, Weiqiang Wang, and Xinbo Gao. Characters as graphs: Interpretable handwritten chinese character recognition via pyramid graph transformer. *Pattern Recognition*, page 109317, 2023.
- [30] Soulib Ghosh, Agneet Chatterjee, Pawan Kumar Singh, Showmik Bhowmik, and Ram Sarkar. Language-invariant novel feature descriptors for handwritten numeral recognition. *The Visual Computer*, pages 1–23, 2020.
- [31] Gösta H Granlund. Fourier preprocessing for hand print character recognition. *IEEE transactions on computers*, 100(2):195–201, 1972.
- [32] Riya Guha, Nibaran Das, Mahantapas Kundu, Mita Nasipuri, and KC Santosh. Devnet: an efficient cnn architecture for handwritten devanagari character recognition. *International Journal of Pattern Recognition and Artificial Intelligence*, 34(12):2052009, 2020.
- [33] Anisha Gupta, Ritesh Sarkhel, Nibaran Das, and Mahantapas Kundu. Multiobjective optimization for recognition of isolated handwritten indic scripts. *Pattern Recognition Letters*, 128:318–325, 2019.
- [34] Soufiane Hamida, Bouchaib Cherradi, Oussama El Gannour, Abdelhadi Raihani, and Hassan Ouajji. Cursive arabic handwritten word recognition system using majority voting and k-nn for feature descriptor selection. *Multimedia Tools and Applications*, pages 1–25, 2023.
- [35] Kaiming He, Xiangyu Zhang, Shaoqing Ren, and Jian Sun. Deep residual learning for image recognition. In *Proceedings of the IEEE conference on computer vision and pattern recognition*, pages 770–778, 2016.
- [36] Deena Hijam and Sarat Saharia. On developing complete character set meitei mayek handwritten character database. *The Visual Computer*, pages 1–15, 2021.
- [37] Gao Huang, Zhuang Liu, Laurens Van Der Maaten, and Kilian Q Weinberger. Densely connected convolutional networks. In *Proceedings of the IEEE conference on computer vision and pattern recognition*, pages 4700–4708, 2017.

- [38] Zhiheng Huang, Palaiahnakote Shivakumara, Maryam Asadzadeh Kaljahi, Ahlad Kumar, Umapada Pal, Tong Lu, and Michael Blumenstein. Writer age estimation through handwriting. *Multimedia Tools and Applications*, 82(11):16033–16055, 2023.
- [39] Sanasam Inunganbi. A systematic review on handwritten document analysis and recognition. *Multimedia Tools and Applications*, pages 1–27, 2023.
- [40] Sanasam Inunganbi, Prakash Choudhary, and Khumanthem Manglem. Handwritten meitei mayek recognition using three-channel convolution neural network of gradients and gray. *Computational Intelligence*, 37(1):70–86, 2021.
- [41] Sergey Ioffe and Christian Szegedy. Batch normalization: Accelerating deep network training by reducing internal covariate shift. In *International conference on machine learning*, pages 448–456. PMLR, 2015.
- [42] Weiwei Jiang. Mnist-mix: a multi-language handwritten digit recognition dataset. *IOP SciNotes*, 1(2):025002, 2020.
- [43] Simpel Rani Jindal and Harjeet Singh. Benchmark datasets for offline handwritten gurmukhi script recognition. In *Document Analysis and Recognition: 4th Workshop, DAR 2018, Held in Conjunction with ICVGIP 2018, Hyderabad, India, December 18, 2018, Revised Selected Papers*, volume 1020, page 143. Springer, 2019.
- [44] Simerpreet Kaur and Karun Verma. Handwritten devanagari character generation using deep convolutional generative adversarial network. In *Soft Computing: Theories and Applications*, pages 1243–1253. Springer, 2020.
- [45] BR Kavitha and C Srimathi. Benchmarking on offline handwritten tamil character recognition using convolutional neural networks. *Journal of King Saud University-Computer and Information Sciences*, 2019.
- [46] Prateek Keserwani, Tofik Ali, and Partha Pratim Roy. Handwritten bangla character and numeral recognition using convolutional neural network for low-memory gpu. *International Journal of Machine Learning and Cybernetics*, 10(12):3485–3497, 2019.
- [47] Hossein Khosravi and Ehsanollah Kabir. Introducing a very large dataset of handwritten farsi digits and a study on their varieties. *Pattern recognition letters*, 28(10):1133–1141, 2007.
- [48] In-Jung Kim and Xiaohui Xie. Handwritten hangul recognition using deep convolutional neural networks. *International Journal on Document Analysis and Recognition (IJDAR)*, 18(1):1–13, 2015.
- [49] Hao Kong, Dongqi Tang, Xi Meng, and Tong Lu. Garn: A novel generative adversarial recognition network for end-to-end scene character recognition. In 2019 International Conference on Document Analysis and Recognition (ICDAR), pages 689–694, 2019.
- [50] A. Krizhevsky, I. Sutskever, and G.E. Hinton. Imagenet classification with deep convolutional neural networks. In *Advances in Neural Information Processing Systems*, volume 2, pages 1097–1105, 2012.
- [51] Huseyin Kusetogullari, Amir Yavariabdi, Abbas Cheddad, Håkan Grahn, and Johan Hall. Ardis: a swedish historical handwritten digit dataset. *Neural Computing and Applications*, pages 1–14, 2019.
- [52] Louisa Lam and Ching Y Suen. Structural classification and relaxation matching of totally unconstrained handwritten zip-code numbers. *Pattern recognition*, 21(1):19–31, 1988.
- [53] Y. Lecun, L. Bottou, Y. Bengio, and P. Haffner. Gradient-based learning applied to document recognition. *Proceedings of the IEEE*, 86(11):2278–2324, 1998.
- [54] Zhiyuan Li, Nanjun Teng, Min Jin, and Huaxiang Lu. Building efficient cnn architecture for offline handwritten chinese character recognition. *International Journal on Document Analysis and Recognition (IJDAR)*, 21(4):233– 240, 2018.
- [55] Chi Lin, Asfandeyar Ahmad, Rongsheng Qu, Yi Wang, Lei Wang, Guowei Wu, Qiang Lin, and Qiang Zhang. A handwriting recognition system with wifi. *IEEE Transactions on Mobile Computing*, pages 1–18, 2023.
- [56] R Babitha Lincy and R Gayathri. Optimally configured convolutional neural network for tamil handwritten character recognition by improved lion optimization model. *Multimedia Tools and Applications*, 80(4):5917–5943, 2021.
- [57] David Llorens, Federico Prat, Andrés Marzal, Juan Miguel Vilar, María José Castro, Juan-Carlos Amengual, Sergio Barrachina, Antonio Castellanos, Salvador Espana Boquera, Jon Ander Gómez, et al. The ujipenchars database: a pen-based database of isolated handwritten characters. In *LREC*, 2008.
- [58] Dibyakanti Mahapatra, Chandrajit Choudhury, and Ram Kumar Karsh. Generator based methods for off-line handwritten character recognition. In 2020 Advanced Communication Technologies and Signal Processing (ACTS), pages 1–6. IEEE, 2020.

- [59] Durjoy Sen Maitra, Ujjwal Bhattacharya, and Swapan K Parui. Cnn based common approach to handwritten character recognition of multiple scripts. In 2015 13th International Conference on Document Analysis and Recognition (ICDAR), pages 1021–1025. IEEE, 2015.
- [60] Nishatul Majid and Elisa H Barney Smith. Character spotting and autonomous tagging: offline handwriting recognition for bangla, korean and other alphabetic scripts. *International Journal on Document Analysis and Recognition (IJDAR)*, 25(4):245–263, 2022.
- [61] K Manjusha, M Anand Kumar, and KP Soman. Integrating scattering feature maps with convolutional neural networks for malayalam handwritten character recognition. *International Journal on Document Analysis and Recognition (IJDAR)*, 21(3):187–198, 2018.
- [62] K Manjusha, M Anand Kumar, and KP Soman. On developing handwritten character image database for malayalam language script. *Engineering Science and Technology, an International Journal*, 22(2):637–645, 2019.
- [63] Pavlo Melnyk, Zhiqiang You, and Keqin Li. A high-performance cnn method for offline handwritten chinese character recognition and visualization. *Soft Computing*, 24(11):7977–7987, 2020.
- [64] Jishnu Mukhoti, Sukanya Dutta, and Ram Sarkar. Handwritten digit classification in bangla and hindi using deep learning. *Applied Artificial Intelligence*, 34(14):1074–1099, 2020.
- [65] K Muthureka, U Srinivasulu Reddy, and B Janet. An improved customized cnn model for adaptive recognition of cerebral palsy people's handwritten digits in assessment. *International Journal of Multimedia Information Retrieval*, 12(2):23, 2023.
- [66] U Pal and BB Chaudhuri. Automatic recognition of unconstrained off-line bangla handwritten numerals. In *International Conference on Multimodal Interfaces*, pages 371–378. Springer, 2000.
- [67] Ashok Kumar Pant, Sanjeeb Prasad Panday, and Shashidhar Ram Joshi. Off-line nepali handwritten character recognition using multilayer perceptron and radial basis function neural networks. In 2012 Third Asian Himalayas International Conference on Internet, pages 1–5. IEEE, 2012.
- [68] Mohammad Javad Parseh and Mojtaba Meftahi. A new combined feature extraction method for persian handwritten digit recognition. *International Journal of Image and Graphics*, 17(02):1750012, 2017.
- [69] Utkarsh Porwal, Alicia Fornés, and Faisal Shafait. Advances in handwriting recognition, 2022.
- [70] Vinay Uday Prabhu. Kannada-mnist: A new handwritten digits dataset for the kannada language. *arXiv preprint arXiv:1908.01242*, 2019.
- [71] Rahul Pramanik and Soumen Bag. Shape decomposition-based handwritten compound character recognition for bangla ocr. *Journal of Visual Communication and Image Representation*, 50:123–134, 2018.
- [72] Rahul Pramanik, Prabhat Dansena, and Soumen Bag. A study on the effect of cnn-based transfer learning on handwritten indic and mixed numeral recognition. In *Workshop on Document Analysis and Recognition*, pages 41–51. Springer, 2018.
- [73] Federico Prat, Andrés Marzal, Sergio Martin, and Rafael Ramos-Garijo. A two-stage template-based recognition engine for on-line handwritten characters. In *Proc. of the Asia-Pacific Workshop*, pages 77–82, 2007.
- [74] DS Prijatelj, S Grieggs, F Yumoto, E Robertson, and W Scheirer. Novelty in handwriting recognition. In A Unifying Framework for Formal Theories of Novelty: Discussions, Guidelines, and Examples for Artificial Intelligence, pages 49–70. Springer, 2023.
- [75] Simon JD Prince. Understanding Deep Learning. MIT press, 2023.
- [76] Shrawan Ram, Shloak Gupta, and Basant Agarwal. Devanagri character recognition model using deep convolution neural network. *Journal of Statistics and Management Systems*, 21(4):593–599, 2018.
- [77] Zheheng Rao, Chunyan Zeng, Minghu Wu, Zhifeng Wang, Nan Zhao, and Min Liu Xiangkui Wan and. Research on a handwritten character recognition algorithm based on an extended nonlinear kernel residual network. *KSII Transactions on Internet and Information Systems*, 12(1):413–435, January 2018.
- [78] Abhinaba Roy, Nibaran Das, Ram Sarkar, Subhadip Basu, Mahantapas Kundu, and Mita Nasipuri. An axiomatic fuzzy set theory based feature selection methodology for handwritten numeral recognition. In *ICT and Critical Infrastructure: Proceedings of the 48th Annual Convention of Computer Society of India-Vol I*, pages 133–140. Springer, 2014.
- [79] Saikat Roy, Nibaran Das, Mahantapas Kundu, and Mita Nasipuri. Handwritten isolated bangla compound character recognition: A new benchmark using a novel deep learning approach. *Pattern Recognition Letters*, 90:15–21, 2017.

- [80] Pinaki Saha and Aashi Jaiswal. Handwriting recognition using active contour. In *Artificial Intelligence and Evolutionary Computations in Engineering Systems*, pages 505–514. Springer, 2020.
- [81] Aradhya Saini, Sandeep Daniel, Satyam Saini, and Ankush Mittal. Kannadares-next: A deep residual network for kannada numeral recognition. In *Machine Learning for Intelligent Multimedia Analytics*, pages 63–89. Springer, 2021.
- [82] KC Santosh and Eizaburo Iwata. Stroke-based cursive character recognition. *Advances in Character Recognition*, 175, 2012.
- [83] KC Santosh, Cholwich Nattee, and Bart Lamiroy. Spatial similarity based stroke number and order free clustering. In 2010 12th International Conference on Frontiers in Handwriting Recognition, pages 652–657. IEEE, 2010.
- [84] Akarshan Sarkar, Kritika Singh, and Amitabha Mukerjee. Handwritten hindi numerals recognition system. *Webpage: https://www.cse.iitk.ac.in/users/cs365/2012/submissions/aksarkar/cs365, CS365 project report*, 2012.
- [85] Ritesh Sarkhel, Nibaran Das, Aritra Das, Mahantapas Kundu, and Mita Nasipuri. A multi-scale deep quad tree based feature extraction method for the recognition of isolated handwritten characters of popular indic scripts. *Pattern Recognition*, 71:78–93, 2017.
- [86] Ritesh Sarkhel, Nibaran Das, Amit K Saha, and Mita Nasipuri. A multi-objective approach towards cost effective isolated handwritten bangla character and digit recognition. *Pattern Recognition*, 58:172–189, 2016.
- [87] Karen Simonyan and Andrew Zisserman. Very deep convolutional networks for large-scale image recognition. *arXiv preprint arXiv:1409.1556*, 2014.
- [88] Harjeet Singh, RK Sharma, and VP Singh. Language model based suggestions of next possible gurmukhi character or word in online handwriting recognition system. *Multimedia Tools and Applications*, pages 1–19, 2023.
- [89] Pawan Kumar Singh, Iman Chatterjee, Ram Sarkar, Elisa Barney Smith, and Mita Nasipuri. A new feature extraction approach for script invariant handwritten numeral recognition. *Expert Systems*, 38(6):e12699, 2021.
- [90] Pawan Kumar Singh, Ram Sarkar, and Mita Nasipuri. A comprehensive survey on bangla handwritten numeral recognition. *International Journal of Applied Pattern Recognition*, 5(1):55–71, 2018.
- [91] Sukhdeep Singh and Anuj Sharma. Online handwritten gurmukhi words recognition: An inclusive study. ACM Trans. Asian Low-Resour. Lang. Inf. Process., 18(3):21:1–21:55, January 2019.
- [92] Sukhdeep Singh, Anuj Sharma, and Vinod Kumar Chauhan. Online handwritten gurmukhi word recognition using fine-tuned deep convolutional neural network on offline features. *Machine Learning with Applications*, page 100037, 2021.
- [93] Sukhdeep Singh, Anuj Sharma, and Vinod Kumar Chauhan. Indic script family and its offline handwriting recognition for characters/digits and words: a comprehensive survey. *Artificial Intelligence Review*, pages 1–53, 2023.
- [94] Sukhdeep Singh, Anuj Sharma, and Indu Chhabra. Online Handwritten Gurmukhi Strokes Dataset based on Minimal Set of Words. ACM Transactions on Asian and Low-Resource Language Information Processing, 16(1):1–20, 2016.
- [95] Sukhdeep Singh, Anuj Sharma, and Indu Chhabra. A dominant points-based feature extraction approach to recognize online handwritten strokes. *International Journal on Document Analysis and Recognition*, 20(1):37–58, 2017.
- [96] Abu Sufian, Anirudha Ghosh, Avijit Naskar, Farhana Sultana, Jaya Sil, and MM Hafizur Rahman. Bdnet: bengali handwritten numeral digit recognition based on densely connected convolutional neural networks. *Journal of King Saud University-Computer and Information Sciences*, 2020.
- [97] Christian Szegedy, Wei Liu, Yangqing Jia, Pierre Sermanet, Scott Reed, Dragomir Anguelov, Dumitru Erhan, Vincent Vanhoucke, and Andrew Rabinovich. Going deeper with convolutions. In *Proceedings of the IEEE conference on computer vision and pattern recognition*, pages 1–9, 2015.
- [98] Christian Szegedy, Vincent Vanhoucke, Sergey Ioffe, Jon Shlens, and Zbigniew Wojna. Rethinking the inception architecture for computer vision. In *Proceedings of the IEEE conference on computer vision and pattern recognition*, pages 2818–2826, 2016.
- [99] Li Wan, Matthew Zeiler, Sixin Zhang, Yann Le Cun, and Rob Fergus. Regularization of neural networks using dropconnect. In Sanjoy Dasgupta and David McAllester, editors, *Proceedings of the 30th International Conference on Machine Learning*, volume 28 (3) of *Proceedings of Machine Learning Research*, pages 1058– 1066, Atlanta, Georgia, USA, 17–19 Jun 2013. PMLR.

[100] Aite Zhao and Jianbo Li. A significantly enhanced neural network for handwriting assessment in parkinson's disease detection. *Multimedia Tools and Applications*, pages 1–21, 2023.