# The Stability-Efficiency Dilemma: Investigating Sequence Length Warmup for Training GPT Models

Conglong Li Microsoft conglong.li@microsoft.com Minjia Zhang Microsoft minjiaz@microsoft.com Yuxiong He Microsoft yuxhe@microsoft.com

## Abstract

Recent works have demonstrated great success in pre-training large-scale autoregressive language models (e.g., GPT-3) on massive GPUs. To reduce the wall-clock training time, a common practice is to increase the batch size and learning rate. However, such practice is often brittle and leads to a so-called stability-efficiency dilemma: increasing the batch sizes and learning rates leads to better training efficiency but can also result in training instability, leading to poor generalization accuracy or failed runs. To better understand this phenomenon, we conduct an in-depth analysis on large-scale pre-training experiments replicating the GPT-2 model with public dataset. We find that there is a strong correlation between training instability and extreme values of gradient variance. We further identify that samples with long sequence lengths contribute to these extreme gradient variance values, especially at the beginning of the training, indicating that long sequence length can be a main source of training instability.

Based on the analysis, we present a simple yet effective Sequence Length Warmup method that aims to solve the training stability-efficiency dilemma by avoiding extreme gradient variance values. Moreover, we present a lightweight tuning strategy that allows us to tune our method with just a small portion of the expensive full training. Experiments replicating GPT-2 models (117M and 1.5B) show that our approach enables stable training with 8x larger batch size and 4x larger learning rate, whereas the baseline approach struggles with training instability. To achieve the same or better zero-shot evaluation results, our method reduces the required number of training tokens and wall clock time by up to 2.2x and 3.7x, respectively. Experiments replicating GPT-3 model (125M) show that our approach enables stable training with 8x larger batch size and 40x larger learning rate, and retains 99% of the zero-shot accuracy on 11 tasks using 10x less data and 17x less time compared to the original GPT-3 training recipe, while the baseline diverges under the same settings and only retain 95% of accuracy under lower learning rate.

## 1 Introduction

Large-scale Transformer-based language models have achieved great success in many natural language processing tasks [46, 11]. Among them, large-scale autoregressive models, such as GPT-3 [6], have attracted lots of attention due to their superior performance on zero-shot generalization, i.e., they can perform a wide range of tasks that they are not explicitly trained on. However, pre-training GPT models raises huge challenges on training efficiency and less-discussed training instability issues. On the efficiency side, as the model size continues to grow from a few hundreds of millions (e.g., GPT [31]), to billion-scale parameters (1.5B GPT-2 [33]), and to more recent hundreds of billions of parameters (175B GPT-3 [6]), the training cost also increases exponentially: it requires 9.2 days

This paper was previously titled "Curriculum Learning: A Regularization Method for Efficient and Stable Billion-Scale GPT Model Pre-Training" in an early arxiv preprint version[22].

<sup>36</sup>th Conference on Neural Information Processing Systems (NeurIPS 2022).

on 512 V100 GPUs to train a 8.3B GPT-2 [40], and 47.8 days on 2240 A100 GPUs to train a 530B GPT-3-style model [26]. Such a long training time makes it almost infeasible for most research labs and practitioners to reproduce these models. Various solutions have been proposed to reduce the training wall clock time of these large models [40, 25, 35]. However, many solutions require using more GPUs or sophisticated system techniques.

In this work, we investigate speeding up the pre-training of GPT-style models via exploiting data efficiency, not at the cost of excessive hardware resources. In particular, in a distributed training environment, increasing the batch sizes and/or using more aggressive learning rates can make the model converge faster [41]. However, it has been observed that larger batch sizes and learning rates can make large-scale GPT model training more difficult, e.g., causing training instability that leads to divergence or slow convergence [49, 9]. To investigate this training instability issue, we conduct a thorough study of the GPT-2 pre-training task [33, 40] with different models sizes under various batch sizes, learning rates, and sequence lengths. We find a **stability-efficiency dilemma**:

- A larger batch size (and larger learning rate) increases the per-iteration computational efficiency but with increasing likelihood of training instability and even divergence.
- A smaller batch size makes the training more stable but decreases the per-step computation efficiency significantly.

We find it difficult to overcome this dilemma by existing techniques such as extra gradient clipping. More recent proposed techniques such as batch size warmup proposed in [6] does not provide stability benefit in our evaluations. Recently, Shortformer[30] shows that by adding an additional first training stage with a shorter sequence length, language models can achieve the same dev. set perplexity with shorter total training time. However, (1) its main focus is to purely improve training efficiency instead of solving the efficiency-stability dilemma, and our evaluations show that Shortformer's 2-stage approach is insufficient for overcoming the training instability issue for large models (Section 5.1), (2) it is primarily evaluated on small scale transformer models (247M) on WikiText datasets (103M tokens) without considering large-scale generative models like GPT with hundreds or even billions of parameters, and (3) it does not discuss how to choose some of the important hyperparameters, which is very expensive to figure out for large-scale model training.

Inspired by Shortformer, we investigate the importance of sequence length in training GPT models and find that it plays an important role in both training stability and efficiency. Based on our investigation, we propose a simple yet effective method called Sequence Length Warmup (SLW), which starts training with short sequences and gradually increases the length. We observe that our approach enables stable and efficient training with much larger batch sizes and learning rates than baseline approaches. Specifically, we make the following contributions: (1) We conduct an extensive study of the GPT-2 pre-training task, which provides detailed insights about the training stability-efficiency dilemma, the correlation between instability and gradient variance outliers, and how sequence length plays a critical role (Section 3). (2) Based on the study, we present a simple yet effective sequence length warmup method for GPT-style model (and autoregressive model in general) that enables stable training with improved training efficiency. We also identify a lightweight hyperparameter tuning strategy for the approach, which identifies promising hyperparameters by only incurring a small fraction of the expensive total pre-training cost (Section 4). The implementation of our approach as well as the necessary changes to the GPT-2/3 pre-training framework has been open sourced in a deep learning optimization library called DeepSpeed<sup>1</sup>. (3) We conduct large-scale experiments to demonstrate the proposed work's ability to provide superior training stability and efficiency at the same time (Section 5). Our empirical results show that:

- SLW enables stable and efficient training with 8x larger batch size and 4x larger learning rate on GPT-2 (117M and 1.5B) models with public datasets, while the baseline and related works struggle with instability under the same settings. To achieve the same or better zero-shot WikiText-103/LAMBADA evaluation results at the end of training, SLW reduces the required number of training tokens and wall clock time by up to 2.2x and 3.7x, respectively.
- On GPT-3 model (125M) pre-training we study an even more aggressive training scenario where only 10% of data can be used. Our method, with 8x larger batch size and 40x larger learning rate than the original GPT-3 training recipe, is able to maintain the training stability, retaining 99% of the zero-shot accuracy on 11 evaluation tasks, and use 10x less data and 17x less time. Without our

<sup>&</sup>lt;sup>1</sup>https://github.com/microsoft/DeepSpeed, https://www.deepspeed.ai/

method, the baseline has unrecoverable divergence under the same settings, and can only retain 95% of the zero-shot accuracy after lowering learning rate to 30x.

## 2 Background and Related Work

Language Model Pre-training: The accuracy of transformer-based language models grows substantially with its model size [31, 33, 6]. Today, a large language model such as GPT-3 [6] contains up to 175B parameters, and recent studies show that model accuracy can continue to improve with even larger model sizes [16]. However, training these large models often incurs excessively long training time and training difficulties [6]. Therefore, there are a lot of demands of performing efficient and stable training for these models. To have the pre-training finished in a reasonable amount of time, the most common way is to leverage data parallelism to train models on multiple GPUs. However, the speedup gains often saturate beyond a few tens of GPUs, because communication becomes the major bottleneck, i.e., the workers will spend more time communicating gradients than computing them, as the number of GPUs increases. To mitigate this bottleneck, recent works such as 1-bit Adam [43] have studied gradient compression and demonstrate their effectiveness against auto-encoding models such as BERT [11]. An alternative approach to alleviate these overheads is to use large batch sizes. For example, LAMB [52] and 1-bit LAMB [21] enable stable and efficient distributed BERT pre-training with batch size up to 64K/32K (for sequence length 128/512, i.e., 8M/16M tokens per batch) while maintaining the sample-wise convergence speed. For encoder-decoder models, T5 [34] uses batch size up to 2K (for sequence length 512, i.e., 1M tokens per batch). For autoregressive models such as the GPT family [31, 33, 6], existing works use batch size up to 1.6K (for sequence length 2K, i.e., 3.2M tokens per batch). Despite the benefit of reduced communication overhead, large-batch training is sensitive to hyperparameters and often leads to issues such as slow convergence, training instabilities, and model divergence. For example, recently a research project shared that they are dealing with challenging training instability issues when pre-training a 104B GPT-style model with batch size 2K [49], and another work on a 540B model with batch size 2K observed spikes in the loss roughly 20 times during training, despite the fact that gradient clipping was enabled [9].

**Curriculum Learning:** Our method can be viewed as a kind of curriculum learning (CL) [12, 39, 2], which presents easier/simpler examples earlier during training and gradually increases the sample difficulties<sup>2</sup>. Comparing with traditional CL works which focus on solely improving the convergence speed under the same batch size, learning rate and other hyperparameters, our work is motivated by the stability-efficiency dilemma and we aim to achieve both efficient convergence and better stability by enabling stable training with more aggressive hyperparameters. To our knowledge, we are the first to investigate and confirm that certain curriculum learning method can provide a dual stability-efficiency benefit.

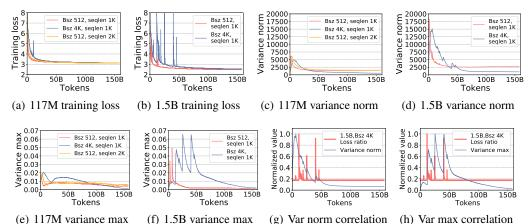
In the NLP area, most of the curriculum learning works focus on small-scale one-stage tasks and downstream fine-tuning tasks, such as neural machine translation (NMT) [18, 5, 56, 29, 57] and natural language understanding (NLU) [36, 37, 44, 50]. There are also a few works explore curriculum learning for language model pre-training [30, 55, 7]. These works show that curriculum learning can improve convergence speed, reduce training time, and improve accuracy under the same training hyperparameters as baseline. In these works, the curriculum difficulty metrics for each training sample are usually defined as the sentence length, vocabulary frequency, the inference loss on smaller/cheaper models, or based on self-paced learning [19]. For the pacing function (i.e., to decide the curriculum difficulty range when sampling next training data batch), these works usually use fixed predefined functions (e.g., gradually increase difficulty upper bound by linear, root, and exponential functions), bucketing heuristics (group data with similar difficulties, and sample from a subset of buckets every time), or based on self-paced learning.

## **3** GPT-2 Pre-training Stability-Efficiency Analysis

In this section we perform an in-depth analysis of pre-training tasks (without our method) replicating the GPT-2 models with public data. We follow the training pipeline from the NVIDIA Megatron-LM work [40]<sup>3</sup>. All of the experiments are performed on 128 NVIDIA V100 GPUs (32GB memory). There are 16 nodes and 8 GPUs per node. GPUs inside the same node are connected by NVLink 2.0, and nodes are connected by a 100 Gigabit InfiniBand EDR inter-node network. We evaluate

<sup>&</sup>lt;sup>2</sup>The shorter sequences are not necessarily easier but can be viewed as simpler examples since there are less context to embed.

<sup>&</sup>lt;sup>3</sup>https://github.com/NVIDIA/Megatron-LM



(e) 117M variance max (f) 1.5B variance max (g) Var norm correlation (h) Var max correlation Figure 1: Training loss, Adam variance norm/max element, and correlations between loss spikes and variance norm/max during GPT-2 pre-training (without the proposed method) under different model sizes, batch sizes (and LR), and sequence lengths. In Appendix A.1 we plot the same figure but zoom in the first 30B tokens.

two GPT-2 model sizes from the original GPT-2 work [33]: 117M parameters (12 layers, 768 hidden size, 12 attention heads) and 1.5B parameters (48 layers, 1600 hidden size, 25 attention heads). For training data, we collect and use the same dataset blend as the Megatron-LM work: Wikipedia [11], CC-Stories [45], RealNews [54], and OpenWebtext [32].

We evaluate two sets of training parameters. The first set follows the Megatron-LM work: batch size 512, 300K total training steps (157B tokens), and learning rate  $1.5 \times 10^{-4}$  with a linear warmup of 3K steps and a single cycle cosine decay over the remaining 297K steps ( $1 \times 10^{-5}$  min. learning rate). The second parameter set tests a more aggressive training strategy: batch size 4K ( $8 \times$  larger), 37.5K total training steps (157B tokens<sup>4</sup>), and learning rate  $6 \times 10^{-4}$  ( $4 \times$  larger) with a linear warmup of 3K steps and a single cycle cosine decay over the remaining 34.5K steps (same min. learning rate). For sequence length/context size, we mainly use 1K which is the default for GPT-2. But we also test 2K (on the 117M model with batch size Table 1: Measuring training instability by the ratio between the current step training loss and the minimum loss among all previous steps. Larger ratios (esp. those greatly larger than 1.0) indicate larger training instability/divergence. Proposed work (SLW) and related works (last two rows) are discussed in Section 5.

		#steps with	max
	Pre-training	loss ratio $> 1.2$	loss
Case	parameters	(% of total steps)	ratio
117M:			
1: Baseline	bsz512-seqlen1K	C 0 (0.0%)	1.05
2: SLW 60K	bsz512-seqlen1K	C 0 (0.0%)	1.06
3: Baseline	bsz4K-seqlen1K	22 (0.06%)	1.42
4: SLW 20K	bsz4K-seqlen1K	0 (0.0%)	1.02
5: Baseline	bsz512-seqlen2K	C 0 (0.0%)	1.04
6: SLW 110K	bsz512-seqlen2K	C 0 (0.0%)	1.04
1.5B:			
7: Baseline	bsz512-seqlen1K	L 114 (0.04%)	2.10
8: SLW 270K	bsz512-seqlen1K	C 0 (0.0%)	1.06
9: Baseline	bsz4K-seqlen1K	1381 (3.68%)	5.65
10: SLW 45K	bsz4K-seqlen1K	0 (0.0%)	1.02
11: Shortformer	bsz4K-seqlen1K	219 (0.4%)	2.86
12: Bsz Warmup	bsz4K-seqlen1K	1179 (2.01%)	4.32

512 and 157B tokens) which is the default for GPT-3. All experiments are performed with mixed precision/FP16 training, Adam optimizer ( $\beta_1 = 0.9, \beta_2 = 0.999, \epsilon = 1 \times 10^{-8}$ ) [17], 0.01 weight decay, same random seed, and gradient clipping at 1.0. For both batch sizes we use the same number of gpus (128). It is true that under fewer nodes, smaller batch sizes can also achieve good computation efficiency. However, in practice, the goal of a training task is usually "given a fixed number of hardwares, how to train the model in the fastest wall clock time". And given the increasing model sizes, pre-training on hundreds of GPUs is not uncommon. Thus we believe that using the same hardware resources is a fair comparison.

**The stability-efficiency dilemma:** Figure 1(a) and 1(b) present the training loss curves of 5 baseline cases under different model sizes, batch sizes (and LR), and sequence lengths. At 117M, the baseline has a few training loss spikes at batch size 4K. At 1.5B, the baseline has many loss spikes when training with either batch size 512 or 4K. As an indicative measurement to quantitatively study training instability, we define "loss ratio" which measures the ratio between the current step training loss and the minimum loss among all previous steps. A ratio larger than 1.0 means that current step's loss is larger than the previous minimum loss, thus larger ratio indicates a larger loss spike and training instability. Table 1 summarizes the number of steps with loss ratio larger than 1.2, and the

<sup>&</sup>lt;sup>4</sup>For pre-training it is common to keep the number of training tokens the same for fair comparison.

Table 2: Zero-shot evaluation of the trained models on the WikiText-103 and LAMBADA datasets, following the evaluation methodology from [40]. Case 2 to 9 are compared with case 1, and case 11 to 17 are compared with case 10. Proposed work (SLW) and related works (16, 17) are discussed in Section 5.

		Pre-training	Training	Training	Training	WikiText	LAMBADA
	Case	parameters	steps	tokens	time	$PPL\downarrow$	accuracy 1
117M:	1: Baseline	bsz512-seqlen1K	300K	157B	37Hr	27.78	33.19%
	2: SLW 60K	bsz512-seqlen1K	200K	89B (1.8x)	20Hr (1.9x)	27.74	34.78%
	3: SLW 60K	bsz512-seqlen1K	330K	157B (1x)	33Hr (1.1x)	27.01	34.41%
	4: Baseline	bsz4K-seqlen1K		157B(1x)	$\overline{16Hr}(\overline{2.3x})$	28.09 -	32.549
	5: SLW 30K	bsz4K-seqlen1K	37K	92B (1.7x)	10Hr ( <b>3.7</b> x)	27.77	33.40%
	6: SLW 30K	bsz4K-seqlen1K	52.5K	157B (1x)	16Hr (2.3x)	27.15	34.16%
	7: Baseline	bsz512-seqlen2K	150K	157B(1x)	$\overline{32}Hr(\overline{1.2x})$	28.19	
	8: SLW 110K	bsz512-seqlen2K	122.5K	71B (2.2x)	15Hr (2.5x)	27.06	33.249
	9: SLW 110K	bsz512-seqlen2K	205K	157B (1x)	31Hr (1.2x)	26.03	34.589
1.5B:	10: Baseline	bsz512-seqlen1K	300K	157B	341Hr	13.89	57.299
	11: SLW 270K	bsz512-seqlen1K	360K	122B (1.3x)	286Hr (1.2x)	13.89	57.389
	12: SLW 270K	bsz512-seqlen1K	428K	157B (1x)	364Hr (0.9x)	13.88	57.899
	13: Baseline	bsz4K-seqlen1K	37.5K	157B(1x)	151Hr (2.3x)	14.76	55.069
	14: SLW 45K	bsz4K-seqlen1K	50K	121B (1.3x)	121Hr (2.8x)	13.88	58.20%
	15: SLW 45K	bsz4K-seqlen1K	58.8K	157B (1x)	155Hr (2.2x)	13.72	58.479
	16: Shortformer	bsz4K-seqlen1K	55K	157B (1x)	162Hr (2.1x)	14.14	57.239
	17: Bsz Warmup	bsz4K-seqlen1K	58.8K	157B (1x)	165Hr (2.1x)	14.21	56.369
Reference	18: Original GPT-	2 117M [33], different	data			37.50	45.999
works:	19: Original GPT-	2 1.5B [33], different	data			17.48	63.249
	20: Megatron-LM	GPT-2 355M [33], sat	me data			19.31	45.189
	21: Megatron-LM	GPT-2 2.5B [33], sam	ne data			12.76	61.739

maximum loss ratio during the training. At 117M model size only the baseline with batch size 4K has high loss ratios up to 1.421. At 1.5B model size the baseline with both batch size 512 and 4K has much more steps with large loss ratios, and with the maximum loss ratio as high as 5.65. Baseline with batch size 4K is less stable than baseline with batch size 512, indicating that larger batch sizes (combined with larger learning rates) could lead to more training instability risks. In Appendix A.3.1 we show that larger learning rates under the same batch size could also increase training instability.

Training instability are undesirable because (1) it could lead to divergence that never recover as in [49] and our GPT-3 experiments (Section 5.2); (2) in our GPT-2 case it leads to worse convergence, validation loss, and zero-shot downstream task accuracy. Table 2 summarizes the zero-shot WikiText-103/LAMBADA evaluation results. For both 117M and 1.5B models, increasing baseline's batch size (and LR) or sequence length leads to training instabilities and loss spikes, and it requires a nontrivial number of training steps/tokens to recover the training loss back to a normal level (e.g., Figure 1(b)). These training "detours" slow down the learning and eventually lead to worse evaluation results (e.g., case 13 vs case 10 in Table 2). On the other hand, increasing batch size (and LR) or sequence length improves training efficiency, reducing the training time by up to 2.3x under the same number of training tokens (case 1, 4, 10, 13).

Overall, the above observations demonstrate the stability-efficiency dilemma for baseline pre-training: the training is more stable and can achieve better final generalization, but presumably with poorer training efficiency under smaller batch size/learning rate/sequence length; increasing them leads to better training efficiency, but with lower stability and worse generalization.

The correlation between instability and gradient variance outliers: For stochastic gradient optimization, when the gradient variance is large, the algorithm might spend much time bouncing around, leading to slower convergence and potential divergence [48]. Previous studies show that variance reduction methods improve training stability in areas such as reinforcement learning [24, 8, 1]. Figure 1(c), 1(d), 1(e) and 1(f) plot the  $l_1$  norm and max element of Adam's variance state ( $\sqrt{v_t}$ , where  $v_t = \beta_2 v_{t-1} + (1 - \beta_2)(g_t)^2)^5$ . When baseline's batch size increases, the max variance norm decreases but the max element increases. Comparing GPT-2 117M and 1.5B cases, larger model size leads to larger variance norm and max element. When sequence length increases for the GPT-2 117M case, the variance norm stays the same but the max element increases.

To further study the link between instability and gradient variance, Figure 1(g) and 1(h) plot the loss ratio (defined earlier in this section) and gradient variance norm/max element (all normalized by max value) for the most unstable 1.5B baseline with 4K batch size. Results show that when training loss spike happens and loss ratio increases, the gradient variance norm/max also increase (especially the max outliers). Table 3 presents the Pearson correlation coefficient calculations, which demonstrate

<sup>&</sup>lt;sup>5</sup>We use  $l_1$  norm to avoid outlier amplification.

Table 3: Pearson correlation coefficient (with range (-1, 1)) between loss ratio and gradient variance norm/max. Low p-value indicates that the correlation is statistically significant.

	Pearson correlation coefficient	p-value
Loss ratio vs Gradient variance norm	0.23	0.0
Loss ratio vs Gradient variance max	0.26	0.0

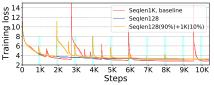


Figure 2: Step-wise training loss during GPT-2 1.5B pre-training (first 10K steps only) with batch size 4K, comparing seqlen 1K (baseline), seqlen 128, and mixed seqlen of 128+1K (1K seqlen used at the cyan areas).

a statistically significant positive correlation between loss ratio and gradient variance norm/max. Overall, our analysis shows that training instability has a strong correlation with gradient variance norm and (especially) max element outliers.

Length of early data sequences is critical to training stability: Aiming to solve the stabilityefficiency dilemma we first tried traditional methods such as increasing gradient clipping, but it does not fully resolve the instability issue (Appendix A.3.2). Seeing that in Figure 1 the training instability mostly happens at the first half of training, we then explored whether we can solve the issue by gradually increasing any of the batch size/learning rate/sequence length during training. We already employed the same learning rate warmup mechanism used by existing GPT-2 and GPT-3 works [33, 40, 6]. We tried the batch size warmup method proposed in GPT-3 work [6], but the instability issue still appears when increasing the batch size (Section 5.1). Our investigation on the sequence length leads to interesting findings, where we find that sequence lengths play a critical role in training instability. Figure 2 presents the training loss curve of the most unstable GPT-2 1.5B pre-training with batch size 4K and seqlen 1K, together with another two artificial settings: one with seqlen 128, the other with mixed seqlen where we feed 900 steps of seqlen 128 then 100 steps of seqlen 1K in every 1K steps. The seqlen 128 case has no instability issue, even with large model size/batch size/learning rate. The mixed seqlen case has instability issues, and (1) they mostly happen when we switch to seqlen 1K (e.g., at step 900, 1900, 2900...); (2) they mostly happen during the first 5K steps, and after that it becomes more stable than the seqlen 1K case. These observations indicate that training instability is strongly correlated with early long sequence lengths, which motivates us to explore the sequence length warmup method described in the next section, and evaluations in Section 5 will demonstrate how this method provides a gradient variance reduction effect and solves the stability-efficiency dilemma in our experiments.

# 4 The Sequence Length Warmup Method

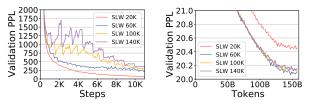
The analysis in last section about training instability and sequence lengths motivates us to explore sequence length warmup methods: the model needs to start learning with short sequence length for more stable training, then gradually increase the length when training becomes more stable so that the model can still learn from longer contextual information to achieve better final model accuracy.

The sequence length warmup strategy depends on two factors: how to support variable sequence length during training and how to adaptively decide the sequence length for each iteration (the pacing function). For the first component, we develop an efficient truncation-based implementation: For the baseline GPT-2 pre-training, the raw text inputs are indexed into sequences with the same length before training, so that the model can efficiently retrieve a batch of fixed-length sequences regardless of the actual sentence boundaries. It's possible to index the text inputs based on all possible sequence lengths, but that adds significant amount of overhead due to the massive pre-training data. To avoid the large indexing overhead, we take a lightweight approach: our implementation still lets the dataloader index the raw text into only the full sequence length. At each training step, our method uses pacing function to determine the sequence length and then truncates the full-length sequences to obtain a modified version of the mini-batch for training. It is true that this truncation-based implementation will drop some data in the current step. However, with some implementation changes, it's possible to record the index of dropped data and use them in future steps.

We define the pacing function as a step-wise linear function with the following properties: Given a starting sequence length  $seqlen_s$ , an ending sequence length  $seqlen_e$  (full sequence length), and a total duration T (number of steps), the sequence length used for the training batch at step t is  $seqlen_t = seqlen_s + (seqlen_e - seqlen_s) \times min(\frac{t}{T}, 1)$ . Besides step-wise linear, we also explored 3 other pacing functions: i) We tried a discrete 2-stage pacing function from [30], but it leads to unstable training and worse convergence (Section 5.1). ii) We tried a step-wise root function  $(seqlen_t = seqlen_s + (seqlen_e - seqlen_s) \times min((\frac{t}{T})^r, 1)$ , where r is the root degree), which performs similar to linear but requires one extra hyperparameter. iii) We tried an adaptive pacing function based on training/validation losses, which also performs similar and requires extra tuning.

#### Pacing function analysis and tuning

**strategy:** To study the impact of our approach's pacing function, we set the starting sequence length ( $seqlen_s$ ) fixed at 8 and perform a grid search for the pacing function duration (T) on the GPT-2 117M case full training (details in Appendix A.4). After full trainings we perform evaluation on pretrain data test set and WikiText/LAMBADA zero-shot tasks to confirm which duration T provides the best accuracy performance. All the cases have quite comparable evaluation results, indicat-



(a) Step-wise validation per- (b) Token-wise validation perplexity (beginning of training) plexity (end of training)

Figure 3: Validation perplexity during GPT-2 117M seqlen 1K pre-training with batch size 512 and different duration T. ("SLW 20K" means proposed approach with T=20K steps).

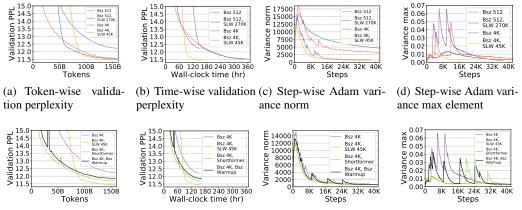
ing that the performance is not very sensitive to the duration T within a reasonable range. This grid search sheds light on a low-cost tuning strategy: we find that (for GPT-2 117M training with batch size 512 and 4K) the best duration T is the longest duration that does not have significant validation perplexity fluctuation during the first 10K steps (i.e., a few multiples of the LR warmup steps). In on our study, this "significant fluctuation" can be defined as "whether the perplexity value becomes larger than 1.3x of the previous best perplexity". In Figure 3(a) the SLW 60K is the longest duration we tested that does not have significant validation fluctuation during the first 10K steps. In Figure 3(b) and Appendix A.4 SLW 60K does provide the best final validation perplexity, best final test perplexity, and second best eval results. Since it does not require training the model until full convergence, this heuristic greatly reduces the hyperparameter tuning cost of our approach. Another grid search on the starting sequence length  $seqlen_s$  shows that it's generally better to set it as small as possible, to maximize the stability and convergence speedup benefit. However, if the validation perplexity has significant fluctuation near the starting sequence length, increasing  $seqlen_s$  would lead to better convergence.

Overall, the low-cost tuning strategy can be summarized as: (1) Start with  $seqlen_s = 8$  and T = a few multiples of LR warmup steps. (2) Increase  $seqlen_s$  until the validation perplexity no longer has significant fluctuation at the very beginning. (3) Perform a binary search to find the largest T that does not have significant validation perplexity fluctuation during the first few multiples of LR warmup steps. This tuning strategy relies only on the validation set and does not require test set or downstream task evaluation. For the GPT-2 1.5B and GPT-3 125M models, we used this strategy to tune T and  $seqlen_s$  for the pacing function, and results show that this low-cost tuning strategy could provide similar stability-efficiency benefit as grid search on full training runs (GPT-2 117M case).

## 5 Evaluation

#### 5.1 GPT-2 experiments

For GPT-2 model, dataset, and hardware, we follow the same methodology in Section 3. For proposed work's pacing function configurations (Section 4), we use  $seqlen_s = 8/64$  (for 117M/1.5B model based on tuning) and  $seqlen_e = 1K/2K$  (full sequence length). To fully utilize the NVIDIA Tensor Core acceleration, we add a  $seqlen_t = seqlen_t - (seqlen_t \mod 8)$  postprocessing to make sure the sequence length is always a multiple of 8. For the total duration T, we tune this parameter (grid search for 117M and low-cost tuning for 1.5B) for each case. For the training parameters, for our approach we use the same shared parameters as the baseline except two parameters: 1) Because during sequence length warmup the number of tokens in a data batch is smaller, we modify the training termination condition so that all cases stop when reaching the same 157B training tokens. 2) Because of 1), proposed approach now has more training steps, which make it necessary to modify the learning rate decay schedule to have a fair comparison with the baseline. We change the learning rate decay to token-wise over the 157B tokens (still cosine decay) instead of step-wise over the total number of steps. We describe the underlying rationale in Appendix A.2.



(e) Token-wise valida-(f) Time-wise validation (g) Step-wise Adam vari-(h) Step-wise Adam vari-tion perplexityperplexityance normance max element

Figure 4: Validation perplexity and Adam variance norm/max element during GPT-2 1.5B seqlen 1K pre-training, comparing the baseline and proposed work (SLW) under different batch sizes/LR. Also compare with related works ("Shortformer" [30] and "Bsz Warmup" [6]) at 2nd row. Each row of subfigures share the same legend ("SLW 45K" means our work with T=45K steps).

Based on the following observations, we demonstrate that our approach resolves the dilemma and simultaneously improves the stability and efficiency. We will mainly present the GPT-2 1.5B results and leave some GPT-2 117M results in Appendix.

**Significant stability gain:** In Section 3 Table 1 we discussed how we measure the training instability based on the "loss ratio" metric, which shows that the baseline becomes less stable under larger model size/batch size/learning rate/sequence length. Comparing with baseline and proposed work in this table shows that our work reduces this instability measurement to zero in all cases, together with max ratio close to 1.0 (no spike). This demonstrates the significant stability gain by our method.

**Faster token-wise and time-wise convergence:** Figure 4(a) and 4(b) present the validation perplexity curves during GPT-2 1.5B seqlen 1K pre-training, comparing baseline and our approach. When the batch size increases from 512 to 4K for baseline, the time-wise convergence becomes faster but the token-wise convergence becomes slower and poorer. On the other hand, our approach at batch size 4K provides faster and better convergence both token-wise and time-wise comparing with the best baseline curve in each case. The shape of SLW's curves is different (worse than baseline in early stage) because SLW cases initially only learn from shorter sequences, which limit the validation perplexity it can reach (since validation data is always full-length). On the other hand, when SLW cases start to learn from longer sequences, the validation perplexity drops faster than baseline (and related works) and eventually surpasses them.

Our approach with batch size 512 provides smaller convergence speedup because (1) Baseline with batch size 512 has less instability issue, limiting the gain from the proposed approach; (2) At batch size 512 the communication overhead is very high, and our approach takes more steps (i.e., communication rounds) than baseline to reach the same 157B training tokens. This extra communication cost "cancelled" part of the time saving from our approach. For GPT-2 117M, our approach provides similar token-wise and time-wise convergence speedup (Appendix A.4).

Advancing cost-quality Pareto curve: In Section 3 Table 2 we discussed about baseline's zero-shot evaluation results. For proposed work eval results in this table, we present them in two ways: one evaluated at the earliest checkpoint that provides better eval results than baseline (batch size 512 and seqlen 1K); the other one evaluated at the end of full training. Results show that our approach is able to advance the cost-quality Pareto curve in two ways: (1) To reach the same eval result quality as baseline, our approach reduces the required number of pre-training tokens and wall clock time by up to 2.2x and 3.7x, respectively; (2) Under the same 157B training tokens, our approach can further improve the eval result quality. In (1) the time-wise saving is higher than the token-wise because (a) For each Transformer block, the self-attention and intermediate layers have time complexity of  $O(B \times L^2 \times H)$  and  $O(B \times L \times H^2)$ , respectively<sup>6</sup>. The proposed method uses shorter sequences at

 $<sup>{}^{6}</sup>B, L, H$  represent batch size, sequence length, hidden size.

the beginning, reducing the time complexity *quadratically* for the self-attention sub-layer and linearly for the intermediate sub-layer of Transformer blocks; (b) By enabling stable training at larger batch size, our approach achieves additional time-wise saving by reducing the communication overhead.

**Variance reduction helps stabilize training:** In Section 3 we discussed the strong correlation between training instability and gradient variance norm/max. Figure 4(c) and 4(d) demonstrate that proposed approach stabilizes training and reduces both the Adam variance norm and the variance max element. Importantly, it avoids all the spikes of the variance max element, which all happen to be where the baseline has training loss spikes. One may wonder why gradient clipping cannot help avoid these extreme gradient variance outliers. Although gradient clipping can avoid large gradient at every single step, it cannot avoid the gradient variance getting accumulated from multiple steps (Appendix A.3.2).

Comparing with related works: We now compare the proposed work with two related works on the most challenging "1.5B model + batch size 4K" case. The first work is the Shortformer where the first stage uses shorter sequences and the second stage uses full-length sequences [30]. Following the grid search in the paper, we use seqlen 128 for the first stage and set its duration at about half of the baseline duration (20K steps). The second work is the batch size warmup technique used by GPT-3 [6], where we set the starting batch size at 128 and then gradually increase it to 4K, and set the warmup duration same as the proposed work. Other training hyperparameters are unchanged. Figure 4(e) to 4(h) present the results. Both related works provide convergence speedup but it is less than our work. More importantly, they still have training instability issues. The Shortformer has an obvious training divergence at step 20K when the sequence length switches from 128 to 1K (the spike at 20K in Figure 4(h)). This shows when staying at the same shorter sequence length for too long, the model becomes heavily overfitted for that length which leads to divergence risk when/after switching to full length. Although both batch size warmup and our method reduce the number of tokens per batch in a similar fashion, batch size warmup does not provide any training stability benefit compared to the baseline. This indicates that providing the same number of shorter (simpler) sequences leads to better training stability than providing fewer number of same length (same difficulty) sequences. In addition, batch size warmup has a limitation that the batch size must be multiple of data-parallel size. On the other hand, for our method the sequence length only needs to be multiple of 8 to enable Tensor Core acceleration. These two limitations are different: for the proposed SLW method, the "multiple of 8" limitation is fixed and unrelated to data-parallel size. For batch size warmup it's a dynamic "multiple of data-parallel size" limitation: since nowadays pre-training tasks are performed on up to thousands of GPUs, the data-parallel size can easily go beyond 100, prohibiting flexible configuration of the method (or requires reducing the number of GPUs when using smaller batches, increasing the training clock time). Last but not least, both related works provide non-zero "loss ratio" in Table 1 and worse zero-shot evaluation results in Table 2.

#### 5.2 GPT-3 experiments

For experiments replicating the GPT-3 125M model [6] using the Pile public dataset [13], first we reproduce the original GPT-3 training recipe: 300B training tokens, seqlen 2K, batch size 256 with batch size warmup (start with 16 then gradually increase to 256 in first 4B tokens), learning rate  $6 \times 10^{-4}$  with a linear warmup of 375M tokens and a single cycle cosine decay over 260B tokens  $(6 \times 10^{-5} \text{ min. learning rate})^{7}$ . Then we explore an aggressive training scenario where only 30B tokens (10%) are allowed. This is because (1) GPT-3 paper admits that it has poor training sample efficiency and it sees much more text during pre-training than a human sees in the their lifetime [6, 23]. (2) There could exist cases where the total amount of data/computation resource is limited. We adjust several hyperparameters in this 30B-token training: 8x batch size (2K) for better training efficiency, learning rate decay reduced to 30B tokens (based on study that LR schedule should match total training tokens [14], warmup stays at 375M), min. learning rate reduced to 0 (based on recent study on GPT-3 [51]). For baseline we keep using 4B-token batch size warmup, but when our method is used (seqlen<sub>s</sub> = 72, T = 11.5K based on tuning) we disable it since both methods reduce tokens per batch. And for both cases we tune the learning rate and use the highest one that provides stable training, which is  $30x (1.8 \times 10^{-2})$  for baseline and  $40x (2.4 \times 10^{-2})$  for our method. All experiments are performed on 128 V100 GPUs.

Figure 5 and 6 present the training loss and gradient variance max for the GPT-3 pre-training experiments. When applying 40x learning rate to the baseline (batch size warmup), it quickly

<sup>&</sup>lt;sup>7</sup>Different from GPT-2, GPT-3 uses token-based learning rate schedule and we follow it.

Table 4: Zero-shot evaluation of the trained GPT-3 125M models on 11 tasks used by the original GPT-3 work [6]. Per-task eval results in Appendix A.5.

		I I '			
	Batch	Training	Training	Average	
Case	size	tokens	time	accuracy $\uparrow$	ł
1: Original [6]	256	300B		33.6	6
2: Baseline repro	256	300B (1x)	61Hr	31.4	`
3: Baseline 30x LR	2K	30B (10x)	7Hr (9x)	29.8 (95%)	I
4: SLW 40x LR	2K	30B (10x)	3.5Hr (17x)	31.1 (99%)	1




Figure 5: Training loss during GPT-3 125M pre-training (first 1B tokens).

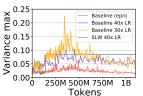


Figure 6: Gradient variance max during GPT-3 125M pre-training (first 1B tokens).

diverges and cannot continue to train due to NaN losses. The corresponding gradient variance max element becomes a flat line after divergence because the gradients on all dimensions are so large that all gradients get clipped including the max element. After lowering the learning rate to 30x, the baseline is able to finish the whole training, but it can only retain 95% of average zero-shot accuracy on 11 tasks (HellaSwag [53], LAMBADA [28], TriviaQA [15], WebQs [3], Winogrande [38], PIQA [4], ARC Challenge/Easy [10], ANLI R1/R2/R3 [27]) compared with the case that reproduces the original GPT-3 training recipe<sup>8</sup> as shown in Table 4. In contrast, our approach enables stable training with 40x learning rate, demonstrates lower gradient variance max outliers than baseline with 30x learning rate, retains 99% of the original training recipe's average zero-shot accuracy, and achieves 10x data saving and 17x time saving.<sup>9</sup> This demonstrates that the proposed method not only solves the stability-efficiency dilemma, but also opens a promising direction of significantly reducing total training cost in a different data efficiency dimension.

Finally, in Appendix A.6 we evaluate the proposed method on a larger GPT-3 1.3B model, including not only zero-shot but also few-shot evaluation. Results show that under the same 300B training tokens the proposed SLW method provides better average accuracy than the baseline for both zero-shot (from 41.6 to 41.9) and few-shot (from 44.8 to 45.3) tasks, demonstrating that the proposed method (in addition to the stability-efficiency benefit) can provide better accuracy performance. Similar to the original GPT-3, under few-shot prompts the average accuracy is better than zero-shot results for both models trained with baseline batch size warmup and proposed SLW method.

# 6 Limitation and Future Work

Although our paper discovers the correlation between long sequences and training instability (and proposes a method to alleviate the issue), the root cause of this causal relationship is not fully deciphered and would be an interesting future work direction. One assumption we have is that the shorter sequences are not necessarily easier but can be viewed as simpler examples since there are less context to embed. We think encoding shorter sequences (especially at the early training stage when weight is still relatively random) will generate less "noisy" gradients thus leading to higher stability.

This work presents correlation analysis on an empirical connection between training instability and gradient variance norm/max element, but it is not sufficient to prove a causal relationship, and training instability could be caused by other factors. Overall, our work is one preliminary attempt to study the topic of training instability in large-scale model training, and we hope it could inspire future works to further study this important issue in both theory and practice.

# 7 Conclusion

This paper presents the Sequence Length Warmup method, which solves a stability-efficiency dilemma inside GPT-style model pre-training, an critical issue that hinders efficient language model pre-training as explained in our in-depth analysis. By enabling stable training on more aggressive training recipe, this method also motivates a new dimension of training cost reduction by improving the data efficiency, as demonstrated by the 10x data and 17x time saving in our GPT-3 experiments. We believe that the effectiveness, simplicity, and easy-to-use/tune make the proposed method a must-try for deep learning practitioners, and we hope this work could motivate more studies on improving training data efficiency.

<sup>&</sup>lt;sup>8</sup>Our reproduced GPT-3 has 2.2 point lower average accuracy than the original GPT-3, which is because of the different training data and OpenAI employed many data processing techniques [6]

<sup>&</sup>lt;sup>9</sup>We want to emphasize here that the SLW method "only retains 99% of accuracy" because this experiment is an extreme case: only 10% of original training data is used during training.

## References

- Oron Anschel, Nir Baram, and Nahum Shimkin. Averaged-dqn: Variance reduction and stabilization for deep reinforcement learning. In *International Conference on Machine Learning*, pages 176–185. PMLR, 2017.
- [2] Yoshua Bengio, Jérôme Louradour, Ronan Collobert, and Jason Weston. Curriculum learning. In *Proceedings of the 26th annual international conference on machine learning*, pages 41–48, 2009.
- [3] Jonathan Berant, Andrew Chou, Roy Frostig, and Percy Liang. Semantic parsing on freebase from question-answer pairs. In *Proceedings of the 2013 conference on empirical methods in natural language processing*, pages 1533–1544, 2013.
- [4] Yonatan Bisk, Rowan Zellers, Jianfeng Gao, Yejin Choi, et al. Piqa: Reasoning about physical commonsense in natural language. In *Proceedings of the AAAI conference on artificial intelligence*, pages 7432–7439, 2020.
- [5] Ondřej Bojar, Jindřich Helcl, Tom Kocmi, Jindřich Libovický, and Tomáš Musil. Results of the wmt17 neural mt training task. In *Proceedings of the second conference on machine translation*, pages 525–533, 2017.
- [6] Tom Brown, Benjamin Mann, Nick Ryder, Melanie Subbiah, Jared D Kaplan, Prafulla Dhariwal, Arvind Neelakantan, Pranav Shyam, Girish Sastry, Amanda Askell, Sandhini Agarwal, Ariel Herbert-Voss, Gretchen Krueger, Tom Henighan, Rewon Child, Aditya Ramesh, Daniel Ziegler, Jeffrey Wu, Clemens Winter, Chris Hesse, Mark Chen, Eric Sigler, Mateusz Litwin, Scott Gray, Benjamin Chess, Jack Clark, Christopher Berner, Sam McCandlish, Alec Radford, Ilya Sutskever, and Dario Amodei. Language models are few-shot learners. In H. Larochelle, M. Ranzato, R. Hadsell, M. F. Balcan, and H. Lin, editors, *Advances in Neural Information Processing Systems*, volume 33, pages 1877–1901. Curran Associates, Inc., 2020.
- [7] Daniel Campos. Curriculum learning for language modeling. *arXiv preprint arXiv:2108.02170*, 2021.
- [8] Richard Cheng, Abhinav Verma, Gabor Orosz, Swarat Chaudhuri, Yisong Yue, and Joel Burdick. Control regularization for reduced variance reinforcement learning. In *International Conference* on Machine Learning, pages 1141–1150. PMLR, 2019.
- [9] Aakanksha Chowdhery, Sharan Narang, Jacob Devlin, Maarten Bosma, Gaurav Mishra, Adam Roberts, Paul Barham, Hyung Won Chung, Charles Sutton, Sebastian Gehrmann, et al. Palm: Scaling language modeling with pathways. arXiv preprint arXiv:2204.02311, 2022.
- [10] Peter Clark, Isaac Cowhey, Oren Etzioni, Tushar Khot, Ashish Sabharwal, Carissa Schoenick, and Oyvind Tafjord. Think you have solved question answering? try arc, the ai2 reasoning challenge. *arXiv preprint arXiv:1803.05457*, 2018.
- [11] Jacob Devlin, Ming-Wei Chang, Kenton Lee, and Kristina Toutanova. Bert: Pre-training of deep bidirectional transformers for language understanding. In *NAACL-HLT*, 2019.
- [12] Jeffrey L Elman. Learning and development in neural networks: The importance of starting small. *Cognition*, 48(1):71–99, 1993.
- [13] Leo Gao, Stella Biderman, Sid Black, Laurence Golding, Travis Hoppe, Charles Foster, Jason Phang, Horace He, Anish Thite, Noa Nabeshima, et al. The pile: An 800gb dataset of diverse text for language modeling. arXiv preprint arXiv:2101.00027, 2020.
- [14] Jordan Hoffmann, Sebastian Borgeaud, Arthur Mensch, Elena Buchatskaya, Trevor Cai, Eliza Rutherford, Diego de Las Casas, Lisa Anne Hendricks, Johannes Welbl, Aidan Clark, et al. Training compute-optimal large language models. arXiv preprint arXiv:2203.15556, 2022.
- [15] Mandar Joshi, Eunsol Choi, Daniel S Weld, and Luke Zettlemoyer. Triviaqa: A large scale distantly supervised challenge dataset for reading comprehension. *arXiv preprint arXiv:1705.03551*, 2017.
- [16] Jared Kaplan, Sam McCandlish, Tom Henighan, Tom B. Brown, Benjamin Chess, Rewon Child, Scott Gray, Alec Radford, Jeffrey Wu, and Dario Amodei. Scaling laws for neural language models. *CoRR*, abs/2001.08361, 2020.
- [17] Diederik P. Kingma and Jimmy Ba. Adam: A method for stochastic optimization. *CoRR*, abs/1412.6980, 2015.

- [18] Tom Kocmi and Ondřej Bojar. Curriculum learning and minibatch bucketing in neural machine translation. In *Proceedings of the International Conference Recent Advances in Natural Language Processing, RANLP 2017*, pages 379–386, 2017.
- [19] M Pawan Kumar, Benjamin Packer, and Daphne Koller. Self-paced learning for latent variable models. In *NIPS*, volume 1, page 2, 2010.
- [20] Guokun Lai, Qizhe Xie, Hanxiao Liu, Yiming Yang, and Eduard Hovy. Race: Large-scale reading comprehension dataset from examinations. arXiv preprint arXiv:1704.04683, 2017.
- [21] Conglong Li, Ammar Ahmad Awan, Hanlin Tang, Samyam Rajbhandari, and Yuxiong He. 1-bit LAMB: Communication Efficient Large-Scale Large-Batch Training with LAMB's Convergence Speed. arXiv preprint arXiv:2104.06069, 2021.
- [22] Conglong Li, Minjia Zhang, and Yuxiong He. Curriculum learning: A regularization method for efficient and stable billion-scale gpt model pre-training. arXiv preprint arXiv:2108.06084, 2021.
- [23] Tal Linzen. How can we accelerate progress towards human-like linguistic generalization? *arXiv preprint arXiv:2005.00955*, 2020.
- [24] Hongzi Mao, Shaileshh Bojja Venkatakrishnan, Malte Schwarzkopf, and Mohammad Alizadeh. Variance reduction for reinforcement learning in input-driven environments. In *International Conference on Learning Representations*, 2018.
- [25] Paulius Micikevicius, Sharan Narang, Jonah Alben, Gregory Diamos, Erich Elsen, David Garcia, Boris Ginsburg, Michael Houston, Oleksii Kuchaiev, Ganesh Venkatesh, et al. Mixed precision training. arXiv preprint arXiv:1710.03740, 2017.
- [26] Microsoft and Nvidia. Using DeepSpeed and Megatron to Train Megatron-Turing NLG 530B, the World's Largest and Most Powerful Generative Language Model. https://developer.nvidia.com/blog/using-deepspeed-and-megatron-totrain-megatron-turing-nlg-530b-the-worlds-largest-and-most-powerfulgenerative-language-model/, 2021.
- [27] Yixin Nie, Adina Williams, Emily Dinan, Mohit Bansal, Jason Weston, and Douwe Kiela. Adversarial nli: A new benchmark for natural language understanding. arXiv preprint arXiv:1910.14599, 2019.
- [28] Denis Paperno, Germán Kruszewski, Angeliki Lazaridou, Quan Ngoc Pham, Raffaella Bernardi, Sandro Pezzelle, Marco Baroni, Gemma Boleda, and Raquel Fernández. The lambada dataset: Word prediction requiring a broad discourse context. arXiv preprint arXiv:1606.06031, 2016.
- [29] Emmanouil Antonios Platanios, Otilia Stretcu, Graham Neubig, Barnabás Póczos, and Tom M Mitchell. Competence-based curriculum learning for neural machine translation. In NAACL-HLT, 2019.
- [30] Ofir Press, Noah A Smith, and Mike Lewis. Shortformer: Better language modeling using shorter inputs. arXiv preprint arXiv:2012.15832, 2020.
- [31] Alec Radford, Karthik Narasimhan, Tim Salimans, and Ilya Sutskever. Improving language understanding by generative pre-training. 2018.
- [32] Alec Radford, Jeffrey Wu, Dario Amodei, Daniela Amodei, Jack Clark, Miles Brundage, and Ilya Sutskever. Better language models and their implications. *OpenAI Blog*, 2019.
- [33] Alec Radford, Jeffrey Wu, Rewon Child, David Luan, Dario Amodei, and Ilya Sutskever. Language models are unsupervised multitask learners. 2018.
- [34] Colin Raffel, Noam Shazeer, Adam Roberts, Katherine Lee, Sharan Narang, Michael Matena, Yanqi Zhou, Wei Li, and Peter J Liu. Exploring the limits of transfer learning with a unified text-to-text transformer. *Journal of Machine Learning Research*, 21:1–67, 2020.
- [35] Samyam Rajbhandari, Jeff Rasley, Olatunji Ruwase, and Yuxiong He. Zero: Memory optimizations toward training trillion parameter models. In *SC20: International Conference for High Performance Computing, Networking, Storage and Analysis*, pages 1–16. IEEE, 2020.
- [36] Mrinmaya Sachan and Eric Xing. Easy questions first? a case study on curriculum learning for question answering. In Proceedings of the 54th Annual Meeting of the Association for Computational Linguistics (Volume 1: Long Papers), pages 453–463, 2016.

- [37] Mrinmaya Sachan and Eric Xing. Self-training for jointly learning to ask and answer questions. In Proceedings of the 2018 Conference of the North American Chapter of the Association for Computational Linguistics: Human Language Technologies, Volume 1 (Long Papers), pages 629–640, 2018.
- [38] Keisuke Sakaguchi, Ronan Le Bras, Chandra Bhagavatula, and Yejin Choi. Winogrande: An adversarial winograd schema challenge at scale. In *Proceedings of the AAAI Conference on Artificial Intelligence*, pages 8732–8740, 2020.
- [39] Terence D Sanger. Neural network learning control of robot manipulators using gradually increasing task difficulty. *IEEE transactions on Robotics and Automation*, 10(3):323–333, 1994.
- [40] Mohammad Shoeybi, Mostofa Patwary, Raul Puri, Patrick LeGresley, Jared Casper, and Bryan Catanzaro. Megatron-lm: Training multi-billion parameter language models using model parallelism. arXiv preprint arXiv:1909.08053, 2019.
- [41] Samuel L. Smith, Pieter-Jan Kindermans, Chris Ying, and Quoc V. Le. Don't decay the learning rate, increase the batch size. In 6th International Conference on Learning Representations, ICLR 2018, Vancouver, BC, Canada, April 30 - May 3, 2018, Conference Track Proceedings. OpenReview.net, 2018.
- [42] Shaden Smith, Mostofa Patwary, Brandon Norick, Patrick LeGresley, Samyam Rajbhandari, Jared Casper, Zhun Liu, Shrimai Prabhumoye, George Zerveas, Vijay Korthikanti, et al. Using deepspeed and megatron to train megatron-turing nlg 530b, a large-scale generative language model. arXiv preprint arXiv:2201.11990, 2022.
- [43] Hanlin Tang, Shaoduo Gan, Ammar Ahmad Awan, Samyam Rajbhandari, Conglong Li, Xiangru Lian, Ji Liu, Ce Zhang, and Yuxiong He. 1-bit Adam: Communication Efficient Large-Scale Training with Adam's Convergence Speed. In *Proceedings of the 38th International Conference* on Machine Learning, pages 10118–10129, 2021.
- [44] Yi Tay, Shuohang Wang, Anh Tuan Luu, Jie Fu, Minh C Phan, Xingdi Yuan, Jinfeng Rao, Siu Cheung Hui, and Aston Zhang. Simple and effective curriculum pointer-generator networks for reading comprehension over long narratives. In *Proceedings of the 57th Annual Meeting of the Association for Computational Linguistics*, pages 4922–4931, 2019.
- [45] Trieu H Trinh and Quoc V Le. A simple method for commonsense reasoning. *arXiv preprint arXiv:1806.02847*, 2018.
- [46] Ashish Vaswani, Noam Shazeer, Niki Parmar, Jakob Uszkoreit, Llion Jones, Aidan N Gomez, Łukasz Kaiser, and Illia Polosukhin. Attention is all you need. In Advances in neural information processing systems, pages 5998–6008, 2017.
- [47] Alex Wang, Yada Pruksachatkun, Nikita Nangia, Amanpreet Singh, Julian Michael, Felix Hill, Omer Levy, and Samuel R Bowman. Superglue: A stickier benchmark for general-purpose language understanding systems. arXiv preprint arXiv:1905.00537, 2019.
- [48] Chong Wang, Xi Chen, Alexander J Smola, and Eric P Xing. Variance reduction for stochastic gradient optimization. In *NIPS*, 2013.
- [49] Thomas Wolf. The engineering group in @bigsciencew fighting training instabilities over +100b parameters. https://twitter.com/Thom\_Wolf/status/1447565680384032776, 2021.
- [50] Benfeng Xu, Licheng Zhang, Zhendong Mao, Quan Wang, Hongtao Xie, and Yongdong Zhang. Curriculum learning for natural language understanding. In *Proceedings of the 58th Annual Meeting of the Association for Computational Linguistics*, pages 6095–6104, 2020.
- [51] Greg Yang, Edward J Hu, Igor Babuschkin, Szymon Sidor, Xiaodong Liu, David Farhi, Nick Ryder, Jakub Pachocki, Weizhu Chen, and Jianfeng Gao. Tensor programs v: Tuning large neural networks via zero-shot hyperparameter transfer. arXiv preprint arXiv:2203.03466, 2022.
- [52] Yang You, Jing Li, Sashank Reddi, Jonathan Hseu, Sanjiv Kumar, Srinadh Bhojanapalli, Xiaodan Song, James Demmel, Kurt Keutzer, and Cho-Jui Hsieh. Large batch optimization for deep learning: Training bert in 76 minutes. In *International Conference on Learning Representations*, 2020.
- [53] Rowan Zellers, Ari Holtzman, Yonatan Bisk, Ali Farhadi, and Yejin Choi. Hellaswag: Can a machine really finish your sentence? arXiv preprint arXiv:1905.07830, 2019.

- [54] Rowan Zellers, Ari Holtzman, Hannah Rashkin, Yonatan Bisk, Ali Farhadi, Franziska Roesner, and Yejin Choi. Defending against neural fake news. In *Proceedings of the 33rd International Conference on Neural Information Processing Systems*, pages 9054–9065, 2019.
- [55] Wei Zhang, Wei Wei, Wen Wang, Lingling Jin, and Zheng Cao. Reducing bert computation by padding removal and curriculum learning. In 2021 IEEE International Symposium on Performance Analysis of Systems and Software (ISPASS), pages 90–92. IEEE, 2021.
- [56] Xuan Zhang, Gaurav Kumar, Huda Khayrallah, Kenton Murray, Jeremy Gwinnup, Marianna J Martindale, Paul McNamee, Kevin Duh, and Marine Carpuat. An empirical exploration of curriculum learning for neural machine translation. arXiv preprint arXiv:1811.00739, 2018.
- [57] Xuan Zhang, Pamela Shapiro, Gaurav Kumar, Paul McNamee, Marine Carpuat, and Kevin Duh. Curriculum learning for domain adaptation in neural machine translation. In *NAACL-HLT*, 2019.

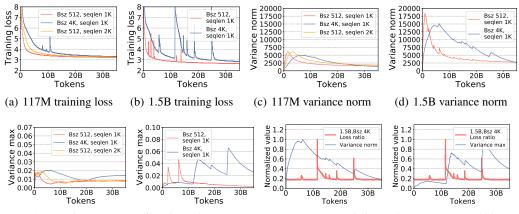
## Checklist

1. For all authors...

- (a) Do the main claims made in the abstract and introduction accurately reflect the paper's contributions and scope? [Yes]
- (b) Did you describe the limitations of your work? [Yes] We have a section describing limitation and future work.
- (c) Did you discuss any potential negative societal impacts of your work? [N/A]
- (d) Have you read the ethics review guidelines and ensured that your paper conforms to them? [Yes]
- 2. If you are including theoretical results...
  - (a) Did you state the full set of assumptions of all theoretical results? [N/A]
  - (b) Did you include complete proofs of all theoretical results? [N/A]
- 3. If you ran experiments...
  - (a) Did you include the code, data, and instructions needed to reproduce the main experimental results (either in the supplemental material or as a URL)? [Yes] We open sourced the code in a deep learning optimization library called DeepSpeed<sup>10</sup>, and Section 3 and 5 include all instructions needed to reproduce the experiments.
  - (b) Did you specify all the training details (e.g., data splits, hyperparameters, how they were chosen)? [Yes] Section 3 and 5 include all the training details.
  - (c) Did you report error bars (e.g., with respect to the random seed after running experiments multiple times)? [N/A] Our results are based on a single seed given the pre-training is expensive.
  - (d) Did you include the total amount of compute and the type of resources used (e.g., type of GPUs, internal cluster, or cloud provider)? [Yes] Section 3 and 5 include the information.
- 4. If you are using existing assets (e.g., code, data, models) or curating/releasing new assets...
  - (a) If your work uses existing assets, did you cite the creators? [Yes]
  - (b) Did you mention the license of the assets? [N/A]
  - (c) Did you include any new assets either in the supplemental material or as a URL? [Yes] We open sourced the code in a deep learning optimization library called DeepSpeed.
  - (d) Did you discuss whether and how consent was obtained from people whose data you're using/curating? [N/A]
  - (e) Did you discuss whether the data you are using/curating contains personally identifiable information or offensive content? [N/A]
- 5. If you used crowdsourcing or conducted research with human subjects...
  - (a) Did you include the full text of instructions given to participants and screenshots, if applicable? [N/A]

<sup>&</sup>lt;sup>10</sup>https://github.com/microsoft/DeepSpeed

- (b) Did you describe any potential participant risks, with links to Institutional Review Board (IRB) approvals, if applicable? [N/A]
- (c) Did you include the estimated hourly wage paid to participants and the total amount spent on participant compensation? [N/A]



(e) 117M variance max (f) 1.5B variance max (g) Var norm correlation (h) Var max correlation Figure 7: Training loss, Adam variance norm/max element, and correlations between loss spikes and variance norm/max during GPT-2 pre-training (without the proposed method) under different model sizes, batch sizes (and LR), and sequence lengths.

# **A** Appendix

## A.1 Zoom in of Figure 1

Figure 7 zoom in the first 30B token in main paper Figure 1, where the training is the most unstable.

#### A.2 Learning rate decay for proposed approach

As discussed in main paper Section 5.1 GPT-2 experiments, proposed approach needs more training steps than baseline in order to reach the same 157B training tokens. This makes it necessary to modify the learning rate decay schedule for proposed approach. We first tried to increase the number of learning rate decay steps by half of the proposed approach's pacing function duration T (since the proposed approach roughly needs T/2 additional steps to reach 157B tokens). However, we find that simply increasing decay steps still leads to faster learning rate decay than baseline. At last we change the learning rate decay to token-wise (same cosine decay over the 157B tokens) instead of step-wise. This is because for the proposed approach there are fewer tokens per step at the beginning. So even if we increase the LR decay steps, it still cannot avoid decaying faster token-wise at the beginning compared to baseline. As shown in Figure 8, the proposed approach with step-wise LR decay (with T/2 extra decay steps) has faster LR decay token-wise compared to baseline, which leads to a worse validation perplexity curve. On the other hand, the same proposed approach case with token-wise LR decay schedule as baseline, which leads to better convergence.

## A.3 Additional analysis about training hyperparameters

In main paper Section 4 we demonstrate that proposed approach's two hyperparameters can be tuned with very low cost only running the very beginning of the training (the third hyperparameter, ending sequence length, does not require tuning since it will always be the full length). To understand more about how proposed approach affects the choice and tuning of normal training hyperparameters, this section provides additional analysis about learning rates and gradient clipping. Results demonstrate that (a) Compared to baseline, proposed approach requires less tuning effort on these hyperparameters to provide a stable training; (b) By enabling stable training on larger learning rates, proposed approach could provide better training efficiency and convergence (as demonstrated in main paper Section 5); (c) Tuning gradient clipping for baseline could not provide the same training stability as proposed approach.

## A.3.1 Learning rate

In Section 5.1 we demonstrate that proposed approach can provide stable and more efficient training at larger batch size and learning rate, where baseline suffers from training instability. We increased both batch size and learning rate at the same time because (a) Large-batch training is more efficient

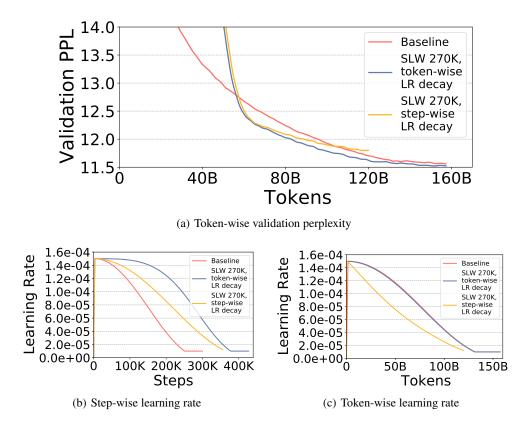


Figure 8: Validation perplexity and learning rate during GPT-2 1.5B seqlen 1K pre-training with batch size 512, comparing the baseline and proposed approach under different learning rate decay schedules. "SLW 270K" means proposed approach with T=270K steps.

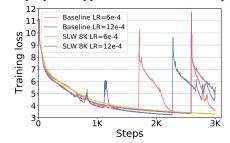


Figure 9: Step-wise training loss during GPT-2 1.5B seqlen 1K pre-training (first 3K steps only) with batch size 2K, seed 1236, and different learning rates for baseline and proposed approach ("SLW 8K" means proposed approach with T=8K steps).

for large-scale distributed training, so larger batch was necessary in our study (b) In order to maintain the same convergence speed, it is necessary to simultaneously increase the learning rate under larger batch size. A well-known rule of thumb is that the learning rate should at least increase by the square root of the batch size's increase ratio.

As a controlled experiment, here we perform additional studies about what if we keep the batch size the same and only tune learning rate for baseline and proposed approach. We do not consider the case of "same learning rate, different batch sizes" due to the reason (b) above. Table 5 presents the number of steps with training loss ratios (defined in main paper Section 3 as an indicative measurement of training instability) larger than 1.5 during GPT-2 1.5B seqlen 1K pre-training (first 3K steps only) with batch size  $2K^{11}$ , 5 different seeds, and different learning rates for baseline and proposed approach. And Figure 9 illustrates some of the cases with seed 1236 to show how the loss spikes look

<sup>&</sup>lt;sup>11</sup>Batch size 2K is used here because this analysis was performed at an early stage of this work, and we do not have enough resource to rerun the same analysis with batch size 4K.

Table 5: Number of steps with training loss ratios (defined in Section 3) larger than 1.5 during GPT-2 1.5B seqlen 1K pre-training (first 3K steps only) with batch size 2K, 5 different seeds, and different learning rates for baseline and proposed approach (SLW). Left/right number in each cell is for baseline/SLW, respectively.

Baseline/SLW	LR =	LR =	LR =	LR =
#loss ratio > 1.5	$1.5 \times 10^{-4}$	$3 \times 10^{-4}$	$6 \times 10^{-4}$	$12 \times 10^{-4}$
Seed 1234	0/0	296/0	359/0	179/74
Seed 1235	0/0	302/0	408/0	555/459
Seed 1236	0/0	0/0	569/0	626/414
Seed 1237	7/0	0/0	548/0	614/139
Seed 1238	0/0	0/0	121/0	394/29
Total	7/0	598/0	2005/0	2368/1115

like. Results show that proposed approach provides stable training during this first 3K steps for all five seeds at learning rates up to  $6 \times 10^{-4}$ , while baseline with seed 1237 still has 7 large loss ratios at learning rate as low as  $1.5 \times 10^{-4}$ . At learning rate  $12 \times 10^{-4}$  both cases have large loss ratios, but proposed approach reduces the frequency by 2.1x. This demonstrates that (a) Larger learning rates lead to higher training instability risk for both cases. (b) With the same amount of tuning effort, proposed approach has a higher probability of providing a stable training because of the wider range of learning rates it enables; (c) Since proposed approach enables stable training at larger learning rate, it could provide better and faster training convergence as shown in main paper Section 5.

## A.3.2 Gradient clipping

In main paper Section 5 we used gradient clipping at 1.0 (global gradient  $l_2$  norm is clipped to 1.0) following the previous work [40]. Here we perform additional studies about what if we apply more gradient clipping to baseline. Figure 10(a) presents the training loss during GPT-2 1.5B seqlen 1K pre-training (first 5K steps only) with batch size 4K (the same hyperparameters as the second set in Section 3), comparing the baseline and proposed approach under different gradient clipping levels<sup>12</sup>. Results show that when applying more gradient clipping to baseline, the training has less and smaller loss spikes. And the Adam varaince norm is also reduced as shown in Figure 10(c).

However, more gradient clipping does not fully resolve the training instability issue. Even baseline with the lowest gradient clipping norm cannot avoid all training loss spikes, while proposed approach with default gradient clipping has no loss spike. As described in main paper, we believe that this is a limitation of common gradient clipping technique: Although gradient clipping can avoid too large gradient at every single step, it cannot avoid the gradient variance getting accumulated at certain dimensions (as shown in Figure 10(d)), especially for large batch sizes. Another concern about applying more gradient clipping is that the momentum norm is also reduced due to more clipping (Figure 10(b)). This indicates that when later the training reaches a more stable stage, more gradient clipping could hurt the convergence speed. On the other hand, proposed approach will not affect the convergence speed after the full sequence length is reached. Another thing to note is that proposed approach relies less on gradient clipping: at gradient clipping norm 1.0, baseline has 798 clippings in the first 5K steps while proposed approach has 628 clippings (21% less).

Overall, this analysis demonstrates that proposed approach requires less or no tuning on gradient clipping, while baseline still has training stability issue with more gradient clipping. It is possible that more complex and adaptive gradient/variance/activation clipping techniques could potentially achieve the same level of training stability as proposed approach. However, inventing and applying such techniques would require an effort no lower than the proposed approach, which is both easy to integrate and low-cost to tune.

## A.4 GPT-2 117M evaluation results

Figure 11 presents the validation perplexity and Adam variance norm/max element during GPT-2 117M pre-training, comparing the baseline and proposed work (SLW) under different batch sizes/LR and sequence lengths. Table 6 presents the zero-shot evaluation of the trained 117M models on

 $<sup>^{12}</sup>$ We also tried less than 0.25 gradient clipping, which triggered a silent crash without error messages after around 100 steps. We did not have enough time to find the root cause, but it could be caused by the too extreme gradient clipping.

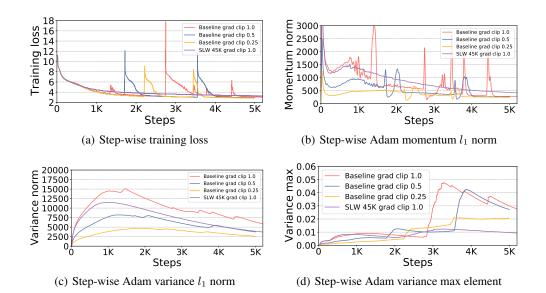
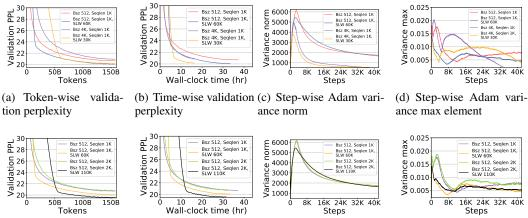


Figure 10: Training loss, Adam momentum  $l_1$  norm, and Adam variance  $l_1$  norm/max element during GPT-2 1.5B seqlen 1K pre-training (first 5K steps only) with batch size 4K, comparing the baseline and proposed approach under different gradient clipping levels. Grad clip 1.0 indicates that the global gradient  $l_2$  norm is clipped to 1.0. 'SLW 45K' means proposed approach with T=45K steps.



(f) Time-wise validation (g) Step-wise Adam variperplexity ance norm

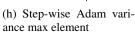


Figure 11: Validation perplexity and Adam variance norm/max element during GPT-2 117M pretraining, comparing the baseline and proposed work (SLW) under different batch sizes/LR and sequence lengths. "SLW 60K" means proposed work with T=60K steps.

the WikiText-103 and LAMBADA datasets for baseline and proposed work with different pacing function duration.

#### A.5 GPT-3 125M evaluation results

(e) Token-wise valida-

tion perplexity

Table 7 presents the zero-shot evaluation of the trained GPT-3 125M models on the 11 tasks used by the original GPT-3 work [6].

Case	Pre-training	Pre-training	Pre-training	WikiText-103	LAMBADA
	parameters	steps, tokens, time	test perplexity $\downarrow$	perplexity $\downarrow$	accuracy ↑
1: Baseline	bsz512-seqlen1K	300K, 157B, 37Hr	20.75	27.78	33.19%
2: SLW 20K	bsz512-seqlen1K	310K, 157B, 30Hr	20.49	27.43	34.60%
3: SLW 60K	bsz512-seqlen1K	330K, 157B, 33Hr	20.11	27.01	34.41%
4: SLW 100K	bsz512-seqlen1K	350K, 157B, 35Hr	20.16	26.91	34.21%
5: SLW 140K	bsz512-seqlen1K	370K, 157B, 35Hr	20.17	27.17	33.92%
6: Baseline	bsz4K-seqlen1K	37.5K, 157B, 16Hr	20.99	28.09	32.54%
7: SLW 10K	bsz4K-seqlen1K	42.5K, 157B, 16Hr	20.34	27.22	33.98%
8: SLW 20K	bsz4K-seqlen1K	47.5K, 157B, 16Hr	20.25	27.13	34.54%
9: SLW 30K	bsz4K-seqlen1K	52.5K, 157B, 16Hr	20.22	27.15	34.16%
10: SLW 40K	bsz4K-seqlen1K	57.5K, 157B, 16Hr	20.26	27.11	33.53%
13: Baseline	bsz512-seqlen2K	150K, 157B, 32Hr	20.87	28.19	32.99%
15: SLW 70K	bsz512-seqlen2K	185K, 157B, 31Hr	19.82	26.04	33.46%
17: SLW 110K	bsz512-seqlen2K	205K, 157B, 31Hr	19.64	26.03	34.58%
18: SLW 150K	bsz512-seqlen2K	215K, 157B, 32Hr	19.64	25.99	33.32%
15: SLW 190K	bsz512-seqlen2K	245K, 157B, 33Hr	19.64	26.09	33.09%

Table 6: Zero-shot evaluation of the GPT-2 117M models on the WikiText-103 and LAMBADA datasets, following the evaluation methodology from [40].

Table 7: GPT-3 125M zero-shot evaluation results

		Baseline	Baseline	SLW
Case	Original [6]	repro	30x LR	40x LR
Model size	125M	125M	125M	125M
Train tokens	300B	300B	30B	30B
Batch size	256	256	2K	2K
Bsz warmup	4B	4B	4B	N/A
LR	6e-4	6e-4	1.8e-2	2.4e-2
min LR	6e-5	6e-5	0	0
LR warmup	375M	375M	375M	375M
LR decay	260B	260B	30B	30B
decay style	cosine	cosine	cosine	cosine
SLW	N/A	N/A	N/A	11.5K steps
Avg. accuracy	33.6	31.4	29.8	31.1
(0) HellaSwag	33.7	30.4	28.2	28.9
(1) LAMBADA	42.7	39.3	30.4	34.2
(2) TriviaQA	4.15	1.72	0.76	1.45
(3) WebQs	1.77	0.197	0	0.394
(4) Winogrande	52.0	49.3	50.9	51.9
(5) PIQA	64.6	61.9	59.8	62.7
(6) ARC Challenge	26.6	23.3	21.7	22.3
(7) ARC Easy	43.6	39.9	36.0	39.1
(8) ANLI R1	33.4	32.8	33.1	33.4
(9) ANLI R2	33.2	33.3	33.3	33.6
(10) ANLI R3	33.6	33.3	33.2	34.7

## A.6 GPT-3 1.3B evaluation results

In this section we evaluate the proposed SLW method on the larger GPT-3 1.3B model. Compared to the GPT-3 125M evaluation in main paper section 5.2 there are two differences on the setup: (1) The GPT-3 125M evaluation aims to explore whether the proposed method can retain the accuracy performance while greatly reducing the training tokens, while this GPT-3 1.3B evaluation aims to explore that, under same amount of training tokens, does proposed method provides better training stability and better accuracy performance. (2) To improve the training data quality, for GPT-3 1.3B pre-training we added two additional sub-datasets (CC-Stories [45] and RealNews [54]), together with additional data cleaning on all data following the process in [42].

Similar to previous experiments, we test two set of hyperparameters on both baseline and proposed method: The first set follows the original GPT-3 setup: 300B training tokens, seqlen 2K, batch size 512 (baseline case includes batch size warmup that starts with 16 then gradually increase to 512 in first 8B tokens), learning rate  $2 \times 10^{-4}$  with a linear warmup of 375M tokens and a single cycle cosine decay over 260B tokens ( $2 \times 10^{-5}$  min. learning rate). The second set changes the batch size to 4K (8x) and learning rate to  $8 \times 10^{-4}$  (4x).

14010 01 01 1 0	110 2 2010 51	or e araan	0111004100
		Baseline	SLW
Case	Original [6]	repro	8x Bsz
Model size	1.3B	1.3B	1.3B
Train tokens	300B	300B	300B
Batch size	512	512	4K
Bsz warmup	8B	8B	N/A
LR	2e-4	2e-4	8e-4
min LR	2e-5	2e-5	2e-5
LR warmup	375M	375M	375M
LR decay	260B	260B	260B
decay style	cosine	cosine	cosine
SLW	N/A	N/A	11K steps
Avg. accuracy	44.4	41.6	41.9
(0) LAMBADA	63.6	63.7	65.0
(1) TriviaQA	19.7	10.1	11.3
(2) WebQs	4.63	3.25	2.36
(3) PIQA	75.1	73.4	73.8
(4) RACE-h	40.9	35.6	37.1
(5) BoolQ	62.4	63.4	61.8

Table 8: GPT-3 1.3B zero-shot evaluation results

The baseline case only enables stable training on the first set of hyperparameters. Under larger batch size and learning rate, a training divergence (similar to main paper Figure 5 blue line) happened and the training cannot continue. On the other hand, the proposed SLW method is able to provide stable training under 8x larger batch size and 4x larger learning rate. Under the same number of training tokens, the 8x larger batch size leads to better training efficiency and 2x training time speedup, similar to what we obserbe in GPT-2 pre-training (main paper Table 2 case 10 vs. 15). This demonstrate the stability-efficiency benefit of the proposed method.

In addition, Table 8 and 9 present the zero-shot and few-shot evaluations of the trained GPT-3 1.3B models on 6 tasks used by the original GPT-3 work [6]: LAMBADA [28], TriviaQA [15], WebQs [3], PIQA [4], RACE-h [20], BoolQ [47]. Results show that similar to the original GPT-3, under few-shot prompts the average accuracy is better than zero-shot results for both models trained with baseline batch size warmup (from 41.6 to 44.8) and proposed SLW method (from 41.9 to 45.3).<sup>13</sup> The change on each task also follows the same pattern: TriviaQA and WebQs accuracy improve a lot under few-shot; PIQA, RACE-h, and BoolQ have similar accuracy under zero and few-shot; LAMBADA accuracy becomes worse under few-shot. More importantly, under the same 300B training tokens the proposed SLW method provides better average accuracy (zero-shot from 41.6 to 41.9, few-shot from 44.8 to 45.3) than the baseline, demonstrating that the proposed method (in addition to the stability-efficiency benefit) is able to provide better accuracy performance.

<sup>&</sup>lt;sup>13</sup>Similar to main paper section 5.2, our reproduced GPT-3 baseline has 2.9/3.3 point lower average zero/fewshot accuracy than the original GPT-3, which is because of the different training data and OpenAI employed special data processing techniques [6]

 Table 9: GPT-3 1.3B few-shot evaluation results. k denotes the number of shots following the original GPT-3 work [6].

		Baseline	SLW
Case	Original [6]	repro	8x Bsz
Model size	1.3B	1.3B	1.3B
Train tokens	300B	300B	300B
Batch size	512	512	4K
Bsz warmup	8B	8B	N/A
LR	2e-4	2e-4	8e-4
min LR	2e-5	2e-5	2e-5
LR warmup	375M	375M	375M
LR decay	260B	260B	260B
decay style	cosine	cosine	cosine
SLW	N/A	N/A	11K steps
Avg. accuracy	48.1	44.8	45.3
(0) LAMBADA (k=15)	57.0	58.8	59.7
(1) TriviaQA (k=64)	32.1	19.2	19.0
(2) WebQs (k=64)	19.6	18.4	19.4
(3) PIQA (k=50)	74.3	74.2	72.8
(4) RACE-h (k=10)	41.4	35.0	37.6
(5) BoolQ (k=32)	64.1	63.2	63.2