# *ICAF*: Iterative Contrastive Alignment Framework for Multimodal Abstractive Summarization

Zijian Zhang<sup>\*,a</sup>, Chang Shu<sup>\*,b,c</sup>, Youxin Chen<sup>b</sup>, Jing Xiao<sup>b</sup>, Qian Zhang<sup>c</sup> and Lu Zheng<sup>c, $\boxtimes$ </sup>

<sup>a</sup> Meituan, Shanghai, China

<sup>b</sup> Ping An Technology (Shenzhen) Co., Ltd, Shenzhen, China

<sup>c</sup> University of Nottingham Ningbo China, Ningbo, China

zijian.zh96@gmail.com, {scxcs1, qian.zhang, zheng.lu}@nottingham.edu.cn, {chenyouxin149, xiaojing661}@pingan.com.cn

arXiv:2108.05123v3 [cs.AI] 8 Aug 2022

Abstract—Integrating multimodal knowledge for abstractive summarization task is a work-in-progress research area, with present techniques inheriting fusion-then-generation paradigm. Due to semantic gaps between computer vision and natural language processing, current methods often treat multiple data points as separate objects and rely on attention mechanisms to search for connection in order to fuse together. In addition, missing awareness of cross-modal matching from many frameworks leads to performance reduction. To solve these two drawbacks, we propose an Iterative Contrastive Alignment Framework (ICAF) that uses recurrent alignment and contrast to capture the coherences between images and texts. Specifically, we design a recurrent alignment (RA) layer to gradually investigate fine-grained semantical relationships between image patches and text tokens. At each step during the encoding process, crossmodal contrastive losses are applied to directly optimize the embedding space. According to ROUGE, relevance scores, and human evaluation, our model outperforms the state-of-the-art baselines on MSMO dataset. Experiments on the applicability of our proposed framework and hyperparameters settings have been also conducted.

Index Terms—multimodal abstractive summarization, recurrent alignment, contrastive learning

## I. INTRODUCTION

The goal of Multimodal Abstractive Summarization (MAS) is to compress information from interacting modalities into a brief, simple, and legible summary [1]. With the growing number of videosharing platforms and multimodal data, MAS can help consumers rapidly obtain the information they need. The difficulty of tackling MAS has been alleviated with recent advancement in multimodal fusion and text generation [2], whose classical scheme [3] combining language and vision features to generate textual summary based on seq2seq hierarchical attention methods. Despite promising results have been obtained, we discovered that current techniques still remain the following drawbacks:

**Comprehension gap between vision and language.** As seen in Figure 1, it is natural for human to focus more on the word *celebrating* that is caused by the semantic corresponding regions in the image (indicated by blue boxes). Since current approaches use different structures for multimodal data in vision and language [4], [5], i.e., the inconsistency between image and text models makes them less concerned with the

\* These authors contributed equally to this work.




Fig. 1. An example of cross-modal semantical alignment.

deep semantics of each cross-modal corresponding counterpart segment. Large-scale text generation models based on transformers, such as UniLM [6], BART [7], or ProphetNet [8], have recently demonstrated outstanding performance on generation tasks [9]. Although leveraging and adapting these techniques to MAS is still an ongoing research topic that yet to be fully explored [10], there have been several attempts. For example, CtnR [11] aimed to unsupervisedly align various modalities while merely capturing shallow information. Using selected encoders to represent modalities and summarize information, Li et. al. [12] attempted to bridge the gap but struggle to produce image-text corresponding captions. Zhu et. al. [13] tackled MAS task with graph based intra modal reasoning method. Oscar [14] integrated the contrastive learning to learn cross-modal representation on image-text pairs, but it is contingent on the a priori condition that the object tags in image can be accurately detected and appear in the text. To summarize, existing attention-based or reasoning-based models have difficulty in capturing the fine-grained pairwise associations among large number of region-word fragment pairs because of the obvious heterogeneity gap between image and text features. In our opinion, using comparable model structures to unify the representation and shrink the semantic gaps between vision and language is an effective strategy.

Lack of awareness of image-text matching. Natural matches exist between each other due to the pairing of

images and sentences in the existing dataset [15], [16]. While being beneficial to the training process, this decreases the generalization of the models and inhibits further model performance improvements [17]. If the words caption and teammates (yellow surrounding) are not taken into account, the sentences that correspond to two images in Figure 1 may believe that the bottom image is a better one and compatible with the phrases. Li et. al. [18] take image-text matching as a priori step before multimodal summarization to solve this problem. In essence, this prevents the model from distinguishing useful data from those are irrelevant. Entity matching is also considered in the abstractive generation via bottom-up attention [19], where entities should be well described otherwise performance would suffer. In a fine-grained task, i.e., cross-modal retrieval [20], hard triplet loss [21] is used to enhance the corresponding representation across vision and language. With similar ideas, MultimodalSum [22] proposes to generate summary from multiple reviews in a self-supervised manner. In general, these methods have focused on the awareness of matching, but have not been attempted in multimodal summarization, especially the semantic matching from bottom up.

Motivated by the potential of solving these issues, this paper seeks to guide multimodal summarization with iterative alignment and progressively matching corresponding imagetext pairs through contrastive learning, termed ICAF. Specifically, we first propose a recurrent alignment (RA) layer that investigates the correspondence between vision and language for summarization via two modules: 1) an iterative crossmodal attention module (CAM) to align fragments across image and text; 2) a renovation addition module (RAM) to integrate the current alignment with history knowledge. The iterative alignment approach may gradually update cross-modal attention in order to amass clues for identifying matching semantics and improving cross-modal information interaction. However, employing only attention-based mechanism to align cross-modal semantics yields inadequate results. As a solution, contrastive losses [23] are applied after each RA layer to keep the embedding space constant and maintain distance from other references. Aggregating multiple contrastive objectives may also be used to directly supervise the learning of imagetext correspondences, while accelerating model convergence and increasing performance at the same time. By taking aforementioned proposed strategies, we show that ICAF can produce a more illustrative summary and achieve the state-ofthe-art results empirically. In conclusion, the contributions of this paper are:

- a modified recurrent alignment layer in the encoder is proposed to handle the complexity of semantics, which incorporates CAM for aligning information and RAM for aggregating knowledge.
- two auxiliary contrastive losses are used in encoder, with image-to-text and text-to-image objectives, respectively.
- we thoroughly verify our *I*CAF on benchmark dataset and evaluate the settings of hyperparameters and novel units in details.

# II. METHODOLOGY

In this section, we will elaborate on the details of our proposed *I*CAF for multimodal abstractive summarization task. First, we introduce our way of multimodal (Image&Text) feature representation in Section II-A. Then, in Section II-B, we show the structure of RA and how it can be implemented into the *I*CAF as a module (or layer). The interactive contrastive based InfoNCE losses between text and image embeddings, are explained in Section II-C. Finally, the total objective function is described in Section II-D.

## A. Image&Text Representation

**Text representation** To achieve the fine-grained connection between vision and language, we extract word-level features by combining textual tokens with positional embeddings. Specifically, for a given sentence with N words, we firstly project the sentence with a contiguous learnable embedding matrix  $\mathbf{W}_{tok} \in \mathbb{R}^{V \times D}$ , where V and D are vocabulary size and embedding dimension respectively. Together with statistic positional embedding [24], the text representation is denoted by  $\mathbf{T} \in \mathbb{R}^{N \times D}$ .

**Image representation** Conventionally CNN-based image representation may not work well in the transformer module [25], [26]. Encouraged by [27], we reshape the original image  $\mathbf{I} \in \mathbb{R}^{C \times H \times W}$  (*C*, *H*, *W* denote number of channels, height, and width, respectively) into a sequence of flattened 2D patches  $\mathbf{I} \in \mathbb{R}^{M \times D'}$  using patches projection. *M* denotes the number of regions (or patches) and *D'* denotes embedding dimension for vision representation. In order to maintain the comparability of image and text features in the subsequent operations, we map the original dimension *D'* to *D* by learnable projection.

## B. Recurrent Alignment Layer

The encoder of *I*CAF consists of multiple RA layers that aim to align fragmental features (token or patch embeddings) by refining the *current* state and *previous* knowledge in a recurrent manner. The former seizes the corresponding information between image and text features and the latter discards trivial knowledge. RA can be regarded as a block (see Figure 2) that takes two inputs, *i.e.*, **T** and **I**. For current state, RA focuses on the alignment among input pair by CAM. For previous knowledge, RA concerns more about how to update the state by RAM.

For generalization, we denote the two input sets of features as  $\mathbf{X} = {\mathbf{x}_i | i = 1, ..., n}$  and  $\mathbf{Y} = {\mathbf{y}_i | i = 1, ..., m}$ , where  $\mathbf{x}_i \in \mathbb{R}^d$  and  $\mathbf{y}_i \in \mathbb{R}^d$  have the same hidden dimension. Note that  $\mathbf{X}$  can be either  $\mathbf{T}$  or  $\mathbf{I}$ , while  $\mathbf{Y}$  is the other. The visualization flows described below is also shown in Figure 3.

**Cross-modal Attention Module (CAM).** The CAM aims to account for global information in **Y** for each local feature  $\mathbf{x}_i$  in **X**. To achieve this goal, we first compute the cosine similarity between each pair  $(\mathbf{x}_i, \mathbf{y}_j)$  followed by a standard self-attention module to enhance inter information:

$$\mathbf{s}_{ij} = \frac{\mathbf{x}_i^T \mathbf{y}_j}{||\mathbf{x}_i|| \cdot ||\mathbf{y}_j||} \tag{1}$$

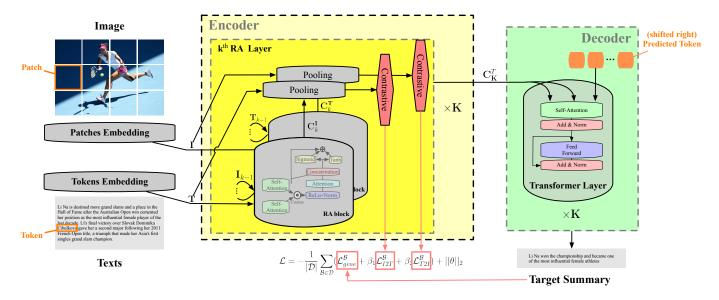


Fig. 2. Framework of the proposed *ICAF*. The details of embedding are introduced in Section II-A. The whole structure consists of an encoder to align and fuse multimodal features and a standard decoder to reconstruct the summary sequence, which is trained by a combination of triple losses.

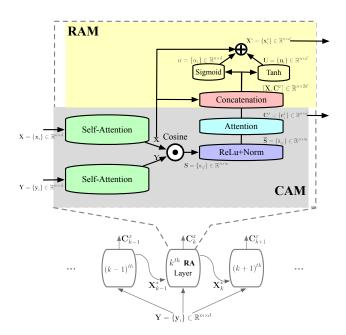


Fig. 3. The visualization of recurrent flow (bottom) and structure of RA block (top), which are generalized for X and Y.

As in [4], we further normalize the similarity score s and filter high relevance items by adding an adjustable factor  $\gamma$ :

$$\bar{\mathbf{s}}_{ij} = \frac{\operatorname{relu}(\mathbf{s}_{ij} + \gamma)}{\sqrt{\sum_{i=1}^{n} (\mathbf{s}_{ij} + \gamma)^2}}$$
(2)

where relu =  $\max(x, 0)$ .

To seize the alignment information from Y to X, attention-

based mechanism [28] is applied by:

s

$$\mathbf{c}_{i}^{x} = \sum_{j=1}^{m} \alpha_{ij} \mathbf{y}_{j}$$

$$t. \quad \alpha_{ij} = \frac{exp(\lambda \bar{\mathbf{s}}_{ij})}{\sum_{j=1}^{m} exp(\lambda \bar{\mathbf{s}}_{ij})}$$
(3)

where  $\lambda$  is the inverse temperature of the softmax function [29] to adjust the smoothness of the attention distribution.

We define  $\mathbf{C}^x = {\mathbf{c}_i^x | i = 1, ..., n} \in \mathbb{R}^{n \times d}$  as **X**-target alignment features. Each element  $\mathbf{c}_i^x$  captures related semantics contributed by the reference feature **Y**.

**Renovation Addition Module (RAM).** To refine the alignment feature for the next layer in the encoder, which updates the current state by previous knowledge, RAM is to aggregate the input feature  $\mathbf{X}$  with alignment feature  $\mathbf{C}^x$  dynamically:

$$\mathbf{x}_i^* = f(\mathbf{x}_i, \mathbf{c}_i^x) \tag{4}$$

where f() is an aggregating function. We adopt a gate mechanism [30] for f():

$$\alpha_{i} = \text{sigmoid}(\mathbf{W}_{\alpha}[\mathbf{x}_{i}, \mathbf{c}_{i}^{x}] + \mathbf{b}_{\alpha})$$
  

$$\mathbf{u}_{i} = \tanh(\mathbf{W}_{u}[\mathbf{x}_{i}, \mathbf{c}_{i}^{x}] + \mathbf{b}_{u})$$
  

$$\mathbf{x}_{i}^{*} = (1 - \alpha_{i}) * \mathbf{x}_{i} + \alpha_{i} * \mathbf{u}_{i}$$
  
(5)

where  $\mathbf{W}_{\alpha}$ ,  $\mathbf{W}_{u}$ ,  $\mathbf{b}_{\alpha}$ ,  $\mathbf{b}_{u}$  are learnable parameters.  $\mathbf{u}_{i}$  is a fused feature, which enhances the interactive information between previous knowledge  $\mathbf{x}_{i}$  and the current state  $\mathbf{c}_{i}^{x}$ . And  $\alpha_{i}$  is a forgetting coefficient that is able to filter trivial information in previous knowledge  $\mathbf{x}_{i}$  and focus more on the alignment information shared from  $\mathbf{Y}$ .

**Recurrent Alignment (RA) Layer.** We integrate CAM and RAM into a RA layer, whose  $k^{th}$  layer outputs are:

$$\mathbf{C}_{k}^{x}, \mathbf{X}_{k}^{*} = \mathbf{RA}(\mathbf{X}_{k-1}^{*}, \mathbf{Y}), k = 1, ..., K$$
 (6)

where the details of  $\mathbf{C}_k^x$  and  $\mathbf{X}_k^*$  are shown in Eq. 3 and Eq. 5.

## C. Iterative Contrastive Alignment Framework

Considering mini-batch  $\mathcal{B} = \{(\mathbf{T}, \mathbf{I})\}$  with  $|\mathcal{B}|$  pairs in the whole dataset  $\mathcal{D}$ , the multimodal abstractive summarization task can be framed as a seq2seq learning problem with extra iterative objectives in this work (more details in Figure 2). The *I*CAF with a *modified encoder* and a *vanilla transformer decoder* is the backbone architecture, where the model receives the utterances and image as input and outputs a corresponding textual summary  $\{< \text{sos} >, ..., w_i, ..., < \text{eos} >\}$ . The encoder is stacked with K-layers RA, interacting cross-modal features (soft-alignment) and passing to the next step.

$$\mathbf{C}_{k}^{T}, \mathbf{T}_{k} = \mathbf{R}\mathbf{A}(\mathbf{T}_{k-1}, \mathbf{I})$$
  
$$\mathbf{C}_{k}^{I}, \mathbf{I}_{k} = \mathbf{R}\mathbf{A}(\mathbf{I}_{k-1}, \mathbf{T})$$
(7)

where  $\mathbf{C}_k^T$  and  $\mathbf{C}_k^I$  indicate step-wise alignment features of text **T** and image **I**, respectively.  $\mathbf{T}_k$  and  $\mathbf{I}_k$  are the  $k^{th}$  iterative knowledge in the encoder. In the beginning,  $\mathbf{T}_0 = \mathbf{T}$ ,  $\mathbf{I}_0 = \mathbf{I}$  represent the fragments embedding detailed in Section II-A. Following the motivation aforementioned, we expect that the corresponding image and text pairs have high consistency, while the irrelevant pairs are hard to capture, especially those fine-grained interplaying. To achieve this goal, we accumulate the contrastive losses advised by infoNCE [23] in each RA layer directly.

$$\mathcal{L}_{T2I}^{\mathcal{B}} = -\sum_{i=1}^{|\mathcal{B}|} \sum_{k=1}^{K} \log \frac{e^{\sin\left(\hat{f}_{pl}(\mathbf{C}_{k,i}^{T}), \hat{f}_{pl}(\mathbf{I}_{i})\right)/\tau}}{\sum_{j=1}^{L} e^{\sin\left(\hat{f}_{pl}(\mathbf{C}_{k,i}^{T}), \hat{f}_{pl}(\mathbf{I}_{j})\right)/\tau}} \mathcal{L}_{I2T}^{\mathcal{B}} = -\sum_{i=1}^{|\mathcal{B}|} \sum_{k=1}^{K} \log \frac{e^{\sin\left(\hat{f}_{pl}(\mathbf{C}_{k,i}^{I}), \hat{f}_{pl}(\mathbf{T}_{i})\right)/\tau}}{\sum_{j=1}^{L} e^{\sin\left(\hat{f}_{pl}(\mathbf{C}_{k,i}^{I}), \hat{f}_{pl}(\mathbf{T}_{j})\right)/\tau}}$$
(8)

where  $\tau$  is a temperature hyperparameter and sim() is the cosine similarity between two input vectors. Function  $\hat{f}_{pl}$  denotes the pooling strategy, i.e., mean/max pooling. The pairs  $(\mathbf{C}_{k,i}^T, \mathbf{I}_i)$  and  $(\mathbf{C}_{k,i}^I, \mathbf{T}_i)$  are positive samples of each other. For  $\mathcal{L}_{T2I}^{\mathcal{B}}$  and  $\mathcal{L}_{I2T}^{\mathcal{B}}$ , these contrastive learners interact within the encoder to emphasize on multimodal pairs while keep text&image which have similar content but opposite labels away from each other in the embedding spaces. In this way, *I*CAF is able to optimize the contrastive loss directly by supervising the learning of image-text correspondences at each recurrent alignment layer, which is expected to help the model yield higher-quality alignment in each step.

Following the encoder with multiple RA layers, only the text-target alignment features  $C_K^T$  is feedforwarded to the decoder, as the Key and Value. Taking the predicted tokens as Query, the standard transformer decoder layer is able to reconstruct the target summary. Compared with the input text, it is shorter but integrates multimodal information better.

## D. Loss Function

The main goal of *I*CAF is to generate the target summary from input sentences and image, based on seq2seq style framework. Therefore, the reconstruction loss is used to learn

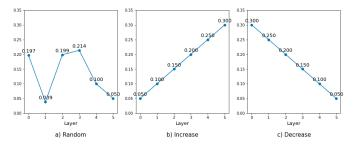


Fig. 4. Types of static parameters,  $\beta_1$  and  $\beta_2$ .

the optimal model parameters  $\theta$ , minimizing the negative loglikelihood:

$$\mathcal{L}_{gene}^{\mathcal{B}} = -\sum_{\mathcal{B}} \sum_{i} \log p(w_i | w_{1:i-1}, \mathbf{T}, \mathbf{I}; \theta)$$
(9)

where w denotes the words in the target summary and stops when special token < eos > is generated.

With the auxiliary contrastive losses, the total loss function is defined as Eq. 10 and  $|| \cdot ||_2$  denotes the L2 normalization for model parameters  $\theta$ .

$$\mathcal{L} = -\frac{1}{|\mathcal{D}|} \sum_{\mathcal{B} \in \mathcal{D}} (\mathcal{L}_{gene}^{\mathcal{B}} + \beta_1 \mathcal{L}_{I2T}^{\mathcal{B}} + \beta_2 \mathcal{L}_{T2I}^{\mathcal{B}}) + ||\theta||_2 \quad (10)$$

where  $\beta_1$  and  $\beta_2$  are optional static parameters, which include three types (see Figure 4): a) Random, b) Increase and c) Decrease. Their values range from 0 to 0.3.

#### **III. EXPERIMENTS**

## A. Dataset and Metrics Description

To validate the performance of *I*CAF on MSMO [16], this paper compares both *Training-from-scrach* and *Pre-trained then Fine-tuning* baselines, due to the prominent advancement of the pre-train + fine-tune paradigm in both computer vision and natural language processing. This dataset comprises 240,000 image-text pairs for training and 30,000 pairs for both validation and testing from internet news articles with numerous picture-captions. In this paper, the maximum length of utterances is set to 500. Text longer than the maximum length is cutted off. We use an open access tool<sup>1</sup> to find the most consistent image since the vision input is only one picture in our proposed *I*CAF.

The evaluation metrics are calculated between the generated summary and the ground-truth by a public  $tool^2$ .

- **ROUGE** [31], the standard metric to calculate the scores between the generated summary and reference sentences by using the recall and precision of n-gram overlaps.
- Relevance [32], we use embedding-based metrics to evaluate the summary relevance. In particular, Embedding Average, Embedding Extrema and Embedding Greedy are used to measure the effect of the generated summary.

<sup>&</sup>lt;sup>1</sup>https://github.com/zegami/image-similarity-clustering <sup>2</sup>https://github.com/rsennrich/Bleualign

	PERFORMAN	CE OF ICAF AI	ND BASELINES ON MISIN	IO DATAS	SET WITH	ROUGE/	KELEVANCE	/HUMAN EV	ALUTION.		
Туре	Resource		Methods	ROUGE			Relevance			Human	
	text-only	image-text	Wiethous	R-1	R-2	R-L	Average	Extrema	Greedy	F	R
	$\checkmark$		GPT-2 (2019)	42.16	31.16	40.01	0.391	0.289	0.401	3.44	3.46
Pre-Trained & Fine-tuning	$\checkmark$		UniLM (2020)	47.82	34.78	44.68	0.412	0.310	0.409	3.52	3.39
		$\checkmark$	VLBERT (2020)	52.72	33.09	48.11	0.407	0.302	0.419	3.32	3.50
		$\checkmark$	UNITER (2020)	54.17	33.15	48.78	0.431	0.337	0.443	3.42	3.57
		$\checkmark$	OSCAR (2021)	52.29	32.77	47.82	0.409	0.312	0.422	3.40	3.60
	$\checkmark$		S2S (2015)	29.84	11.05	26.68	0.187	0.171	0.259	2.98	3.01
	$\checkmark$		S2S+Attn (2017)	32.32	12.48	29.65	0.206	0.182	0.287	3.24	3.36
Training-	$\checkmark$		PointerNet (2017)	34.78	13.1	32.24	0.231	0.208	0.31	3.21	3.57
from-scrach		$\checkmark$	Db-Attn (2017)	41.78	27.81	40.28	0.362	0.269	0.389	3.13	3.27
		$\checkmark$	LAMS (2020)	47.28	30.11	45.21	0.392	0.287	0.401	3.32	3.41
		$\checkmark$	MSGMR (2021)	53.22	35.48	48.23	0.443	0.377	0.448	3.48	3.50
		$\checkmark$	ICAF (ours)	56.11	36.97	49.71	0.452	0.369	0.478	3.52	3.61

 TABLE I

 Performance of ICAF and baselines on MSMO Dataset with ROUGE/Relevance/Human Evalution

- **Human**, twenty-four native speakers were asked to compare the generated summary with the ground-truth, by rating the fluency (F) and relevance (R) scores, on a scale of 0-4. The male-to-female ratio of 1:1.
- $M_{sim}$  [15], an image-text relevance metric calculates the maximum similarity between the image and the generated summary. This metric is only used for ablation analysis for additional contrastive losses.

# B. Experimental Settings

=

We set the word embedding size D to 768 and the limited vocabulary size to 30,004 with four extra special tokens (< unk >, < pad >, < sos > and < eos >). We also use dropout with probability equals to 0.3. The number of layers K in ICAF is set to 6. The batch size is up to 128 limited by the GPU (Nvidia 3090 with 24GB VRAM) and the overall parameters are trained for 30 epochs for all the baselines except only 5 epochs for fine-tuning baselines. We use mean pooling, which is verified as the most effective way [33] than Max pooling or [CLS]. We halve the learning rate when development performance worsens. For other hyperparameters, the optimal settings are: similarity scale factor  $\gamma = -0.15$ , softmax smoothness parameter  $\lambda$ =6 and temperature parameter in infoNCE  $\tau = 0.1$ . The static parameters  $\beta_1$  for  $\mathcal{L}_{I2T}^{\mathcal{B}}$  and  $\beta_2$  for  $\mathcal{L}_{T2I}^{\mathcal{B}}$  in loss function (Eq 10) are both the Increase, whose values are shown in Figure 4. We further evaluate the performance by using different parameters combination in Section III-D.

## C. Quantitative Results

The performance of this *I*CAF model and baselines are compared from three perspectives in this work. We demonstrate that the *I*CAF model is not only superior to de novo training approaches, but also advances pre-trained then finetuning paradigms.

Comparisons with Training-from-scratch Methods. These models are trained from scratch by randomly initialize the parameters, which can divided into two categories: 1) singlemodal (text) baselines and 2) multimodal (text-image) baselines. Category 1 includes traditional methods such as S2S (RNN model) [34] and S2S+Attn (S2S with attention). PointerNet [35] learns the conditional probability of the output sequence with elements that are discrete tokens corresponding to the positions in the input sequence. Category 2 is directly related to our proposed ICAF. Doubly-Attn [36] uses various attention to fuse modalities and summarize the input ultimately. MSGMR [10] with the guidance of multimodal reference uses the losses from the summary generation and image selection. A location-aware approach for multimodal summarization (LAMS) based on Transformer [37] is used to illustrate that the performance of ICAF is not resulted from the transformer model. Some of our baselines are advised by the open source website – NLPedia<sup>3</sup>.

For *Training-from-scratch*, the comparisons between *ICAF* and baselines are shown in Table I (bottom subtable). The results show the *ICAF* model outperforms all the baselines on ROUGE, Embedding-based metrics and Human evaluation with the only exception of Embedding Extrema. The results also show that adding recurrent alignment module and contrastive learning based auxiliary losses can improve the performance of the generative framework. Through the comparison of the top and bottom parts in this subtable, we can see that using multimodal data as input is better than pure text. Multimodal inputs can provide more references

<sup>&</sup>lt;sup>3</sup>http://explainaboard.nlpedia.ai/

for summary generation. *ICAF* outperforming LAMS shows that the proposed framework can fuse multimodal references and generate better, not because of the superiority of the transformer model itself.

**Comparisons with Pre-train & Fine-tune Methods.** For the sake of fairness, this paper updates 5 epochs for the textual pre-trained models GPT-2<sup>4</sup>, UniLM<sup>5</sup> and multimodal pre-trained models VLBERT<sup>6</sup>, UNITER<sup>7</sup>. The former two have the ability of textual generation by designing model structures (GPT-2) or masked matrix (UniLM), while the latter two have the ability of cross-modal understanding by additional tasks such as masked classification (VLBERT) or matching (UNITER). OSCAR [14] is a more recent multimodal pre-training model that employed object tags to match with word tokens and salient regions. The same decoder as *I*CAF in OSCAR is trained for an extra 25 epochs.

The comparisons between *I*CAF and baselines of *Pre-Trained+Fine-tuning* are shown in the top of Table I. It can be illustrated that no matter whether compared with the single-stream or the multi-streams pre-trained models, the *I*CAF model always performs better in both metrics and human evaluation. This greatly proves the excellence of *I*CAF. Mean-while, the baseline of text-only pre-trained model is better in summary fluency, while the multimodal pre-trained model is excellent in correlation.

## D. Ablation Analysis

In this section, we first evaluate the rationality of the default hyperparameters settings and the chosen types of static factors in loss function, and then verify the effectiveness of the proposed recurrent alignment layer and cross-modal contrastive learning.

Effect of similarity scale factor,  $\gamma$ . In the recurrent alignment layer, the closer the cosine similarity is to 1, the higher the semantic correlation. Setting the default  $\gamma$  as a negative value aims to filter more semantical information. As shown in Table II, a larger or smaller  $\gamma$  value decreases the performance of *I*CAF. We can also see that when this threshold increases, the similarity between the selected image and target summary will decrease (the value of  $M_{sim}$  becomes smaller). Experiments show that this is an extremely sensitive parameter for different situation or datasets.

Effect of temperature parameter,  $\tau$ . It is a hyperparameter for contrastive loss. Similar to [38], we also find that  $\tau = 0.1$  is the most effective value for Mean pooling strategy.

Effect of layers, K. For *I*CAF, we gradually increase K from 3 to 9 and evaluate them on the benchmark datasets. Due to space limitation, we only report the results on 3 and 9 in Table II. We can observe that for all variants, K=9 can achieve better but limited performance than K=3 or K=6. The model improvement in exchange for more model parameters is minimal in this analysis.

TABLE II The effect of the hyper parameters, which are  $\gamma, \tau, K$  and types of  $\beta$ .

Methods	ROUGE	Relevance	$M_{sim}$
<i>I</i> CAF	47.60	0.433	0.428
Default $\gamma = -0.15$			
$ICAF (\gamma = -0.20)$	47.31	0.427	0.433
$ICAF (\gamma = -0.10)$	47.51	0.430	0.391
$ICAF (\gamma = -0.05)$	46.18	0.418	0.347
$ICAF (\gamma = 0)$	45.72	0.414	0.302
Default $\lambda = 6$			
$ICAF (\lambda = 3)$	42.16	0.382	-
$ICAF (\lambda = 9)$	44.38	0.393	-
Default $\tau = 0.1$			
$ICAF (\tau = 0.01)$	46.18	0.411	-
$ICAF (\tau = 0.2)$	40.66	0.378	-
Default K=6			
<i>I</i> CAF (K=3)	45.57	0.409	-
<i>I</i> CAF (K=9)	47.64	0.432	-
Default $\beta_1 \Rightarrow$ Increase	$\&  \beta_2 \Rightarrow \mathbf{l}$	Increase	
$ICAF (\beta_1 \Rightarrow Random)$	46.44	0.421	0.419
$ICAF (\beta_2 \Rightarrow Random)$	44.71	0.396	0.331
$ICAF \ (\beta_1 \Rightarrow \text{Random})$	43.63	0.389	0.328
$\beta_2 \Rightarrow \text{Random})$	45.05	0.507	0.520
$ICAF (\beta_1 \Rightarrow Decrease)$	46.07	0.414	0.397
$ICAF (\beta_2 \Rightarrow Decrease)$	41.22	0.374	0.316
$ICAF \ (\beta_1 \Rightarrow Decrease$	40.12	0.362	0.305
$\beta_2 \Rightarrow \text{Decrease})$	70.12	0.302	0.505

 TABLE III

 The effect of iterative contrastive alignment process.

Methods	ROUGE	Relevance	$M_{\it sim}$
<i>I</i> CAF	47.60	0.433	0.428
MSGMR	45.64	0.423	0.264
$-\mathcal{L}^{\mathcal{B}}_{T2I}$	39.27	0.352	0.302
- $\mathcal{L}^{\mathcal{B}}_{I2T}$	45.48	0.411	0.387
$-\mathcal{L}_{T2I}^{\mathcal{B}}\&\mathcal{L}_{I2T}^{\mathcal{B}}$	36.71	0.341	0.237

Effect of choosen types of  $\beta_1$  and  $\beta_2$ . Because the crossmodal contrastive loss is accumulated with the iterations of RA layers, i.e., the loss of  $k^{th}$  layer will be back propagated to the parameters of 1 to k layers. Therefore, using the  $\beta$ of Increase type is conducive to the uniform optimization of model parameters intuitively. The experimental results also show that the performance degrades to a certain extent by replacing  $\beta_1$  and  $\beta_2$  with Random and Decrease.

<sup>&</sup>lt;sup>4</sup>Gpt-2 source code from https://github.com/openai/gpt-2.

<sup>&</sup>lt;sup>5</sup>UniLM source code from https://github.com/microsoft/unilm

<sup>&</sup>lt;sup>6</sup>VLBERT pre-trained params from https://github.com/jackroos/VL-BERT

<sup>&</sup>lt;sup>7</sup>UNITER params from https://github.com/ChenRocks/UNITER

#### TABLE IV

A CASE STUDY. THE REFERENCES OF ORIGINAL UTTERANCES AND IMAGES ARE GIVEN AND THE CORRESPONDING SUMMARY GENERATED BY BOTH ICAF AND BASELINES ARE GIVEN AS WELL.

Original Textual Reference	Li Na is destined for more grand slams and a place in the Hall of Fame after the Australian Open win cemented her position as the most influential female player of the last decade. Li's final victory over Slovak Dominika Cibulkova gave her a second major following her 2011 French Open title, a triumph that made her Asia's first singles grand slam champion. Li was worthy of a place alongside her in the Hall of Fame. It's not only about winning grand slams its about the influence that you have in tennis. Stacey said she is the most influential women's tennis player in the last 10 years, with what she has done for global tennis so absolutely 100 percent. She is right up there with them too. There was always a little gap before you said Li Na's name but now I think she is right up there with all of them after the type of tennis she played at the Australian Open.			
Original Image Reference	Image: Second			
	PointerNet: Li was worthy of Australian Open and the most influential women's tennis player.			
	LAMS: After win Slovak Dominika Cibulkova, Li Na has been the most influential women's player of the last decade after			
	2011 French Open title.			
	UniLM: Li was worthy of the Hall of Fame. It's about the position of the influential player and win the Australian Open			
Generated	game.			
Summary	UNITER: Li Na is playing tennis with Slovak Dominika Cibulkova. After wining the Australian Open, she has be the 10			
	years most influential women's tennis player.			
	ICAF: Li Na has been the most influential women's tennis player following her 2011 French Open and Australian Open win.			
	It's not only about the first Asia's singles grand slam champion its about the influence that she has in tennis.			

Effect of the recurrent alignment layer. The aggregation function f() in Eq 3 and the cross-modal contrastive losses in Eq 10 are essential for the proposed iterative contrastive alignment process. We enumerate three derivations and compare them with *I*CAF in Table III: 1) removing  $\mathcal{L}_{T2I}^{\mathcal{B}}$  directly affects the alignment of image alignment to text; 2) removing  $\mathcal{L}_{I2T}^{\mathcal{B}}$  has little impact, the generation process can still be carried out, and the image-text matching is still better than MSGMR; 3) removing both  $\mathcal{L}_{T2I}^{\mathcal{B}}$  and  $\mathcal{L}_{I2T}^{\mathcal{B}}$  directly degenerates the model into a basic transformer model, except for the encoder layer. We can observe that RA achieves substantially better performance than any other derivations.

## E. Case Study

We demonstrate a successful example of the MSMO dataset in this section. Table IV, which comprises the original textual paragraphs, photos, and the target generated summary containing the information (both baselines and *I*CAF). The summary gets textual references (red words) from the textual reference, as can be observed intuitively. The output provided by *I*CAF is longer (contains more information) and free of evident errors when compared to the textual summary generated by the baselines (the blue words indicates possible errors in the results).

#### IV. CONCLUSION

We introduce an end-to-end summarization generation framework by using multimodal information instead of pure text features. This work addresses the multimodal abstractive summarization problem by adding two auxiliary contrastive goals and reconstructing cross-modal alignment layer, aiming to summarize multimodal data and measure similarity simultaneously. The proposed *ICAF* model shows that the RA layers can extract knowledge from multimodal data and complete the abstractive summarization by using recurrent contrastive learning. We also demonstrate that our model outperforms benchmark systems in ROUGE, relevance scores and human evaluation, creating a new state-of-the-art.

## ACKNOWLEDGMENT

This work is supported by Ningbo Science and Technology Bureau under Service Industry S&T Programme with project code 2019F1028, Major Projects Fund with project code 2021Z089, and Ministry of Science and Technology of China under Grant 2020AAA0104200.

## REFERENCES

- Nayu Liu, Xian Sun, and Hongfeng Yu, "Multistage fusion with forget gate for multimodal summarization in open-domain videos," in *EMNLP*, Online, Nov. 2020, pp. 1834–1845.
- [2] Yang Liu and Mirella Lapata, "Text summarization with pretrained encoders," in *EMNLP*, Hong Kong, China, Nov. 2019, pp. 3730–3740.
- [3] Jindřich Libovický and Jindřich Helcl, "Attention strategies for multisource sequence-to-sequence learning," in ACL, Vancouver, Canada, July 2017, pp. 196–202.
- [4] Kuang-Huei Lee, Xi Chen, Gang Hua, Houdong Hu, and Xiaodong He, "Stacked cross attention for image-text matching," in *Proceedings of the European Conference on Computer Vision (ECCV)*, 2018, pp. 201–216.
- [5] Haoran Li, Peng Yuan, Song Xu, Youzheng Wu, Xiaodong He, and Bowen Zhou, "Aspect-aware multimodal summarization for chinese e-commerce products," in *Proceedings of the AAAI Conference on Artificial Intelligence*, 2020, vol. 34, pp. 8188–8195.
- [6] Li Dong, Nan Yang, and Wenhui Wang, "Unified language model pretraining for natural language understanding and generation," 2019.
- [7] Mike Lewis, Yinhan Liu, Naman Goyal, and Marjan Ghazvininejad, "BART: Denoising sequence-to-sequence pre-training for natural language generation, translation, and comprehension," in ACL, Online, July 2020, pp. 7871–7880.
- [8] Weizhen Qi, Yu Yan, Yeyun Gong, and Dayiheng Liu, "Prophetnet: Predicting future n-gram for sequence-to-sequence pre-training," in *EMNLP: Findings*, 2020, pp. 2401–2410.
- [9] Hao Tan and Mohit Bansal, "Lxmert: Learning cross-modality encoder representations from transformers," in *Proceedings of the 2019 Conference on Empirical Methods in Natural Language Processing*, 2019.
- [10] Junnan Zhu, Yu Zhou, Jiajun Zhang, Haoran Li, Chengqing Zong, and Changliang Li, "Multimodal summarization with guidance of multimodal reference," in *Proceedings of the AAAI Conference on Artificial Intelligence*, 2020, vol. 34, pp. 9749–9756.
- [11] Chenxi Zhang, Zijian Zhang, Jiangfeng Li, Qin Liu, and Hongming Zhu, "Ctnr: Compress-then-reconstruct approach for multimodal abstractive summarization," in *IJCNN*, 2021, pp. 1–8.
- [12] Haoran Li, Junnan Zhu, and Jiajun Zhang, "Multimodal sentence summarization via multimodal selective encoding," in *COLING*, Barcelona, Spain (Online), Dec. 2020, pp. 5655–5667.
- [13] Junnan Zhu, Lu Xiang, Yu Zhou, Jiajun Zhang, and Chengqing Zong, "Graph-based multimodal ranking models for multimodal summarization," *Transactions on Asian and Low-Resource Language Information Processing*, vol. 20, no. 4, pp. 1–21, 2021.
- [14] Xiujun Li, Xi Yin, Chunyuan Li, Pengchuan Zhang, Xiaowei Hu, Lei Zhang, Lijuan Wang, Houdong Hu, Li Dong, Furu Wei, et al., "Oscar: Object-semantics aligned pre-training for vision-language tasks," in *European Conference on Computer Vision*. Springer, 2020, pp. 121–137.
- [15] Ramon Sanabria, Ozan Caglayan, Shruti Palaskar, Desmond Elliott, and Loïc Barrault, "How2: a large-scale dataset for multimodal language understanding," in *ViGIL*. NeurIPS, 2018.
- [16] Junnan Zhu, Haoran Li, Tianshang Liu, Yu Zhou, and Jiajun Zhang, "MSMO: Multimodal summarization with multimodal output," in *EMNLP*, Brussels, Belgium, Oct.-Nov. 2018, pp. 4154–4164.
- [17] Melissa Sanabria, Frédéric Precioso, and Thomas Menguy, "A deep architecture for multimodal summarization of soccer games," in Proceedings Proceedings of the 2nd International Workshop on Multimedia Content Analysis in Sports, 2019, pp. 16–24.
- [18] Haoran Li, Junnan Zhu, Cong Ma, Jiajun Zhang, and Chengqing Zong, "Read, watch, listen, and summarize: Multi-modal summarization for asynchronous text, image, audio and video," *IEEE Transactions on Knowledge and Data Engineering*, vol. 31, no. 5, pp. 996–1009, 2018.
- [19] Sidharth Mudgal, Han Li, Theodoros Rekatsinas, AnHai Doan, Youngchoon Park, Ganesh Krishnan, Rohit Deep, Esteban Arcaute, and Vijay Raghavendra, "Deep learning for entity matching: A design space exploration," New York, NY, USA, 2018, SIGMOD '18, p. 1934, Association for Computing Machinery.
- [20] Lun Huang, Wenmin Wang, Jie Chen, and Xiao-Yong Wei, "Attention on attention for image captioning," in *Proceedings of the IEEE/CVF International Conference on Computer Vision*, 2019, pp. 4634–4643.
- [21] Fartash Faghri, David J Fleet, Jamie Ryan Kiros, and Sanja Fidler, "Vse++: Improving visual-semantic embeddings with hard negatives," 2018.

- [22] Jinbae Im, Moonki Kim, Hoyeop Lee, Hyunsouk Cho, and Sehee Chung, "Self-supervised multimodal opinion summarization," *Proceedings of* the 59th Annual Meeting of the Association for Computational Linguistics and the 11th International Joint Conference on Natural Language Processing (Volume 1: Long Papers), 2021.
- [23] Aaron van den Oord, Yazhe Li, and Oriol Vinyals, "Representation learning with contrastive predictive coding," arXiv preprint arXiv:1807.03748, 2018.
- [24] Ashish Vaswani, Noam Shazeer, Łukasz Parmar, Niki, and Illia Polosukhin, "Attention is all you need," in *NeurIPS*, 2017, pp. 5998–6008.
- [25] Haiping Wu, Bin Xiao, Noel Codella, Mengchen Liu, Xiyang Dai, Lu Yuan, and Lei Zhang, "Cvt: Introducing convolutions to vision transformers," in *Proceedings of the IEEE/CVF International Conference on Computer Vision*, 2021, pp. 22–31.
- [26] Stéphane d' Ascoli, Hugo Touvron, Matthew L Leavitt, Ari S Morcos, Giulio Biroli, and Levent Sagun, "Convit: Improving vision transformers with soft convolutional inductive biases," in *International Conference* on Machine Learning. PMLR, 2021, pp. 2286–2296.
- [27] Alexey Dosovitskiy, Lucas Beyer, Alexander Kolesnikov, and Dirk Weissenborn, "An image is worth 16x16 words: Transformers for image recognition at scale," in *ICLR*, 2021.
- [28] Dzmitry Bahdanau, Kyung Hyun Cho, and Yoshua Bengio, "Neural machine translation by jointly learning to align and translate," Jan. 2015, 3rd International Conference on Learning Representations, ICLR 2015; Conference date: 07-05-2015 Through 09-05-2015.
- [29] Jan Chorowski, Dzmitry Bahdanau, Dmitriy Serdyuk, Kyunghyun Cho, and Yoshua Bengio, "Attention-based models for speech recognition," in *Proceedings of the 28th International Conference on Neural Information Processing Systems - Volume 1*, Cambridge, MA, USA, 2015, NIPS'15, p. 577585, MIT Press.
- [30] Changliang Li, Liang Li, and Ji Qi, "A self-attentive model with gate mechanism for spoken language understanding," in *Proceedings of the* 2018 Conference on Empirical Methods in Natural Language Processing, Brussels, Belgium, Oct.-Nov. 2018, pp. 3824–3833, Association for Computational Linguistics.
- [31] Chin-Yew Lin, "ROUGE: A package for automatic evaluation of summaries," in *Text Summarization Branches Out*, Barcelona, Spain, July 2004, pp. 74–81.
- [32] Tatsunori B. Hashimoto, David Alvarez-Melis, and Tommi S. Jaakkola, "Word embeddings as metric recovery in semantic spaces," *Transactions* of the Association for Computational Linguistics, vol. 4, pp. 273–286, 2016.
- [33] Nils Reimers and Iryna Gurevych, "Sentence-bert: Sentence embeddings using siamese bert-networks," *EMNLP-IJCNLP*, 2019.
- [34] Alexander M. Rush, Sumit Chopra, and Jason Weston, "A neural attention model for abstractive sentence summarization," in *EMNLP*, Lisbon, Portugal, Sept. 2015, pp. 379–389.
- [35] Abigail See, Peter J. Liu, and Christopher D. Manning, "Get to the point: Summarization with pointer-generator networks," in ACL, Regina Barzilay and Min-Yen Kan, Eds., 2017, pp. 1073–1083.
- [36] Iacer Calixto, Qun Liu, and Nick Campbell, "Doubly-attentive decoder for multi-modal neural machine translation," in ACL, Vancouver, Canada, July 2017, pp. 1913–1924.
- [37] Zhengkun Zhang, Jun Wang, Zhe Sun, and Zhenglu Yang, "LAMS: A location-aware approach for multimodal summarization (student abstract)," in *Thirty-Fifth AAAI Conference on Artificial Intelligence*, 2021, Virtual Event, February 2-9, 2021, 2021, pp. 15949–15950.
- [38] Tianyu Gao, Xingcheng Yao, and Danqi Chen, "SimCSE: Simple contrastive learning of sentence embeddings," in *Empirical Methods* in Natural Language Processing (EMNLP), 2021.