## **Enhancing Knowledge Tracing via Adversarial Training**

Xiaopeng Guo xiaopeng.guo@stu.pku.edu.cn Wangxuan Institute of Computer Technology, Peking University Beijing, China

Mingyu Shang mingyu.shang@pku.edu.cn Wangxuan Institute of Computer Technology, Peking University Beijing, China Zhijie Huang zhijiehuang@pku.edu.cn Wangxuan Institute of Computer Technology, Peking University Beijing, China

Maojing Shu shumaojing@pku.edu.cn Wangxuan Institute of Computer Technology, Peking University Beijing, China Jie Gao gaojie2018@pku.edu.cn Wangxuan Institute of Computer Technology, Peking University Beijing, China

Jun Sun\* sunjun@pku.edu.cn Wangxuan Institute of Computer Technology, Peking University Beijing, China

## ABSTRACT

We study the problem of knowledge tracing (KT) where the goal is to trace the students' knowledge mastery over time so as to make predictions on their future performance. Owing to the good representation capacity of deep neural networks (DNNs), recent advances on KT have increasingly concentrated on exploring DNNs to improve the performance of KT. However, we empirically reveal that the DNNs based KT models may run the risk of overfitting, especially on small datasets, leading to limited generalization. In this paper, by leveraging the current advances in adversarial training (AT), we propose an efficient AT based KT method (ATKT) to enhance KT model's generalization and thus push the limit of KT. Specifically, we first construct adversarial perturbations and add them on the original interaction embeddings as adversarial examples. The original and adversarial examples are further used to jointly train the KT model, forcing it is not only to be robust to the adversarial examples, but also to enhance the generalization over the original ones. To better implement AT, we then present an efficient attentive-LSTM model as KT backbone, where the key is a proposed knowledge hidden state attention module that adaptively aggregates information from previous knowledge hidden states while simultaneously highlighting the importance of current knowledge hidden state to make a more accurate prediction. Extensive experiments on four public benchmark datasets demonstrate that our ATKT achieves new state-of-the-art performance. Code is available at: https://github.com/xiaopengguo/ATKT.

## **CCS CONCEPTS**

• Applied computing → Computer-assisted instruction; Learning management systems.

MM '21, October 20-24, 2021, Virtual Event, China

## **KEYWORDS**

knowledge tracing; adversarial training; knowledge hidden state attention

#### **ACM Reference Format:**

Xiaopeng Guo, Zhijie Huang, Jie Gao, Mingyu Shang, Maojing Shu, and Jun Sun. 2021. Enhancing Knowledge Tracing via Adversarial Training. In Proceedings of the 29th ACM International Conference on Multimedia (MM '21), October 20–24, 2021, Virtual Event, China. ACM, New York, NY, USA, 9 pages. https://doi.org/10.1145/3474085.3475554

## **1 INTRODUCTION**

Thanks to the rapid progress of digital multimedia technologies, online learning platforms such as massive open online courses (MOOCs)<sup>1</sup> and Coursera<sup>2</sup> have received increasingly attention from the public [1, 35]. A huge amount of datasets about the learning process of students have been collected through these platforms to facilitate the advance of intelligent education field. Among the topics in this field, knowledge tracing (KT) is considered as an essential task with the goal of using students' historical learning data to model their knowledge mastery over time so as to make predictions on their future performance [34, 42]. Take Fig. 1 as an example. A certain student s has sequentially answered four exercises  $(e_1-e_4)$ where  $e_1$ ,  $e_2$ , and  $e_4$  are correct while  $e_3$  is wrong, indicating that s may have a good mastery of the knowledge skill (KS) "Square Root", "Absolute Value" and "Algebraic Simplification" but is not familiar with the "Linear Equations" KS. With the current mastery of each KS, how will the student behave in the following fifth exercise e5 with the KS of "Algebraic Solving"? KT is such an effective technique to address this question. Once the knowledge mastery is acquired through KT, students can find out their weakness in specific KS in time and then carry out targeted exercising [18]; also, it helps online learning platforms to customize better personalized exercise recommendation service for different customers [18, 37].

Over the few decades, many inspiring attempts have been made to push the improvement of KT, among which the early ones mainly along the research line of probabilistic modelling manner [40]. Representative examples include [3, 5, 10, 12, 26, 41]. While these approaches achieve encouraging progress, they always rely on simplified assumptions such as no forgetting during the learning process

<sup>\*</sup>Corresponding Author

Permission to make digital or hard copies of all or part of this work for personal or classroom use is granted without fee provided that copies are not made or distributed for profit or commercial advantage and that copies bear this notice and the full citation on the first page. Copyrights for components of this work owned by others than the author(s) must be honored. Abstracting with credit is permitted. To copy otherwise, or republish, to post on servers or to redistribute to lists, requires prior specific permission and/or a fee. Request permissions from permissions@acm.org.

<sup>© 2021</sup> Copyright held by the owner/author(s). Publication rights licensed to ACM. ACM ISBN 978-1-4503-8651-7/21/10...\$15.00 https://doi.org/10.1145/3474085.3475554

<sup>&</sup>lt;sup>1</sup>https://www.mooc.org

<sup>&</sup>lt;sup>2</sup>https://www.coursera.org

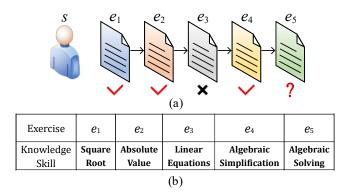


Figure 1: An illustration of exercising process. (a): the exercising process of a certain student. (b): the corresponding KS of each exercise.

[5], limiting their applications in real scenarios. Moreover, these methods are always hand-crafted engineerings; however, incorporating all potential factors into the KT model is essentially a non-trival task. Owing to the good representation capacity of deep neural networks (DNNs) [15], some beneficial explorations have been made on KT in recent years [8, 16, 19, 22, 23, 27, 34, 40, 42]. Roughly speaking, those methods mainly leverage the recurrent neural network (RNN) [11] or the attention mechanism [33] or a combination of both to model KT.

Despite impressive performance have been achieved by these DNNs based methods above, they still may run the risk of overfitting, especially on small-scale datasets. Experimentally, we train a DNNs based KT model [27] on a small dataset Statics2011<sup>3</sup> and show the training and validation loss curves in Fig. 2. It can be intuitively observed that with the continuous reduction of the training loss, the validation loss would instead increase after 20 epochs, indicating that the KT model might be overfitted on training data set; thus, the generalization of the KT model on the validation set might be somewhat limited. To push the limit of KT, the generalization of the KT model should be further enhanced. We argue that this can be achieved by leveraging the current advances in adversarial training (AT). In fact, as stated in [2, 9, 31], many DNNs are often vulnerable to adversarial examples (AEs), which are generated by adding maliciously designed perturbations on original clean inputs, degrading the performance of DNNs severely. Fortunately, AT provides an efficient way to not only improve the robustness of the DNNs against perturbations but also enhance its generalization over original inputs by training DNNs to correctly classify both of the original inputs and AEs [20, 31]. So far, AT has been successfully applied to various fields, ranging from image [9, 32] to text [17, 20]. Our work also draws inspiration from AT.

In this paper, we contribute from a more general view and explore to leverage the advanced AT to enhance the generalization of KT model for better performance. To this end, we should first determine the input representation of KT. Different from image data that can be represented as continuous pixel values, the raw data in KT is discrete student interactions in the form of (knowledge skill 
 Use bes cove
 0.460

 0.455
 0.455

 0.460
 0.455

 0.460
 0.455

 0.460
 0.455

 0.460
 0.455

 0.460
 0.455

 0.455
 0.456

0.50

ss 0.45

0.40

0.35

15 epoch (a)

Figure 2: Training and validation loss curves on the small Statics2011 dataset by training a DNNs based KT method [27]. (a): the training loss curve and (b): the validation loss curve.

(KS), response) tuples. Both KS and response are similar to words in the text data. In [20], the authors use embeddings to represent words, and add perturbations on them to generate AEs to fulfill AT. Motivated by this work, we also employ the embedding to represent student interactions in KT. Specifically, we construct two types of embeddings, i.e., KS embedding and response embedding to represent the KS and response, respectively. These two embeddings are further concatenated to obtain a full representation of the student interaction as the input representation of KT.

We then customize an efficient attentive-LSTM model as KT backbone to better implement AT, where the key technical innovation is the proposed knowledge hidden state (KHS) attention module, which aims to adaptively aggregate information from previous KHSs while simultaneously highlighting the importance of current KHS to make the final prediction. Our design spirit is similar to [18], which also combines historical information with an attention mechanism to make the future prediction. However, there are two-fold distinct differences between our KHS attention module and the one in [18]. First, instead of using Cosine Similarities to measure the importance of all the historical interactions for the future interaction, we only employ a softmax function to implicitly calculate the attention score of historical interactions. Second, different from directly summing the historical state information in [18], we not only aggregate information from previous KHSs but also emphasize current KHS. We then concatenate the aggregated KHSs with the current KHS as a composite representation to make a more accurate prediction. With the proposed attentive-LSTM backbone, we add perturbations on the concatenated interaction embeddings to produce AEs as adversaries, and further combine the original inputs to train the model, resulting in distinct enhancement of the generalization of the KT model. We conduct extensive experiments on four public benchmark datasets to evaluate our AT based KT (ATKT) method. Results show that our ATKT achieves new state-of-the-art performance, demonstrating the effectiveness of AT in KT modelling.

To sum up, the main contributations of this work are two-fold:

 We highlight the overfitting risks faced by current DNNs based KT models and empirically reveal their relatively limited generalization, especially on small datasets.

<sup>&</sup>lt;sup>3</sup>https://pslcdatashop.web.cmu.edu/DatasetInfo?datasetId=507

• We propose ATKT to enhance the generalization of KT model by jointly training the original clean inputs and the corresponding perturbed AEs. To better implement AT, we introduce an efficient attentive-LSTM model as the KT backbone. The key of the proposed KT backbone is a KHS attention module, which can adaptively aggregate all information from previous KHSs while highlighting the importance of current KHS to achieve a more accurate prediction.

## 2 RELATED WORK

#### 2.1 Knowledge Tracing (KT)

Previous KT algorithms can be broadly divided into two categories: traditional machine learning methods and DNNs ones. In the first category, Bayesian knowledge tracing (BKT) [5] is one of the most representative methods. It assumes the student's knowledge state as a set of binary variables, and then employs a Hidden Markov Model to update the knowledge state based on the student performance on exercises. Several attempts are further made to extend BKT by incorporating other factors, such as slip and guess estimation [6], exercise difficulty [24] and student personalization [41], et al. With the huge breakthrough of DNNs in image classification [14], the powerful representation capability of DNNs has shifted researchers' attention from the conventional machine learning view to that of DNNs to model KT. Piech et al. [27] first introduce DNNs into KT and present a deep KT (DKT) method to employ a RNN to model the student's latent knowledge state through sequentially updated hidden variables, achieving better performance compared with traditional methods. Since then, several approaches have been made to further extend DKT. To name a few, Yeung et al. [40] point out the problems of input reconstruction failure and prediction inconsistency in DKT, and solve them by prediction-consistent regularization technique. Minn et al. [19] bring the information of students' learning ability into DKT. Nagatani et al. [21] take forgetting behavior into account to augment DKT. Zhang et al. [43] incorporate more rich features, such as students response time, attempt number and first action to jointly model KT. More recently, attention mechanism [33] has become popular in KT modelling with the aim of capturing long-term dependencies between interactions [8, 22, 23, 42]. Unlike these efforts that always incorporate multiple learning factors to improve KT, we focus primarily on enhancing the generalization of the KT model itself, and leverage the advanced AT to achieve this goal.

#### 2.2 Adversarial Training (AT)

AT is an efficient regularization technique, which is originally applied to image classification with continuous input data [9]. Later, realizing that the common one-hot representation of text does not admit perturbations, Miyato et al. [20] instead define the adversarial perturbations on continuous word embeddings to successfully extend AT to text classification. Dong et al. [7] further propose a self-learning based method to employ AT to cross-lingual text classification. In addition, some methods have also been proposed to explore the use of AT to model other tasks. For instance, Wu et al. [36] employ AT in relation extraction within the multi-instance multi-label learning framework. Yang et al. [38] study the effects of AT to machine reading comprehension in a multi-perspective analysis manner. Yasunaga et al. [39] use AT to present and then analyze a neural part-of-speech tagging model. Sato et al. [30] discuss the practical usage and benefit of AT in neural machine translation modelling. Though AT reveals promising results on these tasks above, its specific impact on KT has not been thoroughly investigated, which will be the main focus of this paper.

## 3 APPROACH

We detail our ATKT in this section. We first give a formal definition of KT and then present our attentive-LSTM based KT framework. Finally, we introduce how to implement AT to this framework to improve its generalization so as to push the limit of KT.

## 3.1 **Problem Formulation**

Let denote a certain student's historical interactions up to time t-1 on a specific learning course as  $X = \{(s_i, a_i) \mid i = 1, ..., t-1\}$ , where  $s_i \in S$  is the KS index of an exercise that the student attempts at time *i*, and *S* denotes the set of KSs with the total number |S|.  $a_i \in \{0, 1\}$  represents the correctness of the response, where  $a_i = 1$  indicates a right response while  $a_i = 0$  is a wrong one. With this definition, KT can be formulated as a binary sequence prediction problem: given X and the next exercise with KS index  $s_t$ , the goal of KT is to predict the probability of the student answering the exercise correctly, i.e.,  $P(a_t = 1 \mid X, s_t)$ .

#### 3.2 KT framework

As shown in Fig. 3, our entire KT framework consists of three components, including *Interaction Projection*, *Attentive-LSTM* and *Response Prediction*.

3.2.1 Interaction Projection. We use embeddings to project the original KS and response indexes onto the embedding space. Let denote the KS and response embedding matrices as  $E_s \in \mathbb{R}^{|S| \times d_s}$  and  $E_a \in \mathbb{R}^{2 \times d_a}$  respectively, where  $d_s$  and  $d_a$  represent the corresponding embedding dimension. Each row in  $E_s$  stands for a specific KS while the two rows in  $E_a$  represent incorrect and correct answers respectively. Given a certain student interaction with the KS  $s_j$  and response  $a_j$ , we can obtain their corresponding embeddings  $e_j^s \in \mathbb{R}^{1 \times d_s}$  and  $e_j^a \in \mathbb{R}^{1 \times d_a}$  through looking up  $E_s$  and  $E_a$ . To acquire a full representation of student's interaction, a natural strategy is to concatenate  $e_j^s$  and  $e_q^a$  straightforwardly. However, to emphasize the difference between correct and incorrect response, we here adopt an response aware scheme to produce  $e_j$  as

$$\boldsymbol{e}_{j} = \begin{cases} \boldsymbol{e}_{j}^{s} \oplus \boldsymbol{e}_{j}^{a} & \text{if} \quad a_{j} = 1, \\ \boldsymbol{e}_{j}^{a} \oplus \boldsymbol{e}_{j}^{s} & \text{if} \quad a_{j} = 0, \end{cases}$$
(1)

where  $\oplus$  stands for the concatenation operation and  $e_j \in \mathbb{R}^{1 \times (d_s + d_a)}$  is the full representation of student's interaction.

3.2.2 **Attentive-LSTM**. The proposed attentive-LSTM model is used as the KT backbone in this work, which consists of *KHS Modelling* and *KHS Attention* modules.

*KHS Modelling*: With the full representation  $\{e_1, e_2, e_3, \ldots, e_t\}$  of student's interaction defined in section 3.2.1 above, we intend to capture the KHS  $h_t \in \mathbb{R}^{d_h \times 1}$  at each time step t, where  $d_h$  is

MM '21, October 20-24, 2021, Virtual Event, China

Trovato and Tobin, et al.

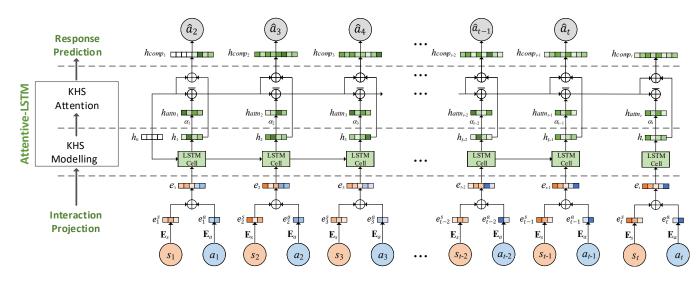


Figure 3: An overview of our entire KT framework, which consists of three components: Interaction Projection, Attentive-LSTM and Response Prediction. Interaction Projection is responsible for projecting the student interaction  $(s_{t-1}, a_{t-1})$  onto the interaction embedding  $e_{t-1}$ ; Attentive-LSTM is presented as the KT backbone, where a KHS modelling module is first constructed to obtain an initial KHS  $h_{t-1}$  and then a KHS attention module is carefully designed to adaptively aggregate information from previous KHSs while simultaneously highlighting the importance of current KHS to produce the composite representation  $h_{comp_j}$  for a more accurate prediction. Finally,  $h_{comp_{t-1}}$  is fed into Response Prediction to make the final prediction  $\hat{a}_t$ .  $\oplus$  and  $\bar{\oplus}$ denote the concatenation and addition operation, respectively.

the dimension of  $h_t$ . Following many previous KT methods [19, 21, 27, 40, 43], we also adopt the currently popular RNN sequence modelling method to achieve this goal. Specifically, we employ a long short-term memory (LSTM) model [11] to recurrently update  $h_t$  by receiving the current  $e_t$  and the previous  $h_{t-1}$  as input, i.e.,

$$\boldsymbol{h}_t \leftarrow LSTM(\boldsymbol{e}_t, \boldsymbol{h}_{t-1}).$$
 (2)

Note that at the first time step t = 1,  $h_{t-1}$  is equal to  $h_0$ . We initialize it to a zero vector as the initial KHS.

*KHS Attention*: Using the updated  $h_{t-1}$ , one can directly predict the probability that the student correctly answering the next exercise with the KS  $s_t$ . However, the student's interactions at each time step may have different effects on the update of  $h_{t-1}$ . For instance, the KS "Absolute Value" in Fig. 1 may have a larger influence since it's the foundation for mastering other more complex KSs, such as "Algebraic Solving". Based on this observation, we employ an attention mechanism to  $\{h_1, h_2, \ldots, h_t\}$  to adaptively obtain the importance coefficient of each interaction. Formally,

$$\boldsymbol{u}_i = \tanh\left(\boldsymbol{W}_{\boldsymbol{w}}\boldsymbol{h}_i + \boldsymbol{b}_{\boldsymbol{w}}\right),\tag{3}$$

$$\alpha_t = \frac{\exp\left(\boldsymbol{u}_i^\top \boldsymbol{u}_w\right)}{\sum_t \exp\left(\boldsymbol{u}_i^\top \boldsymbol{u}_w\right)}.$$
(4)

More specifically,  $h_i$  is first fed into a single multi-layer perceptron (MLP) with the learnable weight  $W_w \in \mathbb{R}^{d_w \times d_h}$  and bias  $b_w \in \mathbb{R}^{d_w \times 1}$ , followed by a tanh activation function to produce the hidden representation  $u_i \in \mathbb{R}^{d_w \times 1}$ ; then, by measuring the similarity between  $u_i$  and  $u_w \in \mathbb{R}^{d_w \times 1}$  through the dot product operation, followed by a softmax function, the importance coefficient  $\alpha_t$  can be generated. Since the previous KHS sequences  $\{h_1, h_2, \ldots, h_{t-2}\}$ 

would affect the current  $h_{t-1}$  for predictions differently, we define their total influence as weighted sum aggregation of all the  $\{h_1, h_2, \ldots, h_{t-2}\}$ , namely,

$$\hat{h}_{t-2} = \sum_{j=1}^{t-2} h_{attn_j},$$
(5)

$$attn_j = \alpha_j \boldsymbol{h}_j. \tag{6}$$

Moreover, we should also highlight the importance of  $h_{t-1}$  since it implicitly represents the student's current knowledge mastery and is closely related to the prediction of correctness in the next exercise. Therefore, we concatenate  $\hat{h}_{t-2}$  and  $h_{t-1}$  as a composite represention  $h_{comp_{t-1}}$  to make the final prediction,

h<sub>c</sub>

$$\boldsymbol{h}_{comp_{t-1}} = \boldsymbol{h}_{t-2} \oplus \boldsymbol{h}_{t-1}. \tag{7}$$

3.2.3 **Response Prediction**. This component is to predict the student's response to the next exercise with the KS  $s_t$  by using the composite represention  $h_{comp_{t-1}}$ .  $h_{comp_{t-1}}$  goes through a MLP followed by a Sgimoid function to produce the predicted probability  $\hat{a}_t \in [0, 1]$ . Binary cross entropy is used to compute the loss between  $\hat{a}_t$  and the response  $a_t$ , i.e.,

$$l(\hat{a}_t, a_t) = -(a_t \log \hat{a}_t + (1 - a_t) \log (1 - \hat{a}_t)).$$
(8)

#### 3.3 ATKT

We use an attentive-LSTM based framework  $\mathcal{F}(; \Theta)$  ( $\Theta$  is parameter set) introduced above to model KT. Specifically, given a certain student's interaction sequence  $X = \{(s_i, a_i) \mid i = 1, ..., t\}$ , we can obtain the interaction embedding set  $\mathcal{E} = \{e_i \mid i = 1, ..., t\}$  using the *Interaction Projection* component. Then, we use  $\mathcal{E}$  and  $\mathcal{A} =$   $\{a_i \mid i = 2, ..., t\}$  to update  $\Theta$  by minimizing the following loss

$$\Theta \leftarrow \mathcal{L}(\mathcal{E}, \mathcal{A}, \Theta), \tag{9}$$

$$\mathcal{L}(\mathcal{E},\mathcal{A},\Theta) = \frac{1}{|\mathcal{E}| - 1} \sum_{t} l\left(\mathcal{F}\left(\mathbf{e}_{t-1};\Theta\right), a_{t}\right).$$
(10)

The well-trained model  $\mathcal{F}(; \hat{\Theta})$  could be produced by training  $\mathcal{F}(; \Theta)$  on the whole training dataset. Though  $\mathcal{F}(; \hat{\Theta})$  could gain satisfactory performance, we believe that its generalization is still limited and can be further enhanced by resorting to the advanced AT. As an efficient regularization technique, AT not only improves the robustness of the model against perturbations but also enhances its generalization over clean inputs. To implement AT successfully, we should first construct AEs. Following [38], we add perturbations on the interaction embedding to achieve this goal. Let  $\mathbf{r}'_i \in \mathbb{R}^{1 \times (d_s + d_a)}$  be an adversarial perturbation for the *i*-th interaction embedding  $\mathbf{e}_i$  in  $\mathcal{E}$ , then the perturbed interaction embedding  $\mathbf{e}'_i$  is an AE and can be given by

$$\boldsymbol{e}_i' = \boldsymbol{e}_i + \boldsymbol{r}_i'. \tag{11}$$

To obtain such AE set  $\mathcal{E}' = \{e'_i \mid i = 1, ..., t\}$ , it is necessary to add perturbations in the direction where the current loss value increases the most, so as to make the largest change on the model prediction [4]. That's to say,

$$r' = \underset{r, \|r\| \le \epsilon}{\operatorname{argmax}} \{ \mathcal{L}(\mathcal{E}', \mathcal{A}, \Theta') \},$$
(12)

where  $\epsilon$  is a hyperparameter to control the norm of perturbations and r' stands for the concatenated vector of  $r'_i$  for all i.  $\Theta'$  represents the current model parameters, enabling backpropagation [29] not be used at the stage of AE generation.

Generally, it is infeasible to obtain a closed form for r' since exact maximization with respect to r is intractable for DNNs. Fortunately, Goodfellow et al. [4] introduce an efficient and fast gradient approximation method by linearizing  $\mathcal{L}(\mathcal{E}, \mathcal{A}, \Theta')$  around  $\mathcal{E}$  to provide a non-iterative solution for computing r' with  $L_2$  norm constraint:

$$\boldsymbol{r}' = \boldsymbol{\epsilon} \frac{\boldsymbol{g}}{\|\boldsymbol{g}\|_2}, \text{ where } \boldsymbol{g} = \nabla_{\mathcal{E}} \mathcal{L}(\mathcal{E}, \mathcal{A}, \boldsymbol{\Theta}). \tag{13}$$

With the approximated adversarial perturbation  $\mathbf{r}'$ , AE set  $\mathcal{E}' = \{\mathbf{e}'_i \mid i = 1, ..., t\}$  could be constructed. We jointly use both the original example set  $\mathcal{E}$  and AE set  $\mathcal{E}'$  to update  $\Theta$  by minimizing the total loss as:

$$\Theta \leftarrow \mathcal{L}(\mathcal{E}, \mathcal{A}, \Theta) + \beta \mathcal{L}(\mathcal{E}', \mathcal{A}, \Theta), \tag{14}$$

$$\mathcal{L}\left(\mathcal{E}',\mathcal{A},\Theta\right) = \frac{1}{|\mathcal{E}'| - 1} \sum_{t} l\left(\mathcal{F}\left(\mathbf{e}'_{t-1};\Theta\right), a_t\right), \quad (15)$$

where  $\beta$  is a hyperparameter that controls the relative importance of the normal training and AT. For better illustration, we summarize the entire training scheme of ATKT in **Algorithm 1**.

Table 1: Statistics of the four benchmark datasets.

Dataset	Students	KSs	Responses
Statics2011	333	1,223	189,297
ASSISTments2009	4,151	110	325,637
ASSISTments2015	19,840	100	683,801
ASSISTments2017	1,709	102	942,816

**Require:** Student interaction dataset X.

#### **Ensure**:

Trained model  $\mathcal{F}(; \Theta)$  with parameters  $\Theta$ ;

1: Initialize  $\Theta$ ;

- 2: while early stopping not reaches do
- 3: Construct normal example set  $\mathcal{E}$  using *Interaction Projection* introduced in section 3.2.1;
- 4: Calucate  $\mathcal{L}(\mathcal{E}, \mathcal{A}, \Theta)$  using equation (10);
- 5: Construct AE set  $\mathcal{E}'$  using equation (11)-(13);
- 6: Calucate  $\mathcal{L}(\mathcal{E}', \mathcal{A}, \Theta)$  using equation (15);
- $7: \quad \Theta \leftarrow \{ \mathcal{L}(\mathcal{E}, \mathcal{A}, \Theta) + \beta \mathcal{L}(\mathcal{E}', \mathcal{A}, \Theta) \};$

8: end while

9: return  $\Theta$ 

#### **4 EXPERIMENT**

#### 4.1 Experimental Setting

*4.1.1 Benchmark Datasets.* We use four widely-used benchmark datasets to evaluate the prediction performance of student's future responses. These datasets are introduced below.

• **Statics2011**<sup>4</sup>: This dataset is provided by a college-level engineering statics course containing 189,927 responses with 1223 KSs from 333 students. It has the most KSs out of the four datasets.

• ASSISTments2009<sup>5</sup>: This dataset is gathered from the ASSISTments online tutoring platform, which contains 525,637 responses with 110 KSs from 4151 students.

• ASSISTments2015<sup>5</sup>: This dataset comes from the same platform as ASSISTments2009, but has a larger number of students and responses. Specifically, it includes 683, 801 responses with 100 KSs from 19,840 students.

• ASSISTments2017<sup>5</sup>: This dataset is also from the same platform as ASSISTments2009. It has 942,816 responses with 102 KSs from 1709 students. Among the four datasets, this dataset contains the largest number of responses.

The detailed statistics of these datasets are listed in Table 1. We use the preprocessed version<sup>6</sup> of these four datasets provided by [4] to make a fair comparison.

4.1.2 Baseline Methods and Evaluation Metric. To demonstrate the superiority of our ATKT, we compare our proposal with the following six state-of-the-art methods.

• **BKT**+ [41]: This method is a BKT based method that takes student personalization into account.

• DKT [27]: This method is the first attempt to apply DNNs to KT, where a RNN model is employed to estimate student performance.

• **DKT**+ [40]: This method is an improved version of DKT that uses prediction-consistent regularization technique to resolve the problems of input reconstruction failure and prediction inconsistency in DKT.

• DKVMN [42]: This method is based on the memory-augmented neural networks where a static matrix is designed to store the KSs

https://sites.google.com/view/assistmentsdatamining/

<sup>6</sup>https://github.com/arghosh/AKT

<sup>&</sup>lt;sup>4</sup>https://pslcdatashop.web.cmu.edu/DatasetInfo?datasetId=507

<sup>&</sup>lt;sup>5</sup>https://sites.google.com/site/assistmentsdata/home and

Table 2: Prediction performance of student's future responses in terms of various methods. The best two results are highlighted	
in red and blue, respectively.	

Dataset	BKT+ [41]	DKT [27]	DKT+ [40]	DKVMN [42]	SAKT [22]	AKT [8]	ATKT (Our)
Statics2011	$\sim 0.75$	$0.8233 \pm 0.0039$	$0.8301 \pm 0.0039$	$0.8195 \pm 0.0041$	$0.8029 \pm 0.0032$	$0.8265 \pm 0.0049$	$0.8325 \pm 0.0043$
ASSISTments2009	$\sim 0.69$	$0.8170 \pm 0.0043$	$0.8024 \pm 0.0045$	$0.8093 \pm 0.0044$	$0.7520 \pm 0.0040$	$0.8169 \pm 0.0045$	$0.8244 \pm 0.0032$
ASSISTments2015		$0.7310 \pm 0.0018$	$0.7313 \pm 0.0018$	$0.7276 \pm 0.0017$	$0.7212 \pm 0.0020$	$0.7828 \pm 0.0019$	$0.8045 \pm 0.0097$
ASSISTments2017		$0.7263 \pm 0.0054$	$0.7124 \pm 0.0041$	$0.7073 \pm 0.0044$	$0.6569 \pm 0.0027$	$0.7282 \pm 0.0037$	$0.7297 \pm 0.0051$

and a dynamic matrix is presented to store and update the mastery levels of corresponding KSs.

• SAKT [22]: This method is a self-attention based method that assigns weights to the previous interactions for the future performance prediction.

• AKT [8]: This method is also an attention based method where the monotonic attention mechanism is proposed to capture the connections between student's current interaction and previous interactions.

Among these methods, BKT+ is the traditional machine learning based method while DKT, DKT+, DKVMN, SAKT and AKT are DNNs based methods. All of these methods form a solid baseline to measure the proposed ATKT comprehensively. Following DKT, SAKT, AKT, we use the Area Under Curve (AUC) metric to measure the prediction performance of each method. The value range of AUC is [0, 1], where an AUC value of 0.5 indicates that the model performance is equal to a random guess. The larger the value, the better the performance of the method.

4.1.3 Implementation Details. Following [8], we perform standard 5-fold cross-validation on all datasets for our method. For each fold, the partition ratio of the training set, validation set and test set is set to 3:1:1. For a fair comparison, both the partitioned dataset and the prediction performance of other methods are taken from [8]. Note that there are two variants of AKT in [8]. The first variant uses KS information to model KT while the second one employs both KS and question information to accomplish KT. Since our main focus in this work is to explore the use of AT to enhance the generalization of the KT model, we only use KS information to model KT. Hence, we only compare with the first variant of AKT for fairness.

The KS embedding dimension  $d_s$  and response embedding dimension are empirically set to 256 and 96, respectively. We use a unidirectional single-layer LSTM with 80 hidden units to establish the attentive-LSTM model. For the proposed KHS attention module,  $d_w$  is set to 80, and  $d_h$  is equal to the number of hidden units in the LSTM, i.e., 80. Similar to [8], we truncate student interaction sequences longer than 500. For training, the batch size on all datasets is set to 24. We use the Adam optimizer [13] with an initial learning rate of 0.001 and a 0.5 learning rate decay factor for 50 epochs. We perform the early stopping technique [28] to finish training in advance when the loss on the validation set is no longer decreasing for 20 epochs. The maximum number of training epochs is set to 150. We use validation sets to tune the combination of the hyperparameters  $\epsilon$  and  $\beta$  (see section 4.3.1 for more details). We implement our experiments on the popular platform PyTorch [25] using 2 NVIDIA GeForce RTX 3090 GPUs.

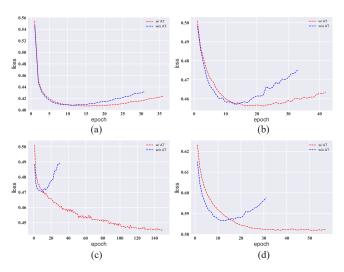


Figure 4: Validation loss curves on four benchmark datasets with and without AT implementation. (a)-(d): validation loss curve on the dataset of Statics2011, ASSISTments2009, AS-SISTments2015 and ASSISTments2017, respectively.

#### 4.2 Comparison with State-of-the-Arts

We show the prediction performance of various methods in Table 2 where the averages and standard deviations across five test folds are reported. It can be observed that the performance of all DNNs based KT methods are superior to that of BKT+, a representative traditional machine learning based method. Among the DNNs based KT methods, the performance of DKT and DKT+ is similar and SAKT illustrates the baseline. We can also see that the proposed ATKT consistently outperforms other methods on all datasets. Specifically, ATKT beats the close competitors DKT+ and DKT on the Statics2011 and ASSISTments2009 dataset, respectively. Both ATKT and AKT outperform other methods on the ASSISTments2015 dataset by a large margin while the proposed ATKT yields the best prediction performance. On the ASSISTments2017 dataset, both AKT and our method achieve the best two results but ATKT gives a better one. Those quantitative results demonstrate that our ATKT achieves a better prediction performance of student's future response.

#### 4.3 Ablation Studies

In this section, we conduct thorough ablation studies to justify the effectiveness of the key components of our ATKT, including the implementation of AT and the proposed attensive-LSTM backbone for KT.

Table 3: Average AUC scores on four validation sets with different combinations of  $\epsilon$  and  $\beta$ . Note that  $\beta = 0$  represents no use of AT implementation. The best results are highlighted in bold.

Statics2011			AUC		
Statics2011	$\beta = 0$	$\beta = 0.2$	$\beta = 0.5$	$\beta = 1$	$\beta = 2$
$\epsilon = 1$	0.8316	0.8318	0.8319	0.8323	0.8324
$\epsilon = 5$	0.8316	0.8324	0.8322	0.8322	0.8317
$\epsilon = 10$	0.8316	0.8327	0.8318	0.8309	0.8295
$\epsilon = 12$	0.8316	0.8327	0.8315	0.8303	0.8282
$\epsilon = 15$	0.8316	0.8324	0.8313	0.8291	0.8270
ASSISTments2009			AUC		
A55151 ments2009	$\beta = 0$	$\beta = 0.2$	$\beta = 0.5$	$\beta = 1$	$\beta = 2$
$\epsilon = 1$	0.8235	0.8233	0.8244	0.8243	0.8244
$\epsilon = 5$	0.8235	0.8242	0.8249	0.8246	0.8245
$\epsilon = 10$	0.8235	0.8251	0.8243	0.8244	0.8217
$\epsilon = 12$	0.8235	0.8249	0.8245	0.8238	0.8196
$\epsilon = 15$	0.8235	0.8248	0.8249	0.8227	0.8185
ASSISTments2015			AUC		
A55151111e11152015	$\beta = 0$	$\beta = 0.2$	$\beta = 0.5$	$\beta = 1$	$\beta = 2$
$\epsilon = 1$	0.7792	0.7841	0.7842	0.7879	0.7888
$\epsilon = 5$	0.7792	0.7863	0.7912	0.7966	0.7939
$\epsilon = 10$	0.7792	0.7885	0.7924	0.8004	0.7975
$\epsilon = 12$	0.7792	0.7906	0.7971	0.8001	0.7971
$\epsilon = 15$	0.7792	0.7912	0.7994	0.8053	0.7995
ASSISTments2017			AUC		
A55151111entts2017	$\beta = 0$	$\beta = 0.2$	$\beta = 0.5$	$\beta = 1$	$\beta = 2$
$\epsilon = 1$	0.7228	0.7236	0.7235	0.7241	0.7244
$\epsilon = 5$	0.7228	0.7249	0.7265	0.7270	0.7282
$\epsilon = 10$	0.7228	0.7262	0.7273	0.7293	0.7294
$\epsilon = 12$	0.7228	0.7262	0.7281	0.7297	0.7291
$\epsilon = 15$	0.7228	0.7267	0.7289	0.7297	0.7280

Table 4: Average AUC scores on four test sets obtained with and without AT implementation, respectively.

Method	AUC		
Method	w/o AT	w/ AT	
Statics2011	0.8317	0.8325	
ASSISTments2009	0.8230	0.8244	
ASSISTments2015	0.7788	0.8045	
ASSISTments2017	0.7224	0.7297	

4.3.1 Effectiveness of the AT Implementation. To implement AT, two hyperparameters should be noted. As described in section 3.3, the first one is  $\epsilon$  that controls the norm constraint of perturbations and the second one is regularization weight  $\beta$ , which makes a tradeoff between normal training and AT. A larger  $\epsilon$  indicates a stronger perturbation while a larger  $\beta$  encourages KT framework to pay more focus on the AT loss. We set  $\epsilon = \{1, 5, 10, 12, 15\}$  and  $\beta = \{0, 0.2, 0.5, 1, 2\}$  to search the "optimal" hyperparameter combination on various validation sets. We first show the validation loss curves in Fig. 4, where we can see that the use of AT can efficiently alleviate KT framework risk of overfitting, especially on

Table 5: Average AUC scores on four test sets obtained with and without the proposed KHS attention module.

Method	AUC			
Method	w/o KHS attention	w/ KHS attention		
Statics2011	0.8294	0.8317		
ASSISTments2009	0.8167	0.8230		
ASSISTments2015	0.7282	0.7788		
ASSISTments2017	0.7222	0.7224		

the large datasets such as ASSISTments2015 and ASSISTments2017. We then show the hyperparameter searched results in terms of AUC scores in Table 3 where  $\beta = 0$  means no use of AT implementation.

It can be seen that for each  $\epsilon$ , the trend of the AUC score increases first and then decreases as the value of  $\beta$  increases. This shows that the implementation of AT can efficiently improve the AUC scores; however, if the value of  $\beta$  is too large, the AUC performance may degrade or even lower than the case of without AT implementation. For the small datasets such as Statics2011 and ASSISTments2009, the best AUC score would be achieved with a smaller  $\beta$ . This may be because the proposed KT backbone always has a greater risk of overfitting on small datasets. A larger  $\beta$  would increase the influence of AT loss, the robustness of KT model may be damaged to a certain extent and its generalization on validation sets is also somewhat limited. As for the large datasets like ASSISTments2015 and ASSISTments2017, since our KT backbone has a less risk of overfitting on them, a larger  $\beta$  may enhance the generalization of the KT backbone, leading to better AUC performance. With the searched "optimal" hyperparameter combination, we also report the model's AUC performance on the test sets in Table 4, from which we can see that the AUC scores increase across various test sets by implementing AT. In a nutshell, the use of AT can enhance our KT backbone's generalization and result in better AUC performance.

4.3.2 Effectiveness of the proposed Attensive-LSTM. In our work, the KT backbone is the proposed attentive-LSTM model, where the key is a customized KHS attention module that adaptively aggregates information from previous KHSs while simultaneously highlighting the importance of current KHS to make a more accurate prediction. To verify the effectiveness of this module, we train an attentive-LSTM model and a corresponding degraded one (a sole LSTM model) without KHS attention module to accomplish KT, respectively. The quantitative results are shown in Table 5. We can observe that equipped with our KHS attention module, the attentive-LSTM model efficiently improves the average AUC scores across all the datasets, demonstrating its superiority in boosting the performance of KT.

#### 4.4 Visualization

In order to intuitively observe the KT performance of the proposed ATKT, we here visualize the predicted student's mastery of various KSs at each step during the exercising process. Due to the limited space, we only visualize a certain student's 5 KSs changing process over 35 exercises. The visualization result is exhibited in Fig. 5. Top row records the student's performance on each exercise and each color denotes a distinct KS that the exercise contains. The heatmap MM '21, October 20-24, 2021, Virtual Event, China

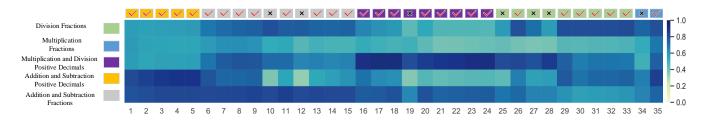
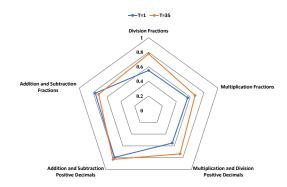


Figure 5: Visualization of the predicted student's mastery of 5 KSs over 35 steps during the exercising process using our ATKT. Top row records the student's performance on each exercise and each color denotes a distinct KS that the exercise contains. The heatmap in the middle is the student's KS mastery degree over steps where a deeper color represents a better mastery.



# Figure 6: Comparison of the final (t=35) and initial (t=1) student's mastery of each KS.

in the middle is the student's KS mastery degree over steps where a deeper color represents a better mastery. The heatmap in the middle is the student's KS mastery degree over steps where a deeper color represents a better mastery.

At the beginning, the student's KS mastery for each KS is set to 0 and will be updated through exercising. If he/she responds correctly to a specific exercise, the mastery of KSs will be improved accordingly, vice verse. For instance, when the student correctly answers the first five exercises with the same KS "Addition and Subtraction Positive Decimals", the mastery degree shown in the fourth row is increasing correspondingly. During the exercising, we can observe that the mastery degree of a certain KS would be affected by other ones. Take "Multiplication Fractions" as an example. The student does exercises with this KS only at 34 and 35 steps, but the predicted mastery degree of this KS changes gradually before 34 steps. This is mainly because there are potential connections between different KSs and thus they may influence each other's mastery updates during the exercising. After exercising, we can obtain the student's final mastery of each KS. To have a direct comparison between the final KS mastery and the initial one, we show both of them in Fig. 6, where we can see that the student masters well in terms of the KSs "Addition and Subtraction Positive Decimals", "Division Fractions", "Multiplication and Division Positive Decimals" and "Multiplication Fractions", but has a relatively low mastery for the KS "Addition and Subtraction Fractions". With the visualization results, students can know how much they have mastered certain KSs and then carry out targeted exercises.

## 5 CONCLUSION

In this paper, we explored the use of AT to model KT. First, We presented an efficient attentive-LSTM model as KT backbone to better fulfill KT. We then constructed the interaction embeddings as an input representation of KT to produce adversarial perturbations for the generation of AEs. Both the original clean inputs and AEs were jointly used to train our KT backbone, enhancing not only the robustness to the AEs but generalization for original ones. We conducted extensive experiments to evaluate our ATKT. Results revealed that ATKT is superior to currently state-of-the-art methods in terms of the AUC metric, demonstrating the effectiveness of AT in KT modelling. We also visualized the predicted student's mastery degree for each KS during the exercising process using our ATKT. We believe our observation of modelling KT in an AT manner would encourage future research.

#### ACKNOWLEDGMENTS

The authors would like to thank the anonymous reviewers for their valuable comments and helpful suggestions. This work is supported by the National Natural Science Foundation of China under Grant No.: 62071014.

#### REFERENCES

- Ashton Anderson, Daniel Huttenlocher, Jon Kleinberg, and Jure Leskovec. 2014. Engaging with massive online courses. In Proceedings of the 23rd international conference on World wide web. 687–698.
- [2] Battista Biggio, Igino Corona, Davide Maiorca, Blaine Nelson, Nedim Šrndić, Pavel Laskov, Giorgio Giacinto, and Fabio Roli. 2013. Evasion attacks against machine learning at test time. In *Joint European conference on machine learning* and knowledge discovery in databases. Springer, 387–402.
- [3] Hao Cen, Kenneth Koedinger, and Brian Junker. 2006. Learning factors analysis-a general method for cognitive model evaluation and improvement. In *International Conference on Intelligent Tutoring Systems*. Springer, 164–175.
- [4] Mauro Conti, Roberto Di Pietro, Luigi V. Mancini, and Alessandro Mei. 2009. (old) Distributed data source verification in wireless sensor networks. *Inf. Fusion* 10, 4 (2009), 342–353. https://doi.org/10.1016/j.inffus.2009.01.002
- [5] Albert T Corbett and John R Anderson. 1994. Knowledge tracing: Modeling the acquisition of procedural knowledge. User modeling and user-adapted interaction 4, 4 (1994), 253–278.
- [6] Ryan SJ d Baker, Albert T Corbett, and Vincent Aleven. 2008. More accurate student modeling through contextual estimation of slip and guess probabilities in bayesian knowledge tracing. In *International conference on intelligent tutoring* systems. Springer, 406–415.
- [7] Xin Dong, Yaxin Zhu, Yupeng Zhang, Zuohui Fu, Dongkuan Xu, Sen Yang, and Gerard De Melo. 2020. Leveraging Adversarial Training in Self-Learning for Cross-Lingual Text Classification. In Proceedings of the 43rd International ACM SIGIR Conference on Research and Development in Information Retrieval. 1541– 1544.
- [8] Aritra Ghosh, Neil Heffernan, and Andrew S Lan. 2020. Context-aware attentive knowledge tracing. In Proceedings of the 26th ACM SIGKDD International

Enhancing Knowledge Tracing via Adversarial Training

Conference on Knowledge Discovery & Data Mining. 2330-2339.

- [9] Ian Goodfellow, Jonathon Shlens, and Christian Szegedy. 2015. Explaining and Harnessing Adversarial Examples. In International Conference on Learning Representations. http://arxiv.org/abs/1412.6572
- [10] William J Hawkins, Neil T Heffernan, and Ryan SJD Baker. 2014. Learning Bayesian knowledge tracing parameters with a knowledge heuristic and empirical probabilities. In *International Conference on Intelligent Tutoring Systems*. Springer, 150–155.
- [11] Sepp Hochreiter and Jürgen Schmidhuber. 1997. Long short-term memory. Neural computation 9, 8 (1997), 1735–1780.
- [12] Tanja Käser, Severin Klingler, Alexander G Schwing, and Markus Gross. 2017. Dynamic Bayesian networks for student modeling. *IEEE Transactions on Learning Technologies* 10, 4 (2017), 450–462.
- [13] Diederik P. Kingma and Jimmy Ba. 2015. Adam: A Method for Stochastic Optimization. In 3rd International Conference on Learning Representations, ICLR 2015, San Diego, CA, USA, May 7-9, 2015, Conference Track Proceedings, Yoshua Bengio and Yann LeCun (Eds.). http://arxiv.org/abs/1412.6980
- [14] Alex Krizhevsky, Ilya Sutskever, and Geoffrey E Hinton. 2012. Imagenet classification with deep convolutional neural networks. Advances in neural information processing systems 25 (2012), 1097–1105.
- [15] Yann LeCun, Yoshua Bengio, and Geoffrey Hinton. 2015. Deep learning. nature 521, 7553 (2015), 436–444.
- [16] Jinseok Lee and Dit-Yan Yeung. 2019. Knowledge query network for knowledge tracing: How knowledge interacts with skills. In Proceedings of the 9th International Conference on Learning Analytics & Knowledge. 491–500.
- [17] Kai Liu, Xin Liu, An Yang, Jing Liu, Jinsong Su, Sujian Li, and Qiaoqiao She. 2020. A robust adversarial training approach to machine reading comprehension. In Proceedings of the AAAI Conference on Artificial Intelligence, Vol. 34. 8392–8400.
- [18] Qi Liu, Zhenya Huang, Yu Yin, Enhong Chen, Hui Xiong, Yu Su, and Guoping Hu. 2019. Ekt: Exercise-aware knowledge tracing for student performance prediction. *IEEE Transactions on Knowledge and Data Engineering* 33, 1 (2019), 100–115.
- [19] Sein Minn, Yi Yu, Michel C Desmarais, Feida Zhu, and Jill-Jenn Vie. 2018. Deep knowledge tracing and dynamic student classification for knowledge tracing. In 2018 IEEE International conference on data mining (ICDM). IEEE, 1182–1187.
- [20] Takeru Miyato, Andrew M. Dai, and Ian Goodfellow. 2017. Adversarial Training Methods for Semi-Supervised Text Classification. ICLR (2017). https://arxiv.org/ abs/1605.07725
- [21] Koki Nagatani, Qian Zhang, Masahiro Sato, Yan-Ying Chen, Francine Chen, and Tomoko Ohkuma. 2019. Augmenting knowledge tracing by considering forgetting behavior. In *The world wide web conference*. 3101–3107.
- [22] Shalini Pandey and George Karypis. 2019. A self-attentive model for knowledge tracing (EDM 2019 - Proceedings of the 12th International Conference on Educational Data Mining). International Educational Data Mining Society, 384–389.
- [23] Shalini Pandey and Jaideep Srivastava. 2020. RKT: Relation-Aware Self-Attention for Knowledge Tracing. In Proceedings of the 29th ACM International Conference on Information & Knowledge Management. 1205–1214.
- [24] Zachary A Pardos and Neil T Heffernan. 2011. KT-IDEM: Introducing item difficulty to the knowledge tracing model. In *International conference on user* modeling, adaptation, and personalization. Springer, 243–254.
- [25] Adam Paszke, Sam Gross, Francisco Massa, Adam Lerer, James Bradbury, Gregory Chanan, Trevor Killeen, Zeming Lin, Natalia Gimelshein, Luca Antiga, Alban Desmaison, Andreas Kopf, Edward Yang, Zachary DeVito, Martin Raison, Alykhan Tejani, Sasank Chilamkurthy, Benoit Steiner, Lu Fang, Junjie Bai, and Soumith Chintala. 2019. PyTorch: An Imperative Style, High-Performance Deep Learning Library. In Advances in Neural Information Processing Systems, Vol. 32. Curran Associates, Inc.
- [26] Philip I Pavlik Jr, Hao Cen, and Kenneth R Koedinger. 2009. Performance Factors Analysis–A New Alternative to Knowledge Tracing. Online Submission (2009).

- [27] Chris Piech, Jonathan Bassen, Jonathan Huang, Surya Ganguli, Mehran Sahami, Leonidas J Guibas, and Jascha Sohl-Dickstein. 2015. Deep Knowledge Tracing. In Advances in Neural Information Processing Systems, C. Cortes, N. Lawrence, D. Lee, M. Sugiyama, and R. Garnett (Eds.), Vol. 28. Curran Associates, Inc. https://proceedings.neurips.cc/paper/2015/file/bac9162b47c56fc8a4d2a519803d51b3-Paper.pdf
- [28] Lutz Prechelt. 1998. Automatic early stopping using cross validation: quantifying the criteria. *Neural Networks* 11, 4 (1998), 761–767.
- [29] David E Rumelhart, Geoffrey E Hinton, and Ronald J Williams. 1986. Learning representations by back-propagating errors. *nature* 323, 6088 (1986), 533–536.
- [30] Motoki Sato, Jun Suzuki, and Shun Kiyono. 2019. Effective adversarial regularization for neural machine translation. In Proceedings of the 57th Annual Meeting of the Association for Computational Linguistics. 204–210.
- [31] Christian Szegedy, Wojciech Zaremba, Ilya Sutskever, Joan Bruna, Dumitru Erhan, Ian Goodfellow, and Rob Fergus. 2014. Intriguing properties of neural networks. In International Conference on Learning Representations. http://arxiv.org/abs/ 1312.6199
- [32] Jinhui Tang, Xiaoyu Du, Xiangnan He, Fajie Yuan, Qi Tian, and Tat-Seng Chua. 2019. Adversarial training towards robust multimedia recommender system. *IEEE Transactions on Knowledge and Data Engineering* 32, 5 (2019), 855–867.
   [33] Ashish Vaswani, Noam Shazeer, Niki Parmar, Jakob Uszkoreit, Llion Jones,
- [33] Ashish Vaswani, Noam Shažeer, Niki Parmar, Jakob Úszkoreiť, Llion Jones, Aidan N Gomez, Lukasz Kaiser, and Illia Polosukhin. 2017. Attention is all you need. arXiv preprint arXiv:1706.03762 (2017).
- [34] Tianqi Wang, Fenglong Ma, and Jing Gao. 2019. Deep hierarchical knowledge tracing. In Proceedings of the 12th International Conference on Educational Data Mining.
- [35] Xin Wang, Wei Huang, Qi Liu, Yu Yin, Zhenya Huang, Le Wu, Jianhui Ma, and Xue Wang. 2020. Fine-Grained Similarity Measurement between Educational Videos and Exercises. In Proceedings of the 28th ACM International Conference on Multimedia. 331–339.
- [36] Yi Wu, David Bamman, and Stuart Russell. 2017. Adversarial training for relation extraction. In Proceedings of the 2017 Conference on Empirical Methods in Natural Language Processing. 1778–1783.
- [37] Zhengyang Wu, Ming Li, Yong Tang, and Qingyu Liang. 2020. Exercise recommendation based on knowledge concept prediction. *Knowledge-Based Systems* 210 (2020), 106481.
- [38] Ziqing Yang, Yiming Cui, Wanxiang Che, Ting Liu, Shijin Wang, and Guoping Hu. 2019. Improving machine reading comprehension via adversarial training. arXiv preprint arXiv:1911.03614 (2019).
- [39] Michihiro Yasunaga, Jungo Kasai, and Dragomir Radev. 2018. Robust Multilingual Part-of-Speech Tagging via Adversarial Training. In Proceedings of the 2018 Conference of the North American Chapter of the Association for Computational Linguistics: Human Language Technologies, Volume 1 (Long Papers). Association for Computational Linguistics, New Orleans, Louisiana, 976–986. https://doi.org/10.18653/v1/N18-1089
- [40] Chun-Kit Yeung and Dit-Yan Yeung. 2018. Addressing two problems in deep knowledge tracing via prediction-consistent regularization. In Proceedings of the Fifth Annual ACM Conference on Learning at Scale. 1–10.
- [41] Michael V Yudelson, Kenneth R Koedinger, and Geoffrey J Gordon. 2013. Individualized bayesian knowledge tracing models. In *International conference on artificial intelligence in education*. Springer, 171–180.
- [42] Jiani Zhang, Xingjian Shi, Irwin King, and Dit-Yan Yeung. 2017. Dynamic keyvalue memory networks for knowledge tracing. In Proceedings of the 26th international conference on World Wide Web. 765–774.
- [43] Liang Zhang, Xiaolu Xiong, Siyuan Zhao, Anthony Botelho, and Neil T Heffernan. 2017. Incorporating rich features into deep knowledge tracing. In Proceedings of the fourth (2017) ACM conference on learning@ scale. 169–172.