Redatuming physical systems using symmetric autoencoders

Pawan Bharadwaj*

Indian Institute of Science, CV Raman Rd, Bengaluru, Karnataka 560012, India.


Matthew Li and Laurent Demanet

Massachusetts Institute of Technology, 77 Massachusetts Avenue, Cambridge, MA 02139, USA.

(Dated: February 8, 2022)

This paper considers physical systems described by hidden states and indirectly observed through repeated measurements corrupted by unmodeled nuisance parameters. A network-based representation learns to disentangle the coherent information (relative to the state) from the incoherent nuisance information (relative to the sensing). Instead of physical models, the representation uses symmetry and stochastic regularization to inform an autoencoder architecture called SymAE. It enables redatuming, i.e., creating virtual data instances where the nuisances are uniformized across measurements.

Introduction. In contemporary sciences, there is increasing reliance on experimental designs involving measurements that are corrupted by unmodelled and uncontrollable nuisance variations. For example, in geophysics, specifically passive time-lapse seismic monitoring, the recorded seismic data are generated by uncontrollable sources related to tectonic stress changes in the subsurface [1] or ocean-wave activity [2]. Similarly, in astronomy, the fluorescent emissions which characterize the lunar surface's chemical composition fluctuate depending on unmodelled solar flares [3, 4]. Such designs introduce ambiguity when determining whether changes in data represent coherent information, i.e., a signal indicating changes related to the underlying physical state, or conversely represent nuisance information, i.e., incidental variations due to noise inherent to the data acquisition. Nevertheless, these uncontrollable experiments (along with others listed in Tab. I) remain the only feasible avenue to measure and study certain physical phenomena. This motivates the development of algorithmic tools to reliably disentangle the nuisance noise from coherent signals in these settings.



coherent information varies on a slower scale

FIG. 1. Illustration of separation between two scales. The coherent information (marker shape) related to the state varies on a much slower scale compared to the nuisance information (marker distance from the baseline). Here, each marker represents a measurement.

This paper focuses on a sub-class of such experiments where variations in the measurements occur across two different scales: one in which the physical processes affecting the coherent information occur, and the other scale corresponding to noise processes that induce variations in the nuisance information. We assume there exists a strong scale separation in which the noise processes occur at a significantly faster rate than the former. This assumption is crucial as it enables us to neglect variations in the coherent information within a collection of closely-spaced measurements. We refer to these closelyspaced (in scale) or repeated measurements as *instances*, and groups of instances altogether describe a *(physical) state*; the dichotomy in scaling and its relation to instances and states is illustrated in Fig. 1.

We further assume that the experiments we consider abundantly produce measurements describing the same physical state, albeit with different nuisance variations. Examples of experiments that satisfy these conditions are listed in Tab. I. Critically, in principle, having access to a sufficiently dissimilar collection of instances enables disentanglement of coherent information from nuisance information without any reference to the underlying physical model [5].

Our proposed approach to disentanglement decomposes each measurement into separate *latent codes* which are correlated, but typically not equivalent, to the corresponding (unknown) parametric representations underlying each source of information. These coherent and nuisance latent codes are determined from an auto-encoding architecture with an encoder, which maps into the latent space, and a decoder, which reconstructs the data in a near-lossless fashion. Notably, this avoids explicit modeling of both the physics and the nuisances by instead relying on data to inform these properties. This framework can be seen as a vast generalization of multichannel blind deconvolution [6], where neural networks replace the convolutional signal model, the coherent information replaces the unknown source, and the nuisance variations correspond to the unknown filters.

Disentanglement into coherent and incoherent latent variables enables a reliable comparison of coherent infor-

^{*} Formerly at Massachusetts Institute of Technology, USA.

TABLE I. A representative list of experiments, where numerous instances are measured at each state that describes the physical phenomenon of interest. The instances exhibit dissimilarities due to the nuisance variations while sharing coherent information about the state.

		components of information in each instance	
$experiment; \ goal \ is \ to$ $characterize \ the \ variation \ of \ \cdots$	measured instances in each state comprise \cdots	coherent information describing the state	nuisance information
seismic time-lapse imaging; subsurface with time [7, 8]	waves propagating through a given subsurface region, but generated by different uncontrollable sources	mechanical properties of the subsurface region	source signature, location and mechanism
seismology; source mechanism among different earthquakes [9, 10]	waves from an earthquake measured at different receivers	earthquake's spectrum, geology near epicenter region, etc.	multipathing in the subsurface, Doppler effects from rupture propagation, etc
lunar X-ray fluorescence spectroscopy; lunar geology with location [4, 11]	fluorescence from regions that share a given rock type under different solar conditions	elemental composition of the rock type	solar-flare information
asteroseismology [12, 13]; pulsating mechanism among Rapidly oscillating Ap [14] or Delta Scuti [15] stars	brightness of a given star measured in different temporal windows	physics that is symmetrical under time translation, e.g., star's internal structure, kappa opacity mechanism, etc.	short-lived excitation mechanisms, e.g., surface convection, variable radial velocity, etc.

mation between instances collected from different states. However, this relegates the analysis into a latent space that is abstractly related to the physical system. To that end, we propose an additional mechanism, called redatuming, which converts from latent coordinates back into the nominal data space representation with specifically chosen properties. This involves combining coherent information from one instance with the nuisance information from a reference instance in order to synthesize a *virtual* instance that is not originally measured (i.e., not present in the dataset). The relevance of such virtual data instances is that they can be engineered to share their nuisance information with another (measured) data instance so that any remaining discrepancy can be solely explained from differences in the underlying coherent physical states. This entire process can be alternatively viewed as "swapping the physics" between states. We conjecture that this new type of redatuming can help rethink how to approach inverse problems with significant uncertainties in the forward model.

We illustrate redatuming using the example of timelapse geophysical subsurface monitoring cited in Tab. I. Here, seismic surveys are conducted to measure the subsurface properties (the coherent information) indirectly by recording reflected and transmitted elastic waves generated by uncontrolled or unreliably modeled mechanisms (the nuisance information). In this setting, it is reasonable to assume that changes to the complex heterogeneous subsurface occur on a significantly slower timescale (e.g., on the order of months) than the variations in the uncontrollable seismic sources (on the order of hours or days). As such, the variations in the subsurface mechanical properties, as functions of the lateral scale dependent on distance x and depth z, can be safely neglected within each state. The goal is to detect and characterize changes in subsurface between the states, e.g., to distinguish between "state #1" and "state #2" along the abscissa of Fig. 2 [16]. In each state, the measured instances constitute the time-dependent (indexed using t) wavefield recorded at a given set of receivers (indexed using r) in the medium — plotted in Figs. 2a and 2c.

In effect, the seismic sources are realized with randomized signatures and locations, c.f., the nuisance variations visualized along the ordinate of Fig. 2. This confounds direct visual comparison between the measured instances Fig. 2a and 2c as it is unclear whether the localized changes (indicated by the blue arrow) are to be attributed to changes in the medium or the source. Redatuming overcomes this ambiguity by generating a virtual instance, plotted in Fig. 2d. This virtual instance is engineered by replacing the subsurface information of Fig 2a with that of Fig 2c while retaining its source/nuisance information. As a result, the virtual instance can be subtracted from the reference instance (here 2a) to qualify or quantify potential subsurface changes via standard imaging techniques. We emphasize that redatuming enables domain experts to perform data analysis using traditional tools without any reference to the implicit latent space.

These ideas are inspired by recent machine learning literature where redatuming is instead referred to as *styling*, or *deep-fakes*, see e.g., [17–19], and the reliance on multiple instances is referred to as *weak supervision* [5, 20]. However, we note that these communities primarily apply these tools to images with significant visual structure wherein nuisance information relates to the "image style", and the coherent information relates to the "image content". This letter instead introduces the idea of redatuming to scientific signals, enabling us to quantify virtual-instance accuracy against explicit synthetic models rigorously.

Our Contributions. To achieve redatuming, we propose an unsupervised deep-learning architecture called symmetric autoencoder (SymAE). Achieving the requisite disentangled latent representation with SymAE requires two deliberate architectural design choices: 1. The encoder for the coherent latent variables is constrained to be symmetric with respect to the ordering of the instances indexed by nuisance variations. 2. The remaining latent-code dimensions are encouraged to encode independent information by stochastic regularization that promotes dissimilarity among the instances [21]. Therefore, these remaining latent components are designed to not represent the coherent information and correspond only to the nuisance variations.

Once the coherent and nuisance information are disentangled in the latent space, redatuming is equivalent to decoding a hybrid latent code, specifically, a hybridization of the coherent code from one state and the nuisance code of an instance from another state. We provide numerical evidence that SymAE's redatuming preserves and captures the salient features of the underlying physical modeling operator, thus enabling the use of virtual datapoints for subsequent downstream tasks such as parameter estimation. We numerically validate that the virtual instances generated without reference to the physics satisfy the governing wave equation up to a low relative mean-squared error. This indicates that SymAE redatuming is consistent with, or preserves, the physics of wave propagation.

The concept of redatuming appears in the context of traditional seismic inversion [22–26]. The major differences with our current generalized approach, however, are: 1. the seismic-specific redatuming is limited to swapping sources or receivers from one state to another — in contrast, SymAE aims to swap any information that is coherent across the instances; 2. seismic redatuming either requires prior knowledge about the subsurface or uses physics-derived relations with convolutions or cross-correlations — in contrast, SymAE derives the redatuming operators from the recorded data in an unsupervised manner, unlocking processing for far more general situations than cross-correlations allow. We refer the reader to [27–29] for examples of analytical-based redatuming applied to specific geophysical settings.

SymAE heavily relies on imposing symmetries in the encoder to separate the latent code. This idea of using symmetry, or equivalently physical priors, to promote structure in the neural networks has been proposed in various works, for instance: [30] embedded even/odd symmetry of a function and energy conservation into a neural network by adding special *hub* layers; [31] propose gauge equivariant CNN layers to capture rotational symmetry; [32] structures their networks following a Hamiltonian in order to learn physically conserved quantities and symmetries. The choice of symmetry is bespoke to each application, and the identification of valid symmetries in our physical prior is one of the contributions and insights of SymAE.

Datapoints and Notation. In this section, we describe the training set $\{X_i\}_{i=1,\dots,n_X}$ that SymAE encodes to produce a compressed and disentangled representation. We re-iterate that we presume the scale separation illustrated in Fig. 1 in our dataset. As such, each datapoint X_i contains multiple instances that repeatedly capture the same physical state ϵ_i , but each instance may differ on account of nuisance variations. We uniformly sample from 1 to n_{ϵ} to generate the state labels $\{\epsilon_i\}_{i=1,\dots,n_X}$ for our synthetic experiments — in practice, the experimental conditions determine this sampling distribution. We emphasize that knowledge of the state labels is *not* necessary for either training or testing since our framework is purely unsupervised. We index the instances in datapoint as $X_i[\tau]$ for $\tau = 1, \ldots, n_{\tau}$ such that $X_i = [X_i[1]; \ldots; X_i[n_\tau]]$. Each instance $X_i[\tau]$ is represented as k-dimensional vectors, and the determination of k is specific to each experiment. For the seismic experiment depicted in Fig 2a, each instance is a source gather, where the dimension k is the product of the number of receivers and the length of the time series. Each X_i comprises several sources that illuminate the same subsurface region. In our notation, [A; B] denotes a vertical concatenation of two vectors A and B. Again, the collection of instances $\{X_i[\tau]\}_{\tau=1,\dots,n_{\tau}}$ for a fixed index *i* shares the same coherent information to the state ϵ_i but vary by τ -specific nuisance variations.

Architecture. We refer the reader to [33] for an accessible tutorial on autoencoders [34]. Functionally, autoencoders are comprised of two components: an encoder Enc that maps each datapoint X_i into latent code $H_i = \text{Enc}(X_i)$, and a decoder Dec that attempts reconstruct to X_i from the code. Traditionally, both functions Enc and Dec are determined by minimizing the reconstruction loss

$$\texttt{Enc, Dec} = \operatorname*{arg\,min}_{\texttt{Enc, Dec}} \sum_{i} \|X_i - \texttt{Dec}(\texttt{Enc}(X_i))\|^2 \quad (1)$$

over the training dataset. When non-linear parameterizations are used for both Enc and Dec, the latent representation no longer describes the geometry of the datasets using linear subspaces [35]. However, this representation can efficiently compress the information [36].

SymAE builds on non-linear autoencoders but requires additional modifications as a direct application of traditional autoencoding ideas will not ensure that the coherent and nuisance information are encoded into separate components (dimensions) in the latent space. To achieve this separation, SymAE relies on the unique encoder structure as depicted in Fig. 3 [37]. The encoder structure can be mathematically described by

$$\operatorname{Enc}(X_i) = [\operatorname{CEnc}(X_i); \operatorname{NEnc}(X_i[1]); \ldots; \operatorname{NEnc}(X_i[n_{\tau}])].$$
(2)

This output corresponds to a latent code H_i which is partitioned into interpretable components. Specifically, each datapoint $X_i = [X_i[1]; \ldots; X_i[n_\tau]]$ is represented

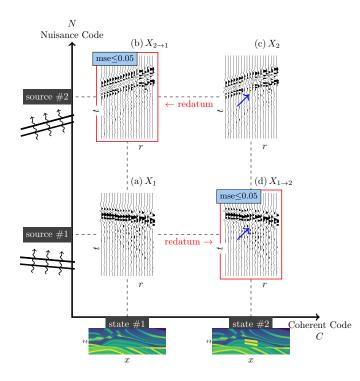


FIG. 2. Redatuming is equivalent to swapping the coherent and nuisance information in SymAE's latent space. Here, as SymAE learns to represent the information on medium (coherent) and incoming plane-wave sources (nuisance) separately, the recorded wavefield (a and c) in a seismic experiment (see Tab. I) can be redatumed to generate virtual measurements (b and d). A low error confirms that the redatuming operator captures salient features of the wave-equation modeling despite a multipath propagation due to the complex medium inhomogeneities.

as a structured latent code $H_i = [C_i; N_i[1]; \ldots; N_i[n_\tau]]$ in which the sub-components $C_i = \operatorname{CEnc}(X_i)$ contain coherent information in X_i while the remaining subcomponents $N_i[\tau] = \operatorname{NEnc}(X_i[\tau])$ encode the complementary instance-specific nuisance information. Note the dimensions l and m of the latent codes $C_i \in \mathbb{R}^l$ and $N_i[\cdot] \in \mathbb{R}^m$ are user-specified hyperparameters which need not coincide.

Subsequently, SymAE's decoder Fuse non-linearly combines code C_i with each instance-specific code $N_i[\cdot]$ to reconstruct the original datapoint, instance-by-instance, viz.

$$\begin{split} \dot{X}_i &= \text{Dec}(H_i) = \text{Dec}([C_i; N_i[1]; \dots; N_i[n_\tau]]) \\ &= [\text{Fuse}([C_i; N_i[1]]); \dots; \text{Fuse}([C_i; N_i[n_\tau]])]. \end{split}$$
(3)

We do not enforce any constraints on Fuse in our experiments and parametrize it with standard deep learning building blocks [38].

We ensure that **CEnc**, the *coherent encoder*, encodes at most the coherency or similarity among the instances in X_i by enforcing invariance with respect to permutations of the instances within the datapoint. Mathematically,

this condition requires that

$$C_i = \operatorname{CEnc}(X_i) = \operatorname{CEnc}(X_i[\Pi(1:n_\tau)])$$
(4)

for all permutations Π along the instance dimension the output. This symmetry invokes the dichotomy of scale assumed in the data – since only nuisance variations are assumed to vary along the "fast scale" τ and that any coherent changes are negligible, this permutation invariance ensures that nuisance information cannot be encoded using **CEnc** without significant loss of information. It follows from the pigeonhole principle that only coherent information can remain in C_i if a low auto-encoding loss is achieved.

SymAE's coherent encoder explicitly achieves the invariance mentioned above using permutation-invariant network architectures following [39] which provide universal approximation guarantees for symmetric functions. These architectures use pooling functions such as the mean or the max across the instances to ensure permutation invariance. We refer to [40] for a review of alternative pooling functions, including attention-based pooling. In our experiments, the data due to each source instance are transformed using $CEnc_1$ and summed along the instance dimension. This output is then processed by $CEnc_2$ resulting in

$$C_i = \operatorname{CEnc}_2\left(\frac{1}{n_\tau} \sum_{\tau=1}^{n_\tau} \operatorname{CEnc}_1(X_i[\tau])\right), \qquad (5)$$

yielding the network architecture of CEnc. Intuitively, CEnc₁ extracts coherent information from each of the instances while the summation encourages them to be aligned. This information is further compressed using CEnc₂. The functions CEnc₁ and CEnc₂ are parametrized by compositions of fully connected layers and convolutional layers. We emphasize that the key observation in eq. 5 is that the summation of the *transformed instances* CEnc₁($X_i[\tau]$) is symmetric with respect to the ordering of instances. This ensures that the desired symmetry (eq. 4) is achieved.

In contrast, the purpose of NEnc, the nuisance encoder, is to capture the nuisance information specific to each instance of a datapoint. Critically, we do not want the decoder Fuse to ignore the C_i component in favor of using purely $N_i[\cdot]$ information for reconstruction. We desire disentanglement of the latent codes. Whereas CEnc achieves this via symmetry, for the nuisance encoder this separation is encouraged through the use of stochastic regularization viz,

$$N_i[\tau] = \operatorname{NEnc}(X_i[\tau]) + \text{"strong noise"}.$$
 (6)

Intuitively, this idea hinges on the assumption that coherent information does not vary with the "fast scale" τ indexing each instance. As such, obfuscating each element N_i via noise introduces artificial dissimilarities along this scale; this, therefore, encourages the decoder to instead rely on the coherent code (held constant for each instance, c.f. eq. (3)) to reconstruct the coherent infor-

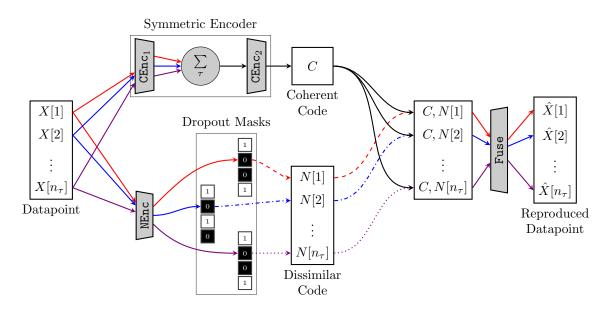


FIG. 3. Architecture of symmetric autoencoder. The information that is coherent across the instances of a datapoint can only propagate through the network via solid arrows — notice the stochastic regularization employed to prevent its propagation. We used colored arrows to indicate the propagation of the remaining instance-specific nuisance information — notice that a symmetric function, i.e., symmetric w.r.t. the order of the instances, prevents its propagation. As a result, the autoencoder disentangles the coherent information from the nuisance variations in the latent space. We omitted the subscript i for X, C and N.

mation. Similarly, as before, it follows from the pigeonhole principle that the nuisance codes N_i must contain at most information relevant to nuisance information if a low auto-encoding loss is achieved.

In our experiments, we implement this noise using either Bernoulli dropout regularization [41] with probability p or Gaussian dropout with unit mean and p(1-p)variance [42, 43]. In either case, the strength of the noise is proportional to p, which is a hyperparameter the user must tune. Critically, however, each N_i must still be expressive enough to encode nuisance-specific information. The balance between regularization strength p and the dimension (i.e., expressivity) of the latent codes is userdetermined on an external validation set. The SymAE components NEnc, CEnc and Fuse are trained concurrently by minimizing Eq. 1 with the regularization mechanism just described. We emphasize that the stochastic regularization is not employed to reduce over-fitting and improve generalization error in the conventional sense, see, e.g., [44] for a survey on stochastic techniques used in neural network training. Instead, the intention is to promote learning dissimilar representations across nuisance codes. At test-time, the entirety of the N_i code is sent unaltered and unobfuscated into the decoder.

Finally, note that we only constrained the encoders to avoid "cross-talk" while disentangling the coherent and nuisance information. Implicitly the success of SymAE, therefore, requires a sufficiently large number of instances with *dissimilar* nuisance variations in order to achieve the desired structure of the latent space. We leave an examination of characterizations of physical models which are amenable to disentanglement to future work.

Redatuming into Virtual Instances. A trained SymAE learns a representation with disentangled coherent and nuisance information. Redatuming data becomes equivalent to manipulations in the latent space — as illustrated in the Fig. 2, where virtual instances are generated by swapping latent coordinates. In general, the coherent information in the τ -th instance of a datapoint X_i can be swapped with that of another datapoint X_j using

$$\hat{X}_{i \to j}[\tau] = \texttt{Fuse}([\texttt{CEnc}(X_j); \texttt{NEnc}(X_i[\tau])]).$$
(7)

Here, X_j is an observation of a different state compared to X_i . Notice that the nuisance information in the virtual datapoint $\hat{X}_{i\to j}$ is identical to that of the original datapoint X_i . Consequently, we attribute the difference between X_i and $\hat{X}_{i\to j}$ to the changes between the physical states. As a demonstration, the observed and virtual instances from the seismic experiment are embedded into the SymAE's latent space in Fig. 2.

Experiments. We now detail the application of SymAE towards experiments that monitor subsurface changes using seismic waves. As noted earlier, the measurements vary on two different (time) scales. 1. The slower time scale is associated with the subsurface changes that typically occur in the order of months. As such, the goal is to detect or determine variations in the coherent (subsurface) information between seismic surveys (e.g., baseline and monitor). 2. The faster time is usually on the order of the duration of the seismic survey, i.e., either hours or days; the variation in the coherent in-

formation is negligible on this scale. During each survey, waves from numerous uncontrollable sources, here taken to be the nuisance information, are recorded as instances.

For our synthetic experiments, an instance is modeled as the pressure wavefield $u(\mathbf{x}, t)$ from a finite-difference solver with absorbing boundary conditions for the acoustic wave equation:

$$\frac{1}{c^2(\mathbf{x})}\frac{\partial^2 u}{\partial t^2} - \nabla \cdot (\nabla u) = \delta(\mathbf{x} - \mathbf{x}_s)w(t).$$
(8)

Here, $\mathbf{x} = [x, z]$ denotes the Cartesian coordinate vector and t denotes time. The medium is parameterized using the wave-velocity $c(\mathbf{x})$. During the forward modeling, we vary c at a slower rate compared to source parameters, i.e., position \mathbf{x}_s and signature w(t) that determine the nuisance variation in each modeled instance.

We justify that SymAE captures the salient features of the physics of wave propagation using a simple illustration. Consider the wave-velocity of a medium that varies in a $2 \,\mathrm{km} \times 2 \,\mathrm{km}$ region, shown in Figs. 4a–c, across three states with $\epsilon_i \in \{1, 2, 3\}$ as described in Tab. II. Point sources at $\mathbf{x}_s = [R \cos(\theta), R \sin(\theta)]$ with signature w(t)are used for modeling instances. The random variables R and θ are uniformly distributed on [0.8, 1.0] km and $[0, 2\pi]$, respectively. The random source wavelet w(t) has a duration of 0.13 s, is sampled from a standard normal distribution and is convolved with a 25 Hz high-cut filter. After solving eq. 8, the acoustic wavefield is sampled at 160 time steps and 100 evenly-distributed receiver locations on a circle $\partial \mathbb{D}$ to form an instance of dimension k=16,000. We generated 8,000 instances per state and considered a total of 6,000 datapoints (with $n_{\tau}=20$) for training and testing. It is important to note that the distribution of the forcing term in eq. 8 is independent of the state ϵ to facilitate disentanglement.

We have invariably used the same medium parameters during the forward modeling of the instances in each state. Therefore, we hypothesize that: 1. the medium parameters $c(\mathbf{x})$ characterize the coherent information represented by the code C_i , i.e., **CEnc** encodes the information related to the entire medium in each state; 2. the forcing term w(t) and the source position \mathbf{x}_s characterize the nuisance information, represented by N_i , of a given instance. We test these hypotheses numerically and show that **CEnc** does not encode the entire medium but

TABLE II.

state ϵ	medium perturbation ^a	MSE^{b}	virtual MSE ^c
1	none; homogeneous	< 0.01	-
2	not entirely inside $\partial \mathbb{D}^d$	< 0.01	high (> 0.3)
3	inside $\partial \mathbb{D}^d$	< 0.01	low (< 0.1)

^aGaussian perturbation ^b normalized mean-squared error between the true X and reconstructed \hat{X} datapoints for both training and testing ^cbetween virtual and synthetic instances after redatuming ^dreceiver circle with center [0,0] and radius 600 m only a portion that is coherently illuminated by all the sources. After redatuming, we compute relative MSE between the virtual instances (generated by deep redatuming) and synthetic instances — a low MSE signifies that the virtual instance satisfies the governing wave equation in eq. 8 with appropriate medium and source parameters. We now redatum four sources, $X_1[1:4]$ as in Fig. 4a, picked from the first state ($\epsilon = 1$). First, we swapped C_1 of these measurements with C_2 to include the physics of wave-propagation related to the Gaussian perturbation in $\epsilon = 2$. The virtual instances $\hat{X}_{1\to 2}$ are plotted in Fig. 4b — it can be observed that source information (position and signature) remained intact during redatuming, confirming that C_2 does not represent any of the source effects. Furthermore, notice that most of the virtual instances have low MSE, for example, $\hat{X}_{1\to 2}[1:3]$, indicating that C_2 captured a significant portion of the Gaussian perturbation. However, the virtual instances with source locations close to that of $\hat{X}_{1\to 2}[4]$, plotted in Fig. 4b, have high MSE. What is unique about these sources? It is evident from the ray paths in Fig. 4a that these high-MSE source locations illuminate the portion of the Gaussian perturbation outside $\partial \mathbb{D}$. On the other hand, the region inside $\partial \mathbb{D}$ is coherently illuminated irrespective of the source position. We infer that SymAE's coherent code only represents the propagation effects of inhomogeneities inside $\partial \mathbb{D}$. In order to further confirm this inference, we then generated virtual instances corresponding to the state $\epsilon = 3$, where the Gaussian perturbation is entirely inside $\partial \mathbb{D}$ as depicted in Fig. 4c. We notice that all the virtual instances have low MSE. Therefore, we conclude that SymAE learned to differentiate the coherently-illuminated portion of the medium by the waves without the need for physics. This means, for seismic monitoring experiments, all the sources must coherently illuminate the time-lapse medium changes of interest.

The experiment in Fig. 2 involves seismic-wave propagation in a complex 2-D structural model, which is commonly known as the Marmousi model [45] in exploration seismology. The structural complexities will lead to multipath propagation. The P-wave velocity plots of this model for $\epsilon = 1$ and $\epsilon = 2$, with source-reciever geometry, are in the Figs. 5a and 5b, respectively. The forcing term represents a random plane-wave source input at the bottom of the model. The source wavelet $w(t;\tau)$ is generated by convolving a Ricker wavelet whose dominant frequency is sampled from $\{10, 12.5, \ldots, 20\}$ Hz, with a random time series (of 0.4s duration) sampled from a standard normal distribution. In this case, the change in the medium parameters from $\epsilon = 1$ to $\epsilon = 2$ is coherently illuminated by all the plane-wave sources, similar to the $\epsilon = 3$ Gaussian perturbation of the previous example. Therefore, the virtual measurements after redatuming are expected to have low MSE, as confirmed by the results in Fig. 5.

Conclusions. We propose an autoencoder architecture for poorly controlled scientific experiments that pro-

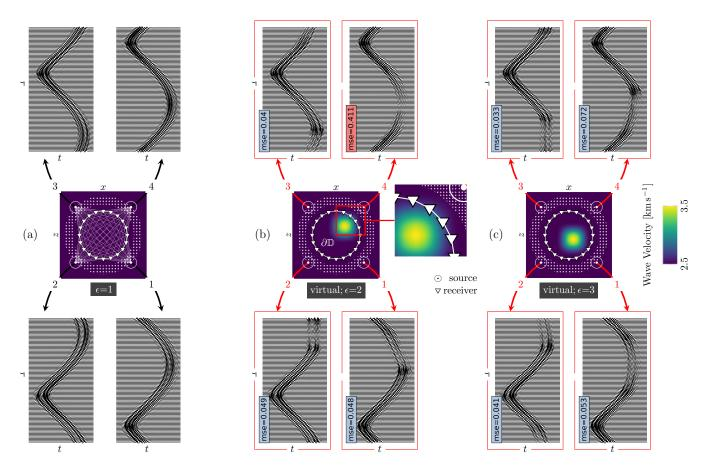


FIG. 4. Deep redatuming of waves recorded on $\partial \mathbb{D}$ due to point sources in the dotted region. This experiment illustrates that SymAE can isolate (coherent) information on the medium (Gaussian) perturbation in its representation — however, the perturbation has to lie within $\partial \mathbb{D}$. a) $X_1[1:4]$; original instances from the first state with a homogeneous medium. b) $\hat{X}_{1\to2}[1:4]$; virtual instances generated after swapping code C_1 of the first state with code C_2 of the second state. A high MSE in $\hat{X}_{1\to2}[4]$ indicates that C_2 fails to represent the effects of the Gaussian perturbation entirely. Note that this perturbation extends beyond $\partial \mathbb{D}$. c) $\hat{X}_{1\to3}[1:4]$; same as (b), except a lower MSE, means that C_3 satisfactorily represents the medium when the perturbations lie within $\partial \mathbb{D}$.

duce an abundance of incompletely modeled measurements of a physical system. The autoencoder learns a data representation that disentangles the coherent information inherent to the physical state, from the nuisance modifications inherent to the experimental configuration, in a model-free fashion. Two ideas are critical: 1. leveraging symmetry under reordering of the data instance in order to represent the coherent information in a first encoder, and 2. stochastic regularization in order to prevent coherent information from being represented by the second encoder. As a result, the architecture can perform redatuming, i.e., the swapping of physics in order to create virtual measurements.

ACKNOWLEDGMENTS

The authors thank TotalEnergies SE for their support. PB is also funded via a start-up research grant from the Indian Institute of Science. PB thanks Girish from Indian Space Research Organisation and Shyama Narendranath from U R Rao Satellite Center for valuable discussions.

I. APPENDIXES

Algorithms

These Tensorflow-style [47] algorithms provide further details on the implementation of SymAE. ConvA and Conv denote convolutional layers with and without elu activation, respectively. We used distribute to apply the same layer to each of the instances.

Hyperparameters

For a given application, the following hyperparameters need to be tuned:

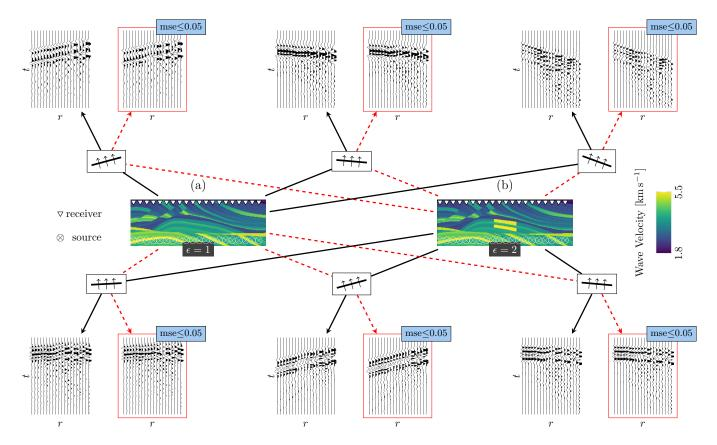


FIG. 5. Seismic Marmousi experiment of Fig. 2 where incident plane waves on the bottom of the medium undergo multipath propagation due to the complex inhomogeneities — three original instances (solid arrows) from each state are plotted reveal the complex wavefield. Each instance results from a planewave with a unique source wavelet and angle of arrival. Virtual instances (dashed arrows) generated after swapping the coherent code from (a) to (b) and vice versa have a low error, showcasing the success of deep redatuming with SymAE.

Algorithm 1: Keras-style algorithm for		
preparing coherent encoder CE	nc.	
1: $C \leftarrow \texttt{distribute}(\texttt{ConvA})(X); C \leftarrow$		
$\texttt{distribute}(\texttt{ConvA})(C); \ C \leftarrow$		
distribute(MaxPool)(C)	$\{\texttt{CEnc}_1\}$	
2: $C \leftarrow \texttt{distribute}(\texttt{ConvA})(C); C \leftarrow$		
$\texttt{distribute}(\texttt{ConvA})(C); C \leftarrow$		
distribute(MaxPool)(C)	$\{\texttt{CEnc}_1\}$	
3: $C \leftarrow \texttt{reduce_mean}(C, axis = 1)$	$\{sum over\}$	
instances}		
4: $C \leftarrow \texttt{ConvA}(C); C \leftarrow \texttt{ConvA}(C); C \leftarrow \texttt{MaxPool}(C)$		
$\{\texttt{CEnc}_2\}$		
5: $C \leftarrow \texttt{ConvA}(C); C \leftarrow \texttt{ConvA}(C); C \leftarrow$		
BatchNormalization(C)	$\{\texttt{CEnc}_2\}$	
6: $C \leftarrow MaxPool(C); C \leftarrow Flatten(C);$	$C \leftarrow$	
$\mathtt{Dense}(C,l)$	$\{\texttt{CEnc}_2\}$	
7: $CEnc = Model(X, C)$		

Algorithm 2: Keras-style algorithm for
preparing nuisance encoder NEnc.
1: $N \leftarrow \texttt{distribute}(\texttt{ConvA})(X); N \leftarrow$
$\texttt{distribute}(\texttt{ConvA})(N); N \leftarrow$
distribute(MaxPool)(N)
2: $N \leftarrow \texttt{distribute}(\texttt{ConvA})(N); N \leftarrow$
$\texttt{distribute}(\texttt{ConvA})(N); N \leftarrow$
distribute(MaxPool)(N)
3: $N \leftarrow \texttt{distribute}(\texttt{ConvA})(N); N \leftarrow$
$\texttt{distribute}(\texttt{ConvA})(N); N \leftarrow$
distribute(MaxPool)(N)
4: $N \leftarrow \texttt{distribute}(\texttt{ConvA})(N); N \leftarrow$
distribute(ConvA)(N)
5: $N \leftarrow \texttt{distribute}(\texttt{BatchNormalization})(N)$
6: $N \leftarrow \texttt{distribute}(\texttt{MaxPool})(N); N \leftarrow$
$\texttt{distribute}(\texttt{Flatten})(N); N \leftarrow$
distribute(Dense) (N, m)
7: NEnc = Model (X, N)

- filters and kernel sizes of the convolutional layers results do not strongly depend on these as long as the encoders and decoders have enough flexibility;
- length of the coherent code l results do not

strongly depend on this parameter;

• the number of instances in each datapoint n_{τ} — we typically chose $n_{\tau} = 20$ and observed that results do not depend on this parameter as long as $n_{\tau} > 10$;

Algorithm 3: Fuse latent codes C and N.

- 1: $\hat{N} \leftarrow \texttt{dropout}(N, \alpha)$ {stochastic regularization}
- 2: $\hat{C} = \text{RepeatVector}(n_{\tau})(C); \hat{X} \leftarrow \text{concatenate}([\hat{C}, \hat{N}], \text{axis} = 2) \{\text{distribute coherent code to each instance}\}$
- 3: $\hat{X} \leftarrow \texttt{distribute}(\texttt{Dense}(n_r \times n_t))(\hat{X}); \hat{X} \leftarrow \texttt{distribute}(\texttt{Reshape}(n_r, n_t, 1))(\hat{X})$
- 5: $\hat{X} \leftarrow \texttt{distribute}(\texttt{BatchNormalization})(\hat{X}); \hat{X} \leftarrow \texttt{distribute}(\texttt{ConvA})(\hat{X});$
- 6: $\hat{X} \leftarrow \texttt{distribute}(\texttt{Conv})(\hat{X}); \quad \{\texttt{output datapoint}\}$

- length of nuisance code m determined by the number of nuisance parameters;
- and the dropout rate or noise strength *p* added to the nuisance code — stronger noise will lead to slower training, and weaker noise will make the coherent code dysfunctional.

Out of these, the parameters m and p are crucial. They determine the balance between the noise and expressivity of the nuisance code. Increasing m proportional to the noise strength is essential as higher noise makes the nuisance code less expressive. In our experiments, we typically chose p = 0.5 and m as twice the number of nuisance parameters.

- [1] K. Aki and P. G. Richards, *Quantitative seismology* (2002).
- [2] J.-P. Montagner, A. Mangeney, and E. Stutzmann, Seismology and environment (2020).
- [3] E. Tandberg-Hanssen and A. G. Emslie, *The physics of solar flares*, Vol. 14 (Cambridge University Press, 1988).
- [4] S. Narendranath, P. Athiray, P. Sreekumar, B. Kellett, L. Alha, C. Howe, K. Joy, M. Grande, J. Huovelin, I. Crawford, *et al.*, Lunar x-ray fluorescence observations by the chandrayaan-1 x-ray spectrometer (c1xs): Results from the nearside southern highlands, Icarus **214**, 53 (2011).
- [5] F. Locatello, S. Bauer, M. Lucic, G. Raetsch, S. Gelly, B. Schölkopf, and O. Bachem, Challenging common assumptions in the unsupervised learning of disentangled representations, in *Proceedings of the 36th International Conference on Machine Learning*, Proceedings of Machine Learning Research, Vol. 97, edited by K. Chaudhuri and R. Salakhutdinov (PMLR, 2019) pp. 4115–4124.
- [6] G. Xu, H. Liu, L. Tong, and T. Kailath, A least-squares approach to blind channel identification, IEEE Transactions on Signal Processing 43, 2982 (1995).
- [7] J. P. Verdon, J.-M. Kendall, D. J. White, D. A. Angus, Q. J. Fisher, and T. Urbancic, Passive seismic monitoring of carbon dioxide storage at weyburn, The Leading Edge 29, 200 (2010).
- [8] R. Kamei and D. Lumley, Passive seismic imaging and velocity inversion using full wavefield methods, SEG Technical Program Expanded Abstracts 2014, 2273 (2014).
- [9] K. Aki, Scaling law of earthquake source time-function, Geophysical Journal International **31**, 3 (1972).
- [10] P. M. Shearer, G. A. Prieto, and E. Hauksson, Comprehensive analysis of earthquake source spectra in southern california, Journal of Geophysical Research: Solid Earth 111 (2006).
- [11] P. Clark and I. Adler, Utilization of independent solar flux measurements to eliminate nongeochemical variation in x-ray fluorescence data, in *Lunar and Planetary Science Conference Proceedings*, Vol. 9 (1978) pp. 3029– 3036.
- [12] C. Aerts, J. Christensen-Dalsgaard, and D. W. Kurtz, *Asteroseismology* (Springer Science & Business Media, 2010).
- [13] G. Handler, Asteroseismology, arXiv preprint

arXiv:1205.6407 (2012).

- [14] N. Samus, O. Durlevich, et al., Vizier online data catalog: Combined general catalogue of variable stars (samus+ 2004), VizieR Online Data Catalog, II (2004).
- [15] W. W. Campbell and W. Wright, A list of nine stars whose velocities in the line of sight are variable., The Astrophysical Journal 12 (1900).
- [16] Note that the structural complexities of the media result in multipath wave propagation, thereby complicating the inverse problem.
- [17] Y. Mirsky, T. Mahler, I. Shelef, and Y. Elovici, Ct-gan: Malicious tampering of 3d medical imagery using deep learning, in 28th USENIX Security Symposium (USENIX Security 19) (USENIX Association, Santa Clara, CA, 2019) pp. 461–478.
- [18] S. Suwajanakorn, S. M. Seitz, and I. Kemelmacher-Shlizerman, Synthesizing obama: Learning lip sync from audio, ACM Trans. Graph. 36, 10.1145/3072959.3073640 (2017).
- [19] C. Bregler, M. Covell, and M. Slaney, Video rewrite: Driving visual speech with audio, in *Proceedings of the 24th Annual Conference on Computer Graphics and Interactive Techniques*, SIGGRAPH '97 (ACM Press/Addison-Wesley Publishing Co., USA, 1997) p. 353–360.
- [20] F. Locatello, B. Poole, G. Raetsch, B. Schölkopf, O. Bachem, and M. Tschannen, Weakly-supervised disentanglement without compromises, in *Proceedings of* the 37th International Conference on Machine Learning, Proceedings of Machine Learning Research, Vol. 119, edited by H. D. III and A. Singh (PMLR, 2020) pp. 6348– 6359.
- [21] In previous work, we used focusing constraints [46] to maximize this dissimilarity and regularize blind deconvolution.
- [22] K. Wapenaar, Retrieving the elastodynamic Green's function of an arbitrary inhomogeneous medium by cross correlation, Physical Review Letters **93**, 254301 (2004).
- [23] G. T. Schuster and M. Zhou, A theoretical overview of model-based and correlation-based redatuming methods, Geophysics 71, SI103 (2006).
- [24] G. Schuster, Seismic Interferometry, Vol. 9780521871 (Cambridge University Press Cambridge, 2009) pp. 1– 260.

- [25] W. A. Mulder, Rigorous redatuming, Geophysical Journal International 161, 401 (2005).
- [26] K. Wapenaar, J. Thorbecke, J. Van Der Neut, F. Broggini, E. Slob, and R. Snieder, Marchenko imaging, Geophysics 79, WA39 (2014).
- [27] A. Mordret, N. M. Shapiro, and S. Singh, Seismic noisebased time-lapse monitoring of the Valhall overburden, Geophysical Research Letters 41, 4945 (2014).
- [28] S. A. De Ridder, B. L. Biondi, and R. G. Clapp, Timelapse seismic noise correlation tomography at Valhall, Geophysical Research Letters 41, 6116 (2014).
- [29] J. van der Neut and K. Wapenaar, Adaptive overburden elimination with the multidimensional Marchenko equation, Geophysics 81, T265 (2016).
- [30] M. Mattheakis, P. Protopapas, D. Sondak, M. Di Giovanni, and E. Kaxiras, Physical Symmetries Embedded in Neural Networks, arXiv:1904.08991 [physics] (2019), arXiv:1904.08991.
- [31] T. S. Cohen, M. Weiler, B. Kicanaoglu, and M. Welling, Gauge equivariant convolutional networks and the icosahedral CNN, 36th International Conference on Machine Learning, ICML 2019 **2019-June**, 2357 (2019), arXiv:1902.04615.
- [32] S. Greydanus, M. Dzamba, and J. Yosinski, Hamiltonian Neural Networks, arXiv (2019), 1906.01563.
- [33] C. Doersch, Tutorial on variational autoencoders, arXiv preprint arXiv:1606.05908 (2016).
- [34] We choose to use a deterministic autoencoding strategy for simplicity. It is possible to formalize the ideas in this paper using the variational autoencoding framework.
- [35] J. Klys, J. Snell, and R. Zemel, Learning latent subspaces in variational autoencoders, arXiv preprint arXiv:1812.06190 (2018).
- [36] B. Dai and D. Wipf, Diagnosing and enhancing VAE models, 7th International Conference on Learning Representations, ICLR 2019, 1 (2019), arXiv:1903.05789.
- [37] We provide Tensorflow-style [47] algorithms in the supplementary material that detail the implementation of SymAE. Additionally, following the double-blind review process, a link to a Github repository containing reproducible code will be made available in this footnote.
- [38] We provided more architectural details in the supplementary material.
- [39] M. Zaheer, S. Kottur, S. Ravanbhakhsh, B. Póczos, R. Salakhutdinov, and A. J. Smola, Deep sets, Advances in Neural Information Processing Systems, 3392 (2017), arXiv:1703.06114.
- [40] M. Ilse, J. M. Tomczak, and M. Welling, Attention-based deep multiple instance learning, 35th International Conference on Machine Learning, ICML 2018 5, 3376 (2018), arXiv:1802.04712.
- [41] N. Srivastava, G. Hinton, A. Krizhevsky, I. Sutskever, and R. Salakhutdinov, Dropout: a simple way to prevent neural networks from overfitting, The journal of machine learning research 15, 1929 (2014).
- [42] S. Wang and C. Manning, Fast dropout training, in *inter*national conference on machine learning (PMLR, 2013) pp. 118–126.
- [43] D. P. Kingma, T. Salimans, and M. Welling, Variational dropout and the local reparameterization trick, Advances in neural information processing systems 28, 2575 (2015).
- [44] A. Labach, H. Salehinejad, and S. Valaee, Survey of dropout methods for deep neural networks. arxiv 2019, arXiv preprint arXiv:1904.13310.

- [45] A. Brougois, M. Bourget, P. Lailly, M. Poulet, P. Ricarte, and R. Versteeg, Marmousi, model and data, in *EAEG* workshop-practical aspects of seismic data inversion (European Association of Geoscientists & Engineers, 1990) pp. cp–108.
- [46] P. Bharadwaj, L. Demanet, and A. Fournier, Focused blind deconvolution, IEEE Transactions on Signal Processing 67, 3168 (2019).
- [47] M. Abadi, A. Agarwal, P. Barham, E. Brevdo, Z. Chen, C. Citro, G. S. Corrado, A. Davis, J. Dean, M. Devin, S. Ghemawat, I. Goodfellow, A. Harp, G. Irving, M. Isard, Y. Jia, R. Jozefowicz, L. Kaiser, M. Kudlur, J. Levenberg, D. Mane, R. Monga, S. Moore, D. Murray, C. Olah, M. Schuster, J. Shlens, B. Steiner, I. Sutskever, K. Talwar, P. Tucker, V. Vanhoucke, V. Vasudevan, F. Viegas, O. Vinyals, P. Warden, M. Wattenberg, M. Wicke, Y. Yu, and X. Zheng, *TensorFlow: Large-Scale Machine Learning on Heterogeneous Distributed Systems*, Tech. Rep. (2016) arXiv:1603.04467.