Dialogue Summarization with Supporting Utterance Flow Modeling and Fact Regularization

Wang Chen^{a,*}, Piji Li^c, Hou Pong Chan^b, Irwin King^a

^aDepartment of Computer Science and Engineering, The Chinese University of Hong Kong, Shatin, N.T., Hong Kong SAR, China

^bDepartment of Computer and Information Science, University of Macau, Macau SAR, China.

^c Tencent AI Lab, Shenzhen, China

Abstract

Dialogue summarization aims to generate a summary that indicates the key points of a given dialogue. In this work, we propose an end-to-end neural model for dialogue summarization with two novel modules, namely, the *supporting utterance flow modeling module* and the *fact regularization module*. The supporting utterance flow modeling helps to generate a coherent summary by smoothly shifting the focus from the former utterances to the later ones. The fact regularization encourages the generated summary to be factually consistent with the ground-truth summary during model training, which helps to improve the factual correctness of the generated summary in inference time. Furthermore, we also introduce a new benchmark dataset for dialogue summarization. Extensive experiments on both existing and newly-introduced datasets demonstrate the effectiveness of our model.

Keywords: Dialogue Summarization, Text Summarization, Text Generation

1. Introduction

The task of dialogue summarization focuses on summarizing the key information of a given dialogue into a short and concise summary as shown in Figure 1.

Preprint submitted to Journal of Knowledge-Based Systems

^{*}Corresponding author

Email addresses: wchen@cse.cuhk.edu.hk (Wang Chen), lipiji.pz@gmail.com (Piji Li), hpchan@um.edu.mo (Hou Pong Chan), king@cse.cuhk.edu.hk (Irwin King)




Figure 1: An example of dialogue summarization. Each complete dialogue line here is regarded as one utterance of the dialogue.

The summary can assist humans to quickly acquire the key points without reading the entire dialogue which may be long and twisted [1]. Therefore, dialogue summarization is a significant research problem and has been widely applied in various applications, such as summarizing meetings [2], medical conversations [3], and customer service dialogues [1].

The lack of suitable benchmark datasets is a long-standing problem in the area of dialogue summarization [4, 5]. To address this problem, Gliwa et al. [6] published the SAMSum dataset, which is a large-scale dialogue summarization dataset with human-annotated summaries. Moreover, they also applied several state-of-the-art news summarization models [7, 8, 9] to solve the dialogue summarization problem and achieved promising results, but they do not propose any new and specific models to this task. However, we observe that dialogue summarization has two important characteristics that are different from news summarization. Simply applying news summarization models on dialogue summarization may lead to a suboptimal solution.

First, a news summary usually focuses on the first few sentences of a news article [7], while a dialogue summary smoothly transits its focus from the beginning to the end of the dialogue. We define the supporting utterances (sen-

Position	SAMSum			CNN/DailyMail		
Range	S1	S2	S3	S1	S2	S3
(0.0, 0.1)	0.15	0.03	0.02	0.34	0.19	0.11
[0.1, 0.2)	0.20	0.07	0.04	0.26	0.23	0.17
[0.2, 0.3)	0.19	0.10	0.06	0.14	0.16	0.15
[0.3, 0.4)	0.12	0.11	0.07	0.07	0.11	0.12
[0.4, 0.5)	0.06	0.10	0.08	0.05	0.08	0.10
[0.5, 0.6)	0.08	0.13	0.12	0.04	0.07	0.09
[0.6, 0.7)	0.07	0.13	0.14	0.03	0.05	0.08
[0.7, 0.8)	0.05	0.10	0.13	0.02	0.04	0.06
[0.8, 0.9)	0.04	0.12	0.17	0.02	0.03	0.06
[0.9, 1.0]	0.04	0.11	0.17	0.03	0.04	0.06
Sum	1	1	1	1	1	1

Table 1: The position distributions of supporting utterances (sentences) of the first three summary sentences in SAMSum (CNN/DailyMail) dataset. "Si" means the *i*-th summary sentence. The first column indicates the relative utterance (sentence) position range. For example, "[0.1, 0.2)" means the range of the first 10%-20% utterances (sentences). The top-2 ratios for each summary sentence are bold.

tences) of a summary sentence as the most informative ones which obtain the highest Jaccard similarities with the summary sentence after removing all the stop-words. We then illustrate the position distribution of supporting utterances (sentences) of the first three summary sentences on the dialogue (news) summarization benchmark in Table 1. It is observed that most of the supporting sentences of the first three summary sentences in the news summarization benchmark CNN/DailyMail [10, 11] appear in the 0%-30% part of the source news input. On the other hand, a dialogue summary in SAMSum smoothly transits the focus from the start to the end of the dialogue. Specifically, the supporting utterances of the first summary sentence (i.e., S1) are mainly distributed on the 10%-30% part of a dialogue, but the supporting utterances of the third summary sentence (i.e., S3) mainly appear in the 80%-100% part. Former (later) summary sentences focus on the former (later) dialogue utterances. We call such a feature as supporting utterance flow.

Second, dialogue summaries usually contain more frequent fact triplets with

a subject-verb-object structure than news summaries. We extract subject-verb-object (SVO) fact triplets from the summaries of both CNN/DailyMail and SAMSum datasets. We find that the summaries of the SAMSum dataset have 0.803 fact triplets per sentence, whereas the summaries of CNN/DailyMail dataset only have 0.697 fact triplets per sentence. Thus, it is desirable to exploit the information of fact triplets in the ground-truth dialogue summaries to help the model learn to predict dialogue summaries with rich and accurate facts.

Motivated by the above observations, we propose a novel dialogue summarization model that explicitly incorporates the supporting utterance flow and subject-verb-object fact triplets in dialogue summaries. Our basic model employs a hierarchical encoder to encode the dialogue and a decoder with a hierarchical attention mechanism to generate the summary. For modeling the supporting utterance flow feature, we propose a supporting utterance flow modeling (SUFM) module. This module consists of an SUFM embedding and an SUFM loss. The SUFM embedding injects the correlation between the utterance position and the summary token position into our model. The SUFM loss encourages our model to smoothly transit the focus from the start to the end of the dialogue and ignore the utterances that have been summarized by formerly generated summary sentences. To incorporate the information of fact triplets, we propose a fact regularization (FR) module. In this module, SVO fact triplets are first extracted from ground-truth summaries by a fact triplet extractor. Then we introduce an FR loss into our training objective, which encourages the generated summary to be factually consistent with the groundtruth summary. Hence, the FR loss helps to boost the factual accuracy of the summaries generated by our model.

Furthermore, we also generate a new dataset from an existing video-based dialogue corpus for dialogue summarization to enrich the benchmarks in this area. Comprehensive experiments are conducted on SAMSum and the newlyintroduced dataset. The results show that our model outperforms multiple state-of-the-art news summarization models on both automatic and human evaluations. Besides, the ablation study indicates the effectiveness of our SUFM and FR modules. We also find that our model can learn the smooth transition of the supporting utterance flow and generate more important facts under the partially-matched metric.

In summary, our main contributions in dialogue summarization are as follows: (1) a novel framework which explicitly models the supporting utterance flow and incorporates the information of fact triplets to improve factual correctness; (2) a new benchmark dataset which can relieve the lack of benchmark datasets in this area and can be utilized by the research community for further studies; (3) the better performance than directly applied state-of-the-art news summarization models on the two dialogue summarization benchmarks.

2. Related Work

Most of existing work on dialogue summarization focuses on summarizing meeting dialogues using the AMI meeting corpus [4]. Early literature of dialogue summarization proposed different extractive methods [12, 13], template-based generation methods [14, 15, 16], and graph-based generation methods [17, 18]. Recently, neural generative models [19, 20] were proposed and they achieved state-of-the-art performance. However, the AMI meeting corpus only has 140 meeting samples, which is too small to adequately reflect the data distribution.

To address this limitation, various work developed new and large datasets for dialogue summarization like [5, 21, 22]. Nevertheless, the summaries from these datasets are either too short and general to show all the key points of the dialogue or not human-annotated, thus lacking fluency and coherence. Although time-consuming and costly, human-annotating is still the best way to annotate the summary of dialogue when preparing the benchmark dataset. Therefore, Liu et al. [1] collected a large-scale dialogue summarization dataset for customer service by human-annotating, but this dataset is not public.

Lately, Gliwa et al. [6] released a public, large-scale, and human-annotated dialogue summarization dataset SAMSum. The summaries of the messengerlike dialogues are annotated by language experts. Gliwa et al. [6] evaluated plenty of news summarization models on this dataset, but they did not propose any new model specific to dialogue summarization. Feng et al. [23] incorporated the commonsense knowledge when summarizing dialogues. Chen and Yang [24] considered the conversation structure and designed a multi-view sequence-tosequence model for this task. Zhao et al. [25] utilized the graph structures and topic words to improve the performance. However, these previous work ignored the specific features of dialogue summarization like supporting utterance flow and a higher frequency of SVO fact triplets in summaries. Thus, in this work, we propose an SUFM module which is inspired by Gao et al. [26] to explicitly model supporting utterance flow and an FR module to utilize the information of fact triplets and improve the factual accuracy of generated summaries. Moreover, we also introduce a new human-annotated dataset to mitigate the lack of highquality benchmarks in this area.

3. Our Model

We formally define the dialogue summarization problem as follows. Given a dialogue context $\tilde{\mathbf{X}}$, the goal is to generate the summary \mathbf{y} of the dialogue. The dialogue context is a sequence of utterances, i.e., $\tilde{\mathbf{X}} = [\mathbf{x}_1, ..., \mathbf{x}_i, ..., \mathbf{x}_{L_{\tilde{\mathbf{X}}}}]$ where \mathbf{x}_i is the *i*-th utterance and $L_{\tilde{\mathbf{X}}}$ is the number of utterances of dialogue $\tilde{\mathbf{X}}$. Each utterance \mathbf{x}_i is a sequence of tokens, i.e., $\mathbf{x}_i = [x_{i,1}, ..., x_{i,j}, ..., x_{i,L_{\mathbf{x}_i}}]$ where $x_{i,j}$ is the *j*-th token of \mathbf{x}_i and $L_{\mathbf{x}_i}$ is the number of tokens of \mathbf{x}_i . Similarly, the summary $\mathbf{y} = [y_1, ..., y_t, ..., y_{L_{\mathbf{x}}}]$ is also a sequence with $L_{\mathbf{y}}$ tokens.

Our full model is illustrated in Figure 2. Our model consists of three parts: (1) the basic model with a hierarchical encoder and a decoder with hierarchical attention; (2) the supporting utterance flow modeling (SUFM) module; (3) the fact regularization (FR) module.

Our SUFM module is composed of a SUFM embedding and a SUFM loss aiming at helping the basic model smoothly transit its focus from the beginning to the end of the dialogue. The SUFM embedding is denoted as "SUFM Emb.s" in Figure 2 to distinguish it from the regular token embedding. It is

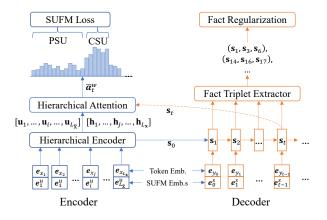


Figure 2: Overall framework of our model. The "SUFM Loss" and "SUFM Emb.s" compose our SUFM module. The "Fact Triplet Extractor" and "Fact Regularization" compose of our fact regularization module. \mathbf{e}_i^u is the position embedding of the *i*-th dialogue utterance. \mathbf{e}_i^s is the position embedding of the *t*-th summary token. \mathbf{u}_i is the hidden representation of the *i*-th utterance. \mathbf{h}_j is the hidden representation of the *j*-th token of the dialogue. $\bar{\alpha}_t^w$ is the rescaled word-level attention scores of dialogue tokens. "PSU" and "CSU" means the supporting utterances of the previous summary sentences and the current summary sentence respectively.

incorporated into the encoding and decoding process of the basic model for providing a word-level alignment between the generated summary tokens and the dialogue utterances. The SUFM loss is utilized during the training stage to provide sentence-level alignment between the summary sentences and the dialogue utterances. The FR module is a regularization loss incorporated in the training stage to help our model improve factual correctness when generating summaries. We introduce the basic model first and then the SUFM and FR modules.

3.1. Basic Model

3.1.1. Hierarchical Encoder

The hierarchical encoder converts the dialogue into two-level hidden representations. We append a separator token "|" to each utterance \mathbf{x}_i and denote the new one as \mathbf{x}_i^* . Then, we concatenate all the utterances together as the source input \mathbf{x} of our model where $\mathbf{x} = [x_1, ..., x_j, ..., x_{L_{\mathbf{x}}}]$ and $L_{\mathbf{x}} = \sum_i (L_{\mathbf{x}_i} + 1)$. We map each token x_j into a hidden vector $\mathbf{e}_{x_j} \in \mathbb{R}^{d_e}$ via a token embedding layer. Then, we employ a bi-directional Gated Recurrent Unit (GRU) [27] encoder layer to learn the word-level representations $[\mathbf{h}_1, ..., \mathbf{h}_j, ..., \mathbf{h}_{L_{\mathbf{x}}}]$ where $\mathbf{h}_j \in \mathbb{R}^d$. After that, an average pooling layer with dropout is applied to each utterance and the obtained vectors are input into another bi-directional GRU layer to learn the utterance-level representations $[\mathbf{u}_1, ..., \mathbf{u}_i, ..., \mathbf{u}_{L_{\mathbf{x}}}]$ where $\mathbf{u}_i \in \mathbb{R}^d$. We concatenate the last forward and backward hidden states (i.e., $[\overrightarrow{\mathbf{u}}_{L_{\mathbf{x}}}; \overleftarrow{\mathbf{u}}_1] \in \mathbb{R}^d)$ as the global representation of the whole dialogue. The " $[\cdot; \cdot]$ " denotes concatenation.

3.1.2. Decoder with Hierarchical Attention

Based on the learned word-level, utterance-level, and global representations of the dialogue, the decoder generates an output summary $\mathbf{y} = [y_1, ..., y_t, ..., y_{L_y}]$ token by token. We employ a unidirectional GRU layer as the decoder.

First, the decoder updates its hidden state: $\mathbf{s}_t = \text{GRU}(\mathbf{e}_{y_{t-1}}, \mathbf{s}_{t-1})$, where $\mathbf{e}_{y_{t-1}} \in \mathbb{R}^{d_e}$ is the embedding vector of y_{t-1} and $\mathbf{s}_t \in \mathbb{R}^d, t = 1, ..., L_{\mathbf{y}}$. \mathbf{e}_{y_0} is the embedding of the start token and $\mathbf{s}_0 = [\overrightarrow{\mathbf{u}}_{L_{\mathbf{x}}}; \overleftarrow{\mathbf{u}}_1]$.

Then, we use a hierarchical attention mechanism to gather dialogue information from two levels. The utterance-level attention is as follows:

$$\beta_{t,i}^{u} = (\mathbf{v}^{u})^{T} \tanh(\mathbf{W}_{1}^{u} \mathbf{s}_{t} + \mathbf{W}_{2}^{u} \mathbf{u}_{i} + \mathbf{b}^{u}), \qquad (1)$$

$$\alpha_{t,i}^{u} = \exp(\beta_{t,i}^{u}) / \sum_{k=1}^{L_{\mathbf{X}}} \exp(\beta_{t,k}), \qquad (2)$$

$$\mathbf{c}_t^u = \sum_{i=1}^{L_{\mathbf{\bar{X}}}} \alpha_{t,i}^u \mathbf{u}_i,\tag{3}$$

where the superscript "u" means utterance level and $\mathbf{v}^u \in \mathbb{R}^d$ is a trainable vector. $\alpha_{t,i}^u$ is the utterance-level attention score of \mathbf{x}_i and $\mathbf{c}_t^u \in \mathbb{R}^d$ is the aggregated utterance-level contextual information. In this paper, \mathbf{W} and \mathbf{b} are used to denote a projection matrix and a bias vector. In the word-level attention, the initial word-level attention score of the *j*-th token (i.e., $\alpha_{t,j}^w$) is computed like $\alpha_{t,i}^{u}$ but using another set of parameters and replacing \mathbf{u}_{i} with \mathbf{h}_{j} . Besides, we rescale each $\alpha_{t,j}^{w}$ by the utterance-level attention score of the utterance that x_{j} belongs to. After normalization, we obtain the rescaled word-level attention score and denote it as $\bar{\alpha}_{t,j}^{w}$. The purpose of the rescaling is to provide utterancelevel guidance when performing word-level attention. We utilize $\bar{\alpha}_{t,j}^{w}$ to gather word-level contextual vector $\mathbf{c}_{t}^{w} = \sum_{j=1}^{L_{\mathbf{x}}} \bar{\alpha}_{t,j}^{w} \mathbf{h}_{j}$. After gathering \mathbf{c}_{t}^{w} and \mathbf{c}_{t}^{u} , we merge them together with the current decoder state via a MLP layer with dropout: $\bar{\mathbf{s}}_{t} = \text{Dropout}(\mathbf{W}^{m}[\mathbf{s}_{t}; \mathbf{c}_{t}^{w}] + \mathbf{b}^{m}, r)$, where r is the dropout ratio.

Finally, we utilize the merged state $\bar{\mathbf{s}}_t$ to predict the probability distribution of the current summary token. The copy mechanism [7] is incorporated in this stage: $P(y_t) = (1 - g_t)P_{\mathcal{V}}(y_t) + g_tP_{\mathcal{X}}(y_t)$, where $g_t = \text{sigmoid}(\mathbf{W}^g \bar{\mathbf{s}}_t + b^g) \in$ \mathbb{R} is the copy gate, $P_{\mathcal{V}}(y_t) = \text{softmax}(\mathbf{W}^{\mathcal{V}} \bar{\mathbf{s}}_t + \mathbf{b}^{\mathcal{V}}) \in \mathbb{R}^{|\mathcal{V}|}$ is the probability distribution over the predefined vocabulary \mathcal{V} , $P_{\mathcal{X}}(y_t) = \sum_{j:x_j=y_t} \bar{\alpha}_{t,j}^w \in \mathbb{R}^{|\mathcal{X}|}$ is the copy probabilities over \mathcal{X} which is a set of all the tokens appeared in the source input \mathbf{x} , $P(y_t) \in \mathbb{R}^{|\mathcal{V} \cup \mathcal{X}|}$ is the final predicted probability distribution. We set $P_{\mathcal{V}}(y_t) = 0$ if $y_t \notin \mathcal{V}$. Similarly, we set $P_{\mathcal{X}}(y_t) = 0$ if $y_t \notin \mathcal{X}$.

We apply a typical negative log-likelihood loss as the generation loss of our model:

$$l_G = -\sum_{t=1}^{L_y} \log P(y_t | y_1, ..., y_{t-1}; \mathbf{x}; \mathcal{F}),$$
(4)

where "G" means generation. \mathcal{F} is a set of other features that can be incorporated into the model. For our basic model, \mathcal{F} is empty.

3.2. Supporting Utterance Flow Modeling

Our supporting utterance flow modeling (SUFM) module aims at explicitly encouraging our model to learn a smooth focus transition from the beginning to the end of the dialogue when generating the summary. Our SUFM module consists of an SUFM embedding and an SUFM loss.

SUFM Embedding. We utilize the SUFM embedding to indicate the correlation between the utterance position and the summary token position. It consists of two embedding layers, i.e., an utterance position embedding layer for the dialogue input and a position embedding layer for the summary output.

For the input token x_j , the utterance position embedding layer maps the index of the utterance that the token x_j belongs to, i.e., $i : x_j \in \mathbf{x}_i^*$ to a hidden vector $\mathbf{e}_i^u \in \mathbb{R}^{d_{up}}$. Then, \mathbf{e}_i^u is concatenated with the token embedding of x_j , i.e., \mathbf{e}_{x_j} as an input to the encoder. That means the original encoder input \mathbf{e}_{x_j} is replaced with $[\mathbf{e}_{x_j}; \mathbf{e}_i^u]$.

For each generated summary token y_{t-1} , the token position t-1 is converted to a embedding vector $\mathbf{e}_{t-1}^s \in \mathbb{R}^{d_{sp}}$ through the summary token position embedding layer. After that, \mathbf{e}_{t-1}^s is concatenated with $\mathbf{e}_{y_{t-1}}$ and then fed into the decoder, i.e., $\mathbf{e}_{y_{t-1}}$ is replaced with $[\mathbf{e}_{y_{t-1}}; \mathbf{e}_{t-1}^s]$ as the decoder input. The SUFM embedding provides a word-level alignment between the generated summary tokens and the dialogue utterances.

SUFM Loss. Besides the word-level alignment, we also design an SUFM loss to provide the sentence-level alignment between the summary sentences and the input utterances, which further encourages the model to smoothly transit its focus on the input dialogue. As we defined before, the supporting utterances are the most informative ones for a summary sentence. We calculate the Jaccard similarity of the non-stop-word sets between a summary sentence and each dialogue utterance. We select the top-N utterances as the supporting utterances of the summary sentence. The selection is based on the similarity scores and a similarity threshold. For each summary sentence, we will compute an SUFM loss. Using the k-th summary sentence as an example, we denote the current summary sentence as CSS_k , the supporting utterances of the current summary sentence as PSU_k . Our SUFM loss consists of two kinds of losses: l_{CSU_k} and l_{PSU_k} . The l_{CSU_k} loss prompts our model to focus on the supporting utterances of the current summary sentence and is defined as:

$$l_{CSU_k} = -\log(\frac{\sum_{t:y_t \in CSS_k} \sum_{j:x_j \in CSU_k} \bar{\alpha}^w_{t,j}}{\sum_{t:y_t \in CSS_k} \sum_j \bar{\alpha}^w_{t,j}}),\tag{5}$$

where $\bar{\alpha}_{t,j}^{w}$ is the final word-level attention score of each dialogue token.

The l_{PSU_k} loss encourages our model to ignore the supporting utterances of previous summary sentences when generating the current summary sentence. We define it as:

$$l_{PSU_k} = -\log(1 - \frac{\sum_{t:y_t \in CSS_k} \sum_{j:x_j \in PSU_k} \bar{\alpha}_{t,j}^w}{\sum_{t:y_t \in CSS_k} \sum_j \bar{\alpha}_{t,j}^w}).$$
(6)

Then, we obtain $\lambda_1 l_{CSU_k} + \lambda_2 l_{PSU_k}$ as the SUFM loss of the k-th summary sentence, where λ_1 and λ_2 are hyperparameters. Consequently, we can get the total SUFM loss of a dialogue summary:

$$l_{SUFM} = \sum_{k=1}^{n} (\lambda_1 l_{CSU_k} + \lambda_2 l_{PSU_k}), \tag{7}$$

where n is the number of sentences of \mathbf{y} .

3.3. Fact Regularization

In the fact regularization (FR) module, we first utilize a fact triplet extractor to extract fact triplets from the gold summary and then apply a regularization term in the training objective to help the model improve factual correctness when producing summaries. The fact extractor is based on the dependency parsing of each summary sentence. We engage the $spacy^1$ package to parse each summary sentence. After that, we extract the subject, the root verb, and the object tokens as a fact triplet (subject, verb, object) for the corresponding summary sentence. Because the dependency parser is not absolutely precise, we sometimes cannot extract a complete subject-verb-object triplet from the given sentence. For such a case, we will skip this sentence to improve the accuracy of the extracted triplets from the summary. Based on the extracted fact triplets, we propose a regularization term which is inspired by the widely-known knowledge embedding approach TransE [28]. We assume that given the dialogue input, in the hidden representation space, summation of the subject and the verb should be close to the object as much as possible, i.e., $\mathbf{s}_{subject} + \mathbf{s}_{verb} \approx \mathbf{s}_{object}$.

¹https://pypi.org/project/spacy/2.1.0/

Consequently, based on the decoder hidden states \mathbf{s}_i where $i = 1, ..., L_y$, we introduce a TransE regularization for the extracted facts:

$$l_{FR} = \lambda_3 \sum_{k=1}^{m} (1 - \cos(\mathbf{s}_{subj_k} + \mathbf{s}_{verb_k}, \mathbf{s}_{obj_k})), \tag{8}$$

where m is the total number of fact tuples extracted from the summary and k indicates the k-th fact tuple. λ_3 is the weight hyperparameter. "subj_k", "verb_k", and "obj_k" are indexes of the k-th fact tuple's subject, verb, and object. We use the hidden states of the decoder to compute l_{FR} since each summary token is generated based on its corresponding decoder hidden state. Therefore, each decoder's hidden state can be regarded as the dialogue-aware hidden representation of the generated summary token.

3.4. Training

Taking all the components into account, we use a joint loss to train our full model: $l = l_G + l_{SUFM} + l_{FR}$, where λ_1 , λ_2 in l_{SUFM} and λ_3 in l_{FR} are finetuned on the validation dataset. For our full model, the SUFM embedding is included in the feature set \mathcal{F} in l_G .

4. Experiment Setup

The implementation² of our full model is based on the PyTorch [29] version of OpenNMT (ONMT) system [30]. Experiments of all neural-based models are repeated with three different random seeds for different parameter initialization. The averaged results from these random seeds are reported.

4.1. Datasets

Our experiments are conducted on two dialogue summarization datasets (the detailed statistics are shown in Table 2.):

 $^{^2\}mathrm{The}$ source code is released at https://github.com/Chen-Wang-CUHK/DialSum-with-SUFM-and-FR

Dataset	Train	Valid	Test	Ave.U	Ave.DL	Ave.SL
SAMSum	14,732	818	819	11.1	126.7	23.5
AVSD-SUM	8,729	1,000	1,000	18.7	182.4	24.0

Table 2: Statistics of datasets. "Ave.U" is the averaged utterance number per dialogue. "Ave.DL" means the averaged dialogue length (i.e., the number of tokens). "Ave.SL" is the averaged summary length.

- SAMSum [6]. It is the first large scale, human-annotated, and public dialogue summarization dataset. There are 14,732 data examples for training, 818 for validation, and 819 for testing.
- AVSD-SUM³. We generate this dataset from the existing video-grounded dialogue dataset *DSTC7-AVSD* [31] to enrich the benchmarks of the dialogue summarization research area. In *DSTC7-AVSD*, a dialogue is generated by two human annotators based on a Charades video [32]. After finishing the dialogue, one of the annotators summarizes the dialogue into a summary. We utilize the dialogue-summary pairs from *DSTC7-AVSD* to build a new dialogue summarization dataset *AVSD-SUM*. We filter out the data examples where the token number of the dialogue is less than 15 or the token number of the summary is less than 5. Finally, we get 10,729 data examples. We randomly split 8,729 for training, 1,000 for validation, and 1,000 for testing.

5. Implementation Details

Preprocessing. We lowercase all the characters of dialogues and summaries. Then, we tokenize them into tokens using the *spacy* package.

Model. The maximum size of the predefined vocabulary \mathcal{V} is set as 50,000 and is shared between the encoder and decoder. If the vocabulary size of the dataset is smaller than 50,000, we include all the tokens. Otherwise, we select 50,000 tokens with the highest token frequencies as the vocabulary. The summaries

 $^{^{3}\}mathrm{The}$ preprocessed dataset is also released at https://github.com/Chen-Wang-CUHK/DialSum-with-SUFM-and-FR

and the dialogues share the same vocabulary. We set both the token embedding size d_e and the hidden size d as 300. The utterance position embedding size d_{up} and the summary position embedding size d_{sp} are set as $\lfloor V_f^{0.7} \rfloor$ where V_f is the vocabulary size of the utterance position feature or the vocabulary size of the summary token position feature correspondingly. The token embedding is initialized by the pre-trained *GloVe* [33] token embedding and then finetuned through training. The coverage percentage of *GloVe* on the vocabularies of SAMSum and AVSD-SUM are 91.9% and 91.1% respectively. We initialize the hidden states of the encoder layers with zeros. In the training stage, we randomly initialize all the trainable parameters using a uniform distribution in [-0.1, 0.1].

Loss. When selecting the supporting utterances of each summary sentence, we set the selection number as 2 (i.e., N=2) and the Jaccard similarity threshold as 0.15. After fine-tuning on the validation datasets utilizing grid search on [0.1, 0.3, 1.0, 3.0], we finally set $\lambda_1 = 0.3$ in Eq.(7), $\lambda_2 = 1.0$ in Eq.(7), $\lambda_3 = 0.3$ in Eq.(8) for SAMSum dataset and $\lambda_1 = 0.1$, $\lambda_2 = 1.0$, $\lambda_3 = 0.3$ for AVSD-SUM dataset.

Training. We set batch size as 32, initial learning rate as 0.001, and max gradient norm as 1.0. We set the dropout ratio r as 0.2. Adam [34] is used as our optimizer. The learning rate decays to half if the perplexity on the validation set stops decreasing. Early stopping is applied when training.

Testing. When testing, we set beam size as 5. The minimum and maximum decoding lengths are set as 15 and 100 separately. Repeated 2-grams are blocked [35]. We set α for length penalty [36] as 0.9 and β for summary coverage penalty [36] as 5.

5.1. Baseline Models and Evaluation Metrics

For a comprehensive evaluation, we choose the following methods including both extractive and abstractive ones as our baselines:

• Extractive baselines: LONGEST-3 [6] selects the longest 3 utterances as

the summary. **LexRank** [37] extracts important utterances using a graphbased method. **BertSumExt** [38] utilizes a BERT-based encoder to encode utterances and then performs sequence labeling process to extract important dialogue utterances. Following Gliwa et al. [6], we use these extractive baselines to extract utterances from the dialogue to compose a summary, where the maximum number of selected utterances is set to 3.

Abstractive baselines: Fast Abs RL [8] first extracts salient utterances and then rewrites the extracted utterances abstractively. Fast Abs RL Enhanced [6] is an extension of *Fast Abs RL* by appending the names of other speakers at the end of each utterance. DynamicConv [9] is a dynamic convolution based sequence-to-sequence framework. ONMT-C.Transformer [39] is the OpenNMT [30] (ONMT) implemented transformer framework with copy mechanism. ONMT-PGNet [7] is the OpenNMT implemented pointer generator. ONMT-PGNet + GloVe is an extension of *ONMT-PGNet* by using GloVe [33] to initialize the embedding matrix. BertSumExtAbs [38] fine-tunes a BERT encoder on the extractive summarization task first and then combines the BERT encoder with a transformer-based decoder to learn generating summaries abstractively.

We also conduct ablation studies to evaluate the effectiveness of our newlydesigned modules. We use **-SUFM** and **-FR** to respectively represent removing the SUFM module and the FR module from our full model.

When testing, all the ONMT-implemented models use the same testing setting as our model. For other models, we use the default testing settings but with the following adaptations. The beam size is set as 5. The minimum and maximum decoding lengths are set as 15 and 100, respectively. The only exception is that the *Fast Abs RL* and *Fast Abs RL Enhanced* cannot limit the minimum length of the generated summary since there is no such an option when inference. But we also set the maximum number of selected utterances of these two methods as 3 in the extraction stage.

For evaluation metrics, we employ the popular standard ROUGE [40] metric

Model	SAMSum			AVSD-SUM		
	R-1	R-2	R-L	R-1	R-2	R-L
LONGEST-3	$31.60\pm.00^*$	$9.91\pm.00^*$	$27.26\pm.00^*$	$34.31\pm.00^*$	$14.79\pm.00^*$	$28.97\pm.00^*$
LexRank	$23.05\pm.00^*$	$4.60\pm.00^*$	$20.45\pm.00^*$	$31.50\pm.00^*$	$12.68\pm.00^*$	$26.17\pm.00^*$
BertSumExt	$37.00\pm.14^*$	$13.08\pm.10^*$	$34.52\pm.14^*$	$45.29\pm.12^*$	$21.60\pm.10^*$	$40.74\pm.09^*$
Fast Abs RL	$40.14\pm.34^*$	$16.54\pm.23^*$	$38.38\pm.40^*$	$47.42\pm.38^*$	$22.33\pm.07^*$	$43.17\pm.29^*$
Fast Abs RL Enhanced	$40.66\pm.72^*$	$16.78\pm.59^*$	$38.34\pm.96^*$	N/A	N/A	N/A
DynamicConv	$35.95\pm.77^*$	$14.08\pm.55^*$	$33.23\pm.44^*$	$51.65\pm.42^*$	$25.14\pm.28^*$	$46.74\pm.39^*$
ONMT-C.Transformer	$37.69\pm.37^*$	$11.29\pm.22^*$	$34.05\pm.15^*$	$48.54\pm.31^*$	$20.79\pm.15^*$	$42.76\pm.27^*$
ONMT-PGNet	$40.94\pm.10^*$	$16.71\pm.09^*$	$37.86\pm.14^*$	$53.35 \pm .39$	$27.94\pm.27^*$	$48.36\pm.30^*$
${\rm ONMT}\text{-}{\rm PGNet}+{\rm GloVe}$	$42.28\pm.09^*$	$17.90\pm.34^*$	$39.11\pm.22^*$	$53.65\pm.07^*$	$28.26\pm.11^*$	$48.82\pm.18^*$
BertSumExtAbs	$40.75\pm.42^*$	$18.01\pm.29^*$	$37.99\pm.32^*$	$53.78 \pm .36$	$27.32\pm.28^*$	$48.91\pm.26^*$
Our Model	$\textbf{42.85} \pm \textbf{.17}$	$\textbf{18.59} \pm \textbf{.24}$	$\textbf{39.84} \pm \textbf{.13}$	$\textbf{54.38} \pm \textbf{.11}$	$\textbf{28.95} \pm \textbf{.05}$	$\textbf{49.54} \pm \textbf{.10}$
-SUFM	$42.45\pm.27$	$18.17\pm.31$	$39.45\pm.32$	$54.17 \pm .15$	$28.56\pm.28$	$49.32\pm.13$
-FR	$42.72 \pm .08$	$18.33 \pm .06$	$39.73 \pm .06$	$53.94 \pm .24$	$28.52 \pm .31$	$49.11\pm.31$

Table 3: ROUGE scores of all the models on SAMSum and AVSD-SUM datasets. The best results are bold. Note that the implementation of our model is based on the implementation of ONMT-PGNet+GloVe. The "*" indicates our model significantly (paired t-test, p < 0.05) outperforms the corresponding baseline.

with stemming to evaluate all the methods. Similar to Gliwa et al. [6], we report the F_1 scores of ROUGE-1, ROUGE-2, and ROUGE-L. For simplicity, we use R-1, R-2, and R-L to represent these scores. All the rouge scores are computed through py-rouge⁴.

6. Results and Analysis

6.1. Main Results

The ROUGE scores of all the models on SAMSum and AVSD-SUM datasets are displayed in Table 3. We find that our model consistently outperforms all the baselines on both datasets, which indicates the superiority of our model. We also observe that the ONMT-PGNet-GloVe outperforms the BERT-based models (i.e., BertSumExt and BertSumExtAbs) on most cases. This is the main reason that we choose ONMT-PGNet-GloVe as the implementation basis of our model. The Fast Abs RL Enhanced method cannot be applied to the AVSD-SUM dataset because there is no information about the speakers' names in

⁴https://pypi.org/project/py-rouge/

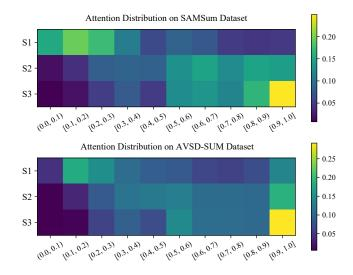


Figure 3: The averaged attention distribution of our full model on SAMSum and AVSD-SUM testing datasets. "Si" is the *i*-th generated summary sentence. The horizontal axis indicates the relative utterance position e.g., "[0.1, 0.2)" means the range of the first 10%-20% utterances.

this dataset. Besides, we also note the decreasing of the ROUGE scores after removing either the SUFM module or the FR module, which shows the effectiveness of these modules. We also see that there is a large performance gap between the extractive methods like BertSumExt and the abstractive methods like BertSumExtAbs, which is much different from the news summarization task where BertSumExt achieves higher ROUGE scores than BertSumExtAbs. This means dialogue summaries are much more abstractive than news summaries and extracting several utterances from the dialogue as the summary is not effective.

6.2. SUFM Analysis

We also study whether our full model can smoothly transit its focus from the start to the end of the dialogue when generating a summary. To evaluate such capacity, we display the averaged attention distribution of each generated summary sentence over the relative utterance position range in Figure 3.

From this figure, we can find that the first generated summary sentence S1 of both datasets mainly focuses on the former part of the dialogue. The second

Model	SAMSum	AVSD-SUM	
Model	F_1	F_1	
LONGEST-3	$6.10\pm.00^*$	$13.20\pm.00^*$	
LexRank	$3.00\pm.00^*$	$13.80\pm.00^*$	
BertSumExt	$8.07\pm0.21^*$	$23.13\pm.32^*$	
Fast Abs RL	21.10 ± 1.44	$26.77\pm.35^*$	
Fast Abs RL Enhanced	21.47 ± 1.58	N/A	
DynamicConv	$18.77\pm.38^*$	$34.93\pm.96$	
ONMT-C.Transformer	$15.23\pm.15^*$	$28.40 \pm 1.21^*$	
ONMT-PGNet	$19.77\pm.85$	$33.20\pm.26^*$	
ONMT-PGNet + GloVe	21.73 ± 1.27	$33.90\pm.46^*$	
BertSumExtAbs	$\underline{21.80\pm.17}$	$\textbf{35.73} \pm \textbf{.51}$	
Our Model	$\textbf{22.30} \pm \textbf{.90}$	$\underline{35.47 \pm .47}$	
-SUFM	$21.53\pm.50$	$34.47\pm.61$	
-FR	$21.40\pm.30$	$34.50\pm.90$	

Table 4: The F_1 scores of fact triplet matching. The best results are bold and the second-best results are underlined. The "*" indicates our model significantly (paired t-test, p < 0.05) outperforms the corresponding baseline.

generated sentence S2 of the SAMSum dataset mostly focuses on the 50%-100% part of the dialogue. The generated S2 of AVSD-SUM dataset focuses on 30%-60% part and 90%-100% part of the dialogue. The third generated sentence S3 of both datasets mostly focuses on the ending part of the dialogue. Therefore, we can observe an explicit attention transition from the start to the end of the dialogue, which manifests our full model can effectively capture the supporting utterance flow information. We also note that the generated S2 of both datasets obtains a high attention score on the 90%-100% range. The reason is that most of the generated summaries of these two testing datasets (over 77% on SAMSum, over 66% on AVSD) only contain two sentences, which means S2 is the last sentence of most summaries. Thus, S2 may pay high attention to the ending part of the dialogue.

6.3. Fact Triplet Matching

In this section, we evaluate how many fact triplets extracted from the generated summaries are matched with gold fact triplets (i.e., precision) and how many gold triplets are covered by the predicted fact triplets (i.e., recall). To achieve such a goal, we compute the micro-averaged F_1 score between the predicted fact triplets from the generated summaries and the gold fact triplets from the gold summaries. When calculating the score, we regard two fact triplets are (partially) matched if the number of the overlapped components is at least two. The results are listed in Table 4.

From this table, we find that our model outperforms almost all the baselines on both datasets, which indicates that our model is more effective in predicting important facts from the dialogue. We also note that our model gets slightly lower F_1 scores than BertSumExtAbs on AVSD-SUM. One potential reason is that BertSumExtAbs utilizes the pre-trained encoder BERT [41] in its encoding process, but we do not incorporate it. We leave incorporating BERT into our model as future work. From the table, we also see that after removing the fact regularization module (i.e., -FR), the F_1 score drops as we anticipated. Another interesting finding is that our SUFM module is also helpful in predicting more accurate facts. The possible reason is that it helps the model transit the focus from the beginning to the end of the dialogue and improves the chance to predict the crucial facts that are located in different parts of the dialogue.

6.4. Human Evaluation

We randomly select 50 examples from SAMSum to conduct human evaluation. The generated summaries from humans (i.e., the gold summaries), ONMT-PGNet + GloVe, BertSumExtAbs, and our model are evaluated by three human raters. Each rater reads the dialogue of each example and then scores the generated summaries with a rating scale from 1 (worst) to 5 (best) on the following three aspects: (1) **Grammaticality** assesses how fluent and grammatical the summary is. (2) **Informativeness** measures how much salient information the summary contains. It can also reflect how many important facts are correctly

Model	Grammaticality	Informativeness	Coherence
ONMT-PGNet + GloVe	3.83	2.76	3.32
BertSumExtAbs	3.96	2.65	3.37
Our Model	4.08	2.95	3.55
Gold	4.65	4.54	4.59

Table 5: The human evaluation results.

predicted in the generated summary. (3) **Coherence** evaluates whether the summary presents content in a coherent order. The averaged results are listed in Table 5. We note that a large margin exists between the gold summaries and model generated summaries on these three aspects, which indicates there is still a large distance to produce grammatical, informative, and coherent summaries automatically. We also find that based on the human evaluation, our model still consistently outperforms these two state-of-the-art baselines.

7. Conclusion

In this paper, we introduce a new dialogue summarization model that incorporates two newly introduced modules: the SUFM module and the FR module. The SUFM module helps our model smoothly transit its focus from the beginning to the end of the dialogue. The FR module helps our model improve factual correctness when generating summaries. Besides a new model, we also introduce a new dataset to enrich the benchmarks of this community. Extensive experiments show the effectiveness of our proposed model. One meaningful future direction is to investigate how to effectively incorporate the pre-trained encoder like BERT into our model and fine-tune it.

Acknowledgements

The work described in this paper was partially supported by the National Key Research and Development Program of China (No. 2018AAA0100204) and the Research Grants Council of the Hong Kong Special Administrative Region, China (CUHK 2410021, Research Impact Fund, R5034-18).

References

- [1] C. Liu, P. Wang, J. Xu, Z. Li, J. Ye, Automatic dialogue summary generation for customer service, in: Proceedings of the 25th ACM SIGKDD International Conference on Knowledge Discovery & Data Mining, KDD 2019, Anchorage, AK, USA, August 4-8, 2019, ACM, 2019, pp. 1957–1965. doi:10.1145/3292500.3330683.
 URL https://doi.org/10.1145/3292500.3330683
- M. Li, L. Zhang, H. Ji, R. J. Radke, Keep meeting summaries on topic: Abstractive multi-modal meeting summarization, in: Proceedings of the 57th Conference of the Association for Computational Linguistics, ACL 2019, Florence, Italy, July 28- August 2, 2019, Volume 1: Long Papers, Association for Computational Linguistics, 2019, pp. 2190–2196. doi:10. 18653/v1/p19-1210.

URL https://doi.org/10.18653/v1/p19-1210

[3] Z. Liu, A. Ng, S. L. S. Guang, A. T. Aw, N. F. Chen, Topic-aware pointergenerator networks for summarizing spoken conversations, in: IEEE Automatic Speech Recognition and Understanding Workshop, ASRU 2019, Singapore, December 14-18, 2019, IEEE, 2019, pp. 814–821. doi:10.1109/ ASRU46091.2019.9003764.

URL https://doi.org/10.1109/ASRU46091.2019.9003764

[4] J. Carletta, S. Ashby, S. Bourban, M. Flynn, M. Guillemot, T. Hain, J. Kadlec, V. Karaiskos, W. Kraaij, M. Kronenthal, G. Lathoud, M. Lincoln, A. Lisowska, I. McCowan, W. Post, D. Reidsma, P. Wellner, The AMI meeting corpus: A pre-announcement, in: Machine Learning for Multimodal Interaction, Second International Workshop, MLMI 2005, Edinburgh, UK, July 11-13, 2005, Revised Selected Papers, Vol. 3869 of Lecture Notes in Computer Science, Springer, 2005, pp. 28–39. doi: 10.1007/11677482_3.

URL https://doi.org/10.1007/11677482_3

- [5] C. Goo, Y. Chen, Abstractive dialogue summarization with sentence-gated modeling optimized by dialogue acts, in: 2018 IEEE Spoken Language Technology Workshop, SLT 2018, Athens, Greece, December 18-21, 2018, IEEE, 2018, pp. 735-742. doi:10.1109/SLT.2018.8639531.
 URL https://doi.org/10.1109/SLT.2018.8639531
- [6] B. Gliwa, I. Mochol, M. Biesek, A. Wawer, SAMSum corpus: A humanannotated dialogue dataset for abstractive summarization, in: Proceedings of the 2nd Workshop on New Frontiers in Summarization, Association for Computational Linguistics, Hong Kong, China, 2019, pp. 70–79. doi: 10.18653/v1/D19-5409.

URL https://www.aclweb.org/anthology/D19-5409

- [7] A. See, P. J. Liu, C. D. Manning, Get to the point: Summarization with pointer-generator networks, in: Proceedings of the 55th Annual Meeting of the Association for Computational Linguistics (Volume 1: Long Papers), Association for Computational Linguistics, Vancouver, Canada, 2017, pp. 1073-1083. doi:10.18653/v1/P17-1099. URL https://www.aclweb.org/anthology/P17-1099
- [8] Y.-C. Chen, M. Bansal, Fast abstractive summarization with reinforceselected sentence rewriting, in: Proceedings of the 56th Annual Meeting of the Association for Computational Linguistics (Volume 1: Long Papers), Association for Computational Linguistics, Melbourne, Australia, 2018, pp. 675-686. doi:10.18653/v1/P18-1063. URL https://www.aclweb.org/anthology/P18-1063
- [9] F. Wu, A. Fan, A. Baevski, Y. N. Dauphin, M. Auli, Pay less attention with lightweight and dynamic convolutions, in: 7th International Conference on Learning Representations, ICLR 2019, New Orleans, LA, USA, May 6-9, 2019, OpenReview.net, 2019.
 UDL https://www.net.com/openreview.net/forum?ii.d. Chellelb 004.X

URL https://openreview.net/forum?id=SkVhlh09tX

- [10] K. M. Hermann, T. Kociský, E. Grefenstette, L. Espeholt, W. Kay, M. Suleyman, P. Blunsom, Teaching machines to read and comprehend, in: Advances in Neural Information Processing Systems 28: Annual Conference on Neural Information Processing Systems 2015, December 7-12, 2015, Montreal, Quebec, Canada, 2015, pp. 1693–1701.
- [11] R. Nallapati, B. Zhou, C. N. dos Santos, Ç. Gülçehre, B. Xiang, Abstractive text summarization using sequence-to-sequence rnns and beyond, in: Proceedings of the 20th SIGNLL Conference on Computational Natural Language Learning, CoNLL 2016, Berlin, Germany, August 11-12, 2016, ACL, 2016, pp. 280–290. doi:10.18653/v1/k16-1028. URL https://doi.org/10.18653/v1/k16-1028
- S. Xie, Y. Liu, H. Lin, Evaluating the effectiveness of features and sampling in extractive meeting summarization, in: 2008 IEEE Spoken Language Technology Workshop, SLT 2008, Goa, India, December 15-19, 2008, IEEE, 2008, pp. 157–160. doi:10.1109/SLT.2008.4777864.
 URL https://doi.org/10.1109/SLT.2008.4777864
- [13] N. Garg, B. Favre, K. Riedhammer, D. Hakkani-Tür, Clusterrank: a graph based method for meeting summarization, in: INTERSPEECH 2009, 10th Annual Conference of the International Speech Communication Association, Brighton, United Kingdom, September 6-10, 2009, ISCA, 2009, pp. 1499–1502.
 URL http://www.isca-speech.org/archive/interspeech_2009/i09_

1499.html

[14] L. Wang, C. Cardie, Domain-independent abstract generation for focused meeting summarization, in: Proceedings of the 51st Annual Meeting of the Association for Computational Linguistics, ACL 2013, 4-9 August 2013, Sofia, Bulgaria, Volume 1: Long Papers, The Association for Computer Linguistics, 2013, pp. 1395–1405.

URL https://www.aclweb.org/anthology/P13-1137/

[15] S. Xie, D. Hakkani-Tür, B. Favre, Y. Liu, Integrating prosodic features in extractive meeting summarization, in: 2009 IEEE Workshop on Automatic Speech Recognition & Understanding, ASRU 2009, Merano/Meran, Italy, December 13-17, 2009, IEEE, 2009, pp. 387–391. doi:10.1109/ASRU. 2009.5373302.

URL https://doi.org/10.1109/ASRU.2009.5373302

[16] T. Oya, Y. Mehdad, G. Carenini, R. Ng, A template-based abstractive meeting summarization: Leveraging summary and source text relationships, in: Proceedings of the 8th International Natural Language Generation Conference (INLG), Association for Computational Linguistics, Philadelphia, Pennsylvania, U.S.A., 2014, pp. 45–53. doi:10.3115/v1/ W14-4407.

URL https://www.aclweb.org/anthology/W14-4407

[17] Y. Mehdad, G. Carenini, F. W. Tompa, R. T. Ng, Abstractive meeting summarization with entailment and fusion, in: ENLG 2013 - Proceedings of the 14th European Workshop on Natural Language Generation, August 8-9, 2013, Sofia, Bulgaria, The Association for Computer Linguistics, 2013, pp. 136–146.

URL https://www.aclweb.org/anthology/W13-2117/

[18] G. Shang, W. Ding, Z. Zhang, A. Tixier, P. Meladianos, M. Vazirgiannis, J.-P. Lorré, Unsupervised abstractive meeting summarization with multi-sentence compression and budgeted submodular maximization, in: Proceedings of the 56th Annual Meeting of the Association for Computational Linguistics (Volume 1: Long Papers), Association for Computational Linguistics, Melbourne, Australia, 2018, pp. 664–674. doi: 10.18653/v1/P18-1062.

 $\mathrm{URL}\ \mathtt{https://www.aclweb.org/anthology/P18-1062}$

[19] M. Li, L. Zhang, H. Ji, R. J. Radke, Keep meeting summaries on topic: Abstractive multi-modal meeting summarization, in: Proceedings of the 57th Annual Meeting of the Association for Computational Linguistics, Association for Computational Linguistics, Florence, Italy, 2019, pp. 2190– 2196. doi:10.18653/v1/P19-1210.

 $\mathrm{URL}\ \mathtt{https://www.aclweb.org/anthology/P19-1210}$

- [20] Z. Zhao, H. Pan, C. Fan, Y. Liu, L. Li, M. Yang, Abstractive meeting summarization via hierarchical adaptive segmental network learning, in: The World Wide Web Conference, WWW 2019, San Francisco, CA, USA, May 13-17, 2019, ACM, 2019, pp. 3455–3461. doi:10.1145/3308558.3313619.
 URL https://doi.org/10.1145/3308558.3313619
- [21] H. Pan, J. Zhou, Z. Zhao, Y. Liu, D. Cai, M. Yang, Dial2desc: End-toend dialogue description generation, CoRR abs/1811.00185. arXiv:1811. 00185. URL http://arxiv.org/abs/1811.00185
- [22] L. Yuan, Z. Yu, Abstractive dialog summarization with semantic scaffolds, CoRR abs/1910.00825. arXiv:1910.00825.
 URL http://arxiv.org/abs/1910.00825
- [23] X. Feng, X. Feng, B. Qin, T. Liu, Incorporating commonsense knowledge into abstractive dialogue summarization via heterogeneous graph networks, CoRR abs/2010.10044. arXiv:2010.10044. URL https://arxiv.org/abs/2010.10044
- [24] J. Chen, D. Yang, Multi-view sequence-to-sequence models with conversational structure for abstractive dialogue summarization, in: Proceedings of the 2020 Conference on Empirical Methods in Natural Language Processing (EMNLP), Association for Computational Linguistics, Online, 2020, pp. 4106-4118. doi:10.18653/v1/2020.emnlp-main.336. URL https://www.aclweb.org/anthology/2020.emnlp-main.336
- [25] L. Zhao, W. Xu, J. Guo, Improving abstractive dialogue summarization

with graph structures and topic words, in: Proceedings of the 28th International Conference on Computational Linguistics, International Committee on Computational Linguistics, Barcelona, Spain (Online), 2020, pp. 437– 449. doi:10.18653/v1/2020.coling-main.39. URL https://www.aclweb.org/anthology/2020.coling-main.39

[26] Y. Gao, P. Li, I. King, M. R. Lyu, Interconnected question generation with coreference alignment and conversation flow modeling, in: Proceedings of the 57th Annual Meeting of the Association for Computational Linguistics, Association for Computational Linguistics, Florence, Italy, 2019, pp. 4853– 4862. doi:10.18653/v1/P19-1480.

URL https://www.aclweb.org/anthology/P19-1480

[27] K. Cho, B. van Merrienboer, Ç. Gülçehre, D. Bahdanau, F. Bougares, H. Schwenk, Y. Bengio, Learning phrase representations using RNN encoder-decoder for statistical machine translation, in: EMNLP, Oct, 2014, Association for Computational Linguistics, Doha, Qatar, 2014, pp. 1724– 1734.

URL http://aclweb.org/anthology/D/D14/D14-1179.pdf

- [28] A. Bordes, N. Usunier, A. Garcia-Duran, J. Weston, O. Yakhnenko, Translating embeddings for modeling multi-relational data, in: Advances in neural information processing systems, 2013, pp. 2787–2795.
- [29] A. Paszke, S. Gross, S. Chintala, G. Chanan, E. Yang, Z. DeVito, Z. Lin, A. Desmaison, L. Antiga, A. Lerer, Automatic differentiation in pytorch, in: NIPS-W, 2017.
- [30] G. Klein, Y. Kim, Y. Deng, J. Senellart, A. M. Rush, Opennmt: Opensource toolkit for neural machine translation, in: ACL 2017, System Demonstrations, 2017, pp. 67–72. doi:10.18653/v1/P17-4012. URL https://doi.org/10.18653/v1/P17-4012
- [31] K. Yoshino, C. Hori, J. Perez, L. F. D'Haro, L. Polymenakos, R. C. Gunasekara, W. S. Lasecki, J. K. Kummerfeld, M. Galley, C. Brockett, J. Gao,

B. Dolan, X. Gao, H. AlAmri, T. K. Marks, D. Parikh, D. Batra, Dialog system technology challenge 7, CoRR abs/1901.03461. arXiv:1901.03461.
URL http://arxiv.org/abs/1901.03461

- [32] G. A. Sigurdsson, G. Varol, X. Wang, A. Farhadi, I. Laptev, A. Gupta, Hollywood in homes: Crowdsourcing data collection for activity understanding, in: Computer Vision - ECCV 2016 - 14th European Conference, Amsterdam, The Netherlands, October 11-14, 2016, Proceedings, Part I, Vol. 9905 of Lecture Notes in Computer Science, Springer, 2016, pp. 510– 526. doi:10.1007/978-3-319-46448-0_31. URL https://doi.org/10.1007/978-3-319-46448-0_31
- [33] J. Pennington, R. Socher, C. D. Manning, Glove: Global vectors for word representation, in: Proceedings of the 2014 Conference on Empirical Methods in Natural Language Processing, EMNLP 2014, October 25-29, 2014, Doha, Qatar, A meeting of SIGDAT, a Special Interest Group of the ACL, ACL, 2014, pp. 1532–1543. doi:10.3115/v1/d14-1162. URL https://doi.org/10.3115/v1/d14-1162
- [34] D. P. Kingma, J. Ba, Adam: A method for stochastic optimization, in: 3rd International Conference on Learning Representations, ICLR 2015, San Diego, CA, USA, May 7-9, 2015, Conference Track Proceedings, 2015. URL http://arxiv.org/abs/1412.6980
- [35] R. Paulus, C. Xiong, R. Socher, A deep reinforced model for abstractive summarization, in: 6th International Conference on Learning Representations, ICLR 2018, Vancouver, BC, Canada, April 30 - May 3, 2018, Conference Track Proceedings, OpenReview.net, 2018. URL https://openreview.net/forum?id=HkAClQgA-
- [36] Y. Wu, M. Schuster, Z. Chen, Q. V. Le, M. Norouzi, W. Macherey, M. Krikun, Y. Cao, Q. Gao, K. Macherey, J. Klingner, A. Shah, M. Johnson, X. Liu, L. Kaiser, S. Gouws, Y. Kato, T. Kudo, H. Kazawa, K. Stevens, G. Kurian, N. Patil, W. Wang, C. Young, J. Smith, J. Riesa, A. Rudnick,

O. Vinyals, G. Corrado, M. Hughes, J. Dean, Google's neural machine translation system: Bridging the gap between human and machine translation, CoRR abs/1609.08144. arXiv:1609.08144. URL http://arxiv.org/abs/1609.08144

- [37] G. Erkan, D. R. Radev, Lexrank: Graph-based lexical centrality as salience in text summarization, CoRR abs/1109.2128. arXiv:1109.2128.
 URL http://arxiv.org/abs/1109.2128
- Y. Liu, M. Lapata, Text summarization with pretrained encoders, in: Proceedings of the 2019 Conference on Empirical Methods in Natural Language Processing and the 9th International Joint Conference on Natural Language Processing (EMNLP-IJCNLP), Association for Computational Linguistics, Hong Kong, China, 2019, pp. 3730–3740. doi:10.18653/v1/D19-1387. URL https://www.aclweb.org/anthology/D19-1387
- [39] A. Vaswani, N. Shazeer, N. Parmar, J. Uszkoreit, L. Jones, A. N. Gomez, L. Kaiser, I. Polosukhin, Attention is all you need, in: Advances in Neural Information Processing Systems 30: Annual Conference on Neural Information Processing Systems 2017, 4-9 December 2017, Long Beach, CA, USA, 2017, pp. 5998–6008.
 - URL http://papers.nips.cc/paper/7181-attention-is-all-you-need
- [40] C.-Y. Lin, ROUGE: A package for automatic evaluation of summaries, in: Text Summarization Branches Out, Association for Computational Linguistics, Barcelona, Spain, 2004, pp. 74-81.
 URL https://www.aclweb.org/anthology/W04-1013
- [41] J. Devlin, M.-W. Chang, K. Lee, K. Toutanova, BERT: Pre-training of deep bidirectional transformers for language understanding, in: Proceedings of the 2019 Conference of the North American Chapter of the Association for Computational Linguistics: Human Language Technologies, Volume 1 (Long and Short Papers), Association for Computational Linguistics, Min-

neapolis, Minnesota, 2019, pp. 4171-4186. doi:10.18653/v1/N19-1423. URL https://www.aclweb.org/anthology/N19-1423