Performance of teleportation-based error correction circuits for bosonic codes with noisy measurements

Timo Hillmann[®],^{1,*} Fernando Quijandría[®],¹ Arne L. Grimsmo[®],² and Giulia Ferrini[®]

¹Department of Microtechnology and Nanoscience (MC2),

Chalmers University of Technology, SE-412 96 Gothenburg, Sweden

²Centre for Engineered Quantum Systems, School of Physics, The University of Sydney, Sydney, Australia

(Dated: May 17, 2022)

Bosonic quantum error-correcting codes offer a viable direction towards reducing the hardware overhead required for fault-tolerant quantum information processing. A broad class of bosonic codes, namely rotation-symmetric codes, can be characterized by their phase-space rotation symmetry. However, their performance has been examined to date only within an idealistic noise model. Here, we further analyze the error correction capabilities of rotation-symmetric codes using a teleportation-based error correction circuit. To this end, we numerically compute the average gate fidelity including measurement errors into the noise model of the data gubit. Focusing on physical measurements models, we assess the performance of heterodyne and adaptive homodyne detection in comparison to the previously studied canonical phase measurement. This setting allows to shed light on the role of different currently available measurement schemes when decoding the encoded information. We find that with the currently achievable measurement efficiencies in microwave optics, bosonic rotation codes undergo a substantial decrease in their break-even potential. In addition, we perform a detailed analysis of Gottesman-Kitaev-Preskill codes using a similar error correction circuit which allows us to analyze the effect of realistic measurement models on different codes. In comparison to RSB codes, we find for GKP codes an even greater reduction in performance together with a vulnerability to photon number dephasing. Our results show that highly efficient measurement protocols constitute a crucial building block towards error-corrected quantum information processing with bosonic continuous-variable systems.

I. INTRODUCTION

The principle of quantum error correction (QEC) is to encode the logical information redundantly in a subspace of a much larger Hilbert space. Bosonic codes that make use of the infinite-dimensional Hilbert space of a single bosonic mode [1-4] have emerged as a hardware efficient alternative to conventional codes utilizing multiple twolevel systems [5-8]. This extended Hilbert space of a single bosonic modes enables one to tailor the encoding of the logical information to a specific noise channel [9– 15], adapted to the physical system in which the bosonic code is realized. Despite the flexibility in choosing the encoding, many bosonic codes belong to a larger class of codes which is characterized by a discrete rotation symmetry [16]. These instances of bosonic codes are called rotation-symmetric bosonic (RSB) codes or bosonic rotation codes.

From an experimental perspective, bosonic codes have advanced considerably in the recent decades and various code states such as cat states [2, 10, 17], binomial states [11], and Gottesman-Kitaev-Preskill (GKP) states [3] have been realized in electromagnetic modes of superconducting microwave circuits [18–21] and motional modes of trapped ions [22–24]. Importantly, it has been shown experimentally that bosonic codes can reach, and even go beyond, the break-even point for error correction [25, 26], which is the point where the error corrected qubit's lifetime is as good as that of an unencoded qubit realized in the same hardware. Experimental progress towards fault-tolerant error correction has been made recently as well [26–30]. However, in the current literature on error correcting schemes with bosonic codes the error model typically focuses on state preparation errors [31– 33], while gate and measurement errors are either excluded or described by a simplified error model to make the analysis less unwieldy. Only recently, studies have begun focusing on the practical realization of qubit gates for GKP codes with finite energy [34–36].

In this work we study single-mode bosonic qubits undergoing simultaneous loss and dephasing followed by error correction. Our main goal is to shed light on the role of different currently available measurement schemes when decoding the encoded information, and we therefore model other elements, such as state preparation, gates and the ancillae used in error correction circuit to be essentially noiseless. In particular, this allows us to directly compare to the previous results in Ref. [16]. Moreover, this setting may serve as a model for a quantum communication scenario where a bosonic code is used to transmit information over a noise channel, while the operations used for encoding and decoding the information can be done with high fidelity.

In particular, we consider error correction of RSB and GKP codes through a Knill-type teleportation-based error correction circuit which has seen an increased interest recently [16, 32, 37, 38]. For RSB codes we numerically investigate the error correction potential of the scheme proposed in Ref. [16] by computing the average

^{*} hillmann@chalmers.se

gate fidelity when the logical X measurements are realized by (finite-efficiency) heterodyne and adaptive homodyne measurements and compare the results to the ideal but unphysical canonical phase measurement that was considered in Ref. [16]. To this end, we assume that the noisy encoded qubit is the result of a simultaneous loss and dephasing channel before the above-mentioned errorcorrection circuit is applied. Our numerical results show that RSB codes can in principle still reach the break-even point for error correction, but undergo a substantial decrease in performance for state-of-the-art measurement In the second part of the article, we exschemes. tend our analysis to Gottesman-Kitaev-Preskill (GKP) codes using a similar error correction circuit in which homodyne detection takes the role of logical measurements in order to compare the effect of realistic measurement models on different codes. GKP codes are theoretically expected to outperform RSB codes if the noise channel consists only of single-photon losses and error-correction is implemented via the optimal recovery map [39, 40]. However, here we not only identify an even greater sensitivity to finite measurement efficiencies for GKP codes compared to RSB codes, but also a vulnerability to photon number dephasing noise. We find that within this extended noise model the performance of GKP codes can fall behind that of RSB codes in experimentally relevant parameter regimes. In addition, at the level of methodology, we show that for GKP codes the average gate fidelity can be exactly related to the logical success probability if the noise is characterized by Gaussian random displacement channels and no noise propagates to the output system. This equivalence allows for a quantitative comparison between numerically exact *bonafide* finite-energy GKP states with an approximate analytical model obtained from the twirling approximation. Importantly, we find that the two approaches give the same results in this setting. This comparison between the two approaches has been missing in the literature since the introduction of the state-twirling approximation for the description of GKP states in Ref. [41]. As this approximation is the basis for current studies of fault-tolerance thresholds with topological-GKP codes [32, 33, 38, 42] our study significantly corroborates these results.

The subsequent sections are organized as follows. In Section II we review basic properties and notations of rotation-symmetric bosonic codes, including logical operations as well as propagation and correction of singlemode errors. We give definitions for the sub-classes of RSB codes that we have analyzed in this paper, namely cat and bin codes, in Section II C. The setup and noise model that is studied is laid out in Section III and the different realizations of the logical X measurements in terms of phase measurements are described in Section III B. Our numerical results for RSB codes are presented in Section IV. To allow for a comparison to finite-energy GKP codes we first introduce their basic properties and a slightly modified error model in Section V before presenting the results at the end of the section. We end the paper with a discussion and an outlook in Section VI.

II. ROTATION-SYMMETRIC BOSONIC CODES

A bosonic encoding has an *N*-fold rotation symmetry if its two-dimensional code space projector,

$$\hat{\Pi}_{\text{code}} = |0\rangle\!\langle 0|_{\text{code}} + |1\rangle\!\langle 1|_{\text{code}} \,, \tag{1}$$

commutes with the discrete rotation operator

$$\hat{R}_N = e^{i2\pi\hat{n}/N},\tag{2}$$

where $\hat{n} = \hat{a}^{\dagger}\hat{a}$ is the number operator, that is, $\hat{n} |n\rangle = n |n\rangle$ for Fock states $|n\rangle$, $n \in \mathbb{N}_0$. Here, \hat{a} and \hat{a}^{\dagger} denote the annihilation and creation operator of a single bosonic mode, respectively. They obey the canonical commutation relation $[\hat{a}, \hat{a}^{\dagger}] = \mathbb{1}$.

We define an order-N rotation-symmetric bosonic (RSB) code through the additional requirement that the operator

$$\hat{Z}_N = \hat{R}_{2N} = e^{i\pi\hat{n}/N},$$
(3)

acts as the logical Z gate with eigenvalues ± 1 on the code subspace defined by $\hat{\Pi}_{code}$. (The choice of logical Z over logical X is of course arbitrary, but we do not consider codes where \hat{R}_{2N} acts as a non-Pauli gate, such as GKP codes [16], to be RSB codes.)

This requirement allows for constructing the computational states $|\mu_N\rangle_{\text{code}}$ ($\mu = 0, 1$) of any order-N rotation code in terms of a finite superposition of rotated normalized primitive states $(\hat{R}_N)^m |\Theta\rangle$. That is, $\hat{Z}_N |\mu_N\rangle_{\text{code}} = (-1)^{\mu} |\mu_N\rangle_{\text{code}}$ if and only if the computational basis states can be written as [16]

$$|\mu_N\rangle_{\rm code} = \frac{1}{\sqrt{N_{\mu}}} \sum_{m=0}^{2N-1} (-1)^{\mu m} e^{i\pi m\hat{n}/N} |\Theta\rangle, \quad (4)$$

with normalization constants \mathcal{N}_{μ} . Such a primitive state $|\Theta\rangle$ uniquely defines an order-N RSB code and we can therefore fully describe any RSB code through its primitive state and its rotation symmetry N. The constraint on the primitive state $|\Theta\rangle$ is that it must have at least partial support on the code states, that is, $\langle 2kN|\Theta\rangle \neq 0$ and $\langle (2k'+1)N|\Theta\rangle \neq 0$ for some integers k and k', respectively. This constraint originates from the Fock space structure of the code states $|\mu_N\rangle_{code}$ that is enforced through the operator \hat{Z}_N and illustrated in Fig. 1(a). Therefore, it is straight-forward to realize that the computational states can be written alternatively as [16]

$$\left|\mu_{N}\right\rangle_{\text{code}} = \sum_{k=0}^{\infty} f_{(2k+\mu)N} \left| (2k+\mu)N \right\rangle, \qquad (5)$$

with Fock space coefficients f_{kN} . Observe that this yields a Fock space distance $d_n = N$ between the logical code states $|\mu_N\rangle_{\text{code}}$ which is illustrated in Fig. 1(a).

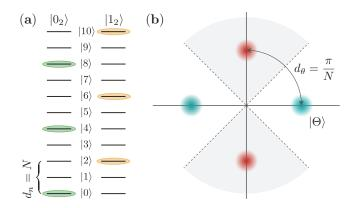


FIG. 1. Fock space and phase-sector structure of RSB codes with order-N = 2 rotation symmetry. (a) The computational states of order-N codes have support only on each 2N-th Fock state, with the $|1_N\rangle$ state offset by N from the $|0_N\rangle$ state. This introduces a number distance $d_n = N$ between the codewords. (b) The dual basis code states $|\pm_N\rangle$ can be constructed as the superpositions of N rotated primitive states $|\Theta\rangle$. Here, we associate the blue (red) primitive states to the $|+2\rangle$ $(|-2\rangle)$ dual-basis code word which occupies the white (gray) phasesectors exclusively. The number distance d_n of computational states $|\mu_N\rangle$ translates to a rotational distance $d_{\theta} = \pi/N$ for dual-basis states $|\pm_N\rangle$.

Furthermore, if $|f_{kN}| = |f_{(k+1)N}|$ for all k, we refer to the rotational code as a number-phase code. The reason is that these codes have a vanishing phase uncertainty as we will discuss in more details in Section III B. Because (ideal) number-phase codes are unphysical, we instead refer to codes that satisfy the above relation in the limit $\overline{n}_{code} \rightarrow \infty$ as approximate number-phase codes, see Section II C for examples.

In contrast to the computational states $|\mu_N\rangle_{code}$, the dual-basis code states,

$$|\pm_N\rangle_{\text{code}} = (|0_N\rangle_{\text{code}} \pm |1_N\rangle_{\text{code}})/\sqrt{2}, \qquad (6)$$

have support on each Fock state $|kN\rangle$ and can be represented as

$$|\pm_N\rangle = \frac{1}{\sqrt{2}} \sum_{k=0}^{\infty} (\pm 1)^k f_{kN} |kN\rangle.$$
 (7)

The $|+_N\rangle_{\text{code}}$ $(|-_N\rangle_{\text{code}})$ state is constructed from primitive states $|\Theta\rangle$ that are rotated by an angle $\frac{\pi m}{N}$ with m even (odd) as evident from Eq. (4). This means that the two states are separated by a "rotational distance" $d_{\theta} = \pi/N$ in phase space. In contrast, the computational states $|\mu_N\rangle$ have zero rotational distance and occupy the same phase sectors. This is illustrated in Fig. 1(b).

A. Logical operations

Quantum computing schemes with number-phase codes are based on the availability of an encoded CZ =

diag(1, 1, 1, -1) gate, state preparation $\mathcal{P}_{|\Psi_N\rangle}$ of encoded states $|\Psi_N\rangle$, and measurements \mathcal{M}_X in the logical $|\pm_N\rangle$ basis. The CZ gate between two RSB codes of order-N and order-M corresponds to a controlled rotation (CROT), that is,

$$CZ_{NM} \equiv CROT_{NM} = \exp\left(i\frac{\pi}{NM}\hat{n}\otimes\hat{n}\right).$$
 (8)

With the entangling CROT gate any gate GH, with $G = \text{diag}(\lambda_1, \lambda_2)$ diagonal in the computational basis $(|\lambda_1|^2 = |\lambda_2|^2 = 1)$ and H the Hadamard gate, can be executed using the following teleportation circuit

$$|\Psi_N\rangle \longrightarrow \mathcal{M}_X \pm (9)$$
$$|G_M\rangle \longrightarrow \mathcal{G}_Y \otimes \mathcal{G}_Y$$

where the ancilla system is prepared in the state $|G_M\rangle = (\lambda_1 |0_M\rangle + \lambda_2 |1_M\rangle)/\sqrt{2}$. Here and in the following we use the convention i = 0 for the measurement outcome "+" and i = 1 for the outcome "-". To achieve universality it is sufficient to be able to prepare the states $|+_M\rangle$, $|T_M\rangle = (|0\rangle_M + e^{i\pi/4} |1_M\rangle)/\sqrt{2}$, and $|+i_M\rangle = (|0\rangle_M + i|1_M\rangle)/\sqrt{2}$ which yield for G the identity [43], the non-Clifford Tgate, and the phase gate S, respectively.

B. Error correction

Any practical implementation of a quantum computing scheme will suffer from errors. Even though small errors, i.e., errors that do not lead to a false decoding of the logical information, are acceptable for bosonic encodings [3], it is still necessary to perform error correction periodically to prevent the accumulation of small errors into such a logical error. As was shown in Ref. [16], implementing the universal set of operations through the teleportation circuit in Eq. (9) already ensures that small errors will not be amplified too badly when they propagate through the circuit. We review the method of error correction by teleportation for RSB codes in the following and describe the propagation of errors in Appendix B for completeness.

Error correction can be implemented by sequentially performing two one-bit teleportations [cf. Eq. (9)] with ancillae prepared in $|+_M\rangle$ and $|+_L\rangle$, respectively [16]. This represents a continuous-variable version of Knilltype error correction [44, 45], see also Appendix A for a summary of Knill-type error correction in the discretevariable case. Under the premise that the ancilla $|+_M\rangle$ does not undergo any number-shift errors *before* the CROT gates are executed and that the second ancilla $|+_L\rangle$ is noise free, the resulting quantum channel $\mathcal{R}^{\text{Knill}} \circ \mathcal{N}$ of the teleportation circuit in Fig. 2 is a logical (qubit to qubit) channel [16]. Here, we denoted by \mathcal{N} the initial noise channel. In other words, the resulting output qubit state $\hat{\rho}_L = \mathcal{R}^{\text{Knill}} \circ \mathcal{N}(\hat{\rho}_N)$ encoded into an order-*L* rotation code represents the same logical state as the initial logical state $\hat{\rho}_N$ that was encoded into an order-*N* rotation code up to logical errors. That is, the output state takes the form [16]

$$\mathcal{R}^{\text{Knill}} \circ \mathcal{N}(\hat{\rho}_N) = \frac{1}{4} \sum_{i,j=0}^{3} \sum_{\vec{x}} c_{ij}(\vec{x}) \mathbf{P}_{i^*(\vec{x})}^{\dagger} \mathbf{P}_i \hat{\rho}_L \mathbf{P}_j^{\dagger} \mathbf{P}_{i^*(\vec{x})},$$
(10)

where the weights $c_{ij}(\vec{x}) = \text{Tr}\left[\hat{M}_{x_1} \otimes \hat{M}_{x_2}\hat{\sigma}_{ij}\right]$, associated to measurement outcomes $\vec{x} = (x_1, x_2)$, depend on the realization of the \mathcal{M}_X measurement described by the POVM elements $\{\hat{M}_{x_{1/2}}\}$ and the operators $P_i \in \{I, Z, X, XZ\}$ represent logical Pauli operators on the encoded output state $\hat{\rho}_L$. The operator $\hat{\sigma}_{ij}$ represents the damaged two-mode dual-basis code states that are obtained by commuting the noise channel \mathcal{N} through the CROT gate, that is,

$$\hat{\sigma}_{ij} = \mathcal{U}_{\text{CROT}} \circ \mathcal{N} \circ \mathcal{U}_{\text{CROT}}^{\dagger}(|i\rangle\!\langle j|), \qquad (11)$$

where $|i\rangle = H |a_N\rangle \otimes H |b_M\rangle$, *ab* is the binary representation of *i*, and $\mathcal{U}_{\text{CROT}} \cdot = \text{CROT} \cdot \text{CROT}^{\dagger}$. The problem of recovering the original logical state reduces to determining the correct Pauli recovery P_x for each application of the error-correction circuit. As in Ref. [16], we guess the most likely Pauli correction $P_{i^*(\vec{x})}$ based on a maximum likelihood decoder

$$i^*(\vec{x}) = \max_{i=0,...,3} \operatorname{Tr} \Big[\hat{M}_{x_1} \otimes \hat{M}_{x_2} \hat{\sigma}_{ii} \Big].$$
 (12)

C. Examples of RSB codes

We restrict our analysis to two classes of rotational number-phase codes, namely, bin (binomial) and cat codes. Our choice of these codes is motivated by the following observations. Firstly, the results of Ref. [16] indicate that bin codes outperform almost all other numberphase codes. Secondly, the increased interest in dissipatively engineered cat states [14, 46–48] motivates further

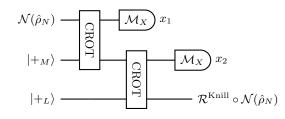


FIG. 2. Bosonic version of Knill-type error correction for number-phase codes. In the case of noise free ancillae the circuit implements a logical (qubit to qubit) channel, also referred to as the telecorrection circuit. The recovery map $\mathcal{R}^{\text{Knill}}$ corresponds to a change of the Pauli frame and is determined by the measurement outcomes $\vec{x} = (x_1, x_2)$, see main text for details. Thus, a logical error on the output state occurs only if the decoding of the \mathcal{M}_{X} measurement is faulty.

analysis of those codes. Furthermore, **cat** states with up to 100 photons have already been prepared in experiments [18] whereas to our knowledge the largest prepared binomial state contained only a few photons. This observation is relevant because the results of Ref. [16] as well as Section IV indicate performance sweet spots for relatively large average code photon number $\bar{n}_{code} = \text{Tr}(\hat{\Pi}_{code}\hat{n})/2$ in many cases.

1. cat codes

cat codes are the earliest form of single-mode RSB codes [2]. The computational code states $|\mu_N\rangle_{\text{cat}}$ are most straight-forwardly constructed from their primitive which are coherent states $|\Theta\rangle_{\text{cat}} = |\alpha\rangle = e^{-|\alpha|^2/2} \sum_k \frac{\alpha^k}{\sqrt{k!}} |k\rangle$, and $\alpha > 0$ without loss of generality. The rotated superposition of the primitive yields the computational basis states,

$$|\mu_N\rangle_{\text{cat}} = \frac{1}{\sqrt{\mathcal{N}_{\mu}}} \sum_{m=0}^{2N-1} (-1)^{\mu m} |\alpha e^{im\pi/N}\rangle,$$
 (13)

with normalization constants \mathcal{N}_{μ} . From the Fock space representation of the coherent state, the coefficients $\{f_{kN}\}$ in Eq. (5) are obtained as

$$f_{kN} = \sqrt{\frac{2N^2}{\mathcal{N}_i}} e^{-|\alpha|^2/2} \frac{\alpha^{kN}}{\sqrt{(kN)!}},\tag{14}$$

with $\mathcal{N}_i = \mathcal{N}_0$ and $\mathcal{N}_i = \mathcal{N}_1$ for even and odd k, respectively.

2. bin codes

The class of **bin** codes was first introduced in Ref. [11], designed explicitly to correct against photon loss, photon gain, and photon dephasing errors up to a certain order. Their name originates from the binomial coefficient that weights each Fock state that is used to construct the code words, that is,

$$|\mu_N\rangle_{\rm bin} = \sum_{k=0}^{\lfloor K/2 \rfloor - \mu} \sqrt{\frac{1}{2^{K-1}} \binom{K}{2k+\mu}} \left| (2k+\mu)N \right\rangle, \ (15)$$

for the computational basis code states $|\mu_N\rangle_{\text{bin}}$. Here the truncation parameter K relates to the number of errors that are exactly correctable, see Ref. [11] for details. By comparison to Eq. (5) the Fock space coefficients $\{f_{kN}\}$ can be directly identified from Eq. (15).

III. PROBLEM SETUP AND NOISE MODEL

In their previous study, the authors of Ref. [16] have assumed ideal preparation of the ancillary state $|+_M\rangle$, ideal CROT gates, as well as an ideal phase measurement: the so called *canonical phase measurement*. Their simplified noise model suggested that **cat** and **bin** codes can go beyond break even by several orders of magnitude. Nevertheless, implementation of the telecorrection circuit in Fig. 2 poses many challenges. A particular challenge lies in performing the logical \mathcal{M}_X -measurement. This measurement translates to a phase-estimation problem based on a single copy of the encoded qubit state. Here we go a step further and study the telecorrection circuit in Fig. 3. This considers realistic measurement models on the top (data) rail. These models differ from the canonical phase measurement and are discussed in Section III B. We start in Section III A by describing the noise channel.

A. Noise model

As in Ref. [16] we consider noisy states that are the result of a noise channel $\mathcal{N}(\hat{\rho})$ which is obtained by integrating the Gorini-Kossakowski-Sudarshan-Lindblad master equation

$$\frac{\partial}{\partial t}\hat{\rho} = \kappa \mathcal{D}[\hat{a}]\hat{\rho} + \kappa_{\phi} \mathcal{D}[\hat{n}]\hat{\rho}, \qquad (16)$$

up to some time τ . Here κ and κ_{ϕ} describe the single photon loss rate and the number dephasing rate, respectively, and $\mathcal{D}(\hat{O})\hat{\rho} = \hat{O}\hat{\rho}\hat{O}^{\dagger} - \frac{1}{2}\hat{O}^{\dagger}\hat{O}\hat{\rho} - \frac{1}{2}\hat{\rho}\hat{O}^{\dagger}\hat{O}$ is the Lindblad dissipator. The resulting quantum channel can be decomposed into a Kraus form, see Ref. [16]. In all simulations (except for Section IV B) we consider equal rates $\kappa_{\phi} = \kappa$ even though the noise channels for microwave cavities are typically dominated by photon loss, that is, $\kappa/\kappa_{\phi} \sim 10^2$ [49]. However, the dispersive coupling to ancillary qubits used for control leads to an increased dephasing rate of the cavity. This can be due to thermal excitations in the qubit resulting in frequency fluctuations of the cavity, for example. Furthermore, the choice of this relatively large dephasing rate can also be motivated as representing a simplified model for additional noise in the telecorrection circuit which we describe in the following.

The components that are required to implement the telecorrection circuit in Fig. 2 are:

- (i) Preparation $\mathcal{P}_{|+_M\rangle}$ of dual-basis code state $|+_M\rangle$;
- (ii) CROT gates;
- (iii) Phase measurements for the \mathcal{M}_X measurement.

In principle, any of these three components can be faulty. However, our numerical analysis focuses on realistically modeling the phase measurements on the data mode (component (iii)) because they represent a crucial component of the error correction protocol and are found to quickly dominate all other noise sources for realistic parameters as we show in Section IV.

To be explicit, we compare three schemes for the phase measurement: (a) canonical phase measurements (CAN), (b) heterodyne detection (HET), and (c) adaptive homodyne detection (AHD). An experimental implementation of these schemes will suffer from finite measurement efficiencies $0 \le \eta < 1$. In the microwave domain, measurements typically achieve efficiencies in the range of $0.4 \le \eta \le 0.75$ [50–52]. A practical measurement of an encoded bosonic qubit state must necessarily include mapping the state from a high-Q to an overcoupled low-Q readout mode (with $Q \sim 1/\kappa$ the quality factor) prior to measurement. It is possible that an amplification step can be included prior to releasing the state to a standard microwave chain, thus effectively increasing η . We do not include any detailed modeling of such a practical scheme here, and simply consider different η in the range $0.5 \le \eta \le 1.0$.

We model inefficient measurements by passing the noisy data state $\mathcal{N}(\hat{\rho}_N)$ through a fictional beam splitter before an ideal measurement is performed [53]. For a measurement with efficiency η the noisy state $\mathcal{N}(\hat{\rho}_N)$ transforms as

$$\mathcal{N}(\hat{\rho}_N) \mapsto \operatorname{Tr}_r \left[\hat{U}_{BS} \left(\mathcal{N}(\hat{\rho}_N) \otimes |0\rangle\!\langle 0|_r \right) \hat{U}_{BS}^{\dagger} \right], \quad (17)$$

where r is a fictitious reservoir mode (with annihilation operator \hat{r}) into which some information is transferred. The beam-splitter transformation is given by

$$\hat{U}_{BS} = e^{\arccos\left(\sqrt{\eta}\right) \left(\hat{a}^{\dagger} \hat{r} - \hat{a} \hat{r}^{\dagger}\right)}.$$
(18)

By performing the trace over the reservoir mode $(\text{Tr}_r[\cdot])$ the information is effectively lost and the output state can be used to model an inefficient measurement.

There are also various types of errors that could occur during the execution of CROT gates implemented through the unitary $\hat{U}_{\text{CROT}} = \exp\left(i\frac{t}{t_g}\frac{\pi}{NM}\hat{n}\otimes\hat{n}\right)$ in time t_q . For example, number-shift errors in one of the modes occurring during the execution of the gate will impose a rotation error (see Eq. (B3) in the appendix) on the other mode. The precise rotation angle will be proportional to the time that is left after the number-shift error occurred until the controlled rotation is completed, that is, the specific timing of the number-shift error determines the additional rotation error on the mode. However, in any case this rotation error is upper-bounded by $\pi k/NM$, cf. Eq. (B3). Thus, we can conservatively model numbershift errors during the execution of CROT gates by a higher initial photon loss rate $\kappa \tau$ [54]. A similar narrative follows for any coherent error that occurs during the execution of the CROT and joint pure loss evolution. Undesired self-Kerr evolution ($\sim K \hat{n}^2$) on both modes will be a typical coherent error in any experiment where the controlled rotation is implemented through a cross-Kerr interaction. The effect of coherent Kerr errors on the code performance were analyzed in Ref. [39]. Surprisingly, the authors found that small amounts of Kerr $K \leq 1$ can benefit cat codes in the case of optimal recovery protocols. Here we assume that the unitless Kerr parameter K is small, so that the influence of the Kerr-type errors

can be approximated by increased dephasing errors [55]. Lastly, we do not model errors during state preparation, and we consider perfect encoding $S_{code} = \hat{S} \cdot \hat{S}^{\dagger}$ of the logical information where $\hat{S} = |0\rangle\langle 0|_{code} + |1\rangle\langle 1|_{code}$ is the encoding operation.

In particular, with this noise model the complete channel is a logical one, that is, any residual errors on the output state are logical errors that occur as a result of wrongly decoding at least one of the phase measurements. Therefore, we can set L = 1 for the (output) bottom rail and use the trivial Fock encoding. Additionally, we choose a simple M = 1 cat code with $\alpha = 10$ for the middle ancilla qubit [16] which ensures that measurement errors on the ancilla are negligible compared to all other noise, so that we can consider the ancilla to be essentially noiseless. Note that in our noise model where only the data qubit evolves under the noise channel $\mathcal{N}(\hat{\rho})$ there is no incentive to consider different encodings or different realizations of the phase measurement for the first ancilla qubit. The reason for this is that the ancilla is noise-free and thus one can in principle increase the photon number of the ancilla arbitrarily to obtain any desired accuracy of the phase measurement, that is, any imperfections in the measurement chain can be counteracted by increasing \overline{n}_{code} of the ancilla. The study of noisy ancilla systems and ancilla measurements is in particular meaningful within a fault-tolerant setting. This is however beyond the scope of this work and will be subject to a future publication.

We illustrate our noise model and initial states in Fig. 3.

B. Different types of phase measurements

Defining a suitable observable for the phase in the infinite-dimensional Hilbert space of the harmonic oscillator has been an elusive task [56–58]. Nonetheless, a positive operator valued measurement (POVM) $\hat{F}(\phi)$ for the continuous quantum optical phase ϕ can be defined [59]. Requiring that the POVM elements $\hat{F}(\phi)$ are invariant under phase shifts (phase space rotations) and unbiased, they assume the general form [59, 60]

$$\hat{F}(\phi) = \frac{1}{2\pi} \sum_{n,m=0}^{\infty} e^{i\phi(m-n)} H_{mn} |m\rangle \langle n|, \qquad (19)$$

where H is a positive-semidefinite Hermitian matrix with real and positive entries, and $\phi \in [0, 2\pi)$. Furthermore, the completeness relation $\int_0^{2\pi} \hat{F}(\phi) d\phi = 1$ implies that $H_{mm} = 1$ for all $m \ge 0$. The different types of phase measurements are characterized through the off-diagonal elements of H which must be less or equal to one. For the canonical phase measurement (CAN), all elements of H are equal to one. This property allows $\hat{F}^{\text{CAN}}(\phi)$ to be expressed in terms of pure phase states, that is,

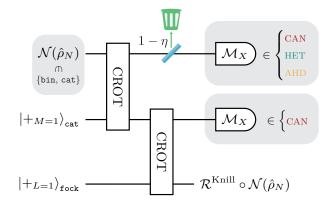


FIG. 3. Noise model considered for the telecorrection circuit in Fig. 2. We restrict our numerical analysis to the two classes of RSB codes discussed in Section IIC. The encoded data gubit undergoes a simultaneous loss and dephasing channel $\mathcal{N}(\cdot)$ prior to error correction. The noise channel is obtained by integrating the master equation (16). The measurement on the data (top) rail has efficiency η , while we model the second measurement on the middle ancilla rail to be near noiseless by choosing an M = 1 cat code with very large α . In Section IV A we analyze the performance of different realizations of the phase measurement for the logical \mathcal{M}_X measurement. We simulate the canonical phase measurement (CAN), the heterodyne measurement (HET), and the adaptive homodyne scheme (AHD) for unit efficiency in Section IVA. The results for finite efficiencies in the measurement chain are discussed in Section IVB.

$$\hat{F}^{\text{CAN}}(\phi) = \frac{1}{2\pi} |\phi\rangle\langle\phi|$$
 with
 $|\phi\rangle = \sum_{n=0}^{\infty} e^{in\phi} |n\rangle.$ (20)

It can be shown that this property, that is related to the factorization of H_{mn} into $H_{mn} = H_m H_n^*$, is unique to the canonical phase measurement and that any other phase measurement that is described by Eq. (19) corresponds to a statistical mixture of canonical phase measurements [59]. However, canonical phase measurements are unphysical [60] and in any realistic phase measurement the off-diagonal elements of H will be less than unity, reflecting the aforementioned property that they can be understood as statistical mixtures of canonical phase measurements.

Therefore, a good phase measurement is characterized by a matrix H with elements near the diagonal that are close to unity. Intuitively, the deviation from unity of these matrix elements is connected to how much information about the average photon number in addition to the information about the phase ϕ is acquired during the measurement. For the canonical phase measurement no information about the photon distribution is obtained.

Heterodyne measurements are the most convenient way to obtain information about the phase distribution of the quantum state of a microwave field mode. This measurement can be realized by performing two homodyne

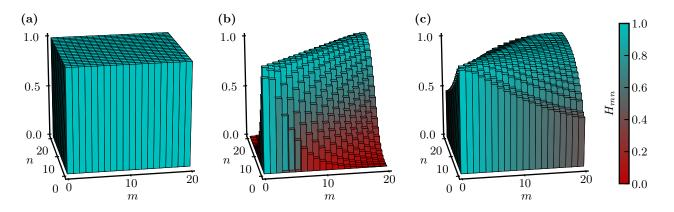


FIG. 4. Visualization of the matrix H for different realizations of phase measurements. (a) Canonical phase measurement (CAN). (b) Heterodyne detection (HET). (c) Adaptive homodyne detection (AHD). A good phase measurement is characterized by $H_{mn} = 1 \forall m, n$, see (a). The comparison of (b) and (c) to H^{CAN} in (a) therefore indicates a clear performance advantage of adaptive homodyne detection over heterodyne measurements for the realization of the logical \mathcal{M}_X measurement, see main text for more details.

measurements of orthogonal quadratures $\hat{x}_{\theta} = (e^{i\theta}\hat{a} + e^{-i\theta}\hat{a}^{\dagger})/\sqrt{2}$ and $\hat{x}_{\theta+\pi/2} = \hat{p}_{\theta}$ simultaneously (at the cost adding noise to both quadratures), see Refs. [61, 62] for a comprehensive review. This realizes a measurement of the coherent state projector $|\alpha\rangle\langle\alpha|$ and the phase information is simply obtained from $\arg(\alpha) = \phi$. The matrix H^{HET} for heterodyne detection is immediately obtained by expressing $|\alpha\rangle\langle\alpha|$ in the Fock basis, marginalizing the radial component and comparing the result with Eq. (19) such that one finds [60]

$$H_{mn}^{\text{HET}} = \frac{\Gamma\left(\frac{n+m}{2}+1\right)}{\sqrt{\Gamma(n+1)\Gamma(m+1)}},$$
(21)

where $\Gamma(x+1) = x!$ is the Gamma function. A (theoretically) better alternative to heterodyne detection is adaptive homodyne detection (AHD). In contrast to ordinary homodyne detection where the measurement of a single quadrature \hat{x}_{θ} is performed, in the adaptive scheme the phase θ , which is set by a local oscillator (LO), is continuously updated based on the measurement history, such that the information gain about the photon distribution is minimized. The theoretical development of adaptive homodyne measurements is contained in Refs. [60, 63, 64]and recent experimental results can be found in Ref. [52]. The analytical expression for the matrix elements of \hat{H}^{AHD} is non-trivial and is presented in Appendix C as given in Ref. [60] for completeness. Note that the form for H^{AHD} given there assumes instantaneous feedback of the LO phase θ , meaning that our results will give only an upper bound on the performance of the telecorrection circuit with adaptive homodyne measurements. The H matrices for the canonical, heterodyne, and adaptive homodyne measurement are visualized in Fig. 4 for m < 20. From this figure we expect that adaptive homodyne detection should outperform heterodyne detection.

To further analyze the differences between the three realizations of phase measurements, we compute the modular phase uncertainty [16]

$$\Delta_N^{\text{meas}}(\theta) = \frac{1}{\left|\left\langle e^{iN\theta} \right\rangle_{\text{meas}}\right|^2} - 1, \qquad (22)$$

where the mean modular phase $\langle e^{iN\theta} \rangle_{\rm meas}$ is related to a measurement scheme by

$$\left\langle e^{iN\theta} \right\rangle_{\text{meas}} = \int_{0}^{2\pi} e^{iN\theta} \Omega(\theta) \,\mathrm{d}\theta$$
 (23)

$$= \frac{1}{2} \sum_{k=0} |f_{kN} f_{(k+1)N} H_{kN,(k+1)N}^{\text{meas}}|, \qquad (24)$$

with $\Omega(\theta) = \operatorname{Tr}\left[\hat{F}^{\text{meas}}(\theta) |+_N \rangle |+_N|\right]$, where \hat{F}^{meas} is the POVM associated to the chosen measurement scheme. Note that Eq.(24) shows that in order to minimize the modular phase uncertainty Eq. (22) for an order-N RSB code, the matrix elements $H_{kN,(k+1)N}$ should be close to unity, i.e., $1 - H_{kN,(k+1)N} \ll 1$. In Fig. 5 we study the performance of the different measurements for order-N = 3 cat and bin codes. We observe that the canonical phase measurement and adaptive homodyne detection perform similarly, that is, the modular phase uncertainty is dominated by the code states and not by the realization of the measurement. In contrast, the modular phase uncertainty for order-N = 3 cat codes is increased by roughly a factor of two for heterodyne measurements, see Fig. 5(a). This factor of two is anticipated from the results of Ref. [64] in which the phase uncertainty of coherent states with respect to our measurement schemes is obtained from semi-classical methods. The gap between adaptive homodyne detection and heterodyne detection widens for bin codes where the modular phase uncertainty of the latter is increased by roughly a factor of 2.5, see Fig. 5(b).

IV. NUMERICAL RESULTS FOR RSB CODES

In this section we present and discuss our numerical results for the telecorrection circuit subject to the noise model described in Section III. We begin by comparing the performance of the different phase measurement schemes that were presented in Section III B for the ideal case of unit efficiency $\eta = 1$ in the measurement chain.

To asses the performance of the error correction protocol we numerically compute the average gate fidelity [65, 66] $\overline{\mathcal{F}}$ of the resulting quantum channel after applying the most likely logical Pauli correction based on the maximum likelihood decoder [Eq. (12)].

A. Comparison of measurement schemes

In all cases we classify whether encoding the logical information and performing error correction by teleportation is advantageous by computing the average gate fidelity for a trivial Fock qubit $|\mu\rangle_{\rm triv} = |\mu\rangle (\mu = 0, 1)$ subject to the same noise channel \mathcal{N} without error correction. This yields a *break-even point* above which the bosonic encoding is not beneficial. We represent the break-even point by a gray dashed line and shade the region where error correction is not beneficial in pink in all subsequent figures.

We begin by comparing the error-correction potential of the telecorrection circuit for different perfectly-efficient $(\eta = 1)$ realizations of phase measurements. Exemplary results for order-N = 2 bin and cat codes and selected noise strengths $\kappa \tau$ are presented in Fig. 6. As observed in Ref. [16], the results for cat and bin codes are qualitatively similar with a small performance advantage for bin codes. Furthermore, we find that there is a hierarchy in performance between the different realizations of phase

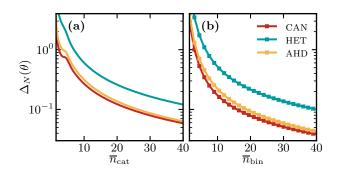


FIG. 5. Comparison of the modular phase uncertainty $\Delta_N^{\rm MEAS}(\theta)$ for order-N = 3 number-phase codes and different realizations of the phase measurements. In (a) for **cat** codes and in (b) for **bin** codes. The continuous lines in (a) emphasize that **cat** codes are defined for continuous parameter α (with $\alpha^2 = \overline{n}_{\rm cat}$) while markers in (b) emphasize that **bin** codes are defined only for discrete values of $\overline{n}_{\rm bin}$. Connecting lines in (b) are a guide for the eye.

measurements. The heterodyne measurement achieves the lowest average gate fidelity, followed by the adaptive homodyne measurement and the canonical phase measurement. This hierarchy was anticipated from the discussion in Section IIIB and Fig. 4 therein. Additionally, for any measurement scheme and noise strength there exists a code characterized by its average photon number \overline{n}_{code} , i.e., a sweet spot, that maximizes the average gate fidelity. We can formulate the main takeaway message from Fig. 6 as follows: by replacing the canonical phase measurement of the encoded data qubit with a physically realizable measurement HET the break-even potential for RSB codes using error-correction by teleportation (Fig. 2) reduces significantly, while with AHD the reduction is relatively small. Nonetheless, using realizable measurement models, RSB codes can still perform better than break-even, even though this comes at the cost of code words with increased average photon number \overline{n}_{code} in comparison to the results obtained with CAN measurements. Increasing the code size comes at the cost of increasing the susceptibility towards nonlinear coherent error sources, such as self- and cross-Kerr interactions. The effects of those are not included into this numerical analysis and are beyond the scope of this work.

To further analyze the break-even potential for realistic measurement models we compute the average gate fidelity for different rotation-symmetry N. Fig. 7 shows the average gate infidelity $1 - \overline{\mathcal{F}}_{opt}$ for the **bin** code with the optimal \overline{n}_{code} as a function of the total noise strength $\kappa \tau = \kappa_{\phi} \tau$. We can identify two central points from the shown results which are qualitatively similar for bin and cat codes: first, observe that $1 - \overline{\mathcal{F}}_{opt}$ drops proportionally to the total noise $\kappa \tau$ for sufficiently small values $\kappa\tau$. Remarkably, the proportionality constant is approximately the same independently of the concrete realization of the phase measurement scheme and the functional dependence only differs by a measurement dependent offset. Secondly, the gap between the heterodyne and adaptive homodyne measurement schemes increases with the order N of the code. It is unclear whether this trend continues arbitrarily. However, our analysis is limited to order- $N \leq 4$ codes due to the large Fock-space needed to reach the required numerical accuracy for $N \geq 5$, which makes simulation difficult. It should be emphasized, however, that Fig. 7 obscures the fact that the similar scaling and performance of all measurement schemes comes at the cost of larger code states as discussed above.

B. Finite detection efficiencies

Up to this point we have limited our numerical analysis to perfectly efficient ($\eta = 1$) measurements. However, the case of finite measurement efficiencies $0 \le \eta < 1$ is relevant in the microwave domain where measurement efficiencies are typically limited to the range $0.5 \le \eta \le$ 0.75 [50–52]. As mentioned above, one might hope that

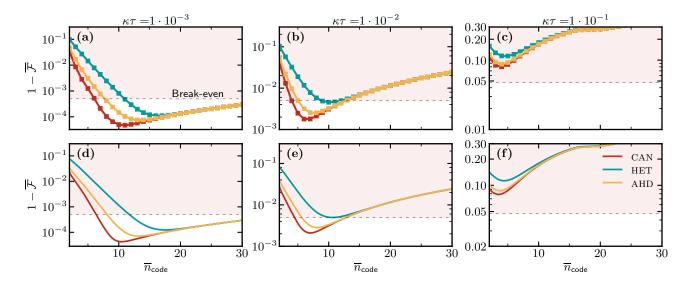


FIG. 6. Average gate infidelity for order-N = 2 bin (top) and cat (bottom) codes as a function of the average code photon number \overline{n}_{code} for different phase measurement schemes. The results are obtained by simulating the telecorrection circuit in Fig. 3 with equal loss and dephasing strength $\kappa \tau = \kappa_{\phi} \tau$. Columns show results for different amounts of noise $\kappa \tau$ before error-correction is performed. Error correction is beneficial whenever the infidelity falls below the dashed line that indicates the break-even point, that is, the performance of the trivial Fock encoding without error correction. Note the different scaling of the y-axis through the columns with different $\kappa \tau$.

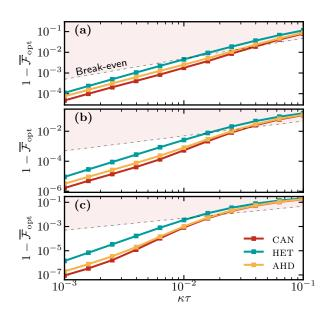


FIG. 7. Maximum average gate infidelity as a function of noise strength $\kappa\tau$ for **bin** codes, and different realizations of the phase measurement. For each value of $\kappa\tau$, the code with the optimal average photon number \overline{n}_{code} that maximizes $1 - \overline{\mathcal{F}}$ is chosen. Panels (a), (b) and (c) show the results for the order-N = 2, N = 3 and N = 4 **bin** codes, respectively.

 η can be effectively increased by a cleverly designed measurement schemes that amplifies the signal *prior* to releasing it to the measurement chain. We analyze the impact of finite measurement efficiencies on the average gate fidelity for different realizations of the phase measurement

surement for order-N = 3 bin codes in the panels of Fig. 8. In this figure we exemplify our findings for two different noise strengths $\kappa \tau = \kappa_{\phi} \tau = 1 \cdot 10^{-2}$ (top row) and $\kappa \tau = \kappa_{\phi} \tau = 1 \cdot 10^{-3}$ (bottom row). It should be emphasized that the observations described below are qualitatively similar for all codes and noise strengths that we have studied. We point out a few observations from Fig. 8 that are worth mentioning. First, the response to a finite efficiency in the measurement realization for the CAN and AHD measurements is similar. More importantly, the telecorrection circuit for RSB codes is not extremely sensitive to finite efficiencies, that is, for high measurement efficiencies ($\eta = 0.9$) the average gate fidelity does not reduce abruptly in comparison to the ideal case $(\eta = 1)$. However, by reducing the efficiencies further to values of $\eta = 0.75$ and $\eta = 0.5$, significant gaps to the ideal case arise, reducing the break-even potential for approximate number-phase codes. Nevertheless, it is in principle still possible to reach break-even if the noise rate is low enough, see in particular the results for HET measurements with $\eta = 0.5$ in Fig. 8(e). The results also highlight a significant potential for improvement that comes with the development of advanced phase measurement techniques such as adaptive homodyne detection over standard heterodyne detection [cf. Fig. 8(b) and Fig. 8(c)] in order to increase the break-even potential of RSB codes.

The results can be understood qualitatively by realizing the effect of inefficiencies on the primitive state of **cat** codes which is the coherent state $|\alpha\rangle$. In that case, the effect of Eq. (17) is to reduce the amplitude $\alpha \mapsto \sqrt{\eta}\alpha$ of the primitive state without increasing its uncertainty $\langle \alpha | (\hat{x} - \langle \hat{x} \rangle)^2 | \alpha \rangle = 1/2$. As a result, measurements with

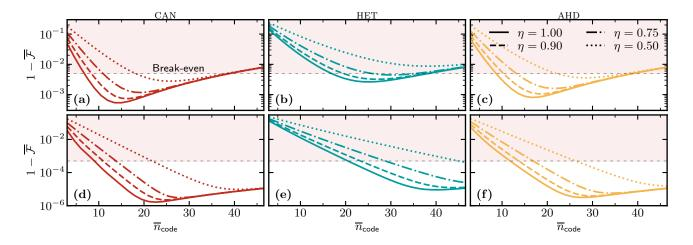


FIG. 8. Average gate infidelity for the telecorrection circuit (Fig. 2) with inefficient measurement models. Before errorcorrection is applied the initial state is subject to noise of total strength $\kappa \tau = \kappa_{\phi} \tau = 1 \cdot 10^{-2}$ in panels (a)-(c) (top row) and $\kappa \tau = \kappa_{\phi} \tau = 1 \cdot 10^{-3}$ in panels (d)-(f) (bottom row). Each column shows a different realization of the phase measurement. The figure shows the results for the order-N = 3 bin codes which are defined only for discrete \bar{n}_{code} values. Continuous lines are shown to improve readability. Error correction with RSB codes is beneficial whenever the infidelity falls below the dashed line that indicates the break-even point.

high efficiencies do not alter $1-\overline{\mathcal{F}}$ significantly [67]. Only for large losses in the measurement chain does this effect become significant, effectively increasing the modular phase uncertainty $\Delta_N(\theta)$.

The maximum average gate fidelity at the code sweet spot for finite-efficiency measurements behaves qualitatively similar to the instance with unit efficiency in Fig. 7. The quantitative difference is a reduction in the breakeven potential. This reduction is small for $\eta = 0.9$ and becomes noticeable for $\eta = 0.75$ and $\eta = 0.5$.

V. GOTTESMAN-KITAEV-PRESKILL CODES

Another candidate towards fault-tolerance with bosonic codes was developed by Gottesman, Kitaev, and Preskill (GKP) [3] to protect against (small) shifts of the phase space variables x and p. It therefore differs from the RSB codes introduced above, which are designed to protect against loss, gain, and dephasing errors. An earlier study has shown a theoretical performance advantage of GKP codes over codes that belong to the RSB class [39] for the case of a pure loss noise channel. This theoretical advantage motivated further research towards practical computation with GKP codes [34, 35]. Here, we contribute to these developments by studying the performance of teleportation-based error correction with GKP codes using realistic measurement models and comparing these results with those obtained in Section IV for RSB codes. To assess the performance we have carried out exact Fock space simulations as well as calculations using an approximate analytical model that is based on the twirling approximation. This model is commonly used for estimating fault-tolerant thresholds of GKP codes concatenated with stabilizer codes [38, 41, 42, 68, 69]. We

note that teleportation-based error correction for GKP codes with the Knill C_4/C_6 scheme was analyzed in Ref. [70] using the twirling approximation.

We begin by reviewing relevant notation for GKP codes before describing the analyzed noise model and error correction circuit.

A. Background

The GKP encoding is a continuous-variable stabilizer code defined via the two commuting stabilizers [3]

$$\hat{S}_x = e^{i2\sqrt{\pi}\hat{x}} = \mathbf{Z}^2, \tag{25a}$$

$$\hat{S}_p = e^{-i2\sqrt{\pi}\hat{p}} = \mathbf{X}^2.$$
 (25b)

The two stabilizers in Eq. (25) act as translation operators in phase space so that the ideal code states $|0\rangle_{\rm gkp}$ $(|+\rangle_{\rm gkp})$ and $|1\rangle_{\rm gkp}$ $(|-\rangle_{\rm gkp})$ become infinite superpositions of position (momentum) eigenstates located at even and odd multiples of $\sqrt{\pi}$, respectively. That is, the unnormalized ideal code states take the following form

$$\left|\mu\right\rangle_{\mathsf{gkp}} = \sum_{n=-\infty}^{\infty} \left|(2n+\mu)\sqrt{\pi}\right\rangle_{x}, \qquad (26)$$

for $\mu = 0, 1$ and $|x\rangle_x$ denotes the position eigenstate satisfying $\hat{x} |x\rangle_x = x |x\rangle_x$. The dual-basis code states $|\pm\rangle_{\text{gkp}}$ are obtained from Eq. (26) through the Fourier relation $\hat{p} = \exp\left\{i\frac{\pi}{2}\hat{a}^{\dagger}\hat{a}\right\}\hat{x}\exp\left\{-i\frac{\pi}{2}\hat{a}^{\dagger}\hat{a}\right\}$ [3], that is,

$$\left|\pm\right\rangle_{\rm gkp} = \sum_{n=-\infty}^{\infty} \left| [2n + (1\pm 1)/2] \sqrt{\pi} \right\rangle_p \qquad (27)$$

where $|p\rangle_p$ denotes a momentum eigenstate. The ideal code states allow for correcting a continuous set of displacements with shifts of at most $\sqrt{\pi}/2$ along both quadratures. These shift errors can be corrected either by Steane-type or Knill-type error correction through measurement of the stabilizers and suitable correction operations [3, 31]. We consider Knill-type error correction in the following in more detail to compare it to the telecorrection circuit used for arbitrary RSB codes discussed in Section III.

B. Noise model and error correction circuit

The ideal GKP code states $|\mu\rangle_{\rm gkp}$ are infinite energy states and therefore unphysical. In practice, the ideal, infinitely squeezed code states need to be approximated by states with finite squeezing. This can be achieved, for example, by regularizing the code states as [41, 71]

$$|\mu_{\delta}\rangle_{\rm gkp} \propto \hat{E}_{\delta} |\mu\rangle_{\rm gkp} , \qquad (28)$$

where \hat{E}_{δ} is an envelope operator that suppresses highenergy contributions. Here we choose

$$\hat{E}_{\delta} = \mathrm{e}^{-\delta^2 \left(\hat{n} + \frac{1}{2}\right)},\tag{29}$$

with regularization parameter δ that characterizes the squeezing of each individual peak. It is noteworthy that other approximations of GKP states are possible [3, 39, 72, see also Eq. (E1) in Appendix E], however, these approximations have been shown to be equivalent to the regularization through the envelope operator in Eq. (29) [73].

The Knill-type error correction circuit that we are considering for GKP codes is shown in Fig. 9. The error correction capabilities of this circuit are analogous to the one in Fig. 2 for RSB codes. In order to obtain a logical channel from the circuit, we must slightly alter the noise model that was considered in Section III for RSB codes. The reason is that the regularization in Eq. (29)leads to a propagation of errors through the entangling $CZ = \exp(i\hat{x}_1 \otimes \hat{x}_2)$ gate to the output state $\hat{\rho}_{out}$. To render the resulting channel logical, we therefore assume that the ancilla states are regularized only *after* the CZ gate between them has been performed. This assumption is made so that we can compare the results of this section to the previous ones. For the data rail the noise model is unchanged, that is, the simultaneous loss and dephasing channel \mathcal{N} acts on the regularized encoded qubit state $\hat{E}_{\delta} |\psi\rangle_{\text{gkp}}$. The logical \mathcal{M}_{X} measurement in this case corresponds to a homodyne measurement along the *p*-quadrature. Hence, the resulting output state $\hat{\rho}_{out}$ is given by an expression that is analogous to Eq. (10). The measurement outcome is decoded by closest-integer decoding, that is, by rounding each of the measurement results $\vec{p} = (p_1, p_2) \mod 2\sqrt{\pi}$ to the nearest integers 0 or 1.

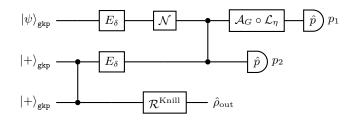


FIG. 9. Teleportation based error-correction circuit for GKP codes with the type and location of noise terms we are considering. We assume that the ancilla states are regularized through E_{δ} only after they are entangled through the CZ operation such that this circuit implements a logical channel of the form Eq. (10). The regularized input state is then subject to a simultaneous loss and dephasing channel \mathcal{N} that is obtained from the master equation (16). The measurement model assumes standard homodyne detection and we model finite efficiencies $0 \leq \eta \leq 1$ either by a pure loss channel \mathcal{L}_{η} or by random displacement channel \mathcal{N}_{σ} that is obtained by concatenating \mathcal{L}_{η} with an amplification channel \mathcal{A}_{G} with gain $G = 1/\eta$, see main text for details. The recovery map $\mathcal{R}^{\text{Knill}}$ depends on the measurement outcome $\vec{p} = (p_1, p_2)$, cf. Eq. (10).

In the spirit of the noise model for RSB codes we model finite-efficiency ($0 < \eta < 1$) homodyne measurements by a lossy beam splitter before an ideal measurement, see Eq. (17). Here and in Fig. 9 we denote the loss channel corresponding to a measurement with efficiency η by \mathcal{L}_{η} . Because GKP codes are designed to protect against shift errors, it is common [3, 39, 42, 68] to concatenate the loss channel \mathcal{L}_{η} with an amplification channel \mathcal{A}_G with gain $G = 1/\eta$ that exactly compensates for the losses and transforms \mathcal{L}_{η} into a random displacement channel $\mathcal{N}_{\sigma} = \mathcal{A}_{1/\eta} \circ \mathcal{L}_{\eta}$ with variance $\sigma^2 = (1 - \eta)/\eta$ [40, 74], where \mathcal{N}_{σ} is given by,

$$\mathcal{N}_{\sigma}(\cdot) = \frac{1}{\pi\sigma^2} \int \exp\left[-\frac{|\alpha|^2}{\sigma^2}\right] \hat{D}(\alpha) \cdot \hat{D}^{\dagger}(\alpha) \,\mathrm{d}^2\alpha \,. \tag{30}$$

We compare both of the above mentioned approaches (i.e., with and without \mathcal{A}_G) in Section V C.

1. Analytical model through twirling approximation

Fock space simulations of the error correction circuit in Fig. 9 are quickly unmanageable for $\delta \ll 1$ even though the average photon number $\overline{n}_{\rm gkp}$ is relatively small compared to the Fock space truncation $N_{\rm trunc}$ required. This can be understood from the special structure of the code states $|\mu_{\delta}\rangle_{\rm gkp}$ in phase space which have peaks far from the origin and thus require Fock states $|n\rangle$ with large n, even though the peaks have low weight.

To circumvent this issue, an analytical tractable model can be devised by realizing that the envelope operator can be expressed in terms of a coherent superposition of displacements [42, 73]. By applying uniformly random displacements the coherent superposition can be converted to an incoherent mixture of Gaussian displacements [42]. This conversion is known as state-twirling, but it is unphysical as it requires the application of displacements $\hat{D}(\alpha)$ with infinite energy $(\alpha \to \infty)$ [75]. Still, state-twirling is useful for GKP codes to derive an approximate analytic model as it reduces the problem to tracking the variance $\sigma_{\rm gkp}^2$ of a single Gaussian distribution with zero mean if all other noise channels can be converted by twirling to random displacement channels with variance $\sigma_{\rm noise}^2$ as well. This is the case for typical noise processes such as single photon loss and gain, but it is unknown if this is also possible for the the number dephasing channel.

By calculating how the quadrature noise of the data and ancilla states is transformed by the circuit Fig. 9 one finds that the probability for decoding one of the homodyne measurement outcomes wrongly is given by

$$P_{\rm err}(\sigma_{\rm data}, \sigma_{\rm anci}) = 1 - p_{\rm succ}(\sigma_{\rm data}) p_{\rm succ}(\sigma_{\rm anci}), \quad (31)$$

where the individual success probabilities $p_{\text{succ}}(\sigma)$ are given by

$$p_{\rm succ}(\sigma) = \frac{1}{\sqrt{2\pi\sigma^2}} \sum_{n \in \mathbb{Z}} \int_{(2n-1/2)\sqrt{\pi}}^{(2n+1/2)\sqrt{\pi}} e^{-\frac{1}{2}\frac{z^2}{\sigma^2}} \,\mathrm{d}z \,.$$
(32)

In the presence of other noise channels that are characterized by a Gaussian probability distribution the effective variance can be calculated as $\sigma_{\text{eff}}^2 = \sum_{i \in I} \sigma_i^2$ with I a set of indices that represents all possible noise sources. In particular, for the model in Fig. 9 we obtain,

$$\sigma_{\rm eff,data}^2 = \frac{1}{2} \left(\delta_{\rm data}^2 + \delta_{\rm anci}^2 \right) + \frac{1 - \eta}{\eta}, \qquad (33a)$$

$$\sigma_{\rm eff,anci}^2 = \frac{1}{2} \left(\delta_{\rm data}^2 + \delta_{\rm anci}^2 \right), \qquad (33b)$$

where the factor 1/2 appears due to the relation $\delta^2 = 2\sigma_{gkp}^2$ and the last term in Eq. (33a) is the result of modeling the finite efficiency measurements by a random displacement channel before the ideal homodyne measurement. For more details see, e.g., [32, 42, 68, 76].

C. Numerical results

In this section we present our numerical results for the noise model and error correction circuit described in Section V B and compare them to the analytical results obtained through the twirling approximation if applicable. To this end, we numerically compute the entanglement fidelity $\mathcal{F}_{\mathcal{E}}$ [77] while assuming perfect encoding and decoding of the logical information as defined in Section III A. However, note that for a *d*-level system $\mathcal{F}_{\mathcal{E}}$ and $\overline{\mathcal{F}}$ are related through the relation [65]

$$\overline{\mathcal{F}} = \frac{d\mathcal{F}_{\mathcal{E}} + 1}{d+1},\tag{34}$$

with d = 2 for the case of the logical qubit-to-qubit channel considered here, so that a quantitative comparison is possible. Furthermore, it can be shown (see Appendix D for details) that the logical error probability $P_{\rm err}$ obtained from the twirling approximation can be related to the entanglement fidelity $\mathcal{F}_{\mathcal{E}}$, and therefore also to the average gate fidelity $\overline{\mathcal{F}}$. Simulation details are described in Appendix E.

1. Comparison of analytical and numerical results

We begin by considering the case where the only noise sources are finite squeezing δ and finite measurement efficiency η in order to establish a comparison between the exact Fock space simulation of the regularized GKP states and the twirling approximation. The results for this case are summarized in Fig. 10, which shows the average gate infidelity $1 - \overline{\mathcal{F}}$ as a function of $\delta = \delta_{data} =$ δ_{anci} for various measurement efficiencies η . We observe an excellent agreement between the Fock space simulation and the twirling approximation for $\eta = 1$ up to $\delta \approx 0.225$ when the Fock space truncation $N_{\rm trunc} = 250$ becomes insufficient. This corresponds to a squeezing level of approximately $\Delta_{gkp}^{(dB)} = 10 \log_{10} \left(\frac{1}{2\delta^2}\right) \approx 10 \, dB$. For $0.75 \leq \eta \leq 0.95$ the agreement is reduced with η , but the twirling approximation still presents a relatively tight upper bound on the achievable infidelity. Notice, however, that for $\eta = 0.75$ and $\delta < 0.25$ the infidelity $1 - \overline{\mathcal{F}}$ has almost reached a plateau since the noise due to the finite efficiency measurement now dominates.

Our results therefore strengthen the recent results for fault-tolerance thresholds obtained for GKP-surface codes in Ref. [32] in the sense that the twirling approximation results in tight bounds for the achievable physical error rates if all noise besides the state regularization can be described by a Gaussian random displacement channel \mathcal{N}_{σ} . However, our results also indicate that the average gate infidelity $1 - \overline{\mathcal{F}}$, and therefore also the logical error rate $P_{\rm err}$, are highly sensitive to finite measurement efficiencies. For example, a measurement efficiency of $95\,\%$ increases the achievable infidelity at $\delta = 0.25$ by an order of magnitude in comparison to the ideal case $\eta = 1$. This agrees well with the results of Ref. [76] which present $\eta \approx 92.2\%$ as a lower bound on the necessary efficiency for topologically protected measurement based quantum computing with GKP codes.

In Fig. 10 we also show $1 - \overline{\mathcal{F}}$ for the case when finite efficiencies are modeled by a pure loss channel \mathcal{L}_{η} , that is, losses are not compensated through amplification. This noise model does not admit a description within the analytical model introduced above and we are restricted to numerical Fock space simulations. For this case we have rescaled the decision boundaries of the closest-integer decoding by $\sqrt{\eta}$ to amount for the losses. We found this improves the decoding significantly over the standard decision boundaries. Similar ideas were discussed in Ref. [68] and are denoted as classical computer

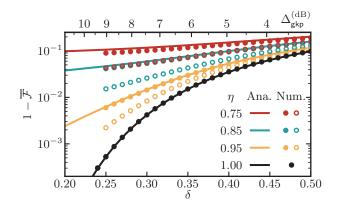


FIG. 10. Comparison of the average gate infidelity $1 - \overline{\mathcal{F}}$ of the telecorrection circuit in Fig. 9 in the absence of the loss and dephasing channel \mathcal{N} , calculated through numerical Fock space simulations (filled dots) and through the twirling approximation (solid lines) as a function of the regularization parameter $\delta = \delta_{\text{data}} = \delta_{\text{anci}}$ (squeezing $\Delta_{\text{gkp}}^{(\text{dB})}$). We show results for unit-efficiency homodyne detection as well as finite detection efficiency $0 \leq \eta < 1$ modeled as random displacement channel $\mathcal{N}_{\sigma} = \mathcal{A}_{1/\eta} \circ \mathcal{L}_{\eta}$, see main text for details. Additionally, open dots show $1 - \overline{\mathcal{F}}$ when finite efficiencies are modeled by a pure loss channel \mathcal{L}_{η} and the decision boundaries of the closest-integer decoding are rescaled by $\sqrt{\eta}$. Numerical results are obtained with Fock space truncation $N_{\text{trunc}} = 250$ which is sufficient up to $\delta \approx 0.225$.

(cc) amplification. We can draw the following conclusions from Fig. 10. First, our results show that it is not beneficial to perform amplification through a quantum-limited amplification channel $\mathcal{A}_{1/\eta}$ that exactly compensates for the losses. The reason is that the photon loss channel \mathcal{L}_n increases the variance of each peak and moves each peak by a factor $\sqrt{\eta}$ closer to the origin. Effectively, only the peak variance increases when the decision boundaries are rescaled. Ref. [68] showed that the noise added by this procedure is only half as large as that of the random displacement channel $\mathcal{N}_{\sigma} = \mathcal{A}_{1/\eta} \circ \mathcal{L}_{\eta}$, that is, the effective variance is $\sigma_{\rm cc}^2 = (1 - \eta)/2\eta$. Indeed, we have checked that our exact Fock space simulation of a regularized state that is subject to the loss channel \mathcal{L}_{η} before the ideal homodyne measurement shows excellent agreement with the results obtained from the twirling approximation when \mathcal{L}_{η} is modeled by an effective displacement channel with effective variance σ_{cc}^2 . Furthermore, comparing Fig. 8 in Section IV and Fig. 10 here, our results demonstrate that GKP codes are much more sensitive to finite detection efficiencies than RSB codes.

2. Comparison to RSB codes

We now compare the performance of GKP and RSB subject to the same noise channel \mathcal{N} that is obtained by integrating Eq. (16) and describes simultaneous loss and dephasing.

We limit our analysis to a single value $\kappa \tau = 5 \cdot 10^{-3}$, but consider different ratios $\kappa/\kappa_{\phi} \in \{1, 10, 100\}$ because we found GKP codes to be quite sensitive to photon number dephasing. We chose $\kappa \tau = 5 \cdot 10^{-3}$ in order to be able to resolve some effects of the noise channel for the accessible parameter range $\delta \gtrsim 0.225$. The results are shown in Fig. 11.

The results for gkp codes are computed choosing $\delta_{data} = \delta_{anci}$ and both measurements in Fig. 9 correspond to homodyne measurements. While we are restricted to $\Delta_{gkp}^{(dB)} \approx 10 \, dB$ due to computational constraints, we still reach the up-to-date best fault-tolerance threshold of $\Delta_{gkp}^{(dB)} \approx 9.9 \, dB$ computed recently in Ref. [32]. We choose an order-N = 4 bin code as a representative of the class of RSB codes for the top rail in Fig. 2. We choose for the ancilla system an M = 1 cat code as in Section IV, but now with the same photon number as the data qubit, that is, $\overline{n}_{data} = \overline{n}_{anci}$. Additionally, we assume that both measurements are realized as adaptive homodyne measurements for the RSB code. We show results for unit efficiency detectors as well as detectors with efficiency $\eta = 0.95$ and adjust the decision boundaries for the gkp code as described in Section VC1. We deviate here from the procedure of Section IV in the above described way in order to create matching conditions for gkp and cat codes.

From Fig. 11(a) we can make the important observation that gkp codes show worse performance in comparison to bin codes if the photon dephasing noise is relatively strong (here $\kappa_{\phi}\tau = 5 \cdot 10^{-3}$). Thus, even though gkp codes outperform cat codes under a pure loss channel [39], this advantage diminishes in the presence of photon number dephasing. In Fig. 11(b) and Fig. 11(c)we consider the more optimistic cases with $\kappa/\kappa_{\phi} = 10$ and $\kappa/\kappa_{\phi} = 100$ corresponding to $\kappa_{\phi}\tau = 5 \cdot 10^{-4}$ and $\kappa_{\phi}\tau = 5 \cdot 10^{-5}$, respectively. In these cases, gkp codes always outperform bin codes when comparing them at the same average photon number \overline{n}_{code} . It is important to note that RSB codes typically achieve their optimal performance only for much larger \overline{n}_{code} in comparison to gkp codes. Practically, this may not be a limiting factor. For example, cat codes with up to 100 photons have been deterministically prepared in experiments [18], while it is still challenging to prepare gkp codes with more than 10 photons [24, 49, 78, 79].

Another potential advantage of **bin** codes over gkp codes becomes apparent when considering measurement of the data qubit with a finite detection efficiency of $\eta = 0.95$ (dashed lines). On the one hand, an inefficiency of only 5% already leads to a significant performance loss for gkp codes of roughly an order of magnitude at $\overline{n}_{code} \approx 10$ in Fig. 11(b) and Fig. 11(c). This performance loss prohibits the gkp code to surpass break-even within our simulation constraints ($\Delta_{gkp}^{(dB)} \lesssim 10$ dB). On the other hand, for **bin** codes, the loss of performance is negligible close the optimal value \overline{n}_{code} .

While in Fig. 11 we have considered only a single value of $\eta \neq 1$, Fig. 8 contains additional results for **bin** codes

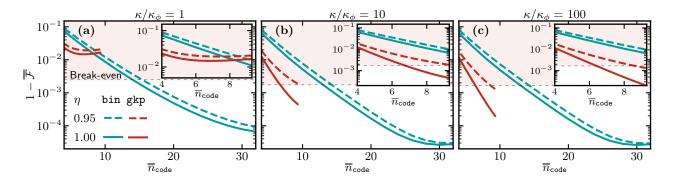


FIG. 11. Performance of gkp and bin codes subject to the same initial noise channel described by Eq. (16) with $\kappa\tau = 5 \cdot 10^{-3}$ and different ratios $\kappa/\kappa_{\phi} \in \{1, 10, 100\}$ in panels (a)-(c). Solid lines show results for the respective telecorrection circuits (Fig. 2 and Fig. 9) with unit efficiency measurements, while dashed lines show the results obtained for a measurement with efficiency $\eta = 0.95$. We consider RSB codes of of order N = 4 and M = 1 for the data and ancilla qubits in Fig. 2, respectively, and $\overline{n}_{data} = \overline{n}_{anci}$. The logical X measurements are both realized as AHD measurements. For the gkp code we set $\delta_{code} = \delta_{anci}$. We are limited to $\overline{n}_{gkp} < 10$ ($\Delta_{gkp}^{(dB)} \approx 10 \, dB$) for the Fock space simulation due to numerical constraints. Insets show a zoom into this region. Error correction is beneficial whenever the infidelity falls below the dashed line that indicates the break-even point. The results for bin codes are defined only for discrete values of \overline{n}_{code} and we shown continuous lines only for improved readability.

under a similar noise model, and Fig. 10 contains additional results for gkp codes in the absence of the noise channel obtained from Eq. (16). From these results we expect the gap between gkp and bin codes to widen further if η is decreased more towards realistic values, with gkp codes eventually unable to reach break-even for any \overline{n}_{code} as evident from Fig. 10.

VI. DISCUSSION AND CONCLUSION

In this article we have analyzed the performance of teleportation-based error correction circuits for rotationsymmetric bosonic (RSB) codes and Gottesman-Kitaev-Preskill (GKP) codes, incorporating finite detection efficiency in the measurement model. To this end, we have used exact numerical methods for RSB and GKP codes as well as an analytical model based on the twirling approximation for GKP codes. Comparing the performance of these bosonic codes within the considered noise model, we have found that RSB codes can outperform GKP codes either in the presence of photon number dephasing or finite measurement efficiencies.

While fault-tolerant thresholds for bosonic encodings reported in the literature seem to reach experimentally feasible squeezing values [32], our study emphasizes the relevance of incorporating realistic noise models for the measurement process as well photon number dephasing into further studies. In this sense, our work accompanies previous works that have considered noisy measurement models for GKP error correction schemes, notably Refs. [42, 69] for gate-based computing and Refs. [68, 76] for measurement-based computing. However, the results of Refs. [42, 69] assume that all circuit elements, that is, gates as well as measurements, are comparably noisy. In particular, the thresholds obtained in Ref. [42] would require measurements with efficiencies above 99%. Having in mind the currently achievable measurement efficiencies and the results of our work that show that the GKP code is sensitive to finite efficiencies in the measurement, we identify finite measurement efficiencies as a central issue for fault-tolerant quantum computing with GKP codes. For example, for topologically protected measurementbased quantum computing that utilizes post-selection, Ref. [76] numerically established a bound on the minimum efficiency $\eta \approx 92.2\%$ below which fault-tolerant computation is impossible. We argue that for the here considered RSB codes [80] it is likely that lower measurement efficiencies will be tolerable in fault-tolerant architectures as the phase measurement is not very sensitive to finite measurement efficiencies. A quantitative analysis of this claim is, however, beyond the scope of this work and is left open for future study.

We note that our results are not specific with respect to the analyzed QEC scheme and can be carried over qualitatively to, for example, concatenated bosonic codes. In fact, our results for different types of measurements as well as the influence of measurement inefficiencies apply qualitatively to any bosonic QEC scheme in which syndrome information is extracted utilizing another bosonic qubit. Examples of such codes are the surface-GKP code (Ref. [32] for a teleportation-based version and Ref. [42] for the gate based version) as well as a foliated version of the surface code [81–84] in which data and syndrome qubits are replaced by codes from the class of rotation symmetric bosonic codes.

We should emphasize that our numerical analysis is still rather idealistic and focuses mostly on the issue of realistic implementations of the phase measurement, restricted to the system that hosts the data qubit. Additionally, we omit a realistic treatment of state preparation errors of the ancilla mode or errors during the execution of the entangling gates. However, this noise model can be justified by recognizing that our main goal is to shed light on the role of different currently available measurement schemes when decoding the encoded information. Furthermore, our model of adaptive homodyne measurements used for the analysis of RSB codes relies on assuming instantaneous adjustment of the local oscillator phase. Still, previous theoretical [64, 85] as well as experimental [52] results suggest that even with a finite response time, adaptive homodyne detection will be superior to standard heterodyne detection.

We conclude by listing open questions for future research in relation to our work. The question to quantify the performance of RSB codes within a fault-tolerant setting, for example based on Bacon-Shor or topological stabilizer codes, remains [16]. Another interesting avenue is to design numerical methods to simulate RSB codes effectively. On another note, our scheme further illustrates the need for improved detection schemes in the microwave regime to overcome the poor measurement efficiencies. One may be able to perform a phase preserving amplification step before releasing the mode to the measurement chain. Finally, it is also interesting to consider alternative approaches to perform the phase measurement, e.g., by using ancillary qubit systems as they are used in schemes for GKP error correction [49, 71, 86].

ACKNOWLEDGMENTS

We thank Laura García Álvarez, Oliver Hahn and David Fitzek for useful discussions. Furthermore, we acknowledge Ingrid Strandberg for useful discussions and comments on the manuscript. G. F. acknowledges support from the Swedish Research Council (Vetenskapsrådet) Grant QuACVA. F.Q. and G.F. acknowledge the financial support from the Knut and Alice Wallenberg Foundation through the Wallenberg Centre for Quantum Technology (WACQT). T.H. and G.F. acknowledge funding through the Chalmers Excellence Initiative Nano. A.L.G. is supported by the Australian Research Council, through the Centre of Excellence for Engineered Quantum Systems (EQUS) project number CE170100009 and Discovery Early Career Research Award project number DE190100380.

Appendix A: Error correction by teleportation

Error correction by teleportation was put forward by Knill [44, 45] as a means of increasing the tolerated error probability per gate in fault-tolerant quantum computing, as well as reducing the resource overhead that typical error correction protocols generated. Here, we briefly recall these ideas as we make considerable use of them in the main text of the article.

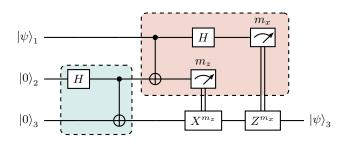


FIG. 12. Conventional quantum teleportation circuit. In the initial step a Bell pair is created with qubits two and three using the Hadamard and the CNOT gate (blue box). Then a Bell measurement between qubits one and two is performed (red box), teleporting the initial state $|\psi\rangle$ to system three up to Pauli corrections determined by the measurement result $\{m_x, m_z\}$.

Knill-EC utilizes the conventional quantum teleportation protocol which is depicted in Fig. 12. In the initial step a Bell state $(|00\rangle_{23} + |11\rangle_{23})/\sqrt{2}$ between systems two and three is created (blue box). Subsequently, using a CNOT and a Hadamard gate as well as measurements in the computational basis, a Bell measurement on the input state and system two is performed with outcome $\{m_x, m_z\} \in \{0, 1\}^2$ (red box). The Bell measurement teleports the input state $|\psi\rangle_1$ to the third system up to a change of the Pauli frame that is known from the measurement result $\{m_x, m_z\}$. However, this can lead to an Pauli error if either one of the measurement results is erroneous.

To circumvent the issue of Pauli errors due to unreliable measurements, one can perform the teleportation circuit (Fig. 12) with encoded qubits, replacing all qubits and operations by logical ones. If the code belongs to the class of stabilizer codes, performing the Bell-basis measurement is equivalent to performing syndrome measurements of the check matrix [44, 45]. From the syndrome **e** the change in the Pauli frame can be determined. In particular, for a code with good error-detecting or -correcting properties, decoding the syndrome **e** yields a more reliable result of the Bell-basis measurement and therefore reduces the error of the teleported state in comparison with the input state. The underlying principle can be elevated from discrete-variable encodings to continuous-variable encodings discussed in the main text, by replacing blocks that encode n physical qubits into a single logical qubit, with a qubit encoded into the continuous degrees of freedom of a physical system.

Appendix B: Error propagation for RSB codes

Ref. [16] showed that the Kraus operators of *any* single-mode quantum channel can be expanded in the

operator basis

$$\hat{E}_k(\theta) = \begin{cases} e^{i\theta\hat{n}}\hat{a}^{|k|} & \text{for } k < 0, \\ (\hat{a}^{\dagger})^{|k|} e^{-i\theta\hat{n}} & \text{for } k \ge 0, \end{cases}$$
(B1)

with $k \in \mathbb{Z}$ representing a shift in the photon number, either upwards (positive) or downwards (negative). It is therefore sufficient to know how an error $\hat{E}_k(\theta)$ propagates through the gates \hat{Z}_N and CROT_{NM} . Using that $f(\hat{n})\hat{a} = \hat{a}f(\hat{n}-1)$ for any analytic function $f(\hat{n})$ we find

$$\hat{Z}_N \hat{E}_k(\theta) = e^{i\pi k/N} \hat{E}_k(\theta) \hat{Z}_N, \qquad (B2)$$

that is, the \hat{Z}_N gate does not amplify errors. Furthermore, denoting with an additional superscript a/b the mode an operator acts on, we find for the CROT gate

$$\operatorname{CROT}_{NM}\hat{E}_{k}^{a}(\theta) = \hat{E}_{k}^{a}(\theta)\hat{E}_{0}^{b}\left(\frac{k\pi}{NM}\right)\operatorname{CROT}_{NM}.$$
(B3)

The rotation error $\hat{E}_0^b(k\pi/NM)$ on mode b that has originated from a number-shift error on mode a is small if |k| < N/2 because in that case the rotation angle $|k|\pi/NM < \pi/2M$ is small with respect to the rotational distance of $|\pm_M\rangle$.

It is also useful to consider the propagation of numbershift errors through the unitary dynamics that are generated by a Hamiltonian that is quadratic in the number operator \hat{n} of a single mode, e.g., the Kerr Hamiltonian $\hat{H}_K = K\hat{n}^2$. The reason is that the Kerr Hamiltonian \hat{H}_{χ} allows for implementing the logical phase gate S = diag(1, i) without the need for the teleportation gadget in Eq. (9) [16]. Commuting $\hat{E}_k(\theta)$ through the unitary generated by this Hamiltonian introduces an additional rotation error [16, 39]

$$e^{i\hat{H}_{K}}\hat{E}_{k}(\theta) \begin{cases} e^{-iKk^{2}}\hat{E}_{k}(\theta+Kk)e^{i\hat{H}_{K}} & \text{for } k < 0, \\ e^{+iKk^{2}}\hat{E}_{k}(\theta+Kk)e^{i\hat{H}_{K}} & \text{for } k \ge 0. \end{cases} (B4)$$

We touch upon the issue of undesired unitary Kerr evolution in Section III in more detail when we discuss the analyzed noise model.

Appendix C: H_{mn}^{ahd} for adaptive homodyne detection

Here we present for completeness the equation that determines the matrix elements of the H^{AHD} matrix for adaptive homodyne measurements denoted as the mark II scheme in Ref. [60]. We do not attempt to reproduce the derivation, only giving the result, namely

$$H_{mn}^{\text{AHD}} = \sum_{p=0}^{\lfloor m/2 \rfloor} \sum_{q=0}^{\lfloor n/2 \rfloor} \gamma_{m,p} \gamma_{n,q} C_{p,q}^{(n,m)}, \qquad (\text{C1})$$

where $\lfloor m/2 \rfloor$ denotes the integer part of m/2 and the coefficient $\gamma_{m,p}$ is given by

$$\gamma_{m,p} = \frac{\sqrt{m!}}{2^p (m-2p)! \, p!}.$$
 (C2)

 $C_{p,q}^{(n,m)}$ can only be expressed in terms of a MacLaurin series expansion [60]. It then takes the form

$$C_{p,q}^{(n,m)} = \sum_{\ell=0}^{\infty} \sum_{\ell'=0}^{\infty} {\binom{n-m}{2} \choose \ell} {\binom{m-n}{2} \choose \ell'} M_{p+\ell,q+\ell'}, \quad (C3)$$

with

$$\binom{\alpha}{n} = \prod_{k=1}^{n} \frac{\alpha - k + 1}{k}, \qquad (C4)$$

the generalized binomial coefficient and the moments $M^{n,m}$ are recursively defined from

$$M_{n,m} = \frac{nM_{n-1,m} + mM_{n,m-1}}{2(n-m)^2 + n + m},$$
 (C5)

with initial values

$$M_{n,0} = M_{0,n} = \frac{1}{(2n+1)(2n-1)\dots 1} = \frac{1}{(2n+1)!!}.$$
(C6)

In practice, we truncate the series expansion for Eq. (C3) as it converges sufficiently fast. For large n, m it usually suffices to truncate the sums at $\ell_{\max} = \ell'_{\max} \approx \max(n, m)$.

Appendix D: Equivalence of entanglement fidelity and logical success probability

We now show the equivalence of entanglement fidelity and logical error probability for the logical channel arising from the error-correction by teleportation circuit for GKP codes. Here, we restrict ourselves to the noise model considered in Section VB, but the extension to arbitrary noise channels should be straightforward if the noise is agnostic of the explicit code state.

Recall that the entanglement fidelity $\mathcal{F}_{\mathcal{E}}$ of the errorcorrection circuit (Fig. 9) is given by

$$F = \frac{1}{4} \sum_{\vec{a}} \sum_{\vec{x}} P(\vec{x}|\vec{a}) \,\delta_{\mathbf{R}_{\vec{x}}|\mathbf{P}_{\vec{a}}},\tag{D1}$$

with $P(\vec{x}|\vec{a}) = \text{Tr}\left[\hat{M}_{x_1} \otimes \hat{M}_{x_2} \mathcal{N}(|\vec{a}\rangle\langle\vec{a}|)\right]$ the conditional probability that a basis state $|\vec{a}\rangle = |a_1\rangle \otimes |a_2\rangle$ subject to the noise $\mathcal{N}(\cdot)$ is assigned the measurement outcome $\vec{x} = (x_1, x_2)^T$. The Kronecker delta $\delta_{\mathbf{R}_{\vec{x}}|\mathbf{P}_{\vec{a}}}$ is one whenever the measurement result yields the correct Pauli recovery operation $\mathbf{R}_{\vec{x}}$ and zero otherwise.

In the case of closest-integer decoding, the measurement operators \hat{M}_x can be written as

$$\hat{M}_x = \sum_{n \in \mathbb{Z}} \int_{(2n+x-1/2)\sqrt{\pi}}^{(2n+x+1/2)\sqrt{\pi}} |p\rangle\!\langle p| \,\mathrm{d}p \equiv \int_{S(x)} |p\rangle\!\langle p| \,\mathrm{d}p \,,$$
(D2)

where the shorthand S(x) for the integration region denotes the line segments that are associated to the outcome x.

The twirling approximation converts coherent Gaussian shifts into incoherent Gaussian shifts so that the logical state takes the form [42]

$$\begin{split} \hat{\psi}_{\delta} &\propto \mathcal{N}_{\sigma_{\mathsf{gkp}}}(|\psi\rangle\langle\psi|_{\mathsf{gkp}}) \tag{D3} \\ &= \int e^{-\frac{s^2 + t^2}{2\sigma_{\mathsf{gkp}}^2}} e^{is\hat{x}} e^{-it\hat{p}} |\psi\rangle\langle\psi|_{\mathsf{gkp}} e^{it\hat{p}} e^{-is\hat{x}} \frac{\mathrm{d}s \,\mathrm{d}t}{2\pi\sigma_{\mathsf{gkp}}^2}, \end{aligned}$$
(D4)

where we used Eq. (30) and $\alpha = \frac{1}{\sqrt{2}}(t+is)$. Intuitively, the twirling approximation results in a grid state where every peak is a physical state with the inconvenience that there are still an infinite number of peaks so that $\hat{\psi}_{\delta}$ still cannot be normalized. To avoid this issue, let us consider for now a superposition of finitely many states and take the appropriate limit to infinity at the end, that is, we express the logical dual-basis code states as

$$|\pm\rangle_{\rm gkp} = \lim_{N_{\rm max}\to\infty} \sum_{n=-N_{\rm max}}^{N_{\rm max}} \frac{|p_n^{\pm} = [2n + (1\pm 1)/2]\sqrt{\pi}\rangle_p}{\sqrt{2N_{\rm max}}},$$
(D5)

where $|p\rangle_p$ denotes a momentum eigenstate.

Having established the necessary definitions, we are now in the position to show that within the twirling approximation the entanglement fidelity $\mathcal{F}_{\mathcal{E}}$ and the logical success probability $P_{\text{succ}}(\sigma) = 1 - P_{\text{err}}(\sigma)$ coincide. First, note that $P(\vec{x}|\vec{a})$ factorizes in the case of independent noise, i.e.,

$$P(\vec{x}|\vec{a}) = \operatorname{Tr}_1[M_{x_1}\mathcal{N}(|a_1\rangle\langle a_1|)]\operatorname{Tr}_2[M_{x_2}\mathcal{N}(|a_2\rangle\langle a_2|)].$$
(D6)

Performing the integrals one derives the expressions for $\operatorname{Tr}_i[M_{x_i}\mathcal{N}_{\sigma_i}(|a_i\rangle\langle a_i|)]$ by inserting the definitions (D2)-(D5), e.g.,

$$\operatorname{Tr}\left[\hat{M}_{+}\mathcal{N}_{\sigma_{\mathsf{gkp}}}(|+\rangle\langle+|)\right] = \int_{S(+)} \langle p|\,\mathcal{N}_{\sigma_{\mathsf{gkp}}}(|+\rangle\langle+|_{\mathsf{gkp}})\,|p\rangle\,\mathrm{d}p \tag{D7}$$

$$= \lim_{N_{\max}\to\infty} \frac{1}{2N_{\max}} \sum_{n,m=N_{\max}}^{N_{\max}} \int_{S(+)} \mathrm{d}p \int_{-\infty}^{\infty} \mathrm{d}s \int_{-\infty}^{\infty} \mathrm{d}t \, \langle p| \, e^{is\hat{x}} e^{-it\hat{p}} \left| p_n^+ \right\rangle \! \langle p_m^+ \right| e^{it\hat{p}} e^{-is\hat{x}} \left| p \right\rangle \frac{e^{-\frac{s-\sigma_{\pi}}{2\sigma_{gkp}^2}}}{2\pi\sigma_{gkp}^2} \tag{D8}$$

$$= \lim_{N_{\max} \to \infty} \frac{1}{2N_{\max}} \sum_{n,m=N_{\max}}^{N_{\max}} \int_{S(+)} \mathrm{d}p \int_{-\infty}^{\infty} \frac{\mathrm{d}s}{\sqrt{2\pi}\sigma_{\mathsf{gkp}}} e^{-s^2/2\sigma_{\mathsf{gkp}}^2 - (p_n^+ - p_m^+)^2\sigma_{\mathsf{gkp}}^2/2} \left\langle p \big| p_n^+ + s \right\rangle \left\langle p_m^+ + s \big| p \right\rangle \tag{D9}$$

$$= \lim_{N_{\max} \to \infty} \frac{1}{2N_{\max}} \sum_{n=N_{\max}}^{N_{\max}} \int_{S(+)} \frac{\mathrm{d}p}{\sqrt{2\pi}\sigma_{\mathsf{gkp}}} e^{-(p_n^+ - p)^2/2\sigma_{\mathsf{gkp}}^2}$$
(D10)

$$= \frac{1}{\sqrt{2\pi}\sigma_{\rm gkp}} \int_{S(+)} e^{-p^2/2\sigma_{\rm gkp}^2} \,\mathrm{d}p\,, \tag{D11}$$

where in the last step we used the shift invariance of the integral to rewrite the $2N_{\text{max}}$ different integrals as $2N_{\text{max}}$ identical integrals. Thus, the result becomes independent of the number of peaks considered in Eq. (D5). We then find the entanglement fidelity

$$\mathcal{F}_{\mathcal{E}} = \frac{1}{4} \sum_{\vec{a}} \sum_{\vec{x}} \operatorname{Tr}_1[M_{x_1} \mathcal{N}_{\sigma_{\text{data}}}(|a_1\rangle\langle a_1|)] \operatorname{Tr}_2[M_{x_2} \mathcal{N}_{\sigma_{\text{anci}}}(|a_2\rangle\langle a_2|)] \delta_{\mathcal{R}_{\vec{x}}|\mathcal{P}_{\vec{a}}}$$
(D12)

$$= \frac{1}{4} \sum_{s_{\text{data}}, s_{\text{anci}} \in \{+, -\}} \operatorname{Tr}_1[M_{s_{\text{data}}} \mathcal{N}_{\sigma_{\text{data}}}(|s_{\text{data}}\rangle\langle s_{\text{data}}|)] \operatorname{Tr}_2[M_{s_{\text{anci}}} \mathcal{N}_{\sigma_{\text{anci}}}(|s_{\text{anci}}\rangle\langle s_{\text{anci}}|)]$$
(D13)

$$= \frac{1}{2\pi\sigma_{\text{data}}\sigma_{\text{anci}}} \left(\int_{S(+)} e^{-\frac{p_1^2}{2\sigma_{\text{data}}^2}} \,\mathrm{d}p_1 \right) \left(\int_{S(+)} e^{-\frac{p_2^2}{2\sigma_{\text{anci}}^2}} \,\mathrm{d}p_2 \right) \tag{D14}$$

$$= p_{\rm succ}(\sigma_{\rm data}) p_{\rm succ}(\sigma_{\rm anci}), \tag{D15}$$

where we used that the Kronecker delta removes one of the sums as there exists only one correct recovery operation for each initial state. This works because the noise structure assures that the probability of choosing the correct recovery operation is always at least as probable as choosing another recovery operation. Thus, the entanglement fidelity is equivalent to the logical success probability when the logical states are described within the twirling approximation and any other noise source can be transformed into an random displacement channel N_{σ} with variance σ^2 .

Appendix E: Details on the numerical implementation

julia [92] programming language. The code for RSB

Our overall numerical implementation builds upon several software packages for python [87–91] as well as the codes is build upon Ref. [16] which can be found on GitHub [93].

1. GKP simulation

Numerically we create regularized GKP states $|\mu_{\delta}\rangle_{\text{gkp}} \propto \exp\left[-\delta^2(\hat{n}+1/2)\right] |\mu\rangle_{\text{gkp}}$ through the equivalence relation to a weighted sum of squeezed displaced states given in Ref. [73] which reads

$$|\mu_{\delta}\rangle \propto \sum_{s\in\mathbb{Z}} e^{-\frac{\pi}{2}(2s+\mu)^{2}\tanh\delta^{2}} \hat{D}((2s+\mu)\sqrt{\pi}) \\ \times \hat{S}(-\ln\sqrt{\sinh\delta^{2}\cosh\delta^{2}}) |0\rangle, \qquad (E1)$$

where $\hat{D}(\alpha) = \exp(\alpha \hat{a}^{\dagger} - \alpha^* \hat{a})$ and $\hat{S}(r) = \exp[\frac{r}{2}(\hat{a}^{\dagger 2} - \hat{a}^2)]$ are the displacement and squeezing operators, respectively.

For a large truncation in Fock space the CZ for GKP codes becomes unwieldy to compute through the direct matrix exponential because the resulting operator is not

- I. L. Chuang, D. W. Leung, and Y. Yamamoto, Bosonic quantum codes for amplitude damping, Phys. Rev. A 56, 1114 (1997).
- [2] P. T. Cochrane, G. J. Milburn, and W. J. Munro, Macroscopically distinct quantum-superposition states as a bosonic code for amplitude damping, Phys. Rev. A 59, 2631 (1999).
- [3] D. Gottesman, A. Kitaev, and J. Preskill, *Encoding a qubit in an oscillator*, Phys. Rev. A 64, 012310 (2001).
- [4] T. C. Ralph, A. Gilchrist, G. J. Milburn, W. J. Munro, and S. Glancy, *Quantum computation with optical coherent states*, Phys. Rev. A 68, 042319 (2003).
- [5] P. W. Shor, Scheme for reducing decoherence in quantum computer memory, Phys. Rev. A 52, R2493 (1995).
- [6] P. W. Shor, in Proceedings of 37th Conference on Foundations of Computer Science (1996) pp. 56–65, iSSN: 0272-5428.
- [7] D. Gottesman, An Introduction to Quantum Error Correction and Fault-Tolerant Quantum Computation, arXiv:0904.2557 [quant-ph] (2009).
- [8] B. M. Terhal, Quantum error correction for quantum memories, Rev. Mod. Phys. 87, 307 (2015).
- [9] A. P. Lund, T. C. Ralph, and H. L. Haselgrove, Fault-Tolerant Linear Optical Quantum Computing with Small-Amplitude Coherent States, Phys. Rev. Lett. 100, 030503 (2008).
- [10] M. Mirrahimi, Z. Leghtas, V. V. Albert, S. Touzard, R. J. Schoelkopf, L. Jiang, and M. H. Devoret, *Dynamically* protected cat-qubits: a new paradigm for universal quantum computation, New J. Phys. 16, 045014 (2014).
- [11] M. H. Michael, M. Silveri, R. Brierley, V. V. Albert, J. Salmilehto, L. Jiang, and S. Girvin, New Class of Quantum Error-Correcting Codes for a Bosonic Mode, Phys. Rev. X 6, 031006 (2016).
- [12] L. Li, C.-L. Zou, V. V. Albert, S. Muralidharan,

sparse. It is useful to note the following decomposition of the CZ gate [94],

$$CZ(s) = BS(\theta) \left[\hat{S}_1(r) \otimes \hat{S}_2(r) \right] BS(\theta - \pi/2), \quad (E2)$$

with $s = 2 \sinh r$, $\cos \theta = (1 + e^{2r})^{-1/2}$, and $BS(\theta) = \exp\left[i\theta\left(\hat{a}_1^{\dagger}\hat{a}_2 + \hat{a}_2^{\dagger}\hat{a}_1\right)\right]$ is a beamsplitter between the two modes. This representation is useful because the Fock space representation of the beamplitter can be computed efficiently with methods for sparse matrices.

Finally, the measurement basis for the closest-integer decoding is constructed by expressing the projector $|x\rangle\langle x|$ in the Fock basis as

$$|x\rangle\!\langle x| = \sum_{n,m=0}^{\infty} \frac{e^{-x^2}}{\sqrt{2^{n+m}\pi \, n! \, m!}} H_n(x) H_m(x) |n\rangle\!\langle m| \,, \ (\text{E3})$$

with $H_n(x)$ the *n*-th Hermite polynomial. Using numerical integration we construct the operators \hat{M}_x [Eq. (D2)] successively from the Fock basis elements $|n\rangle\langle m|$ until a desired accuracy is reached.

S. Girvin, and L. Jiang, *Cat Codes with Optimal Decoherence Suppression for a Lossy Bosonic Channel*, Phys. Rev. Lett. **119**, 030502 (2017).

- [13] L. Li, D. J. Young, V. V. Albert, K. Noh, C.-L. Zou, and L. Jiang, *Phase-engineered bosonic quantum codes*, Phys. Rev. A **103**, 062427 (2021).
- [14] S. Puri, A. Grimm, P. Campagne-Ibarcq, A. Eickbusch, K. Noh, G. Roberts, L. Jiang, M. Mirrahimi, M. H. Devoret, and S. Girvin, *Stabilized Cat in a Driven Nonlinear Cavity: A Fault-Tolerant Error Syndrome Detector*, Phys. Rev. X 9, 041009 (2019).
- [15] J. Guillaud and M. Mirrahimi, Error rates and resource overheads of repetition cat qubits, Phys. Rev. A 103, 042413 (2021).
- [16] A. L. Grimsmo, J. Combes, and B. Q. Baragiola, *Quantum Computing with Rotation-Symmetric Bosonic Codes*, Phys. Rev. X 10, 011058 (2020).
- [17] M. Bergmann and P. van Loock, Quantum error correction against photon loss using multicomponent cat states, Phys. Rev. A 94, 042332 (2016).
- [18] B. Vlastakis, G. Kirchmair, Z. Leghtas, S. E. Nigg, L. Frunzio, S. M. Girvin, M. Mirrahimi, M. H. Devoret, and R. J. Schoelkopf, *Deterministically Encod*ing Quantum Information Using 100-Photon Schrodinger Cat States, Science **342**, 607 (2013).
- [19] Z. Leghtas, S. Touzard, I. M. Pop, A. Kou, B. Vlastakis, A. Petrenko, K. M. Sliwa, A. Narla, S. Shankar, M. J. Hatridge, M. Reagor, L. Frunzio, R. J. Schoelkopf, M. Mirrahimi, and M. H. Devoret, *Confining the state* of light to a quantum manifold by engineered two-photon loss, Science **347**, 853 (2015).
- [20] W. Wang, Y. Wu, Y. Ma, W. Cai, L. Hu, X. Mu, Y. Xu, Z.-J. Chen, H. Wang, Y. P. Song, H. Yuan, C.-L. Zou, L.-M. Duan, and L. Sun, *Heisenberg-limited single-mode* quantum metrology in a superconducting circuit, Nat.

Commun. 10, 4382 (2019).

- [21] A. Grimm, N. E. Frattini, S. Puri, S. O. Mundhada, S. Touzard, M. Mirrahimi, S. M. Girvin, S. Shankar, and M. H. Devoret, *Stabilization and operation of a Kerr-cat qubit*, Nature 584, 205 (2020).
- [22] D. Kienzler, C. Flühmann, V. Negnevitsky, H.-Y. Lo, M. Marinelli, D. Nadlinger, and J. Home, Observation of Quantum Interference between Separated Mechanical Oscillator Wave Packets, Phys. Rev. Lett. 116, 140402 (2016).
- [23] C. Flühmann, T. L. Nguyen, M. Marinelli, V. Negnevitsky, K. Mehta, and J. P. Home, *Encoding a qubit* in a trapped-ion mechanical oscillator, Nature 566, 513 (2019).
- [24] B. de Neeve, T.-L. Nguyen, T. Behrle, and J. P. Home, Error correction of a logical grid state qubit by dissipative pumping, Nat. Phys. 18, 296 (2022).
- [25] N. Ofek, A. Petrenko, R. Heeres, P. Reinhold, Z. Leghtas, B. Vlastakis, Y. Liu, L. Frunzio, S. M. Girvin, L. Jiang, M. Mirrahimi, M. H. Devoret, and R. J. Schoelkopf, *Ex*tending the lifetime of a quantum bit with error correction in superconducting circuits, Nature **536**, 441 (2016).
- [26] L. Hu, Y. Ma, W. Cai, X. Mu, Y. Xu, W. Wang, Y. Wu, H. Wang, Y. P. Song, C.-L. Zou, S. M. Girvin, L.-M. Duan, and L. Sun, *Quantum error correction and uni*versal gate set operation on a binomial bosonic logical qubit, Nat. Phys. 15, 503 (2019).
- [27] S. Rosenblum, P. Reinhold, M. Mirrahimi, L. Jiang, L. Frunzio, and R. J. Schoelkopf, *Fault-tolerant detection* of a quantum error, Science **361**, 266 (2018).
- [28] Y. Ma, Y. Xu, X. Mu, W. Cai, L. Hu, W. Wang, X. Pan, H. Wang, Y. P. Song, C.-L. Zou, and L. Sun, *Error-transparent operations on a logical qubit protected* by quantum error correction, Nat. Phys. 16, 827 (2020).
- [29] W.-L. Ma, M. Zhang, Y. Wong, K. Noh, S. Rosenblum, P. Reinhold, R. J. Schoelkopf, and L. Jiang, *Path-Independent Quantum Gates with Noisy Ancilla*, Phys. Rev. Lett. **125**, 110503 (2020).
- [30] P. Reinhold, S. Rosenblum, W.-L. Ma, L. Frunzio, L. Jiang, and R. J. Schoelkopf, *Error-corrected gates on* an encoded qubit, Nat. Phys. 16, 822 (2020).
- [31] S. Glancy and E. Knill, Error analysis for encoding a qubit in an oscillator, Phys. Rev. A 73, 012325 (2006).
- [32] K. Noh, C. Chamberland, and F. G. Brandão, Low-Overhead Fault-Tolerant Quantum Error Correction with the Surface-GKP Code, PRX Quantum 3, 010315 (2022).
- [33] J. E. Bourassa, R. N. Alexander, M. Vasmer, A. Patil, I. Tzitrin, T. Matsuura, D. Su, B. Q. Baragiola, S. Guha, G. Dauphinais, K. K. Sabapathy, N. C. Menicucci, and I. Dhand, *Blueprint for a Scalable Photonic Fault-Tolerant Quantum Computer*, Quantum 5, 392 (2021).
- [34] I. Tzitrin, J. E. Bourassa, N. C. Menicucci, and K. K. Sabapathy, Progress towards practical qubit computation using approximate Gottesman-Kitaev-Preskill codes, Phys. Rev. A 101, 032315 (2020).
- [35] J. Hastrup, M. V. Larsen, J. S. Neergaard-Nielsen, N. C. Menicucci, and U. L. Andersen, Unsuitability of cubic phase gates for non-Clifford operations on Gottesman-Kitaev-Preskill states, Phys. Rev. A 103, 032409 (2021).
- [36] A. L. Grimsmo and S. Puri, *Quantum Error Correction with the Gottesman-Kitaev-Preskill Code*, PRX Quantum 2, 020101 (2021).
- [37] B. W. Walshe, B. Q. Baragiola, R. N. Alexander, and N. C. Menicucci, *Continuous-variable gate teleportation*

and bosonic-code error correction, Phys. Rev. A **102**, 062411 (2020).

- [38] M. V. Larsen, C. Chamberland, K. Noh, J. S. Neergaard-Nielsen, and U. L. Andersen, *Fault-Tolerant Continuous-Variable Measurement-based Quantum Computation Architecture*, PRX Quantum 2, 030325 (2021).
- [39] V. V. Albert, K. Noh, K. Duivenvoorden, D. J. Young, R. T. Brierley, P. Reinhold, C. Vuillot, L. Li, C. Shen, S. M. Girvin, B. M. Terhal, and L. Jiang, *Performance* and structure of single-mode bosonic codes, Phys. Rev. A 97, 032346 (2018).
- [40] K. Noh, V. V. Albert, and L. Jiang, Quantum Capacity Bounds of Gaussian Thermal Loss Channels and Achievable Rates With Gottesman-Kitaev-Preskill Codes, IEEE Trans. Inf. Theory 65, 2563 (2019).
- [41] N. C. Menicucci, Fault-Tolerant Measurement-Based Quantum Computing with Continuous-Variable Cluster States, Phys. Rev. Lett. 112, 120504 (2014).
- [42] K. Noh and C. Chamberland, Fault-tolerant bosonic quantum error correction with the surface-Gottesman-Kitaev-Preskill code, Phys. Rev. A 101, 012316 (2020).
- [43] Alternatively, one can think about $|+_M\rangle$ teleporting the H gate by post-selecting on the i = 0 outcome.
- [44] E. Knill, Scalable quantum computing in the presence of large detected-error rates, Phys. Rev. A 71, 042322 (2005).
- [45] E. Knill, Quantum computing with realistically noisy devices, Nature 434, 39 (2005).
- [46] R. Lescanne, M. Villiers, T. Peronnin, A. Sarlette, M. Delbecq, B. Huard, T. Kontos, M. Mirrahimi, and Z. Leghtas, *Exponential suppression of bit-flips in a qubit* encoded in an oscillator, Nat. Phys. 16, 509 (2020).
- [47] C. Chamberland, K. Noh, P. Arrangoiz-Arriola, E. T. Campbell, C. T. Hann, J. Iverson, H. Putterman, T. C. Bohdanowicz, S. T. Flammia, A. Keller, G. Refael, J. Preskill, L. Jiang, A. H. Safavi-Naeini, O. Painter, and F. G. Brandão, *Building a Fault-Tolerant Quantum Computer Using Concatenated Cat Codes*, PRX Quantum 3, 010329 (2022).
- [48] J. Guillaud and M. Mirrahimi, Repetition Cat Qubits for Fault-Tolerant Quantum Computation, Phys. Rev. X 9, 041053 (2019).
- [49] P. Campagne-Ibarcq, A. Eickbusch, S. Touzard, E. Zalys-Geller, N. E. Frattini, V. V. Sivak, P. Reinhold, S. Puri, S. Shankar, R. J. Schoelkopf, L. Frunzio, M. Mirrahimi, and M. H. Devoret, *Quantum error correction of a qubit encoded in grid states of an oscillator*, Nature 584, 368 (2020).
- [50] T. Walter, P. Kurpiers, S. Gasparinetti, P. Magnard, A. Potočnik, Y. Salathé, M. Pechal, M. Mondal, M. Oppliger, C. Eichler, and A. Wallraff, *Rapid High-Fidelity Single-Shot Dispersive Readout of Superconducting Qubits*, Phys. Rev. Applied 7, 054020 (2017).
- [51] W. Pfaff, C. J. Axline, L. D. Burkhart, U. Vool, P. Reinhold, L. Frunzio, L. Jiang, M. H. Devoret, and R. J. Schoelkopf, *Controlled release of multiphoton quantum* states from a microwave cavity memory, Nat. Phys. 13, 882 (2017).
- [52] L. S. Martin, W. P. Livingston, S. Hacohen-Gourgy, H. M. Wiseman, and I. Siddiqi, *Implementation of a canonical phase measurement with quantum feedback*, Nat. Phys. 16, 1046 (2020).
- [53] U. Leonhardt, *Measuring the quantum state of light* (Cambridge University Press, Cambridge, 1997).

- [54] In principle, it is possible to engineer an error transparent Hamiltonian that implements the CROT gate using ancillary two-level systems, see Ref. [95]. While the implemented CROT becomes tolerant to photon loss in the bosonic modes, its fidelity is limited by the relaxation of the ancilla systems. Analyzing the performance with error-transparent CROT gates is left for future work.
- [55] See Refs. [96, 97] for proposals to effectively cancel self-Kerr couplings.
- [56] P. A. M. Dirac and N. H. D. Bohr, The quantum theory of the emission and absorption of radiation, Proc. R. Soc. Lond. A 114, 243 (1927).
- [57] L. Susskind and J. Glogower, Quantum mechanical phase and time operator, Phys. Phys. Fiz. 1, 49 (1964).
- [58] D. T. Pegg and S. M. Barnett, Phase properties of the quantized single-mode electromagnetic field, Phys. Rev. A 39, 1665 (1989).
- [59] U. Leonhardt, J. A. Vaccaro, B. Böhmer, and H. Paul, Canonical and measured phase distributions, Phys. Rev. A 51, 84 (1995).
- [60] H. M. Wiseman and R. B. Killip, Adaptive single-shot phase measurements: The full quantum theory, Phys. Rev. A 57, 2169 (1998).
- [61] A. Blais, A. L. Grimsmo, S. Girvin, and A. Wallraff, *Circuit quantum electrodynamics*, Rev. Mod. Phys. 93, 025005 (2021).
- [62] P. Krantz, M. Kjaergaard, F. Yan, T. P. Orlando, S. Gustavsson, and W. D. Oliver, A quantum engineer's guide to superconducting qubits, Appl. Phys. Rev. 6, 021318 (2019).
- [63] H. M. Wiseman, Adaptive Phase Measurements of Optical Modes: Going Beyond the Marginal \$Q\$ Distribution, Phys. Rev. Lett. 75, 4587 (1995).
- [64] H. M. Wiseman and R. B. Killip, Adaptive single-shot phase measurements: A semiclassical approach, Phys. Rev. A 56, 944 (1997).
- [65] M. A. Nielsen, A simple formula for the average gate fidelity of a quantum dynamical operation, Phys. Lett. A 303, 249 (2002).
- [66] M. Horodecki, P. Horodecki, and R. Horodecki, General teleportation channel, singlet fraction, and quasidistillation, Phys. Rev. A 60, 1888 (1999).
- [67] We have checked that for the codes and the errorcorrection circuit here considered it is not advantageous to concatenate the loss channel Eq. (17) with an amplification channel as typically done for GKP codes [see, e.g., 39, and also Sec. V B 1].
- [68] K. Fukui, R. N. Alexander, and P. van Loock, All-optical long-distance quantum communication with Gottesman-Kitaev-Preskill qubits, Phys. Rev. Research 3, 033118 (2021).
- [69] C. Vuillot, H. Asasi, Y. Wang, L. P. Pryadko, and B. M. Terhal, *Quantum error correction with the toric Gottesman-Kitaev-Preskill code*, Phys. Rev. A 99, 032344 (2019).
- [70] K. Fukui, A. Tomita, and A. Okamoto, Analog Quantum Error Correction with Encoding a Qubit into an Oscillator, Phys. Rev. Lett. 119, 180507 (2017).
- [71] B. Royer, S. Singh, and S. Girvin, Stabilization of Finite-Energy Gottesman-Kitaev-Preskill States, Phys. Rev. Lett. 125, 260509 (2020).
- [72] K. R. Motes, B. Q. Baragiola, A. Gilchrist, and N. C. Menicucci, *Encoding qubits into oscillators with atomic* ensembles and squeezed light, Phys. Rev. A 95, 053819

(2017).

- [73] T. Matsuura, H. Yamasaki, and M. Koashi, *Equivalence of approximate Gottesman-Kitaev-Preskill codes*, Phys. Rev. A **102**, 032408 (2020).
- [74] J. S. Ivan, K. K. Sabapathy, and R. Simon, Operator-sum representation for bosonic Gaussian channels, Phys. Rev. A 84, 042311 (2011).
- [75] J. Conrad, Twirling and Hamiltonian engineering via dynamical decoupling for Gottesman-Kitaev-Preskill quantum computing, Phys. Rev. A 103, 022404 (2021).
- [76] K. Fukui, High-threshold fault-tolerant quantum computation with the GKP qubit and realistically noisy devices, arXiv:1906.09767 [quant-ph] (2019).
- [77] B. Schumacher and M. Westmoreland, *Quantum Pro*cesses Systems, and Information (Cambridge University Press, Cambridge, 2010).
- [78] A. Eickbusch, V. Sivak, A. Z. Ding, S. S. Elder, S. R. Jha, J. Venkatraman, B. Royer, S. M. Girvin, R. J. Schoelkopf, and M. H. Devoret, *Fast Universal Control of an Oscillator with Weak Dispersive Coupling to a Qubit*, arXiv:2111.06414 [quant-ph] (2021).
- [79] M. Kudra, M. Kervinen, I. Strandberg, S. Ahmed, M. Scigliuzzo, A. Osman, D. P. Lozano, G. Ferrini, J. Bylander, A. F. Kockum, F. Quijandría, P. Delsing, and S. Gasparinetti, *Robust preparation of Wignernegative states with optimized SNAP-displacement sequences*, arXiv:2111.07965 [quant-ph] (2021).
- [80] We expect the results to hold for any code within the family of number-phase codes.
- [81] R. Raussendorf, J. Harrington, and K. Goyal, A faulttolerant one-way quantum computer, Ann. Phys. (NY) 321, 2242 (2006).
- [82] R. Raussendorf, J. Harrington, and K. Goyal, *Topologi-cal fault-tolerance in cluster state quantum computation*, New J. Phys. 9, 199 (2007).
- [83] A. Bolt, G. Duclos-Cianci, D. Poulin, and T. Stace, *Foli-ated Quantum Error-Correcting Codes*, Phys. Rev. Lett. 117, 070501 (2016).
- [84] B. J. Brown and S. Roberts, Universal fault-tolerant measurement-based quantum computation, Phys. Rev. Research 2, 033305 (2020).
- [85] D. W. Berry and H. M. Wiseman, The effects of time delays in adaptive phase measurements, J. Mod. Opt. 48, 797 (2001).
- [86] B. M. Terhal and D. Weigand, Encoding a qubit into a cavity mode in circuit QED using phase estimation, Phys. Rev. A 93, 012315 (2016).
- [87] J. R. Johansson, P. D. Nation, and F. Nori, *QuTiP 2:* A Python framework for the dynamics of open quantum systems, Comput. Phys. Commun. 184, 1234 (2013).
- [88] C. R. Harris et al., Array programming with NumPy, Nature 585, 357 (2020).
- [89] P. Virtanen et al., SciPy 1.0: fundamental algorithms for scientific computing in Python, Nat. Methods 17, 261 (2020).
- [90] F. Johansson and others, mpmath: a Python library for arbitrary-precision floating-point arithmetic (version 0.18), manual (2013) tex.key: mpmath.
- [91] J. D. Hunter, Matplotlib: A 2D Graphics Environment, Comput. Sci. Eng. 9, 90 (2007).
- [92] J. Bezanson, A. Edelman, S. Karpinski, and V. B. Shah, Julia: A Fresh Approach to Numerical Computing, SIAM Rev. 59, 65 (2017).
- [93] A. L. Grimsmo, Minimal code example for

arXiv:1901.08071. (2020).

- [94] T. Kalajdzievski and N. Quesada, Exact and approximate continuous-variable gate decompositions, Quantum 5, 394 (2021).
- [95] C.-H. Wang, K. Noh, J. Lebreuilly, S. Girvin, and L. Jiang, *Photon-Number-Dependent Hamiltonian En*gineering for Cavities, Phys. Rev. Applied 15, 044026 (2021).
- [96] M. Elliott, J. Joo, and E. Ginossar, Designing Kerr interactions using multiple superconducting qubit types in a single circuit, New J. Phys. 20, 023037 (2018).
- [97] T. Hillmann and F. Quijandría, Designing Kerr Interactions for Quantum Information Processing via Counterrotating Terms of Asymmetric Josephson-Junction Loops, arXiv:2107.06757 [cond-mat, physics:quant-ph] (2021).