How Much Pre-training Is Enough to Discover a Good Subnetwork?

Cameron R. Wolfe* , Fangshuo Liao
* † , Qihan Wang , J. Lyle Kim , and Anastasios Kyrillidis †

Rice University, Computer Science Department {crw13, Fangshuo.Liao, Qihan.Wang, jlylekim, anastasios}@rice.edu

Abstract

Neural network pruning is useful for discovering efficient, high-performing subnetworks within pre-trained, dense network architectures. More often than not, it involves a three-step process—pretraining, pruning, and re-training—that is computationally expensive, as the dense model must be fully pre-trained. While previous work has revealed through experiments the relationship between the amount of pre-training and the performance of the pruned network, a theoretical characterization of such dependency is still missing. Aiming to mathematically analyze the amount of dense network pre-training needed for a pruned network to perform well, we discover a simple theoretical bound in the number of gradient descent pre-training iterations on a twolayer, fully-connected network, beyond which pruning via greedy forward selection [61] yields a subnetwork that achieves good training error. Interestingly, this threshold is shown to be logarithmically dependent upon the size of the dataset, meaning that experiments with larger datasets require more pre-training for subnetworks obtained via pruning to perform well. Lastly, we empirically validate our theoretical results on a multi-layer perceptron trained on MNIST.

*Equal Contribution

[†]Corresponding Author

1 Introduction

Neural network pruning refers to the process of dropping weights in a large neural network without significant degradation of the model's performance, and has been widely applied to model compression [2, 34, 33, 6]. Neural network pruning usually involves three steps: *i*) pre-training, where a large, randomly initialized neural network is trained on a specific dataset to reach a certain test accuracy; *ii*) pruning, where a subset of the neural network weights are dropped; and *iii*) re-training, where the pruned neural network is trained again to maintain the desired accuracy. While some methods perform only a subset of these steps, most of the existing algorithm includes at least the pre-training and the pruning phase.

The above three-step procedure mostly originates from the prominent line of work of the Lottery Ticket Hypothesis [16, 8, 17, 19, 38, 44, 66, 67] (or LTH): i.e., the idea that a pre-trained model contains "lottery tickets" (i.e., smaller subnetworks) such that if we select those "tickets" cleverly, those submodels do not lose much in accuracy while reducing significantly the size of the model. To circumvent the cost of pre-training, several works explore the possibility of pruning networks directly from initialization (i.e., the "strong lottery ticket hypothesis") [18, 51, 49, 59], but subnetwork performance could suffer. Adopting a hybrid approach, good subnetworks can also be obtained from models with minimal pre-training [9, 63] (i.e., "early-bird" tickets): i.e., the pre-training step, though indispensable, needs to be executed for only a small extent before the pruning step can find a small model that performs well (namely the winning ticket). This line of work further promoted the application of pruning algorithms to large neural networks. However, despite its strong support from empirical observation, to the best of our knowledge, the relationship between pre-training and pruning has never been examined from a theoretical perspective.

In this paper, we aim at filling in this gap by bridging the theory of neural networks trained with gradient descent, and the pruning algorithm of greedy forward selection. From this analysis, we discover a simple threshold in the number of pre-training iterations—logarithmically dependent upon the size of the dataset—beyond which subnetworks obtained via greedy forward selection perform well in terms of training error. Such a finding offers a theoretical insight into the early-bird ticket phenomenon and provides intuition for why discovering high-performing subnetworks is more difficult in large-scale experiments [63, 52, 38].

Notation. Vectors are represented with bold type (e.g., \mathbf{x}), while scalars are represented by normal type (e.g., x). $\|\cdot\|_2$ represents the ℓ_2 vector norm. For a function $\phi : \mathbb{R} \to \mathbb{R}$, we use $\|\phi\|_{\mathcal{H}}$ to represent the Hermite norm of ϕ (see Definition 4 of [54]). [N] is used to represent the set of positive integers from 1 to N (i.e., $[N] = \{1 \dots N\}$).

Network Parameterization. For simplicity, we consider a two-layer neural network with N hidden neurons. In particular, given an input vector $\mathbf{x} \in \mathbb{R}^d$, the activation of the *i*th hidden neuron, $\sigma(\cdot, \boldsymbol{\theta}_i)$, is given by:

$$\sigma\left(\mathbf{x},\boldsymbol{\theta}_{i}\right) = N \cdot b_{i}\sigma_{+}\left(\mathbf{a}_{i}^{\top}\mathbf{x}\right).$$
(1)

Here, σ_+ is the activation function. The weights associated with the *i*-th neuron are concatenated into $\boldsymbol{\theta}_i = [b_i, \mathbf{a}_i]$, where $\mathbf{a}_i \in \mathbb{R}^d$ is the first layer weight, and $b_i \in \mathbb{R}$ is the second layer weight. Given input \mathbf{x} , the neural network output $f(\mathbf{x}, \boldsymbol{\Theta})$ can be viewed as the average of the hidden neuron's activation:

$$f(\mathbf{x}, \boldsymbol{\Theta}) = \frac{1}{N} \sum_{i=1}^{N} \sigma(\mathbf{x}, \boldsymbol{\theta}_i), \qquad (2)$$

wher $\Theta = \{\theta_1, \ldots, \theta_N\}$ represents all weights within the two-layer neural network. Two-layer neural networks with the form in (2) have been studied extensively as a simple yet representative instance of deep learning models [12, 47, 54].

In this paper, we shall consider the scheme of neuron pruning. In particular, a pruned network is defined by a subset of the hidden neurons $S \subseteq [N]$ as:

$$f_{\mathcal{S}}(\mathbf{x}, \mathbf{\Theta}) = \frac{1}{|\mathcal{S}|} \sum_{i \in \mathcal{S}} \sigma(\mathbf{x}, \boldsymbol{\theta}_i).$$
(3)

As a special case, we note that the whole network can also be written as $f(\mathbf{x}, \Theta) = f_{[N]}(\mathbf{x}, \Theta)$. We make the following assumption about the neural network:

Assumption 1. (Neural Network) There exists $a \ \delta > 0$ and some $r_1, r_2 \in \mathbb{R}$, such that $\sigma_+(0) = 0, |\sigma_+(\cdot)| \le 1, |\sigma'_+(\cdot)| \le \delta$ and $|\sigma''_+(\cdot)| \le \delta, \ \tau^{r_1} |\sigma_+(a)| \le |\sigma_+(\tau a)| \le \tau^{r_2} |\sigma_+(a)|$ for all $a \in \mathbb{R}$ and $\tau \in (0, 1)$, and $\|\sigma_+\|_{\mathcal{H}} < \infty$ for σ_+ defined in (1). Moreover, before pre-training, the weights of the neural network are initialized according to $b_i \sim \mathcal{N}(0, \omega_b^2)$ and $\mathbf{a}_i \sim \mathcal{N}(0, \omega_a^2 \mathbf{I}_d)$, for some $\omega_a, \omega_b > 0$. Compared with the assumption on the activation function in [54], we added the additional assump-

tion $|\sigma_+(\cdot)| \leq 1$. An example of the activation function that satisfies 1 is the tanh(\cdot) function.

The Dataset. We assume that our network is modeling a dataset $D = \{(\mathbf{x}_j, y_j)\}_{j=1}^m$ with m input-output pairs, where $\mathbf{x}_j \in \mathbb{R}^d$ and $y_j \in \mathbb{R}$ for each $j \in [m]$ satisfy the following assumption:

Assumption 2. (Data) The input and label of the dataset are bounded as $\|\mathbf{x}_j\|_2 \leq 1$ for all $j \in [m]$ and $\sum_{j=1}^m y_j^2 \leq 1$.

For a given network $f_{\mathcal{S}}(\mathbf{x}, \boldsymbol{\Theta})$, we consider the ℓ_2 -norm regression loss over the dataset:

$$\mathcal{L}\left[f_{\mathcal{S}}\left(\cdot,\boldsymbol{\Theta}\right)\right] = \frac{1}{2} \sum_{j=1}^{m} \left(f_{\mathcal{S}}\left(\mathbf{x}_{j},\boldsymbol{\Theta}\right) - y_{j}\right)^{2}.$$
(4)

At pre-training, we use gradient descent (GD) over Θ to minimize the whole network loss $\mathcal{L}[f(\cdot, \Theta)]$:

$$\boldsymbol{\Theta}_{t+1} = \boldsymbol{\Theta}_t - \eta \nabla_{\boldsymbol{\Theta}} \mathcal{L} \left[f(\cdot, \boldsymbol{\Theta}_t) \right].$$
(5)

During pruning, we will track how the subnetwork loss $\mathcal{L}[f_{\mathcal{S}}(\cdot, \Theta)]$ changes as we change the hidden neuron subset \mathcal{S} . We will discuss this in more detail in the section below.

2 Pruning with greedy forward selection

In this section, we focus on a specific and simple algorithm adopted in the pruning stage, namely the Greedy Forward Selection proposed by [61] (see Algorithm 1). Since in the pruning stage the neural network weights are fixed, our discussion in this section will assume a set of given weights Θ . Beginning from an empty subnetwork (i.e., $S = \emptyset$), we aim to discover a subset of neurons S^* given by:

$$\mathcal{S}^{\star} = \operatorname*{arg\,min}_{\mathcal{S}\subseteq[N]} \mathcal{L}[f_{\mathcal{S}}\left(\cdot,\Theta\right)]; \quad |\mathcal{S}^{\star}| \ll N.$$
(6)

Instead of discovering an exact solution to this difficult combinatorial optimization problem, Algorithm 1 is used to find an approximate solution. At each iteration k, we select the neuron that yields the largest decrease in loss. Since Algorithm 1 is an approximation to the optimal solution by its nature, instead of focusing on its optimality, we will investigate the property of $\mathcal{L}[f_{\mathcal{S}}(\cdot, \Theta)]$ when \mathcal{S} is returned by Algorithm 1. Similar to [61], in order to provide an analysis of Algorithm 1, we shall consider the following interpretation from a geometric perspective. We define $\mathbf{y} = [y_1, y_2, \ldots, y_m]$, which represents a concatenated vector of all labels within the dataset. Similarly, we define $\phi_{i,j} = \sigma(\mathbf{x}_j, \boldsymbol{\theta}_i)$ as the output of neuron *i* for the *j*-th input vector in the dataset and construct the vector $\boldsymbol{\Phi}_i = [\phi_{i,1}, \phi_{i,2}, \ldots, \phi_{i,m}]$, which is a concatenated vector of output activations for a single neuron across the entire dataset. The outputs of a pruned network $\hat{\mathbf{y}} = [f_{\mathcal{S}}(\mathbf{x}_1, \boldsymbol{\Theta}), \ldots, f_{\mathcal{S}}(\mathbf{x}_m, \boldsymbol{\Theta})]$ can then be

Algorithm 1 Greedy Forward Selection

1: $S_0 := \emptyset$ 2: for k = 1, 2, ... do 3: # Select a new neuron 4: $i_k := \underset{i \in [N]}{\operatorname{arg\,min}} \mathcal{L}\left[f_{\mathcal{S}_{k-1} \cup \{i\}}(\cdot, \Theta)\right]$ 5: # Add neuron to the subnetwork 6: $\mathcal{S}_k := \mathcal{S}_{k-1} \cup \{i_k\}$ 7: end for 8: return \mathcal{S}

viewed as a convex combination of Φ_1, \ldots, Φ_N . We use \mathcal{M}_N to denote the convex hull over such activation vectors for all N neurons, and, with a slight abuse of notation, use $\mathsf{Vert}(\mathcal{M}_N)$ to denote the set of neuron outputs Φ_1, \ldots, Φ_m . Notice that $\mathsf{Vert}(\mathcal{M}_N)$ must cover the vertices of \mathcal{M}_N :

$$\mathcal{M}_N = \operatorname{Conv} \left\{ \Phi_i : i \in [N] \right\}; \quad \operatorname{Vert}(\mathcal{M}_N) = \left\{ \Phi_i : i \in [N] \right\}.$$

$$\tag{7}$$

Intuitively, \mathcal{M}_N forms a marginal polytope of the feature map for all neurons in the two-layer network across every data point. Using the construction \mathcal{M}_N , the ℓ_2 loss can be written as follows:

$$\ell(\mathbf{z}) = \frac{1}{2} \|\mathbf{z} - \mathbf{y}\|^2; \quad \mathbf{z} \in \mathcal{M}_N.$$
(8)

With this geometric interpretation of the neural network output, we can relax the combinatorial problem in (6) to $\min_{\mathbf{z} \in \mathcal{M}_N} \ell(\mathbf{z})$. Moreover, using this construction, we can write the update rule for Algorithm 1 as:

(Select new neuron):
$$\mathbf{q}_k = \underset{\mathbf{q} \in \mathsf{Vert}(\mathcal{M}_n)}{\arg\min} \ell\left(\frac{1}{k} \cdot (\mathbf{z}_{k-1} + \mathbf{q})\right)$$
 (9)

(Add neuron to subnetwork):
$$\mathbf{z}_k = \mathbf{z}_{k-1} + \mathbf{q}_k$$
 (10)

(Uniform average of neuron outputs):
$$\mathbf{u}_k = \frac{1}{k} \cdot \mathbf{z}_k.$$
 (11)

In words, (9)-(11) includes the output of a new neuron, given by \mathbf{q}_k , within the current subnetwork at each pruning iteration based on a greedy minimization of the loss $\ell(\cdot)$. Then, the output of the pruned subnetwork over the dataset at the k-th iteration, given by \mathbf{u}_k , is computed by taking a uniform average over the activation vectors of the k active neurons in \mathbf{z}_k . From this perspective, we have that $\mathbf{u}_k = [f_{\mathcal{S}_k}(\mathbf{x}_1, \boldsymbol{\Theta}), \ldots, f_{\mathcal{S}_k}(\mathbf{x}_m, \boldsymbol{\Theta})]$. Notably, the procedure in (9)-(11) can select the same neuron multiple times during successive pruning iterations. Such selection with replacement can be interpreted as a form of training during pruning—multiple selections of the same neuron is equivalent to modifying the neuron's output layer weight b_i in (1). Nonetheless, we highlight that such "training" does not violate the core purpose and utility of pruning: we still obtain a smaller subnetwork with performance comparable to the dense network from which it was derived.

3 How much pre-training do we really need?

As previously stated, no existing theoretical analysis has quantified the impact of pre-training on the performance of a pruned subnetwork. Here, we consider this problem by extending analysis for pruning via greedy forward selection to determine the relationship between GD pre-training and subnetwork training loss. For the convenience of our analysis, for a fixed set of neural network weights Θ , we define $\mathcal{D}_{\mathcal{M}_N} = \max_{\mathbf{u}, \mathbf{v} \in \mathcal{M}_N} \|\mathbf{u} - \mathbf{v}\|_2$. Our first lemma characterizes the training loss convergence during the pruning phase based on a general neural network state.

Lemma 1. Fix the weights Θ of the two-layer neural network $f(\cdot, \Theta)$ defined in (2). Then Algorithm 1 generates the sequence $\{S_k\}_{k=1}^{\infty}$ satisfying

$$\mathcal{L}\left[f_{\mathcal{S}_{k}}\left(\cdot,\boldsymbol{\Theta}\right)\right] \leq \frac{1}{k} \mathcal{L}\left[f_{\mathcal{S}_{1}}\left(\cdot,\boldsymbol{\Theta}\right)\right] + \frac{1+\log k}{2k} \mathcal{D}_{\mathcal{M}_{N}}^{2} + \frac{k-1}{k} \mathcal{L}\left[f\left(\cdot,\boldsymbol{\Theta}\right)\right]$$
(12)

Proof. The idea is similar to [61]. To start, we define \mathbf{q}'_k and \mathbf{u}'_k as follows:

$$\mathbf{q}_{k}^{\prime} = \operatorname*{arg\,min}_{\mathbf{u}\in\mathcal{M}_{N}} \left\langle
abla \ell \left(\mathbf{u}_{k-1}
ight), \mathbf{u}
ight
angle; \quad \mathbf{u}_{k}^{\prime} = rac{1}{k} \left(\mathbf{z}_{k-1} + \mathbf{q}_{k}^{\prime}
ight),$$

Since \mathbf{q}'_k is the minimizer of a linear objective in a polytope, we must have that $\mathbf{q}'_k \in \text{Vert}(\mathcal{M}_N)$. Therefore, by (9) and (10), and due to the optimality of \mathbf{q}_k , we must have that:

$$\ell(\mathbf{u}_k) = \ell\left(\frac{1}{k}\left(\mathbf{z}_{k-1} + \mathbf{q}_k\right)\right) \le \ell\left(\frac{1}{k}\left(\mathbf{z}_{k-1} + \mathbf{q}'_k\right)\right) = \ell\left(\mathbf{u}'_k\right).$$

We further notice that the objective in (8) is quadratic. Therefore, we have:

$$\ell\left(\mathbf{u}_{k}\right) \leq \ell\left(\mathbf{u}_{k}'\right) = \ell\left(\mathbf{u}_{k-1}\right) + \left\langle\nabla\ell\left(\mathbf{u}_{k-1}\right), \mathbf{u}_{k}' - \mathbf{u}_{k-1}\right\rangle + \frac{1}{2}\left\|\mathbf{u}_{k}' - \mathbf{u}_{k-1}\right\|_{2}^{2}.$$
(13)

Moreover, (11) implies $\mathbf{u}'_k - \mathbf{u}_{k-1} = \frac{k-1}{k}\mathbf{u}_{k-1} + \frac{1}{k}\mathbf{q}'_k - \mathbf{u}_{k-1} = \frac{1}{k}(\mathbf{q}'_k - \mathbf{u}_{k-1})$. Therefore (13) becomes:

$$\ell\left(\mathbf{u}_{k}\right) \leq \ell\left(\mathbf{u}_{k-1}\right) + \frac{1}{k}\left\langle\nabla\ell\left(\mathbf{u}_{k-1}\right), \mathbf{q}_{k}' - \mathbf{u}_{k-1}\right\rangle + \frac{1}{2k^{2}}\left\|\mathbf{q}_{k}' - \mathbf{u}_{k-1}\right\|_{2}^{2}.$$
(14)

Again, since the objective in (8) is quadratic, we must have that ℓ is convex. Therefore:

$$\min_{\mathbf{u}\in\mathcal{M}_{N}}\ell\left(\mathbf{u}\right) \geq \min_{\mathbf{u}\in\mathcal{M}_{N}}\left\{\ell\left(\mathbf{u}_{k-1}\right) + \left\langle\nabla\ell\left(\mathbf{u}_{k-1}\right), \mathbf{u} - \mathbf{u}_{k-1}\right\rangle\right\} \\ \geq \ell\left(\mathbf{u}_{k-1}\right) + \left\langle\nabla\ell\left(\mathbf{u}_{k-1}\right), \mathbf{q}_{k}' - \mathbf{u}_{k-1}\right\rangle.$$

Since $\hat{\mathbf{y}} = [f(\mathbf{x}_1, \boldsymbol{\Theta}), \dots, f(\mathbf{x}_m, \boldsymbol{\Theta})] = \frac{1}{N} \sum_{i=1}^{N} \boldsymbol{\Phi}_i \in \mathcal{M}_N$, we must have that:

$$\mathcal{L}\left[f\left(\cdot,\boldsymbol{\Theta}\right)\right] = \ell\left(\hat{\mathbf{y}}\right) \ge \min_{\mathbf{u}\in\mathcal{M}_{N}}\ell\left(\mathbf{u}\right) \ge \ell\left(\mathbf{u}_{k-1}\right) + \left\langle\nabla\ell\left(\mathbf{u}_{k-1}\right), \mathbf{q}_{k}' - \mathbf{u}_{k-1}\right\rangle.$$
(15)

Plugging (15) into (14) and noticing that $\|\mathbf{q}'_k - \mathbf{u}_{k-1}\|_2 \leq \mathcal{D}_{\mathcal{M}_N}$ gives:

$$\ell\left(\mathbf{u}_{k}\right) - \mathcal{L}\left[f\left(\cdot,\mathbf{\Theta}\right)\right] \leq \left(1 - \frac{1}{k}\right) \ell\left(\mathbf{u}_{k-1}\right) + \frac{1}{k} \mathcal{L}\left[f\left(\cdot,\mathbf{\Theta}\right)\right] + \frac{1}{2k^{2}} \mathcal{D}_{\mathcal{M}_{N}}^{2} - \mathcal{L}\left[f\left(\cdot,\mathbf{\Theta}\right)\right]$$
$$\leq \left(1 - \frac{1}{k}\right) \left(\ell\left(\mathbf{u}_{k-1}\right) - \mathcal{L}\left[f\left(\cdot,\mathbf{\Theta}\right)\right]\right) + \frac{1}{2k^{2}} \mathcal{D}_{\mathcal{M}_{N}}^{2}$$

Unrolling the iterates gives:

$$\begin{split} \ell\left(\mathbf{u}_{k}\right) - \mathcal{L}\left[f\left(\cdot,\boldsymbol{\Theta}\right)\right] &\leq \prod_{t=1}^{k} \left(1 - \frac{1}{k}\right) \left(\ell\left(\mathbf{u}_{1}\right) - \mathcal{L}\left[f\left(\cdot,\boldsymbol{\Theta}\right)\right]\right) + \frac{\mathcal{D}_{\mathcal{M}_{N}}^{2}}{2} \sum_{t=1}^{k} t^{-2} \prod_{j=t+1}^{k} \left(1 - \frac{1}{j}\right) \\ &= \prod_{t=1}^{k} \frac{k - 1}{k} \left(\ell\left(\mathbf{u}_{1}\right) - \mathcal{L}\left[f\left(\cdot,\boldsymbol{\Theta}\right)\right]\right) + \frac{\mathcal{D}_{\mathcal{M}_{N}}^{2}}{2} \sum_{t=1}^{k} t^{-2} \prod_{j=t+1}^{k} \frac{j - 1}{j} \\ &= \frac{1}{k} \left(\ell\left(\mathbf{u}_{1}\right) - \mathcal{L}\left[f\left(\cdot,\boldsymbol{\Theta}\right)\right]\right) + \frac{\mathcal{D}_{\mathcal{M}_{N}}^{2}}{2k} \sum_{t=1}^{k} t^{-1} \\ &\leq \frac{1}{k} \left(\ell\left(\mathbf{u}_{1}\right) - \mathcal{L}\left[f\left(\cdot,\boldsymbol{\Theta}\right)\right]\right) + \frac{1 + \log k}{2k} \mathcal{D}_{\mathcal{M}_{N}}^{2} \end{split}$$

This shows that:

$$\ell\left(\mathbf{u}_{k}\right) \leq \frac{1}{k}\ell\left(\mathbf{u}_{1}\right) + \frac{1+\log k}{2k}\mathcal{D}_{\mathcal{M}_{N}}^{2} + \frac{k-1}{k}\mathcal{L}\left[f\left(\cdot,\boldsymbol{\Theta}\right)\right].$$

Plugging in $\mathcal{L}[f_{\mathcal{S}_{k}}(\cdot, \Theta)] = \ell(\mathbf{u}_{k})$ and $\mathcal{L}[f_{\mathcal{S}_{1}}(\cdot, \Theta)] = \ell(\mathbf{u}_{1})$ gives the desired result.

Lemma 1 characterizes the pruned network loss using a combination of three terms. Notably, both the first term and the second term decrease as the number of greedy forward selection steps kgrows. In the limit of $k \to \infty$, the pruned network loss $\mathcal{L}[f_{\mathcal{S}_k}(\cdot, \Theta)]$ decreases to the loss achieved by the dense network $\mathcal{L}[f(\cdot, \Theta)]$. However, to guarantee the sparsity of the pruned network, we need that the first and second terms in (12) can decrease to a meaningfully small scale within a moderate number of greedy forward selection steps. This requires us to provide an upper bound of both $\mathcal{L}[f_{\mathcal{S}_1}(\cdot, \Theta)]$ and $\mathcal{D}_{\mathcal{M}_N}$.

3.1 Bounding Initial Pruning Loss and the Diameter

In this subsection, we shall focus on the upper bound of $\mathcal{L}[f_{\mathcal{S}_1}(\cdot, \Theta)]$ and $\mathcal{D}_{\mathcal{M}_N}$. Recall that we define $\mathcal{D}_{\mathcal{M}_N} = \max_{\mathbf{u}, \mathbf{v} \in \mathcal{M}_N} \|\mathbf{u} - \mathbf{v}\|_2$. Since \mathcal{M}_N is defined as the convex hull over Φ_1, \ldots, Φ_N , we can show the $\mathcal{D}_{\mathcal{M}_N}$ can be controlled by the maximum difference between two vertices. We formulate this idea in the lemma below.

Lemma 2. Let $\mathcal{D}' = \max_{i,j \in [N]} \| \Phi_i - \Phi_j \|_2$. Then we have $\mathcal{D}' \geq \mathcal{D}_{\mathcal{M}_N}$.

Since this is a standard result for convex polytope, we defer the Proof to Appendix A. By Lemma 2, to provide an upper bound on $\mathcal{D}_{\mathcal{M}_N}$, it suffice to bound \mathcal{D}' . Applying the triangle inequality, we can upper bound \mathcal{D}' by

$$\mathcal{D}' \le \max_{i,j \in [N]} \left(\|\mathbf{\Phi}_i\|_2 + \|\mathbf{\Phi}_j\|_2 \right) \le 2 \max_{i \in [N]} \|\mathbf{\Phi}_i\|_2$$

Recall that $\mathbf{\Phi}_i$ is the hidden neuron output over all input vectors. Therefore, $\|\mathbf{\Phi}_i\|_2$ depends on the weight of the neural network. However, to further incorporate the loss dynamic of the pretraining into the analysis, we have to develop a universal upper bound on $\|\mathbf{\Phi}_i\|_2$ for all weights in the trajectory of the gradient descent. With sufficient over-parameterization, we can bound $\|\mathbf{\Phi}_i\|_2$ at any time step of the gradient descent pre-training. **Lemma 3.** Let Assumption 1 and Assumption 2 hold. Let Φ_1, \ldots, Φ_N be the hidden neuron outputs defined over any neural network weights $\Theta = \Theta_t$ for $t = 1, 2, \ldots$. If the number of neurons $N = \Omega\left(\frac{m^4}{\lambda_{\min}^8}\mathcal{L}\left[f\left(\cdot,\Theta_0\right)\right]^2\right)$, then with high probability we have that $\|\Phi_i\|_2 \leq C_3 N^{\frac{1}{4}}$ for some constant $C_3 > 0$.

Proof. Let Φ_i denote the outputs of neuron *i* for the whole dataset at an arbitrary time step *t* during the pre-training. That is, for an arbitrary *t*, we consider $\Phi_i = [\sigma(\mathbf{x}_1, \theta_{i,t}), \ldots, \sigma(\mathbf{x}_m, \theta_{i,t})]$. Then we have that:

$$\left\|\boldsymbol{\Phi}_{i}\right\|_{2} = \left(\sum_{j=1}^{m} \sigma\left(\mathbf{x}_{j}, \boldsymbol{\theta}_{i,t}\right)^{2}\right)^{\frac{1}{2}} \leq \sqrt{m} \max_{j \in [m]} \left|\sigma\left(\mathbf{x}_{j}, \boldsymbol{\theta}_{i,t}\right)\right|.$$
(16)

Recall that $\sigma(\mathbf{x}_j, \boldsymbol{\theta}_{i,t}) = Nb_{i,t}\sigma_+ \left(\mathbf{a}_{i,t}^\top \mathbf{x}_j\right)$. By our choice of σ_+ in Assumption 1, we must have that $\left|\sigma_+ \left(\mathbf{a}_{i,t}^\top \mathbf{x}_j\right)\right| \leq 1$. Therefore, (16) becomes:

$$\left\|\boldsymbol{\Phi}_{i}\right\|_{2} \leq \sqrt{m}N\left|b_{i,t}\right|.$$
(17)

It boils down to bounding $|b_{i,t}|$. We use the following decomposition:

$$|b_{i,t}| \le |b_{i,0}| + |b_{i,t} - b_{i,0}|.$$

Since $b_{i,0} \sim \mathcal{N}(0,\omega_b)$, with high probability we have that $|b_{i,0}| \leq C_4 \omega_b$ for some constant C_4 . To bound $|b_{i,t} - b_{i,0}|$, we use the argument that the weight perturbation is small when the overparameterization is large, as follows. We first need to upper-bound the gradient. To start, the gradient with respect to \mathbf{b}_i can be written as:

$$\frac{\partial \mathcal{L}\left[f\left(\cdot,\boldsymbol{\Theta}_{t}\right)\right]}{\partial b_{i}} = \sum_{j=1}^{m} \left(f\left(\mathbf{x}_{j},\boldsymbol{\Theta}_{t}\right) - y_{j}\right) \sigma_{+}\left(\mathbf{a}_{i,t}^{\top}\mathbf{x}_{j}\right).$$

By the choice of our activation function, we have $\left|\sigma_{+}\left(\mathbf{a}_{i,t}^{\top}\mathbf{x}_{j}\right)\right| \leq 1$, and further:

$$\left|\frac{\partial \mathcal{L}\left[f\left(\cdot,\boldsymbol{\Theta}_{t}\right)\right]}{\partial b_{i}}\right| \leq \sum_{j=1}^{m} \left|f\left(\mathbf{x}_{j},\boldsymbol{\Theta}_{t}\right) - y_{j}\right| \leq \sqrt{m} \left\|\hat{\mathbf{y}}_{t} - \mathbf{y}\right\|_{2} = \sqrt{m} \mathcal{L}\left[f\left(\cdot,\boldsymbol{\Theta}_{t}\right)\right]^{\frac{1}{2}}.$$

This implies that

$$|b_{i,t} - b_{i,0}| = \sum_{\tau=0}^{t-1} |b_{i,\tau+1} - b_{i,\tau}| \le \eta \sum_{\tau=0}^{t-1} \left| \frac{\partial \mathcal{L}\left[f\left(\cdot, \Theta_t\right)\right]}{\partial b_i} \right| \le \eta \sqrt{m} \sum_{\tau=0}^{t-1} \mathcal{L}\left[f\left(\cdot, \Theta_\tau\right)\right]^{\frac{1}{2}}.$$

By Theorem 7, we have that:

$$\begin{split} \sum_{\tau=0}^{t-1} \mathcal{L} \left[f\left(\cdot, \boldsymbol{\Theta}_{\tau}\right) \right]^{\frac{1}{2}} &\leq \mathcal{L} \left[f\left(\cdot, \boldsymbol{\Theta}_{0}\right) \right]^{\frac{1}{2}} \sum_{t=0}^{\tau-1} \left(1 - C_{1} \eta N \lambda_{\min}^{2} \right)^{\frac{\tau}{2}} \\ &\leq \mathcal{L} \left[f\left(\cdot, \boldsymbol{\Theta}_{0}\right) \right]^{\frac{1}{2}} \sum_{t=0}^{\tau-1} \left(1 - \frac{1}{2} C_{1} \eta N \lambda_{\min}^{2} \right)^{\tau} \\ &\leq \frac{2}{C_{1} \eta N \lambda_{\min}^{2}} \mathcal{L} \left[f\left(\cdot, \boldsymbol{\Theta}_{0}\right) \right]^{\frac{1}{2}} \end{split}$$

Thus we have:

$$|b_{i,t} - b_{i,0}| \le \eta \sqrt{m} \cdot \frac{2}{C_1 \eta N \lambda_{\min}^2} \mathcal{L} \left[f\left(\cdot, \mathbf{\Theta}_0\right) \right]^{\frac{1}{2}} = \frac{2\sqrt{m}}{C_1 N \lambda_{\min}^2} \mathcal{L} \left[f\left(\cdot, \mathbf{\Theta}_0\right) \right]^{\frac{1}{2}}$$

When $N = \Omega\left(\frac{m^4}{\lambda_{\min}^8} \mathcal{L}\left[f\left(\cdot, \Theta_0\right)\right]^2\right)$, we have that $\frac{2\sqrt{m}}{C_1 N \lambda_{\min}^2} \mathcal{L}\left[f\left(\cdot, \Theta_0\right)\right]^{\frac{1}{2}} \leq C_2 m^{-\frac{1}{2}} N^{-\frac{3}{4}}$ for some constant $C_2 > 0$. Therefore, with high probability, $|b_{i,t}|$ can be bounded as:

$$|b_{i,t}| \le |b_{i,0}| + |b_{i,t} - b_{i,0}| \le C_4 \omega_b + C_2 m^{-\frac{1}{2}} N^{-\frac{3}{4}} \le (C_2 + C_4) m^{-\frac{1}{2}} N^{-\frac{3}{4}} \le C_3 m^{-\frac{1}{2}} N^{-\frac{3}{4}},$$

by letting $C_3 = C_2 + C_4$. Plugging the bound of $|b_{i,t}|$ into (17), we have:

$$\|\mathbf{\Phi}_i\|_2 \le \sqrt{m}N \cdot C_3 m^{-\frac{1}{2}} N^{-\frac{3}{4}} = C_3 N^{\frac{1}{4}}.$$

With an established bound of $\|\mathbf{\Phi}_i\|_2$, we can provide a bound for both $\mathcal{D}_{\mathcal{M}_N}$ and $\mathcal{L}[f_{\mathcal{S}_1}(\cdot, \mathbf{\Theta}_t)]$.

Theorem 1. Let Assumption 1 and Assumption 2 hold. Let \mathcal{M}_N be the polytope formed by neuron outputs from the pre-trained network with gradient descent. If $N = \Omega\left(\frac{m^4}{\lambda_{\min}^8} \mathcal{L}\left[f\left(\cdot, \Theta_0\right)\right]^2\right)$, then with high probability, we have that:

$$\mathcal{D}_{\mathcal{M}_N} = O\left(N^{\frac{1}{4}}\right); \quad \mathcal{L}\left[f_{\mathcal{S}_1}\left(\cdot, \mathbf{\Theta}_t\right)\right] \le O\left(\sqrt{N}\right).$$

Proof. To show the upper bound on $\mathcal{D}_{\mathcal{M}_N}$, we can directly apply Lemma 3 and Lemma 2 to get that:

$$\mathcal{D}_{\mathcal{M}_{N}} \le \mathcal{D}' \le 2 \max_{i \in [N]} \|\Phi_{i}\|_{2} \le 2C_{3}N^{\frac{1}{4}} = O\left(N^{\frac{1}{4}}\right)$$

To show the upper bound on $\mathcal{L}[f_{\mathcal{S}_1}(\cdot, \Theta_t)]$, we let $i^* \in \mathcal{S}_1$ be given. Then it holds that:

$$\mathcal{L}\left[f_{\mathcal{S}_{1}}\left(\cdot, \boldsymbol{\Theta}_{t}\right)\right] = \frac{1}{2} \left\|\boldsymbol{\Phi}_{i^{*}} - \mathbf{y}\right\|_{2}^{2} \leq \frac{1}{2} \left(\left\|\boldsymbol{\Phi}_{i^{*}}\right\|_{2} + \left\|\mathbf{y}\right\|_{2}\right)_{2}^{2} \leq \left\|\boldsymbol{\Phi}_{i^{*}}\right\|_{2}^{2} + \left\|\mathbf{y}\right\|_{2}^{2}.$$

By Assumption 2, we have that $\|\mathbf{y}\|_2 = 1$. Moreover, by Lemma 3 we have that $\|\mathbf{\Phi}_{i^*}\|_2 \leq C_3 N^{\frac{1}{4}}$. Therefore, we have:

$$\mathcal{L}\left[f_{\mathcal{S}_1}\left(\cdot, \boldsymbol{\Theta}_t\right)\right] \le C_3^2 \sqrt{N} + 1 \le (C_3^2 + 1)\sqrt{N} = O\left(\sqrt{N}\right).$$

Under the setting of Theorem 1, the training loss convergence during the pruning phase in Lemma 1 becomes:

$$\mathcal{L}\left[f_{\mathcal{S}_{k}}\left(\cdot,\boldsymbol{\Theta}\right)\right] \leq \frac{1}{k} \mathcal{L}\left[f_{\mathcal{S}_{1}}\left(\cdot,\boldsymbol{\Theta}\right)\right] + \frac{1 + \log k}{2k} \mathcal{D}_{\mathcal{M}_{N}}^{2} + \frac{k - 1}{k} \mathcal{L}\left[f\left(\cdot,\boldsymbol{\Theta}\right)\right]$$
$$\leq \frac{1}{k} \cdot O\left(\sqrt{N}\right) + \frac{1 + \log k}{2k} \cdot O\left(N^{\frac{1}{4}}\right)^{2} + \frac{k - 1}{k} \mathcal{L}\left[f\left(\cdot,\boldsymbol{\Theta}\right)\right]$$
$$= O\left(\frac{\log k}{k} \cdot \sqrt{N}\right) + \frac{k - 1}{k} \mathcal{L}\left[f\left(\cdot,\boldsymbol{\Theta}\right)\right]$$

In this scenario, Lemma 1 shows a $O\left(\frac{\log k}{k}\right)$ decay of the loss on the pruned neural network, up to the loss achieved by the dense neural network. Additionally, because Algorithm 1 selects a single neuron during each iteration, we must have $|\mathcal{S}_k| \leq k$. In order to guarantee that $\mathcal{L}\left[f_{\mathcal{S}_k}\left(\cdot,\Theta\right)\right] \leq \epsilon + \mathcal{L}\left[f\left(\cdot,\Theta\right)\right]$ for some $\epsilon > 0$, we enforce $\frac{\log k}{k} \cdot \sqrt{N} \leq \epsilon$ to obtain that $k = O\left(\frac{\sqrt{N}}{\epsilon} \left|W_0\left(-\frac{\epsilon}{\sqrt{N}}\right)\right|\right)$ where $W_0(\cdot)$ is the Lamber W function. Further applying that $W_0(x) \leq \log x$ gives that the resulting subnetwork satisfies the sparsity constraint $|\mathcal{S}_k| = O\left(\frac{\sqrt{N}}{\epsilon} \log \frac{\sqrt{N}}{\epsilon}\right)$. This shows that greedy forward selection is able to obtain an error close to $\mathcal{L}\left[f\left(\cdot,\Theta\right)\right]$ in a with a small sparsity. In the next section, we proceed to investigate how $\mathcal{L}\left[f\left(\cdot,\Theta\right)\right]$ evolves during the pre-training phase.

3.2 Connecting with Pre-training Loss Convergence

By leveraging the recently developed result of neural network training convergence [35], we can extend Lemma 1 with the following upper bound on the dense neural network loss after pre-training. To state the result, we first define the network-related quantity λ_{\min} and λ_{\max} as follows

Definition 1. Consider the first-layer output matrix at initialization $\Psi \in \mathbb{R}^{N \times m}$ given by $\Psi_{ij} = \sigma_+ \left(\mathbf{a}_{i,0}^\top \mathbf{x}_j \right)$. We define $\lambda_{\min} = \frac{1}{\sqrt{N}} \sigma_{\min} \left(\Psi \right)$ and $\lambda_{\max} = \frac{1}{\sqrt{N}} \sigma_{\max} \left(\Psi \right)$.

It is hard to provide a precise lower bound on λ_{\min} , but we can estimate its scale using the following reasoning. Since $\mathbf{a}_{i,0} \sim \mathcal{N}\left(0, \omega_a^2 \mathbf{I}_d\right)$ are Gaussian random vectors, the pre-activation values $\mathbf{a}_{i,0}^\top \mathbf{x}_j$ follows a Gaussian distribution. Moreover, the activation function $\sigma_+(\cdot)$ further "squeezes" the value into the interval [-1, 1]. Therefore, when ω_a is large enough, $\sigma_+\left(\mathbf{a}_{i,0}^\top \mathbf{x}_j\right)$ behaves similar to a Gaussian distribution with constant variance. Since $\mathbf{\Psi} \in \mathbb{R}^{N \times m}$, standard random matrix theory shows that $\sigma_{\min}(\mathbf{\Psi}) = \Theta\left(\sqrt{N}\right)$ with high probability when m is fixed. Therefore, we can estimate that $\lambda_{\min} = \Theta(1)$. In Appendix C we provide experimental results to verify that $\sigma_{\min}(\mathbf{\Psi}) = \Theta\left(\sqrt{N}\right)$.

Theorem 2. Let Assumption 1 and Assumption 2 hold, and that a two-layer network of width $N = \Omega\left(\frac{m^4}{\lambda_{\min}^8}\mathcal{L}\left[f\left(\cdot,\Theta_0\right)\right]^2\right)$ was pre-trained for t iterations with gradient descent in (5) over a dataset D of size m.¹ Let Θ_0 denote the weights at initialization. If we choose the step size $\eta = O\left(\frac{1}{\sqrt{m}\left(1+\mathcal{L}\left[f\left(\cdot,\Theta_0\right)\right]^{\frac{1}{2}}\right)+N\lambda_{\max}^2}\right)$, then the sequence $\{\mathcal{S}_k\}_{k=1}^\infty$ generated by applying Algorithm 1 to the pre-trained network satisfies:

$$\mathcal{L}\left[f_{\mathcal{S}_{k}}\left(\cdot,\boldsymbol{\Theta}_{t}\right)\right] \leq O\left(\frac{\log k}{k}\cdot\sqrt{N}\right) + \left(1 - C_{1}\eta N\lambda_{\min}^{2}\right)^{t}\mathcal{L}\left[f\left(\cdot,\boldsymbol{\Theta}_{0}\right)\right],$$

for some constant $C_1 > 0$.

Since the proof only involves applying the existing characterization of the training convergence in [54] to the bound in Lemma 1, we defer the proof to Appendix B. Notice that the loss in Theorem 2 only decreases during successive pruning iterations if the rightmost term does not dominate the expression, i.e., all other terms decay as $O\left(\frac{\log k}{k}\right)$. If this term does not decay with increasing k,

¹This overparameterization assumption is mild in comparison to previous work [1, 12].

the upper bound on subnetwork training loss deteriorates, thus eliminating any guarantees on subnetwork performance. Interestingly, we discover that the tightness of the upper bound in Theorem 2 depends on the number of dense networks pre-training iterations.

Theorem 3. Adopting identical assumptions and notation as Theorem 2, assume the dense network is pruned via greedy forward selection for k iterations. The resulting subnetwork is guaranteed to achieve a training loss $O\left(\frac{\log k}{k} \cdot \sqrt{N}\right)$ if t—the number of gradient descent pre-training iterations on the dense network—satisfies the following condition:

$$t \gtrsim O\left(\frac{-\log k}{\log\left(1 - C_1 \eta N \lambda_{\min}^2\right)}\right), \quad where \ C_1 \ is \ a \ positive \ constant.$$
(18)

Otherwise, the loss of the pruned network is not guaranteed to improve over successive iterations of greedy forward selection.

Proof. From Theorem 3, one can observe that the term $O\left(\frac{\log k}{k} \cdot \sqrt{N}\right)$ dominates only when:

$$\frac{\log k}{k} \cdot \sqrt{N} \ge \left(1 - C_1 \eta N \lambda_{\min}^2\right)^t \mathcal{L}\left[f\left(\cdot, \boldsymbol{\Theta}_0\right)\right].$$

Therefore, to guarantee that $O\left(\frac{\log k}{k} \cdot \sqrt{N}\right)$ dominates, t must satisfy:

$$t \ge \frac{\log\left(\frac{\sqrt{N}\log k}{k\mathcal{L}[f(\cdot,\Theta_0)]}\right)}{\log\left(1 - C_1\eta N\lambda_{\min}^2\right)} \ge \frac{-\log k - \log \mathcal{L}\left[f\left(\cdot,\Theta_0\right)\right]}{\log\left(1 - C_1\eta N\lambda_{\min}^2\right)} = O\left(\frac{-\log k}{\log\left(1 - C_1\eta N\lambda_{\min}^2\right)}\right),$$

since $\mathcal{L}[f(\cdot, \Theta_0)]$ is independent of k.

Theorem 3 states that a threshold exists in the number of GD pre-training iterations of a dense network, beyond which subnetworks derived with greedy selection are guaranteed to achieve good training loss. Denoting this threshold as t^* . Consider the choice of η in Theorem 2. When $N \gg m$, the step size becomes $\eta = O\left(\frac{1}{N\lambda_{\max}^2}\right)$ and in this case $t^* = O\left(\frac{-\log k}{\log(1-C_1\cdot\lambda_{\min}^2/\lambda_{\max}^2)}\right)$. This implies that the threshold of the pre-training steps depends on $\frac{\lambda_{\max}}{\lambda_{\min}}$, the condition number of Ψ . Since Ψ is close to a random Gaussian matrix, $\frac{\lambda_{\max}}{\lambda_{\min}}$ increases as the size of the dataset m increases. This implies that larger datasets require more pre-training for high-performing subnetworks to be discovered. Our finding provides theoretical insight regarding i) how much pre-training is sufficient to discover a subnetwork that performs well and ii) the difficulty of discovering high-performing subnetworks in large-scale experiments (i.e., large datasets require more pre-training).

4 Related work

Many variants have been proposed for both structured [22, 31, 37, 61] and unstructured [13, 14, 16, 21] pruning. Generally, structured pruning, which prunes entire channels or neurons of a network instead of individual weights, is considered more practical, as it can achieve speedups without leveraging specialized libraries for sparse computation. Existing pruning criterion include the norm of weights [31, 37], feature reconstruction error [25, 40, 62, 64], or even gradient-based sensitivity

measures [4, 56, 68]. While most pruning methodologies perform backward elimination of neurons within the network [16, 17, 37, 38, 64], some recent research has focused on forward selection structured pruning strategies [61, 62, 68]. We adopt greedy forward selection within this work, as it has been previously shown to yield superior performance in comparison to greedy backward elimination, and it is a simple algorithm to apply.

Empirical analysis of pruning techniques has inspired associated theoretical developments. Several works have derived bounds for the performance and size of subnetworks discovered in randomlyinitialized networks [41, 46, 48]. Other theoretical works analyze pruning via greedy forward selection [61, 62]. In addition to enabling analysis with respect to subnetwork size, pruning via greedy forward selection was shown to work well in practice for large-scale architectures and datasets. Some findings from these works apply to randomly-initialized networks given proper assumptions [61, 41, 46, 48], but, to the best of our knowledge, no work yet analyzes how different levels of pre-training impact the performance of pruned networks from a theoretical perspective.

Our analysis resembles that of the Frank-Wolfe algorithm [15, 29], a widely-used and simple technique for constrained, convex optimization. Recent work has shown that training deep networks with Frank-Wolfe can be made feasible in certain cases despite the non-convex nature of neural network training [3, 50]. Instead of training networks from scratch with Frank-Wolfe, however, we use a Frank-Wolfe-style approach to greedily select neurons from a pre-trained model. Such a formulation casts structured pruning as convex optimization over a marginal polytope, which can be analyzed similarly to Frank-Wolfe [61, 62] and loosely approximates networks trained with standard, gradient-based techniques [61]. Several distributed variants of the Frank-Wolfe algorithm have been analyzed theoretically [55, 57, 26], though our analysis most closely resembles that of [5]. Alternative methods of analysis for greedy selection algorithms could also be constructed with the use of sub-modular optimization techniques [45].

Much work has been done to analyze the convergence properties of neural networks trained with gradient-based techniques [7, 23, 27, 65]. Such convergence rates were originally explored for wide, two-layer neural networks using mean-field analysis techniques [43, 42]. Similar techniques were later used to extend such analysis to deeper models [39, 58]. Generally, recent work on neural network training analysis has led to novel analysis techniques [23, 27], extensions to alternate optimization methodologies [28, 47], and even generalizations to different architectural components [20, 32, 65]. By adopting and extending such analysis, we aim to simply bridge the gap between the theoretical understanding of neural network training and LTH.

5 Empirical validation

In this section, we empirically validate our theoretical results. Pruning via greedy forward selection has already been empirically analyzed in previous work. Therefore, we focus on an in-depth analysis of the scaling properties of greedy forward selection with respect to the size and complexity of the underlying dataset. This experimental setup will better support our theoretical result in Section 3.2, which predicts that larger datasets require more pre-training for subnetworks obtained via greedy forward selection to perform well. Experiments are run on an internal cluster with two Nvidia RTX 3090 GPUs using the public implementation of greedy forward selection [60]. Further experimental results are deferred to Appendix E.

We perform structured pruning experiments with two-layer networks on MNIST [11] by pruning hidden neurons via greedy forward selection. To match the single output neuron setup described in

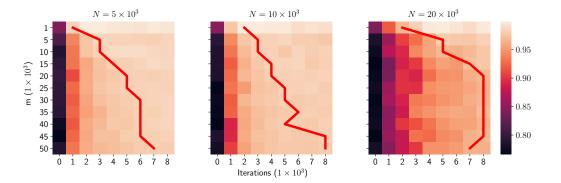


Figure 1: Pruned, two-layer models on MNIST. Sub-plots depict different dense network sizes, while the x and y axis depict the number of pre-training iterations and the sub-dataset size, respectively. Color represents training accuracy, and the red line depicts the point at which subnetworks surpass the performance of the best pruned model on the full dataset for different sub-dataset sizes.

Section 1, we binarize MNIST labels by considering all labels less than five as zero and vice versa. Our model architecture matches the description in Section 1 with a few minor differences. Namely, we adopt a ReLU hidden activation and apply a sigmoid output transformation to enable training with binary cross-entropy loss. Experiments are conducted with several different hidden dimensions (i.e., $N \in \{5K, 10K, 20K\}$).

To study how dataset size impacts subnetwork performance, we construct sub-datasets of sizes 1K to 50K (i.e., in increments of 5K) from the original MNIST dataset by uniformly sampling examples from the 10 original classes. The two-layer network is pre-trained for 8K iterations in total and pruned every 1K iterations to a size of 200 hidden nodes. After pruning, the accuracy of the pruned model over the entire training dataset is recorded (i.e., no fine-tuning is performed), allowing the impact of dataset size and pre-training length on subnetwork performance to be observed. See Figure 1 for these results, which are averaged across three trials.

Discussion. The performance of pruned subnetworks in Figure 1 matches the theoretical analysis provided in Section 3 for all different sizes of two-layer networks. Namely, as the dataset size increases, so does the amount of pre-training required to produce a high-performing subnetwork. To see this, one can track the trajectory of the red line, which traces the point at which the accuracy of the best performing subnetwork for the full dataset is surpassed at each sub-dataset size. This trajectory clearly illustrates that pre-training requirements for high-performing subnetworks increase with the size of the dataset. Furthermore, this increase in the amount of required pre-training is seemingly logarithmic, as the trajectory typically plateaus at larger dataset sizes.

Interestingly, despite the use of a small-scale dataset, high-performing subnetworks are never discovered at initialization, revealing that some minimal amount of pre-training is often required to obtain a good subnetwork via greedy forward selection. Previous work claims that high-performing subnetworks may exist at initialization in theory. In contrast, our empirical analysis shows that this is not the case even in simple experimental settings.

6 Conclusion

In this work, we theoretically analyze the impact of dense network pre-training on the performance of a pruned subnetwork obtained via greedy forward selection. By expressing pruned network loss with respect to the number of gradient descent iterations performed on its associated dense network, we discover a threshold in the number of pre-training iterations beyond which a pruned subnetwork achieves good training loss. Our theoretical result implies the dependency of this threshold on the size of the dataset, which offers intuition into the early-bird ticket phenomenon and the difficulty of replicating pruning experiments at scale. We also provide empirical verification of our theoretical findings over several datasets and network architectures, showing that the amount of pre-training required to discover a winning ticket is consistently dependent on the size of the underlying dataset. Other than the materials discussed in the main text, we also included in the appendix:

- A distributed version of the greedy forward selection algorithm and its empirical performance evaluation (See Appendix D).
- Additional experimental result on applying greedy forward selection to the pruning of deep neural networks. (See Appendix E).

Several open problems remain, such as extending our analysis beyond two-layer networks, deriving generalization bounds for subnetworks pruned with greedy forward selection, or even using our theoretical results to discover new heuristic methods for identifying early-bird tickets in practice.

References

- [1] Zeyuan Allen-Zhu, Yuanzhi Li, and Yingyu Liang. Learning and generalization in overparameterized neural networks, going beyond two layers. *arXiv preprint arXiv:1811.04918*, 2018.
- [2] Sajid Anwar, Kyuyeon Hwang, and Wonyong Sung. Structured pruning of deep convolutional neural networks, 2015.
- [3] Francis Bach. Breaking the Curse of Dimensionality with Convex Neural Networks. arXiv e-prints, art. arXiv:1412.8690, December 2014.
- [4] Cenk Baykal, Lucas Liebenwein, Igor Gilitschenski, Dan Feldman, and Daniela Rus. SiPPing Neural Networks: Sensitivity-informed Provable Pruning of Neural Networks. arXiv e-prints, art. arXiv:1910.05422, October 2019.
- [5] Aurélien Bellet, Yingyu Liang, Alireza Bagheri Garakani, Maria-Florina Balcan, and Fei Sha. A distributed frank-wolfe algorithm for communication-efficient sparse learning. In *Proceedings* of the 2015 SIAM international conference on data mining, pages 478–486. SIAM, 2015.
- [6] Davis Blalock, Jose Javier Gonzalez Ortiz, Jonathan Frankle, and John Guttag. What is the state of neural network pruning?, 2020.
- [7] Xiangyu Chang, Yingcong Li, Samet Oymak, and Christos Thrampoulidis. Provable benefits of overparameterization in model compression: From double descent to pruning neural networks. arXiv preprint arXiv:2012.08749, 2020.

- [8] Tianlong Chen, Jonathan Frankle, Shiyu Chang, Sijia Liu, Yang Zhang, Michael Carbin, and Zhangyang Wang. The lottery tickets hypothesis for supervised and self-supervised pre-training in computer vision models. arXiv preprint arXiv:2012.06908, 2020.
- [9] Xiaohan Chen, Yu Cheng, Shuohang Wang, Zhe Gan, Zhangyang Wang, and Jingjing Liu. EarlyBERT: Efficient BERT Training via Early-bird Lottery Tickets. arXiv e-prints, art. arXiv:2101.00063, December 2020.
- [10] Jia Deng, Wei Dong, Richard Socher, Li-Jia Li, Kai Li, and Li Fei-Fei. Imagenet: A largescale hierarchical image database. In 2009 IEEE conference on computer vision and pattern recognition, pages 248–255. Ieee, 2009.
- [11] Li Deng. The mnist database of handwritten digit images for machine learning research. IEEE Signal Processing Magazine, 29(6):141–142, 2012.
- [12] Simon Du, Jason Lee, Haochuan Li, Liwei Wang, and Xiyu Zhai. Gradient descent finds global minima of deep neural networks. In *International Conference on Machine Learning*, pages 1675–1685. PMLR, 2019.
- [13] Utku Evci, Trevor Gale, Jacob Menick, Pablo Samuel Castro, and Erich Elsen. Rigging the Lottery: Making All Tickets Winners. arXiv e-prints, art. arXiv:1911.11134, November 2019.
- [14] Utku Evci, Yani A. Ioannou, Cem Keskin, and Yann Dauphin. Gradient Flow in Sparse Neural Networks and How Lottery Tickets Win. arXiv e-prints, art. arXiv:2010.03533, October 2020.
- [15] Marguerite Frank, Philip Wolfe, et al. An algorithm for quadratic programming. Naval research logistics quarterly, 3(1-2):95–110, 1956.
- [16] Jonathan Frankle and Michael Carbin. The Lottery Ticket Hypothesis: Finding Sparse, Trainable Neural Networks. arXiv e-prints, art. arXiv:1803.03635, March 2018.
- [17] Jonathan Frankle, Gintare Karolina Dziugaite, Daniel M. Roy, and Michael Carbin. Stabilizing the Lottery Ticket Hypothesis. arXiv e-prints, art. arXiv:1903.01611, March 2019.
- [18] Jonathan Frankle, Gintare Karolina Dziugaite, Daniel M Roy, and Michael Carbin. Pruning neural networks at initialization: Why are we missing the mark? *arXiv preprint arXiv:2009.08576*, 2020.
- [19] Trevor Gale, Erich Elsen, and Sara Hooker. The State of Sparsity in Deep Neural Networks. arXiv e-prints, art. arXiv:1902.09574, February 2019.
- [20] Surbhi Goel, Adam Klivans, and Raghu Meka. Learning One Convolutional Layer with Overlapping Patches. arXiv e-prints, art. arXiv:1802.02547, February 2018.
- [21] Song Han, Huizi Mao, and William J. Dally. Deep Compression: Compressing Deep Neural Networks with Pruning, Trained Quantization and Huffman Coding. arXiv e-prints, art. arXiv:1510.00149, October 2015.
- [22] Song Han, Xingyu Liu, Huizi Mao, Jing Pu, Ardavan Pedram, Mark A. Horowitz, and William J. Dally. EIE: Efficient Inference Engine on Compressed Deep Neural Network. arXiv e-prints, art. arXiv:1602.01528, February 2016.

- [23] Boris Hanin and Mihai Nica. Finite depth and width corrections to the neural tangent kernel. arXiv preprint arXiv:1909.05989, 2019.
- [24] Kaiming He, Xiangyu Zhang, Shaoqing Ren, and Jian Sun. Deep Residual Learning for Image Recognition. arXiv e-prints, art. arXiv:1512.03385, December 2015.
- [25] Yihui He, Xiangyu Zhang, and Jian Sun. Channel Pruning for Accelerating Very Deep Neural Networks. arXiv e-prints, art. arXiv:1707.06168, July 2017.
- [26] Jie Hou, Xianlin Zeng, Gang Wang, Jian Sun, and Jie Chen. Distributed momentum-based frank-wolfe algorithm for stochastic optimization. *IEEE/CAA Journal of Automatica Sinica*, 2022.
- [27] Arthur Jacot, Franck Gabriel, and Clément Hongler. Neural tangent kernel: Convergence and generalization in neural networks. arXiv preprint arXiv:1806.07572, 2018.
- [28] Gauri Jagatap and Chinmay Hegde. Learning relu networks via alternating minimization. arXiv preprint arXiv:1806.07863, 2018.
- [29] Martin Jaggi. Revisiting Frank-Wolfe: Projection-free sparse convex optimization. In Sanjoy Dasgupta and David McAllester, editors, *Proceedings of the 30th International Conference on Machine Learning*, volume 28 of *Proceedings of Machine Learning Research*, pages 427–435, Atlanta, Georgia, USA, 17–19 Jun 2013. PMLR. URL http://proceedings.mlr.press/v28/jaggi13.html.
- [30] Alex Krizhevsky, Geoffrey Hinton, et al. Learning multiple layers of features from tiny images. 2009.
- [31] Hao Li, Asim Kadav, Igor Durdanovic, Hanan Samet, and Hans Peter Graf. Pruning Filters for Efficient ConvNets. arXiv e-prints, art. arXiv:1608.08710, August 2016.
- [32] Yuanzhi Li and Yang Yuan. Convergence Analysis of Two-layer Neural Networks with ReLU Activation. arXiv e-prints, art. arXiv:1705.09886, May 2017.
- [33] Zhuo Li, Hengyi Li, and Lin Meng. Model compression for deep neural networks: A survey. Computers, 12(3), 2023. ISSN 2073-431X. doi: 10.3390/computers12030060. URL https: //www.mdpi.com/2073-431X/12/3/60.
- [34] Tailin Liang, John Glossner, Lei Wang, Shaobo Shi, and Xiaotong Zhang. Pruning and quantization for deep neural network acceleration: A survey, 2021.
- [35] Chaoyue Liu, Libin Zhu, and Mikhail Belkin. Loss landscapes and optimization in overparameterized non-linear systems and neural networks, 2021.
- [36] Kuang Liu. Pytorch-cifar. https://github.com/kuangliu/pytorch-cifar, 2017.
- [37] Zhuang Liu, Jianguo Li, Zhiqiang Shen, Gao Huang, Shoumeng Yan, and Changshui Zhang. Learning Efficient Convolutional Networks through Network Slimming. arXiv e-prints, art. arXiv:1708.06519, August 2017.

- [38] Zhuang Liu, Mingjie Sun, Tinghui Zhou, Gao Huang, and Trevor Darrell. Rethinking the Value of Network Pruning. *arXiv e-prints*, art. arXiv:1810.05270, October 2018.
- [39] Yiping Lu, Chao Ma, Yulong Lu, Jianfeng Lu, and Lexing Ying. A Mean-field Analysis of Deep ResNet and Beyond: Towards Provable Optimization Via Overparameterization From Depth. arXiv e-prints, art. arXiv:2003.05508, March 2020.
- [40] Jian-Hao Luo, Jianxin Wu, and Weiyao Lin. ThiNet: A Filter Level Pruning Method for Deep Neural Network Compression. arXiv e-prints, art. arXiv:1707.06342, July 2017.
- [41] Eran Malach, Gilad Yehudai, Shai Shalev-Shwartz, and Ohad Shamir. Proving the Lottery Ticket Hypothesis: Pruning is All You Need. arXiv e-prints, art. arXiv:2002.00585, February 2020.
- [42] Song Mei, Andrea Montanari, and Phan-Minh Nguyen. A Mean Field View of the Landscape of Two-Layers Neural Networks. arXiv e-prints, art. arXiv:1804.06561, April 2018.
- [43] Song Mei, Theodor Misiakiewicz, and Andrea Montanari. Mean-field theory of two-layers neural networks: dimension-free bounds and kernel limit. arXiv e-prints, art. arXiv:1902.06015, February 2019.
- [44] Ari S Morcos, Haonan Yu, Michela Paganini, and Yuandong Tian. One ticket to win them all: generalizing lottery ticket initializations across datasets and optimizers. arXiv preprint arXiv:1906.02773, 2019.
- [45] George L Nemhauser, Laurence A Wolsey, and Marshall L Fisher. An analysis of approximations for maximizing submodular set functions—i. *Mathematical programming*, 14(1):265–294, 1978.
- [46] Laurent Orseau, Marcus Hutter, and Omar Rivasplata. Logarithmic Pruning is All You Need. arXiv e-prints, art. arXiv:2006.12156, June 2020.
- [47] Samet Oymak and Mahdi Soltanolkotabi. Towards moderate overparameterization: global convergence guarantees for training shallow neural networks. arXiv e-prints, art. arXiv:1902.04674, February 2019.
- [48] Ankit Pensia, Shashank Rajput, Alliot Nagle, Harit Vishwakarma, and Dimitris Papailiopoulos. Optimal lottery tickets via subsetsum: Logarithmic over-parameterization is sufficient. arXiv preprint arXiv:2006.07990, 2020.
- [49] Ankit Pensia, Shashank Rajput, Alliot Nagle, Harit Vishwakarma, and Dimitris Papailiopoulos. Optimal lottery tickets via subsetsum: Logarithmic over-parameterization is sufficient, 2021.
- [50] Sebastian Pokutta, Christoph Spiegel, and Max Zimmer. Deep Neural Network Training with Frank-Wolfe. *arXiv e-prints*, art. arXiv:2010.07243, October 2020.
- [51] Vivek Ramanujan, Mitchell Wortsman, Aniruddha Kembhavi, Ali Farhadi, and Mohammad Rastegari. What's Hidden in a Randomly Weighted Neural Network? *arXiv e-prints*, art. arXiv:1911.13299, November 2019.

- [52] Alex Renda, Jonathan Frankle, and Michael Carbin. Comparing Rewinding and Fine-tuning in Neural Network Pruning. *arXiv e-prints*, art. arXiv:2003.02389, March 2020.
- [53] Mark Sandler, Andrew Howard, Menglong Zhu, Andrey Zhmoginov, and Liang-Chieh Chen. Mobilenetv2: Inverted residuals and linear bottlenecks. In *Proceedings of the IEEE conference* on computer vision and pattern recognition, pages 4510–4520, 2018.
- [54] Chaehwan Song, Ali Ramezani-Kebrya, Thomas Pethick, Armin Eftekhari, and Volkan Cevher. Subquadratic overparameterization for shallow neural networks. Advances in Neural Information Processing Systems, 34, 2021.
- [55] Hoi-To Wai, Jean Lafond, Anna Scaglione, and Eric Moulines. Decentralized frank-wolfe algorithm for convex and nonconvex problems. *IEEE Transactions on Automatic Control*, 62 (11):5522–5537, 2017.
- [56] Chaoqi Wang, Guodong Zhang, and Roger Grosse. Picking Winning Tickets Before Training by Preserving Gradient Flow. *arXiv e-prints*, art. arXiv:2002.07376, February 2020.
- [57] Wenhan Xian, Feihu Huang, and Heng Huang. Communication-efficient frank-wolfe algorithm for nonconvex decentralized distributed learning. In *Proceedings of the AAAI Conference on Artificial Intelligence*, volume 35, pages 10405–10413, 2021.
- [58] Ruibin Xiong, Yunchang Yang, Di He, Kai Zheng, Shuxin Zheng, Chen Xing, Huishuai Zhang, Yanyan Lan, Liwei Wang, and Tie-Yan Liu. On Layer Normalization in the Transformer Architecture. arXiv e-prints, art. arXiv:2002.04745, February 2020.
- [59] Zheyang Xiong, Fangshuo Liao, and Anastasios Kyrillidis. Strong lottery ticket hypothesis with ε -perturbation, 2022.
- [60] Mao Ye. Network-pruning-greedy-forward-selection. https://github.com/lushleaf/ Network-Pruning-Greedy-Forward-Selection, 2021.
- [61] Mao Ye, Chengyue Gong, Lizhen Nie, Denny Zhou, Adam Klivans, and Qiang Liu. Good subnetworks provably exist: Pruning via greedy forward selection. In *International Conference* on Machine Learning, pages 10820–10830. PMLR, 2020.
- [62] Mao Ye, Lemeng Wu, and Qiang Liu. Greedy Optimization Provably Wins the Lottery: Logarithmic Number of Winning Tickets is Enough. arXiv e-prints, art. arXiv:2010.15969, October 2020.
- [63] Haoran You, Chaojian Li, Pengfei Xu, Yonggan Fu, Yue Wang, Xiaohan Chen, Richard G Baraniuk, Zhangyang Wang, and Yingyan Lin. Drawing early-bird tickets: Towards more efficient training of deep networks. arXiv preprint arXiv:1909.11957, 2019.
- [64] Ruichi Yu, Ang Li, Chun-Fu Chen, Jui-Hsin Lai, Vlad I. Morariu, Xintong Han, Mingfei Gao, Ching-Yung Lin, and Larry S. Davis. NISP: Pruning Networks using Neuron Importance Score Propagation. arXiv e-prints, art. arXiv:1711.05908, November 2017.
- [65] Xiao Zhang, Yaodong Yu, Lingxiao Wang, and Quanquan Gu. Learning one-hidden-layer relu networks via gradient descent. In *The 22nd International Conference on Artificial Intelligence* and Statistics, pages 1524–1534. PMLR, 2019.

- [66] Hattie Zhou, Janice Lan, Rosanne Liu, and Jason Yosinski. Deconstructing Lottery Tickets: Zeros, Signs, and the Supermask. *arXiv e-prints*, art. arXiv:1905.01067, May 2019.
- [67] Michael Zhu and Suyog Gupta. To prune, or not to prune: exploring the efficacy of pruning for model compression. *arXiv e-prints*, art. arXiv:1710.01878, October 2017.
- [68] Zhuangwei Zhuang, Mingkui Tan, Bohan Zhuang, Jing Liu, Yong Guo, Qingyao Wu, Junzhou Huang, and Jinhui Zhu. Discrimination-aware Channel Pruning for Deep Neural Networks. arXiv e-prints, art. arXiv:1810.11809, October 2018.

A Proof of Lemma 2

Proof. We will proceed with the proof by induction on the scope of Φ_i 's that \mathbf{u} and \mathbf{v} are composed of. To be more specific, we will show that $\|\mathbf{u} - \mathbf{v}\|_2 \leq \mathcal{D}'$ for all $\mathbf{u}, \mathbf{v} \in \operatorname{Conv} \{\Phi_i; i \in [n]\}$ for $n = 1, \ldots, N$. For the base case, we consider n = 1. In this case, we must have that $\mathbf{u} = \Phi_1 = \mathbf{v}$. Therefore, $\|\mathbf{u} - \mathbf{v}\|_2 = 0 \leq \mathcal{D}'$. For the inductive case, suppose that our claim is true for $n = 1, \ldots, n'$. We shall prove that it is true for n = n' + 1. In this case,

$$\mathbf{u} = \sum_{i=1}^{n'+1} \gamma_i \mathbf{\Phi}_i; \quad \mathbf{v} = \sum_{i=1}^{n'+1} \gamma'_i \mathbf{\Phi}_i$$

for some $\{\gamma_i\}_{i=1}^{n'+1}$ and $\{\gamma'_i\}_{i=1}^{n'+1}$ satisfying $\sum_{i=1}^{n'+1} \gamma_i = \sum_{i=1}^{n'+1} \gamma'_i = 1$ and $\gamma_i \ge 0, \gamma'_i \ge 0$ for all $i \in [n'+1]$. Without loss of generality, let $\gamma_{n'+1} \ge \gamma'_{n'+1}$. If $\gamma_{n'+1} = 1$, then we have

$$\begin{aligned} \|\mathbf{u} - \mathbf{v}\|_{2} &= \left\| \mathbf{\Phi}_{n'+1} - \sum_{i=1}^{n'+1} \gamma_{i}' \mathbf{\Phi}_{i} \right\|_{2} \\ &= \left\| \sum_{i=1}^{n'} \gamma_{i}' \left(\mathbf{\Phi}_{n'+1} - \mathbf{\Phi}_{i} \right) \right\|_{2} \\ &\leq \sum_{i=1}^{n'} \gamma_{i}' \left\| \mathbf{\Phi}_{n'+1} - \mathbf{\Phi}_{i} \right\|_{2} \\ &\leq \mathcal{D}' \sum_{i=1}^{n'} \gamma_{i}' \\ &\leq \mathcal{D}' \end{aligned}$$

Otherwise, we can suppose $\gamma'_{n'+1} \leq \gamma_{n'+1} < 1$. In this case, we can write **u** and **v** as

$$\mathbf{u} = \gamma_{n'+1} \mathbf{\Phi}_{n'+1} + (1 - \gamma_{n'+1}) \sum_{i=1}^{n'} \frac{\gamma_i}{1 - \gamma_{n'+1}} \mathbf{\Phi}_i = \gamma_{n'+1} \mathbf{\Phi}_{n'+1} + (1 - \gamma_{n'+1}) \mathbf{u}'$$
$$\mathbf{v} = \gamma_{n'+1}' \mathbf{\Phi}_{n'+1} + (1 - \gamma_{n'+1}') \sum_{i=1}^{n'} \frac{\gamma_i'}{1 - \gamma_{n'+1}'} \mathbf{\Phi}_i = \gamma_{n'+1}' \mathbf{\Phi}_{n'+1} + (1 - \gamma_{n'+1}') \mathbf{v}'$$

for some $\mathbf{u}', \mathbf{v}' \in \operatorname{Conv} \{ \Phi_i : i \in [n'] \}$. Then by the inductive hypothesis, we have $\|\mathbf{u}' - \mathbf{v}'\|_2 \leq \mathcal{D}'$. Thus we have

$$\begin{aligned} \|\mathbf{u} - \mathbf{v}\|_{2} &= \left\| \left(\gamma_{n'+1} - \gamma_{n'+1}' \right) \left(\mathbf{\Phi}_{n'+1} - \mathbf{v}' \right) + (1 - \gamma_{n'+1}) \left(\mathbf{u}' - \mathbf{v}' \right) \right\|_{2} \\ &\leq \left(\gamma_{n'+1} - \gamma_{n'+1}' \right) \left\| \mathbf{\Phi}_{n'+1} - \mathbf{v}' \right\|_{2} + (1 - \gamma_{n'+1}) \left\| \mathbf{u}' - \mathbf{v}' \right\|_{2} \\ &\leq \left(\gamma_{n'+1} - \gamma_{n'+1}' \right) \left\| \sum_{i=1}^{n'} \frac{\gamma_{i}'}{1 - \gamma_{n'+1}'} \left(\mathbf{\Phi}_{n'+1} - \mathbf{v}' \right) \right\|_{2} + (1 - \gamma_{n'+1}) \mathcal{D}' \\ &\leq \left(\gamma_{n'+1} - \gamma_{n'+1}' \right) \sum_{i=1}^{n'} \frac{\gamma_{i}'}{1 - \gamma_{n'+1}'} \left\| \mathbf{\Phi}_{n'+1} - \mathbf{v}' \right\|_{2} + (1 - \gamma_{n'+1}) \mathcal{D}' \\ &\leq \left(\gamma_{n'+1} - \gamma_{n'+1}' \right) \mathcal{D}' \sum_{i=1}^{n'} \frac{\gamma_{i}'}{1 - \gamma_{n'+1}'} + (1 - \gamma_{n'+1}) \mathcal{D}' \\ &= \left(1 - \gamma_{n'+1}' \right) \mathcal{D}' \\ &\leq \mathcal{D}' \end{aligned}$$

This finishes the inductive step and thus finishes the proof.

B Proof of Theorem 2

Our proof utilizes the result from [54]. We first revisit the scheme and theoretical result discussed in [54]. After that, we will interpret their result in the scenario of our consideration.

B.1 Existing Result

[54] considers using gradient descent to minimize the objective $h = \ell \circ \hat{f}$ where $\ell : \mathbb{R}^{\hat{d}_{out}} \to \mathbb{R}$ is the loss function and $\hat{f} : \mathbb{R}^{\hat{d}_{in}} \to \mathbb{R}^{\hat{d}_{out}}$ is the function of the model defined over m input-output pairs. In particular, [54] makes the following assumption to show that gradient descent converges

Assumption 3. (Gradient Descent)

- ℓ is twice differentiable, satisfies α_{ℓ} -PL condition, and is β_{ℓ} -smooth.
- \hat{f} is twice differentiable, $\beta_{\hat{f}}$ -smooth.

Building upon Assumption 3, they have the following Theorem

Theorem 4. (Theorem 2 in [54]). Assume that Assumption 3 holds. Let $\mathbf{w}_0 \in \mathbb{R}^{\hat{d}_{in}}$ satisfy

$$\mu_{\hat{f}} \leq \sigma_{\min}\left(\nabla \hat{f}\left(\mathbf{w}_{0}\right)\right) \leq \sigma_{\max}\left(\nabla \hat{f}\left(\mathbf{w}_{0}\right)\right) \leq \nu_{\hat{f}}$$

and $h(\mathbf{w}_0) = O\left(\frac{\alpha_{\ell}\mu_{\hat{f}}^6}{\beta_{\hat{f}}^2\nu_{\hat{f}}^2}\right)$. Then the sequence $\{\mathbf{w}_t\}_{t=0}^{\infty}$ generated by

$$\mathbf{w}_{t+1} = \mathbf{w}_t - \eta \nabla h\left(\mathbf{w}_t\right); \quad \eta = O\left(\frac{1}{\beta_{\hat{f}} \left\|\nabla \ell\left(\hat{f}\left(\mathbf{w}_0\right)\right)\right\|_2 + \beta_\ell\left(\mu_{\hat{f}}^2 + \nu_{\hat{f}}^2\right)}\right)$$

satisfies the following convergence property

$$h\left(\mathbf{w}_{t+1}\right) \leq \left(1 - C\eta \alpha_{\ell} \mu_{\hat{f}}^{2}\right) h\left(\mathbf{w}_{t}\right)$$

for some constant C > 0.

To extend this result to the training of shallow neural networks, they consider the following parameterization of the two-layer neural network and the mean-squared error loss

$$\hat{f}(\mathbf{\Theta}) = \mathbf{V}\sigma_{+}(\mathbf{W}\mathbf{X}); \quad \ell\left(\hat{\mathbf{Y}}\right) = \frac{1}{2}\left\|\hat{\mathbf{Y}} - \mathbf{Y}\right\|_{F}^{2}$$

where $\mathbf{X} \in \mathbb{R}^{d \times m}$ is the matrix consisting of the input vectors, $\mathbf{Y} \in \mathbb{R}^{d' \times m}$ is the matrix consisting of the label vectors, $\mathbf{W} \in \mathbb{R}^{N \times d}$ is the first layer weights, $\mathbf{V} \in \mathbb{R}^{d' \times N}$ is the second layer weights, $\mathbf{\Theta} = {\mathbf{W}, \mathbf{V}}$ is the collection of weights, and $\sigma_+(\cdot)$ is the entry-wise activation function. Within this setup, they make the following assumption about the neural network

Assumption 4. (Neural Network)

- At initialization, the entries of the weight satisfies $\mathbf{W}_{ij} \sim \mathcal{N}(0, \omega_1^2)$ and $\mathbf{V} \sim \mathcal{N}(0, \omega_2^2)$ satisfying $\omega_1 \omega_2 = O\left(\frac{1}{\sqrt{dN}}\right)$.
- $\sigma_{+}(\cdot)$ is twice differentiable and satisfies $\max\left\{\left|\sigma'_{+}(\cdot)\right|, \left|\sigma''_{+}(\cdot)\right|\right\} \leq \delta$
- There exists r_1, r_2 such that $\tau^{r_1} |\sigma_+(a)| \le |\sigma_+(\tau a)| \le \tau^{r_2} |\sigma_+(a)|$.
- For all k, it holds that $\sigma_{\max}(\mathbf{V}_k) = O(1)^2$.

With Assumption 4, they proved the following result:

Theorem 5. Suppose that Assumption 4 holds. If $N = (m^{\frac{3}{2}})$, then with high probability over the initialization, we have

- (Lemma 18 in [54]) $\mu_{\hat{f}} := \sigma_{\min} \left(\sigma_+ (\mathbf{W} \mathbf{X}) \right) \le \sigma_{\min} \left(\nabla \hat{f} (\Theta_0) \right).$
- (Lemma 18 of [54]) $\nu_{\hat{f}} := c_0 \delta \sigma_{\max} (\mathbf{X}) + \sigma_{\max} (\sigma_+ (\mathbf{W}\mathbf{X})) \ge \sigma_{\max} \left(\nabla \hat{f} (\Theta_0) \right)$ for some constant $c_0 > 0$.
- (Lemma 18 in [54]) $\beta_{\hat{f}} = c_1 \delta \sigma_{\max}(\mathbf{X})$ for some constant $c_1 > 0$.
- (Theorem 3 in [54]) Θ_0 satisfies $h(\Theta_0) = O\left(\frac{\alpha_\ell \mu_{\hat{f}}^6}{\beta_f^2 \nu_{\hat{f}}^2}\right)$ with $\mu_{\hat{f}}$ and $\nu_{\hat{f}}$ defined above.

Combining Theorem 5 and Theorem 4, they obtain a training loss convergence for the two-layer neural network.

²This assumption can be eliminated by assuming a larger overparameterization.

B.2 Proving Theorem 2

Recall that given an input \mathbf{x} , our neural network is defined as

$$f(\mathbf{x}, \boldsymbol{\Theta}) = \frac{1}{N} \sum_{i=1}^{n} \sigma(\mathbf{x}, \boldsymbol{\theta}_{i}) = \sum_{i=1}^{N} b_{i} \sigma_{+} \left(\mathbf{a}_{i}^{\top} \mathbf{x} \right)$$

Indeed, generalizing to a fixed matrix of input vectors \mathbf{X} and outputs \mathbf{Y} , our neural network can be written as

$$f(\boldsymbol{\Theta}) = \mathbf{b}^{\top} \sigma_{+} (\mathbf{A} \mathbf{X}) \in \mathbb{R}^{1 \times m}; \quad \mathcal{L} \left[f(\cdot, \boldsymbol{\Theta}) \right] = \frac{1}{2} \left\| f(\boldsymbol{\Theta}) - \mathbf{y}^{\top} \right\|_{H}^{2}$$

Therefore, our neural network setup is exactly the same as [54] by letting the output dimension d' = 1. Moreover, by assuming our Assumption 1 and 2, Assumption 4 is satisfied with $\omega_a = m^{-\frac{1}{2}}N^{-\frac{3}{4}}$ and $\omega_b = \frac{\sqrt{m}}{\sqrt{d}}$. In this way, we have $\omega_a \omega_b = d^{-\frac{1}{2}}N^{-\frac{3}{4}} = O\left(\frac{1}{\sqrt{dN}}\right)$. Thus, interpreting Theorem 5 in our setting, we have

Theorem 6. Suppose that Assumption 1 and Assumption 2 holds. If $N = (m^{\frac{3}{2}})$, then with high probability over the initialization, we have

- $\mu_f := \sqrt{N}\lambda_{\min} \le \sigma_{\min} \left(\nabla \hat{f}(\Theta_0)\right).$
- $\nu_f := c_0 \delta \sqrt{m} + \sqrt{N} \lambda_{\max} \ge \sigma_{\max} \left(\nabla \hat{f} \left(\Theta_0 \right) \right)$ for some constant $c_0 > 0$.
- $\beta_f := c_1 \delta \sqrt{m}$ for some constant $c_1 > 0$.

•
$$\Theta_0$$
 satisfies $\mathcal{L}[f(\cdot, \Theta_0)] = O\left(\frac{\alpha_\ell \mu_f^6}{\beta_f^2 \nu_f^2}\right)$ with μ_f and ν_f defined above.

Proof. To start, notice that

$$\sigma_{\max}\left(\mathbf{X}\right) \le \left\|\mathbf{X}\right\|_{F} = \left(\sum_{j=1}^{m} \left\|\mathbf{x}_{j}\right\|_{2}^{2}\right)^{\frac{1}{2}} = \sqrt{m}$$
(19)

For Bullet 1, we recall that λ_{\min} is defined as $\lambda_{\min} = \frac{1}{\sqrt{N}} \sigma_{\min} (\mathbf{A}_0 \mathbf{X})$ in Definition 1. Combining with the first bullet point in Theorem 5 gives Bullet 1. For Bullet 2, we recall that λ_{\max} is defined as $\lambda_{\max} = \frac{1}{\sqrt{N}} \sigma_{\max} (\mathbf{A}_0 \mathbf{X})$ in Definition 1. Combining with the second bullet point in Theorem 5 and plugging in (19) gives the desired result. For Bullet 3, we use the third bullet in Theorem 5 and plug-in (19). Lastly, the fourth bullet directly follows from Theorem 5.

With Theorem 6, we are able to guarantee the convergence of training loss in our scenario.

Theorem 7. Suppose that Assumption 1 and Assumption 2 holds. If
$$N = (m^{\frac{3}{2}})$$
 and $\eta = O\left(\frac{1}{\sqrt{m}\left(1+\mathcal{L}[f(\cdot,\Theta_0)]^{\frac{1}{2}}\right)+N\lambda_{\max}^2}}\right)$, then with high probability over the initialization, we have
$$\mathcal{L}\left[f\left(\cdot,\Theta_{t+1}\right)\right] \leq \left(1-C\eta N\lambda_{\min}^2\right)\mathcal{L}\left[f\left(\cdot,\Theta_t\right)\right]$$

Proof. We wish to apply Theorem 4. By utilizing Theorem 6, it remains to check the requirement of the step size η and compute the convergence rate explicitly. Notice that in Theorem 4, η is given by

$$\eta = O\left(\frac{1}{\beta_f \left\|\nabla \ell\left(f(\mathbf{w}_0)\right)\right\|_2 + \beta_\ell \left(\mu_f^2 + \nu_f^2\right)}\right)$$

By our choice of ℓ , we have that $\|\nabla \ell (f(\mathbf{w}_0)\|_2 = \mathcal{L} [f(\cdot, \Theta_0)]^{\frac{1}{2}}$ and $\beta_{\ell} = 1$. Moreover, using $\mu_f \leq \nu_f$, we have

$$\eta = O\left(\frac{1}{\beta_f \mathcal{L}\left[f\left(\cdot, \mathbf{\Theta}_0\right)\right]^{\frac{1}{2}} + 2\nu_f^2}\right) = O\left(\frac{1}{\sqrt{m}\left(1 + \mathcal{L}\left[f\left(\cdot, \mathbf{\Theta}_0\right)\right]^{\frac{1}{2}}\right) + N\lambda_{\max}^2}\right)$$

by plugging in the value of β_f and ν_f from Theorem 6 and omitting the constants. Moreover, for the choice of ℓ we have $\alpha_{\ell} = 1$. Then the convergence rate reduces to

$$C\eta \alpha_\ell \mu_f^2 = C\eta N \lambda_{\min}^2$$

Notice that a direct consequence of Theorem 7 is that

$$\mathcal{L}\left[f\left(\cdot,\boldsymbol{\Theta}_{t}\right)\right] \leq \left(1 - C\eta N\lambda_{\min}^{2}\right)^{t} \mathcal{L}\left[f\left(\cdot,\boldsymbol{\Theta}_{0}\right)\right]$$
(20)

When pruning is performed after t iterations of gradient descent, we can substitute Θ with Θ_t in Lemma 1 to get that

$$\mathcal{L}\left[f_{\mathcal{S}_{k}}\left(\cdot,\boldsymbol{\Theta}\right)\right] \leq \frac{1}{k} \mathcal{L}\left[f_{\mathcal{S}_{1}}\left(\cdot,\boldsymbol{\Theta}\right)\right] + \frac{1+\log k}{2k} \mathcal{D}_{\mathcal{M}_{N}}^{2} + \frac{k-1}{k} \mathcal{L}\left[f\left(\cdot,\boldsymbol{\Theta}_{t}\right)\right]$$

Then, we use $\frac{k-1}{k} \leq 1$ and simply apply the upper bound of $\mathcal{L}[f(\cdot, \Theta_t)]$ in (20) to get that

$$\mathcal{L}\left[f_{\mathcal{S}_{k}}\left(\cdot,\boldsymbol{\Theta}\right)\right] \leq \frac{1}{k} \mathcal{L}\left[f_{\mathcal{S}_{1}}\left(\cdot,\boldsymbol{\Theta}\right)\right] + \frac{1+\log k}{2k} \mathcal{D}_{\mathcal{M}_{N}}^{2} + \left(1-C\eta N\lambda_{\min}^{2}\right)^{t} \mathcal{L}\left[f\left(\cdot,\boldsymbol{\Theta}_{0}\right)\right]$$

C Numerical Experimental Verification

In Figure 2 we randomly generated Ψ matrix in the following way: we first generating $\mathbf{a}_1, \ldots, \mathbf{a}_N$ with $\mathbf{a}_i \sim \mathcal{N}\left(0, \frac{1}{\sqrt{d}}\mathbf{I}_d\right)$, then, we generate $\mathbf{x}_1, \ldots, \mathbf{x}_m$ with $\mathbf{x}_j \sim \mathcal{N}(0, \mathbf{I}_d)$ and normalize each \mathbf{x}_j . After that, we compute Ψ by $\Psi_{ij} = \sigma_+ (\mathbf{a}_i^\top \mathbf{x}_j)$ to simulate the hidden neuron output at initialization. For each N, d, and m, we generate 10 of such Ψ matrix and record the mean and standard deviation of their minimum singular values. Figure 2 plots $\sigma_{\min}(\Psi)$ for different N, d, and m. For each d and m, we also plotted the curve $O\left(\sqrt{N}\right)$ to compare with the curve $\sigma_{\min}(\Psi)$. We can observe that the two curves almost overlaps, implying that $\sigma_{\min}(\Psi)$ indeed scale with $O\left(\sqrt{N}\right)$.

In Figure 3, we conduct a simple experimental verification of the condition number of standard Gaussian random matrices of shape $N \times m$, where the condition number κ of a matrix **M** is defined as $\kappa = \frac{\sigma_{\max}(\mathbf{M})}{\sigma_{\min}(\mathbf{M})}$. We can observe that κ^{-1} decreases as m increases.

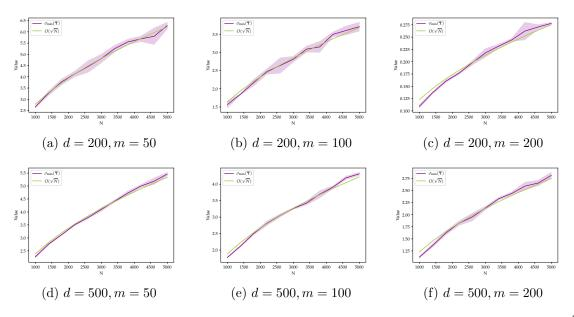


Figure 2: Plotting $\sigma_{\min}(\Psi)$ versus N with different d, m. For reference, we also plotted $O(\sqrt{N})$.

D Distributed Greedy Forward Selection

We propose a distributed variant of greedy forward selection that can parallelize and accelerate the pruning process across multiple compute sites. Distributed greedy forward selection is shown to achieve identical theoretical guarantees compared to the centralized variant and used to accelerate experiments with greedy forward selection within this work.

For the distributed variant of greedy forward selection, we consider local compute nodes $\mathcal{V} = \{v_i\}_{i=1}^{V}$, which communicate according to an undirected connected graph $G = (\mathcal{V}, \mathcal{E})$. Here, \mathcal{E} is a set of edges, where $|\mathcal{E}| = E$ and $(v_i, v_j) \in \mathcal{E}$ indicates that nodes v_i and v_j can communicate with each other. For simplicity, our analysis assumes synchronous updates, that the network has no latency, and that each node has an identical copy of the data D.

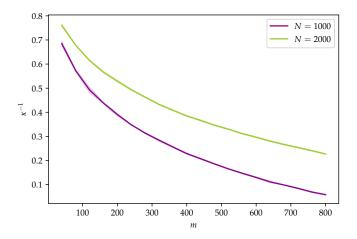


Figure 3: Inverse of the condition number of a standard Gaussian random matrix with shape $N \times m$

Algorithm 2 Distributed Greedy Forward Selection for Two-Layer Networks

1: $\mathbf{z}_0^{(j)} := \mathbf{0}, \quad \forall j \in [V]$ 2: for $k := 1, 2, \dots$ do # Step I: compute a local estimate of the next iterate 3: for $v_i \in \mathcal{V}$ do 4: $\begin{aligned} \mathbf{v}_{i} \in \mathbf{V} \text{ to} \\ \mathbf{q}_{k}^{(i)} &:= \underset{\mathbf{q} \in \texttt{Vert}(\mathcal{M}_{N}^{(i)})}{\arg\min} \ell\left(\frac{1}{k}\left(\mathbf{z}_{k-1} + \mathbf{q}\right)\right) \\ \mathbf{z}_{k}^{(i)} &:= \mathbf{z}_{k-1} + \mathbf{q}_{k}^{(i)} \\ \text{Broadcast: } L^{(i)} &:= \ell\left(\mathbf{z}_{k}^{(i)}\right) \end{aligned}$ 5: 6: 7: 8: end for # Step II: determine and broadcast the best local iterate 9: for $v_i \in \mathcal{V}$ do 10: $i_k := \arg \min L^{(i)}$ 11: $i \in [V]$ if $i_k = i$ then 12:Broadcast: $\mathbf{z}_k := \mathbf{z}_k^{(i)}$ 13:end if 14:15:end for # Step III: update the current, global iterate 16:for $v_i \in \mathcal{V}$ do 17: $\mathbf{u}_k := \frac{1}{k} \mathbf{z}_k$ 18: 19:end for 20: end for 21: Stopping Criterion: $\ell(\mathbf{u}_k) \leq \epsilon$

Recall that the set of neurons considered by greedy forward selection is given by $\operatorname{Vert}(\mathcal{M}_N) = \{\Phi_i : i \in [N]\}$. In the distributed setting, we assume that the weights associated with each neuron

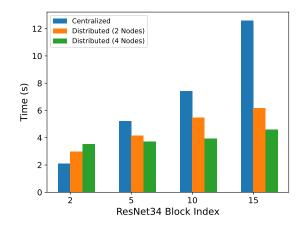


Figure 4: Pruning time for centralized and distributed greedy forward selection applied to different blocks of a ResNet34 architecture on ImageNet.

are uniformly and disjointly partitioned across compute sites. More formally, for $j \in [V]$, we define $\mathcal{A}^{(j)}$ as the indices of neurons on v_j and $\Theta^{(j)} = \{\theta_i : i \in \mathcal{A}^{(j)}\}$ as the neuron weights contained on v_j . Going further, we consider $\{\Phi_i : i \in \mathcal{A}^{(j)}\}$ and denote the convex hull over this subset of neuron activations as $\mathcal{M}_N^{(j)}$. We assume that $\mathcal{A}^{(j)} \cap \mathcal{A}^{(k)} = \emptyset$ for $j \neq k$ and that $\bigcup_{j=1}^V \mathcal{A}^{(j)} = [N]$. Algorithm 2 aims to solve the main objective in this work, but in the distributed setting. We

Algorithm 2 aims to solve the main objective in this work, but in the distributed setting. We maintain a global set of active neurons throughout pruning that is shared across compute nodes, denoted as S_k at pruning iteration k. At each pruning iteration k, we perform a local search over the neurons on each $v_j \in \mathcal{V}$, then aggregate the results of these local searches and add a single neuron (i.e., the best option found by any local search) into the global set. Intuitively, Algorithm 2 adopts the same greedy forward selection process from Algorithm 1, but parallelizes it across compute nodes.

Empirical validation of the distributed implementation. The centralized and distributed variants of greedy forward selection achieve identical convergence rates with respect to the number of pruning iterations. Despite its impressive empirical results, one of the major drawbacks of greedy forward selection is that it is slow and computationally expensive compared to heuristic techniques. Distributed greedy forward selection mitigates this problem by parallelizing the pruning process across multiple compute nodes with minimal communication overhead.

To practically examine the acceleration provided by distributed greedy forward selection, we prune a ResNet34 architecture [24] on the ImageNet dataset and measure the pruning time for each layer with different greedy forward selection variants. In particular, we select four blocks from the ResNet34 architecture with different spatial and channel dimensions. The time taken to prune each of these blocks is shown in Figure 4. All experiments are run on an internal cluster with two Nvidia RTX 3090 GPUs using the public implementation of greedy forward selection [60].

Distributed greedy forward selection (using either two or four GPUs) significantly accelerates the pruning process for nearly all blocks within the ResNet. Notably, no speedup is observed for the second block because earlier ResNet layers have fewer channels to be considered by greedy forward selection. As the channel dimension increases in later layers, distributed greedy forward selection yields a significant speedup in the pruning process. Given that the convergence guarantees

| Model | Dataset Size | Pruned Accuracy | | | | Dense Accuracy |
|-------------|--------------|-----------------|---------|---------|---------|----------------|
| | | 20K It. | 40K It. | 60K It. | 80K It. | Denie Heeuruey |
| MobileNetV2 | 10K | 82.32 | 86.18 | 86.11 | 86.09 | 83.13 |
| | 30K | 80.19 | 87.79 | 88.38 | 88.67 | 87.62 |
| | 50K | 86.71 | 88.33 | 91.79 | 91.77 | 91.44 |
| ResNet34 | 10K | 75.29 | 85.47 | 85.56 | 85.01 | 85.23 |
| | 30K | 84.06 | 91.59 | 92.31 | 92.15 | 92.14 |
| | 50K | 89.79 | 91.34 | 94.28 | 94.23 | 94.18 |

Table 1: CIFAR10 test accuracy for subnetworks derived from dense networks with varying pretraining amounts (i.e., number of training iterations listed in top row) and sub-dataset sizes.

of distributed greedy forward selection are identical to those of the centralized variant, we adopt the distributed algorithm to improve efficiency in the majority of our large-scale pruning experiments.

E Application to deeper neural architectures

We perform structured pruning experiments (i.e., channel-based pruning) using ResNet34 [24] and MobileNetV2 [53] architectures on CIFAR10 and ImageNet [30, 10]. We adopt the same generalization of greedy forward selection to pruning deep networks as described in [61] and use ϵ to denote our stopping criterion. We follow the three-stage methodology—pre-training, pruning, and fine-tuning—and modify both the size of the underlying dataset and the amount of pre-training prior to pruning to examine their impact on subnetwork performance. Standard data augmentation and splits are adopted for both datasets.

CIFAR10. Three CIFAR10 sub-datasets of size 10K, 30K, and 50K (i.e., full dataset) are created using uniform sampling across classes. Pre-training is conducted for 80K iterations using SGD with momentum and a cosine learning rate decay schedule starting at 0.1. We use a batch size of 128 and weight decay of $5 \cdot 10^{-4}$.³ The dense model is independently pruned every 20K iterations, and subnetworks are fine-tuned for 2500 iterations with an initial learning rate of 0.01 prior to being evaluated. We adopt $\epsilon = 0.02$ and $\epsilon = 0.05$ for MobileNet-V2 and ResNet34, respectively, yielding subnetworks with a 40% decrease in FLOPS and 20% decrease in model parameters in comparison to the dense model.⁴

The results of these experiments are presented in Table 1. The amount of training required to discover a high-performing subnetwork consistently increases with the size of the dataset. For example, with MobileNetV2, a winning ticket is discovered on the 10K and 30K sub-datasets in only 40K iterations, while for the 50K sub-dataset a winning ticket is not discovered until 60K iterations of pre-training have been completed. Furthermore, subnetwork performance often surpasses the performance of the fully-trained dense network without completing the full pre-training procedure.

ImageNet. We perform experiments on the ILSVRC2012, 1000-class dataset [10] to determine

³Our pre-training settings are adopted from a popular repository for the CIFAR10 dataset [36].

⁴These settings are derived using a grid search over values of ϵ and the learning rate with performance measured over a hold-out validation set; see Appendix ??.

| Model | FLOP (Param) | Р | runed Accura | Dense Accuracy | |
|-------------|---|------------------|------------------|----------------|-----------------|
| | Ratio | 50 Epoch | 100 Epoch | 150 Epoch | Dense meetaraey |
| MobileNetV2 | $\begin{array}{c} 60\% \ (80\%) \\ 40\% \ (65\%) \end{array}$ | $70.05 \\ 69.23$ | $71.14 \\ 70.36$ | 71.53 71.10 | 71.70 |
| ResNet34 | $\begin{array}{c} 60\% \ (80\%) \\ 40\% \ (65\%) \end{array}$ | $71.68 \\ 69.87$ | $72.56 \\ 71.44$ | 72.65 71.33 | 73.20 |

Table 2: Test accuracy on ImageNet of subnetworks with different FLOP levels derived from dense models with varying amounts of pre-training (i.e., training epochs listed in top row). We report the FLOP/parameter ratio after pruning with respect to the FLOPS/parameters of the dense model.

how pre-training requirements change for subnetworks pruned to different FLOP levels.⁵ We adopt the same experimental and hyperparameter settings as [61]. Models are pre-trained for 150 epochs using SGD with momentum and cosine learning rate decay with an initial value of 0.1. We use a batch size of 128 and weight decay of $5 \cdot 10^{-4}$. The dense network is independently pruned every 50 epochs, and the subnetwork is fine-tuned for 80 epochs using a cosine learning rates schedule with an initial value of 0.01 before being evaluated. We first prune models with $\epsilon = 0.02$ and $\epsilon = 0.05$ for MobileNetV2 and ResNet34, respectively, yielding subnetworks with a 40% reduction in FLOPS and 20% reduction in parameters in comparison to the dense model. Pruning is also performed with a larger ϵ value (i.e., $\epsilon = 0.05$ and $\epsilon = 0.08$ for MobileNetV2 and ResNet34, respectively) to yield subnetworks with a 60% reduction in FLOPS and 35% reduction in model parameters in comparison to the dense model.

The results are reported in Table 2. Although the dense network is pre-trained for 150 epochs, subnetwork test accuracy reaches a plateau after only 100 epochs of pre-training in all cases. Furthermore, subnetworks with only 50 epochs of pre-training still perform well in many cases. E.g., the 60% FLOPS ResNet34 subnetwork with 50 epochs of pre-training achieves a testing accuracy within 1% of the pruned model derived from the fully pre-trained network. Thus, *high-performing subnetworks can be discovered with minimal pre-training even on large-scale datasets like ImageNet*.

Discussion. These results demonstrate that the number of dense network pre-training iterations needed to reach a plateau in subnetwork performance i) consistently increases with the size of the dataset and ii) is consistent across different architectures given the same dataset. Discovering a high-performing subnetwork on the ImageNet dataset takes roughly 500K pre-training iterations (i.e., 100 epochs). In comparison, discovering a subnetwork that performs well on the MNIST and CIFAR10 datasets takes roughly 8K and 60K iterations, respectively. Thus, the amount of required pre-training iterations increases based on the size of dataset *even across significantly different scales and domains*. This indicates that dependence of pre-training requirements on dataset size may be an underlying property of discovering high-performing subnetworks no matter the experimental setting.

Per Theorem 3, the size of the dense network will not impact the number of pre-training iterations required for a subnetwork to perform well. This is observed to be true within our experiments; e.g., MobileNet and ResNet34 reach plateaus in subnetwork performance at similar points in pre-training for CIFAR10 and ImageNet in Tables 1 and 2. However, the actual loss of the subnetwork, as in

⁵We do not experiment with different sub-dataset sizes on ImageNet due to limited computational resources.

Lemma 1, has a dependence on several constants that may impact subnetwork performance despite having no aymptotic impact on Theorem 3. E.g., a wider network could increase the width of the polytope $D_{\mathcal{M}_N}$ or initial loss $\ell(\mathbf{u}_1)$, leading to a looser upper bound on subnetwork loss. Thus, different sizes of dense networks, despite both reaching a plateau in subnetwork performance at the same point during pre-training, may yield subnetworks with different performance levels.

Interestingly, we observe that dense network size does impact subnetwork performance. In Figure 1, subnetwork performance varies based on dense network width, and subnetworks derived from narrower dense networks seem to achieve better performance. Similarly, in Tables 1 and 2, subnetworks derived from MobileNetV2 tend to achieve higher relative performance with respect to the dense model. Thus, subnetworks derived from smaller dense networks seem to achieve better *relative* performance in comparison to those derived from larger dense networks, suggesting that pruning via greedy forward selection may demonstrate different qualities in comparison to more traditional approaches (e.g., iterative magnitude-based pruning [38]). Despite this observation, however, the amount of pre-training epochs required for the emergence of the best-performing subnetwork is still consistent across architectures and dependent on dataset size.