Performance assessment and tuning of PID control using TLBO: the single-loop case and PI/P cascade case

Wei Zhang^a, He Dong^{a,*}, Yunlang Xu^a, Xiaoping Li^a

^aState Key Laboratory of Digital Manufacturing Equipment & Technology, Huazhong University of Science and Technology, Wuhan, 430074, China

Abstract

Proportional-integral-derivative (PID) control, the most common control strategy in the industry, always suffers from health problems resulting from external disturbances, improper tuning, etc. Therefore, there have been many studies on control performance assessment (CPA) and optimal tuning. Minimum output variance (MOV) is used as a benchmark for CPA of PID, but it is difficult to be found due to the associated non-convex optimization problem. For the optimal tuning, many different objective functions have been proposed, but few consider the stochastic disturbance rejection. In this paper, a multi-objective function simultaneously considering integral of absolute error (IAE) and MOV is proposed to optimize PID for better disturbance rejection. The non-convex problem and multi-objective problem are solved by teaching-learningbased optimization (TLBO). This stochastic optimization algorithm can guarantee a tighter lower bound for MOV due to the excellent capability of local optima avoidance and needs less calculation time due to the low complexity. Furthermore, CPA and the tuning method are extended to the PI/P cascade case. The results of several numerical examples of CPA problems show that TLBO can generate better MOV than existing methods within one second on most examples. The simulation results of the tuning method applied to two temperature control systems reveal that the weight of the multi-objective function can compromise other performance criteria such as overshoot and settling time to improve the disturbance rejection. It also indicates that the tuning method can be utilized to multi-stage PID control strategy to resolve the contradiction between disturbance rejection and other performance criteria.

Keywords: PID control, achievable performance, teaching-learning-based optimization, PID tuning, multi-objective optimization, temperature control.

1. Introduction

In the last few decades, researchers have been working on the autonomous operation of industrial process control systems [1, 2]. PID control is the most widely used control method in the industry, and its performance maintenance has received much attention from both academia and industry [3, 4]. Most of the process control systems suffer from performance deteriorating during long time operation under the influence of malfunction and environment such as equipment faults from sensor and actuator, controller tuning problem and changes of

^{*}Corresponding author

Email address: donghe@hust.edu.cn (He Dong)

disturbance characteristic [5]. Therefore, there are many techniques to solve these problems, such as control performance assessment (CPA) [6], fault diagnosis [7] and controller retuning [8]. CPA aims to provide a benchmark for PID control systems to indicate the room for improvement, which plays a vital role in the autonomous operation of control systems [9]. Once the model of the system and the characteristic of the environment are changed, a retuning process is needed to maintain the system performance.

Minimal output variance (MOV) is always used as a benchmark for CPA of PID control. However, MOV is not easy to be found due to the non-convexity of the relevant optimization problem. Therefore, many approaches have been proposed to solve this problem. Some approaches adopted local optimization methods [9, 10, 11] based on the gradient, but these methods can only provide an upper bound on MOV of PID since they do not ensure global optimality. Kariwala [12] reformulated the computation of MOV so as to ensure a lower bound. Sendjaja and Kariwala [13] represented the impulse response coefficients of the closed-loop transfer function as polynomials in unknown controller parameters and used sums of squares programming to solve the related optimization problem, which can guarantee a lower bound on the solution. Some researchers [14, 15] employed global optimization methods to solve this non-convex problem to guarantee a lower bound. Nevertheless, since few of them analyze the calculation time, they are inappropriate to be applied in online CPA. Fu et al.[16] transformed the non-convex problem into a convex problem, which was solved by a lowcomplexity algorithm called iterative convex programming to promote the online application. To further reduce the calculation time, Shahni et al. [17] proposed a fast method by using a fixed length of impulse response coefficients to remove the iteration. This method with a weighting parameter can get a tighter lower bound, but the calculation time is longer. As stochastic optimization methods show great performance in solving global optimization problems, Pillay and Govender [18] proposed a hybrid algorithm combining Nelder-Mead simplex with Particle Swarm algorithm to solve this non-convex problem, but the results are not so competitive.

For the optimal tuning of PID controller, many objective functions have been proposed. Among them, integral of absolute error (IAE) and integral of the squared error (ISE) are the most commonly used criteria [19, 20], but they will lead to the contradiction between settling time and overshoot. Therefore, integral of time multiplied by absolute error (ITAE) and integral of squared time multiplied by squared error (ISTE) are proposed to overcome this problem [21]. However, these object functions can't simultaneously optimize all criteria such as overshoot, rise time, settling time and steady error, and some multi-objective functions have been proposed recently to solve this problem [22]. Mouayad and Bestoun [22] proposed a new multiobjective function considering the four performance criteria simultaneously, and a decision making process is designed to select a best optimum from the Pareto optimal set. Zafer and Oguzhan [23] proposed a novel multi-objective function taking into account mean of time weighted absolute error, settling time, overshoot and steady error. Zwe-Lee Gaing [24] proposed a new time domain performance criterion, the minimization of which corresponds to parameters with good step response. It also has literature that reports PID optimization with better disturbance rejection. Sigurd [25] studied the tuning of smooth control systems for acceptable disturbance rejection, which is based on the simple Skogestad internal model control (SIMC) PID rule to provide the minimum limit of the gain. Renato and Joost [21] proposed to describe the disturbance rejection as H_{∞} -norm, and then it is used as a constraint for the controller tuning with optimal disturbance rejection.

So far, few methods have the ability to solve the CPA problem of PID with accurate estimation and high efficiency simultaneously. To solve this problem, this paper proposes to use a stochastic optimization method named teaching-learning-based optimization (TLBO) that can balance these two aspects due to the capability of local optima avoidance and low complexity. Meanwhile, the algorithm is easy to implement and does not need any specific parameters [26]. Although there are a lot of studies on the design of objective functions for PID tuning, few researchers consider the stochastic disturbance rejection. This paper proposes a new multi-objective function that simultaneously takes into account IAE and MOV. The weight of the function can compromise other performance criteria such as settling time and overshoot to improve the disturbance rejection of PID tuning. Furthermore, the optimal tuning and CPA are extended to the PI/P cascade control case, which is a practical control strategy in process control systems. Several simulation examples from the literature [14] are tested to demonstrate the superiority of TLBO in solving the CPA problem of PID. The results indicate that TLBO can obtain better MOV and runtime than existing methods on most problems. The proposed tuning method is applied to two temperature control systems, and the simulation results show that the method can improve the disturbance rejection to a large extent. Moreover, the method can combine with a multi-stage PID control strategy [27] to resolve the contradiction between disturbance rejection and other performance criteria such as overshoot and settling time.

This paper is organized as follows: Section 2 introduces the TLBO algorithm. Section 3 described the achievable performance and tuning method of PID control. In section 4, the results of the simulation examples are presented. Finally, section 5 shows the conclusion.

2. Teaching-learning-based optimization

The TLBO algorithm, proposed by Rao et al. [28] in 2011, has been a powerful meta-heuristic optimization algorithm in solving engineering problems due to the two-phase strategy, i.e., teacher phase and learner phase. This strategy imitates the process that learners improve their knowledge through teaching and learning behaviors. The algorithm involves two populations named learners and teachers, and the learner with the best fitness value at every iteration is chosen as the teacher. In the teacher phase, learners learn knowledge from the teacher to approach the global optimum, which guarantees the exploitation capability of the algorithm. In the learner phase, the learners learn knowledge from each other to get more chance to find the global optimum, which make the algorithm have excellent exploration capability.

2.1. Teacher phase

In this phase, the teacher tries to improve the mean of all learners at any iteration G. Supposing that the number of learners is Np (for any learner i, i = 1, 2, ..., Np) and the dimension of a learner is D (for any dimension j, j = 1, 2, ..., D). The learners can be updated by the following law

$$P_{i,j}^{(1)} = P_{i,j} + r_i (P_{teacher,j} - T_F M_j)$$
(1)

where $P_{i,j}$ and $P_{teacher,j}$ are values of learner *i* and teacher in dimension *j*, $P_{i,j}^{(1)}$ is the value updated by $P_{i,j}$, M_j is the mean value of all learners in dimension *j*, r_i is a random number among [0,1], and $T_F = \text{round}[1 + \text{rand}(0,1)\{2-1\}]$ is a teaching factor. If $P_{i,j}^{(1)}$ is better than $P_{i,j}$, it is then accepted by the learner population.

2.2. Learner phase

In this phase, the learner P_m (m = 1, 2, ..., Np) learns knowledge from another learner P_l (l = 1, 2, ..., Np) selected randomly. If P_l performs better, P_m will move toward it, otherwise P_m moves away from it. The learning process can be described as follows

$$P_{m,j}^{(2)} = \begin{cases} P_{m,j} + r_m (P_{m,j} - P_{l,j}) & if \ f(P_m) < f(P_l) \\ P_{m,j} + r_m (P_{l,j} - P_{m,j}) & otherwise \end{cases}$$
(2)

where r_m is a random number among [0, 1], and $P_{m,j}^{(2)}$ is the updated learner of $P_{m,j}$. If the fitness value of $P_{m,j}^{(2)}$ is better, $P_{m,j}$ will be replaced by $P_{m,j}^{(2)}$.

3. Achievable performance and PID tuning

The CPA problem of PID aims to find the achievable performance measured by minimal output variance (MOV). This section first describes the calculation method of the achievable performance proposed in the literature [11], and the non-convex optimization of CPA for the single-loop case is represented. Then this method is extended to the PI/P cascade control, and CPA for the PI/P cascade control is formulated. Finally, a multi-objective function taking into account IAE and MOV simultaneously is proposed to tune the PID control for better disturbance rejection.

3.1. Achievable performance of single-loop case

A typical single-input-single-output (SISO) control system is shown in Figure 1, where t, a(t), u(t) and y(t) represent sampling interval, zero mean white noise, manipulated variable and controlled output, respectively. The output of this system can be written as

$$y(t) = G(q^{-1})u(t) + G_d(q^{-1})a(t)$$
(3)

where $G(q^{-1})$ and $G_d(q^{-1})$ denote the process and disturbance transfer function, and q^{-1} is the backward shift operator. It is assumed that $G(q^{-1})$ and $G_d(q^{-1})$ are stable, minimum-phase and causal.

It is further assumed that there is no setpoint change, i.e., $y_{sp}(t) = 0$. The output of the system can be described as follows

$$y(t) = -y(t)G_c(q^{-1})G(q^{-1}) + a(t)G_d(q^{-1})$$
(4)

When the structure of the controller is restricted to PID described as follows

$$G_c(q^{-1}) = \frac{k_1 + k_2 q^{-1} + k_3 q^{-2}}{1 - q^{-1}}$$
(5)

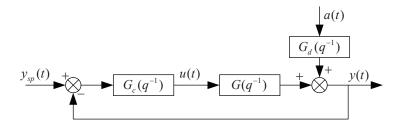


Figure 1: A single closed-loop control system.

where $k_1 = k_P + k_I + k_D$, $k_2 = -(k_P + 2k_D)$ and $k_3 = k_D$. k_P , k_I and k_D represent proportional, integral and derivative gain, respectively. And if only a single shock a(0) is introduced to the system, according to the convolution theorem, the calculation of output sequence $\bar{y} = [y(0), y(1), \dots, y(n)]^T$ is expressed as follows

$$\bar{y} = -k_1 I_m \bar{y} - k_2 F I_m \bar{y} - k_3 F^2 I_m \bar{y} + \bar{n}a(0) \tag{6}$$

where $\bar{n} = [g_d(0), g_d(1), \dots, g_d(n)]^T$ is the impulse response of the disturbance model, F is the forward shift matrix and I_m is the matrix consist of the impulse response $\bar{g} = [g(1), g(2), \dots, g(n)]^T$ of the process model, i.e.,

$$F = \begin{bmatrix} 0 & & 0 \\ 1 & \ddots & \\ & \ddots & \ddots \\ 0 & & 1 & 0 \end{bmatrix}_{(n+1)\times(n+1)}, I_m = \begin{bmatrix} 0 & 0 & 0 & \cdots & 0 \\ g(1) & 0 & 0 & \cdots & 0 \\ g(2) & g(1) & 0 & \cdots & 0 \\ \vdots & \vdots & \vdots & \ddots & \vdots \\ g(n) & g(n-1) & g(n-2) & \cdots & 0 \end{bmatrix}$$

The output sequence can be set as

$$\bar{y} = (I + k_1 I_m + k_2 F I_m + k_3 F^2 I_m)^{-1} \bar{n} a(0) = \varphi a(0)$$
(7)

where $\varphi = [\varphi(1), \varphi(2), \dots, \varphi(n)]^T$ is the impulse response of the closed-loop model, and the output variance can be calculated as [11]

$$\sigma_y^2 = \varphi^T \varphi \sigma_a^2 \tag{8}$$

where σ_a^2 is the variance of disturbance. Therefore, the CPA problem of PID control is described as follows

$$J_1 = \min f_1(k_1, k_2, k_3) = \min_{k_1, k_2, k_3} \sigma_y^2 = \min_{k_1, k_2, k_3} \varphi^T \varphi \sigma_a^2$$
(9)

The impulse response with finite length p (i.e., $\varphi_p = [\varphi(1), \varphi(2), ..., \varphi(p)]^T$) is utilized to approximate the output variance, and the non-convex problem can be redescribed as follows

$$J_1 = \min f_1(k_1, k_2, k_3) \approx \min_{k_1, k_2, k_3} \varphi_p^T \varphi_p \sigma_a^2$$
(10)

3.2. Achievable performance of PI/P cascade control

Figure 2 shows a cascade control system with the outer loop model $G_1(q^{-1})$ and inner loop model $G_2(q^{-1})$. $a_1(t)$ and $a_2(t)$ are disturbances in the outer and in the inner loop, respectively. The disturbance models are $G_{d1}(q^{-1})$ and $G_{d2}(q^{-1})$. When the setpoint $y_{sp}(t) = 0$, and the structures of the primary controller G_{c1} and the secondary controller G_{c2} are restricted to PI and P, respectively, i.e.,

$$G_{c1} = \frac{k_4 + k_5 q^{-1}}{1 - q^{-1}}, G_{c2} = k_6$$
(11)

The outputs of the outer loop $y_1(t)$ and the inner loop $y_2(t)$ are

$$y_1(t) = y_2(t)G_1(q^{-1}) + a_1(t)G_{d1}(q^{-1})$$

$$y_2(t) = k_6[-y_1(t)\frac{k_4 + k_5 q^{-1}}{1 - q^{-1}} - y_2(t)]G_2(q^{-1}) + a_2(t)G_{d2}(q^{-1})$$
(12)

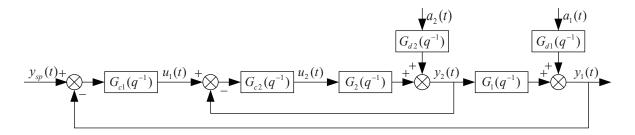


Figure 2: A cascade control system.

When the system is only influenced by the initial shocks of the disturbances $a_1(0)$ and $a_2(0)$, the output vectors are formulated as follows

$$\bar{y}_1 = I_{m1}\bar{y}_2 + \bar{n}_1a_1(0)$$

$$\bar{y}_2 = -k_4k_6S_2\bar{y}_1 - k_5k_6FS_2\bar{y}_1 - k_6I_{m2}\bar{y}_2 + \bar{n}_2a_2(0)$$
(13)

where $\bar{y}_i = [y_i(0), y_i(1), \dots, y_i(n)]^T (i = 1, 2), \ \bar{n}_i = [g_{di}(0), g_{di}(1), \dots, g_{di}(n)]^T (i = 1, 2)$ is the impulse response of the disturbances, $I_{mi}(i = 1, 2)$ are the matrices consist of the impulse response $\bar{g}_i = [g_i(1), g_i(2), \dots, g_i(n)]^T (i = 1, 2)$ of the process models, and S_2 is the matrix consist of the step response $\bar{s}_2 = [s_2(1), s_2(2), \dots, s_2(n)]^T$ of the process model of inner loop.

The output vector can be expressed in the following form

$$\bar{y}_1 = \varphi_1 a_1(0) + \varphi_2 a_2(0) \tag{14}$$

where

$$\varphi_{1} = (I + W)^{-1} \bar{n}_{1}$$

$$\varphi_{2} = (I + W)^{-1} [I_{m1}(I + k_{6}I_{m2})^{-1}] \bar{n}_{2}$$

$$W = k_{4}k_{6}I_{m1}(I + k_{6}I_{m2})^{-1}S_{2} + k_{5}k_{6}I_{m1}(I + k_{6}I_{m2})^{-1}FS_{2}$$
(15)

The variance of the output is

$$\sigma_{y_1}^2 = \varphi_1^T \varphi_1 \sigma_{a_1}^2 + \varphi_2^T \varphi_2 \sigma_{a_2}^2 + 2\varphi_1^T \varphi_2 \sigma_{a_1} \sigma_{a_2}$$
(16)

The CPA problem of the PI/P cascade control can be described as follows

$$J_2 = \min f_2(k_4, k_5, k_6) = \min_{k_4, k_5, k_6} \sigma_{y1}^2 = \min_{k_4, k_5, k_6} \varphi_1^T \varphi_1 \sigma_{a_1}^2 + \varphi_2^T \varphi_2 \sigma_{a_2}^2 + 2\varphi_1^T \varphi_2 \sigma_{a_1} \sigma_{a_2}$$
(17)

3.3. PID tuning based on a new multi-objective function

A single objective function can't optimize all performance criteria of a control system at the same time. For example, the most commonly used objective function IAE can't optimize the overshoot and the settling time at the same time because they conflict with each other. Multi-objective optimization is a technique to solve optimization problems that involve two or more conflicting object functions [29]. Unlike single objective optimization with only one "best solution", it always has a set of alternative optima. These solutions are called Pareto optimal set, and a decision-making process is needed to select an appropriate compromise solution from the set.

The performance of the stochastic disturbance rejection is one of the most important criteria for a control system. However, few studies have designed objective functions taking into account it. Moreover, this criterion is always in conflict with other performance criteria such as overshoot and settling time. Therefore, most of the existing tuning methods can't find the best solution for better stochastic disturbance rejection. To solve this problem, a new multi-objective function considering both MOV and IAE is designed, which is described as follows

$$J_3 = \min f_3(k_{PID}) = \min_{k_{PID}} \left(\int_0^\infty |e(t)| \, dt + \rho \sigma_y^2 \right)$$
(18)

where k_{PID} is the PID parameter, $e(t) = y_{sp}(t) - y(t)$ is the error between the setpoint and the output, σ_y^2 is the output variance, and ρ is a weight. It should be noted that the calculation of $IAE = \int_0^\infty |e(t)| dt$ is in the case that the system is influenced by the setpoint but not the disturbance, and the calculation of output variance is just the opposite case.

By adjusting the weight ρ in a proper range, this function can compromise other performance criteria related to IAE to improve the stochastic disturbance rejection. Owing to the fact that IAE is always much larger than the output variance, a relatively large weight is necessary. Otherwise, too small a weight can't attain a better performance of disturbance rejection. The performance criteria such as overshoot and settling time mainly concern the initial stage of step response, but disturbance rejection concerns the steady state stage. Therefore, combining this tuning method with the multi-stage PID tuning strategy can resolve the contradiction between disturbance rejection and other performance criteria, i.e., the weight is set to 0 or a small value in the initial stage and set to a relatively large value in the steady state stage.

3.4. The steps of algorithm

The CPA problem described by (10) and the tuning problem described by (18) are solved by the TLBO algorithm, the steps of which are present in Algorithm 1.

4. Simulation examples

4.1. CPA of single-loop case

In this section, ten benchmark problems (as shown in Table 1) adopted from the literature [14] are used to verify the excellent performance of the algorithm in solving the non-convex problem. To reduce the error of approximation to obtain an accurate MOV, the length of the impulse response is selected as p = 8d [14], where Algorithm 1: Steps of the TLBO algorithm.

- 1 Ensure a proper range for controller parameters;
- 2 Randomly generate an initial learner population in the search space;
- **3** Set G = 0;
- 4 while (the termination criterion is not met) do

Select the teacher $P^G_{teacher,i}$; 5 for $i = 1; i \le Np; i + +$ do 6 Update the position of the learner P_i according to (1); 7 if $f_j(P_i^{(1)}) < f(P_i)(j = 1, 3)$ then 8 Replace P_i with $P_i^{(1)}$; 9 G=G+1;10 for $i = 1; i \le Np; i + +$ do 11 Update the position of the learner according to (2); 12if $f_j(P_i^{(2)}) < f(P_i)(j = 1, 3)$ then 13 Replace P_i with $P_i^{(2)}$; $\mathbf{14}$ G=G+1; $\mathbf{15}$

d is the time delay of the process model. After some experiments, the parameters chosen for the algorithm are as follows: the number of learners is Np = 20, the search space of PID parameters is set as [-50, 50], and the termination criterion is designed as $f(P_{teacher,j}^G) - f(P_{teacher,j}^{G-20}) < 10^{-7}$, where $P_{teacher,j}^G$ is the teacher at iteration *G*. All experiments were demonstrated 30 times independently to test the stability of the algorithm, and were run on Matlab R2017a on Intel(R) Core(TM) i5-4460 CPU @ 3.20GHz with 12GB RAM".

 Table 1: Benchmark problems of PID performance assessment [14].

Example	G	G_d
1	$\frac{0.2q^{-5}}{1-0.8q^{-1}}$	$\frac{1}{(1-q^{-1})(1+0.4q^{-1})}$
2	$\frac{0.08919q^{-12}}{1-0.8669q^{-1}}$	$rac{0.08919}{1-0.8669q^{-1}}$
3	$\frac{0.5108q^{-28}}{1-0.9604q^{-1}}$	$\frac{0.5108}{1 - 0.9604 q^{-1}}$
4	$\frac{q^{-6}}{1-0.8q^{-1}}$	$\frac{1 + 0.6q^{-1}}{(1 - 0.5q^{-1})(1 - 0.6q^{-1})(1 + 0.7q^{-1})}$
5	$\frac{q^{-6}}{1-0.8q^{-1}}$	$\frac{1-0.2q^{-1}}{(1-q^{-1})(1-0.3q^{-1})(1+0.4q^{-1})(1-0.5q^{-1})}$
6	$\frac{q^{-6}}{1-0.8q^{-1}}$	$\frac{1+0.6q^{-1}}{(1-q^{-1})(1-0.5q^{-1})(1-0.6q^{-1})(1+0.7q^{-1})}$
7	$\frac{0.1q^{-5}}{1-0.8q^{-1}}$	$\frac{0.1}{(1-q^{-1})(1-0.3q^{-1})(1-0.6q^{-1})}$
8	$\frac{0.1q^{-3}}{1-0.8q^{-1}}$	$\frac{1}{1-q^{-1}}$
9	$\frac{0.1q^{-6}}{1-0.8q^{-1}}$	$\frac{0.1}{(1\!-\!q^{-1})(1\!-\!0.7q^{-1})}$
10	$\frac{0.1q^{-3}}{1-0.8q^{-1}}$	$\frac{\sqrt{0.001}}{(1\!-\!q^{-1})(1\!+\!0.2q^{-1})}$

The results of TLBO and the best known results of the reference [14, 16, 17] are shown in Table 2, where "MV" is the minimum variance benchmark, "BKMOV" is the best known results, and "Mean", "Std",

"Worst" and "Time" are the mean, the standard derivation, the worst and the mean calculation time of 30 runs, respectively. It shows that TLBO has better MOV on problems 3, 4, 5, 6 and 9, and has the same MOV on other problems. Particularly, the calculation time of TLBO is less than one second on most problems. The mean and standard derivation of 30 runs of the MOV-related PID parameters are shown in Table 3. It reveals that the TLBO algorithm can solve the non-convex problem with accurate estimation, high efficiency and good stability.

Example	MV	BKMOV	Mean	Std	Worst	$\operatorname{Time}(s)$
1	2.9427	3.0728	3.0728	3.36E-10	3.0728	0.3106
2	0.0306	0.0310	0.0310	2.15E-11	0.0310	0.7524
3	3.0112	3.0238	3.0232	5.16E-10	3.0232	3.6852
4	3.4004	3.4065	3.4064	4.94E-09	3.4064	0.3624
5	11.9528	13.8076	13.8068	5.18E-07	13.8068	0.3800
6	58.3406	87.7377	87.7069	7.88E-10	87.7069	0.4128
7	0.2978	0.4246	0.4246	5.36E-08	0.4246	0.2691
8	3.0000	3.2032	3.2032	3.40E-08	3.2032	0.1900
9	0.3144	0.4268	0.4267	2.50E-09	0.4267	0.3395
10	0.0023	0.0024	0.0024	2.41E-10	0.0024	0.1436

Table 2: Best known MOV (BKMOV) and results of TLBO.

*The bolder ones mean the best results.

Table 3:	The Mean	and Std	of PID	parameters($[k_1, k_2, k_3]$;3]).
----------	----------	---------	--------	-------------------------------	-------

Example	Mean	Std
1	[2.8408, -4.4059, 1.7486]	[1.51E-05, 9.22E-05, 4.53E-05]
2	[1.8236, -3.3531, 1.5299]	[1.31E-04, 6.84E-04, 3.12E-04]
3	[0.4989, -0.9663, 0.4674]	[1.17E-05, 3.71E-05, 2.03E-05]
4	[0.1354, -0.2523, 0.1170]	[8.00E-06, 1.47E-05, 7.19E-06]
5	[0.7241, -1.2058, 0.5178]	[1.25E-05, 3.34E-06, 1.82E-06]
6	[0.8327, -1.4003, 0.6094]	[5.00E-07, 7.67E-06, 4.33E-06]
7	[8.0941, -13.1891, 5.5927]	[7.27E-04, 4.69E-04, 2.55E-04]
8	[6.5338, -9.2379, 3.3583]	[3.74E-05, 1.79E-04, 1.16E-04]
9	[8.2318,-13.7793,5.9701]	[1.00E-04, 2.51E-04, 1.45E-04]
10	[6.1676,-8.5741,3.0332]	[5.73E-04, 1.35E-03, 7.63E-04]

4.2. Tuning of single-loop case

The tuning method based on the multi-objective optimization for single-loop PID is applied to a highprecision air temperature control system, which provides an environment with high temperature stability for precision instruments such as laser interferometers and lithography tools [30]. As shown in Figure 3, the temperature control system aims to supply air with high temperature stability to the temperature chamber, that is to maintain the temperature of the point "T1" measured by a thermistor. The temperature is controlled by a pipe heater, the power of which is adjusted by a power regulator receiving 4-20mA current signal.

The input of the single-loop temperature control system is the current (mA), and the output is the temperature ($^{\circ}C$) of the point "T1". A step test is implemented to identify a first-order plus dead time (FOPDT)

model as follows

$$G(s) = \frac{y(s)}{u(s)} = \frac{0.39}{90.28s + 1}e^{-31.98s}$$
(19)

This model is discretized with 10 seconds as the sampling time, and the discrete form is:

$$G(q^{-1}) = \frac{0.0413q^{-4}}{1 - 0.8952q^{-1}} \tag{20}$$

The disturbance model for the process is simulated as [5]:

$$h(q^{-1}) = \frac{0.2}{1 - 0.8951q^{-1}} \tag{21}$$

with the variance of the noise is $\sigma_a^2 = 10^{-5}$. Therefore, the model of the process is

$$y = \frac{1}{1 - q^{-1}} \left[\frac{0.0413q^{-4}}{1 - 0.8952q^{-1}} (1 - q^{-1})u + \frac{0.2}{1 - 0.8952q^{-1}} a \right]$$
(22)

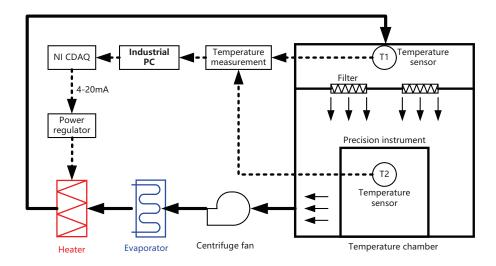


Figure 3: Schematic of the air temperature control system.

The effectiveness of the tuning method is verified by comparing the results of four weights. The output variance is presented in Table 4, and the response curves under the step change of the setpoint are shown in Figure 4. It reveals that adjusting the weight can improve the stability of temperature control but will lead to a large overshoot in the initial stage. To solve this problem, a relatively small weight can be used in the initial stage.

Table 4: Output variance of the single-loop case.

$\rho (\times 10^5)$	$\left[k_{1},k_{2},k_{3} ight]$	$\sigma_y^2~(\times 10^{-5})$
0	[5.3333, -6.8756, 1.8693]	7.7624
1	[7.9520, -10.2099, 2.8804]	4.0747
2.5	[9.5647, -12.4166, 3.6362]	3.2726
10	[23.1165,-35.5929,14.4531]	2.6432

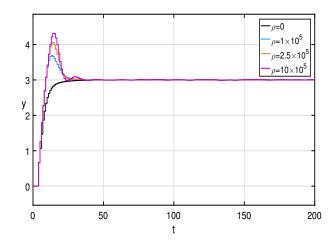


Figure 4: Step response of single-loop case.

4.3. Tuning of PI/P cascade control

The temperature control system of immersion liquid in immersion lithography (as shown in Figure 5) adopted from the literature [27] is tested to investigate the tuning of the PI/P cascade control based on the multi-objective function. The controlled variable is the temperature of immersion liquid " T_y ", and the manipulated variable is the flow rate of cooling water (PCW) controlled by a valve. Since the pipe between "T3" and "T4" is long, a cascade control is used to improve the disturbance rejection, and the sensor of the inner loop is "T3". The models of the outer loop and inner loop of this system are described as follows

$$G_1(s) = \frac{1.0092}{1+138.06s} e^{-35.75s}, G_2(s) = \frac{-1.3361}{1+11.834s} e^{-11.63s}$$
(23)

The discrete models with the sampling time of 6s are

$$G_1(q^{-1}) = \frac{0.04292}{1 - 0.9575q^{-1}}q^{-7}, G_2(q^{-1}) = \frac{-0.5314}{1 - 0.6023q^{-1}}q^{-3}$$
(24)

The disturbance models are simulated as

$$G_{d1}(q^{-1}) = \frac{1}{1 - 0.9575q^{-1}}, G_{d2}(q^{-1}) = \frac{1}{1 - 0.6023q^{-1}}$$
(25)

and the variances of the disturbances are set as $\sigma_{a_1}^2 = 0.0005, \sigma_{a_2}^2 = 0.005.$

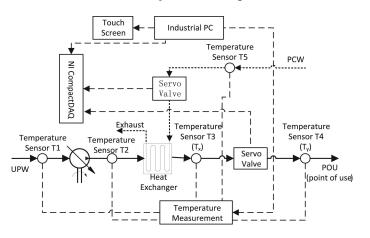


Figure 5: Schematic of the immersion liquid temperature control system [27].

The test results of four weights are shown in Table 5 and Figure 6. It indicates that a larger weight relates to a smaller output variance, but the settling time is longer. To solve this conflict, a relatively smaller weight can be used to stabilize the system quickly, and then a larger weight is utilized to improve the disturbance rejection to attain a better performance of temperature control.

$\rho (\times 10^6)$	$[k_4, k_5, k_6]$	$\sigma_{y_1}^2 (\times 10^{-4})$
0	[2.7638, -2.6554, -0.8436]	6.0551
1	[3.0563, -2.9922, -0.9631]	5.3566
10	[2.8715, -2.8482, -1.0054]	4.9421
100	[2.9088, -2.8420, -0.9538]	4.8117

Table 5: Output variance of PI/P cascade control.

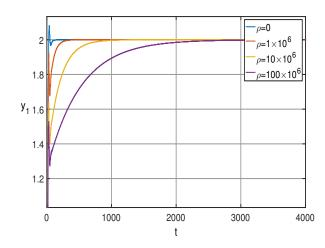


Figure 6: Step response of PI/P cascade control.

5. Conclusion

This paper proposes a multi-objective function considering both IAE and MOV for PID tuning to improve the stochastic disturbance rejection. The TLBO algorithm is employed to solve the multi-objective optimization problem and the CPA related non-convex problem. Furthermore, the tuning method and CPA are extended to the PI/P cascade control. The TLBO algorithm was tested on ten numerical CPA examples adopted from the literature. The results show that in most examples, TLBO obtains better MOV than the existing methods, and the calculation time is less than one second. The tuning method is applied to a single-loop air temperature control system and a cascade immersion liquid temperature control. The results verify that this method has the ability to improve the disturbance rejection for better performance of temperature control. Combined with the multi-stage PID tuning strategy, this method can resolve the contradiction between the stochastic disturbance rejection and other performance criteria such as the overshoot and settling time.

6. Acknowledgements

References

- L. Ozkan, X. Bombois, J. H. A. Ludlage, C. Rojas, H. Hjalmarsson, P. E. Modén, M. Lundh, T. C. P. M. Backx, P. M. J. Van den Hof, Advanced autonomous model-based operation of industrial process systems (Autoprofit): Technological developments and future perspectives, Annual Reviews in Control 42 (2016) 126–142. doi:10.1016/j.arcontrol.2016.09.015.
- [2] Y. Zhu, R. Patwardhan, S. B. Wagner, J. Zhao, Toward a low cost and high performance MPC: The role of system identification, Computers & Chemical Engineering 51 (2013) 124–135. doi:10.1016/j. compchemeng.2012.07.005.
- [3] X. Gao, F. Yang, C. Shang, D. Huang, A Novel Data-Driven Method for Simultaneous Performance Assessment and Retuning of PID Controllers, Industrial & Engineering Chemistry Research 56 (8) (2017) 2127-2139. doi:10.1021/acs.iecr.6b03999.
- [4] X. Gao, C. Shang, D. Huang, F. Yang, A novel approach to monitoring and maintenance of industrial PID controllers, Control Engineering Practice 64 (2017) 111–126. doi:10.1016/j.conengprac.2017.04.008.
- [5] T. Fang, R. Zhang, F. Gao, LQG Benchmark Based Performance Assessment of IMC-PID Temperature Control System, Industrial & Engineering Chemistry Research 56 (51) (2017) 15102–15111. doi:10. 1021/acs.iecr.7b03991.
- [6] Z. Yu, J. Wang, Performance assessment of static lead-lag feedforward controllers for disturbance rejection in PID control loops, ISA Transactions 64 (2016) 67–76. doi:10.1016/j.isatra.2016.04.016.
- [7] S. Yin, S. X. Ding, A. Haghani, H. Hao, P. Zhang, A comparison study of basic data-driven fault diagnosis and process monitoring methods on the benchmark Tennessee Eastman process, Journal of Process Control 22 (9) (2012) 1567–1581. doi:10.1016/j.jprocont.2012.06.009.
- [8] M. Veronesi, A. Visioli, Performance Assessment and Retuning of PID Controllers, Industrial & Engineering Chemistry Research 48 (5) (2009) 2616–2623. doi:10.1021/ie800812b.
- Byung-Su Ko, T. F. Edgar, Assessment of achievable PI control performance for linear processes with dead time, in: Proceedings of the 1998 American Control Conference. ACC (IEEE Cat. No.98CH36207), Vol. 3, 1998, pp. 1548–1552 vol.3. doi:10.1109/ACC.1998.707239.
- [10] P. Agrawal, S. Lakshminarayanan, Tuning Proportional-Integral-Derivative Controllers Using Achievable Performance Indices, Industrial & Engineering Chemistry Research 42 (22) (2003) 5576–5582, publisher: American Chemical Society. doi:10.1021/ie030001a.
- B.-S. Ko, T. F. Edgar, PID control performance assessment: The single-loop case, AIChE Journal 50 (6) (2004) 1211–1218. doi:10.1002/aic.10104.

- [12] V. Kariwala, Fundamental limitation on achievable decentralized performance, Automatica 43 (10) (2007) 1849–1854. doi:10.1016/j.automatica.2007.03.004.
- [13] A. Y. Sendjaja, V. Kariwala, Achievable PID performance using sums of squares programming, Journal of Process Control 19 (6) (2009) 1061–1065. doi:10.1016/j.jprocont.2008.12.005.
- [14] F. Shahni, G. M. Malwatkar, Assessment minimum output variance with PID controllers, Journal of Process Control 21 (4) (2011) 678–681. doi:10.1016/j.jprocont.2011.01.003.
- [15] M. Veronesi, A. Visioli, Global Minimum-variance PID Control, IFAC Proceedings Volumes 44 (1) (2011) 7891–7896. doi:10.3182/20110828-6-IT-1002.00295.
- [16] R. Fu, L. Xie, Z. Song, Y. Cheng, PID control performance assessment using iterative convex programming, Journal of Process Control 22 (9) (2012) 1793–1799. doi:10.1016/j.jprocont.2012.07.015.
- [17] F. Shahni, W. Yu, B. Young, Rapid estimation of PID minimum variance, ISA Transactions 86 (2019) 227–237. doi:10.1016/j.isatra.2018.10.047.
- [18] N. Pillay., P. Govender., Constrained minimum-variance pid control using hybrid nelder-mead simplex and swarm intelligence, in: Proceedings of the 5th International Conference on Agents and Artificial Intelligence - Volume 2: ICAART,, INSTICC, SciTePress, 2013, pp. 330–337. doi:10.5220/0004263403300337.
- [19] C. R. Madhuranthakam, A. Elkamel, H. Budman, Optimal tuning of PID controllers for FOPTD, SOPTD and SOPTD with lead processes, Chemical Engineering and Processing: Process Intensification 47 (2) (2008) 251–264. doi:10.1016/j.cep.2006.11.013.
- [20] W. Tan, J. Liu, T. Chen, H. J. Marquez, Comparison of some well-known PID tuning formulas, Computers & Chemical Engineering 30 (9) (2006) 1416–1423. doi:10.1016/j.compchemeng.2006.04.001.
- [21] R. A. Krohling, J. P. Rey, Design of optimal disturbance rejection PID controllers using genetic algorithms, IEEE Transactions on Evolutionary Computation 5 (1) (2001) 78–82, conference Name: IEEE Transactions on Evolutionary Computation. doi:10.1109/4235.910467.
- [22] M. A. Sahib, B. S. Ahmed, A new multiobjective performance criterion used in PID tuning optimization algorithms, Journal of Advanced Research 7 (1) (2016) 125–134. doi:10.1016/j.jare.2015.03.004.
- [23] Z. Bingul, O. Karahan, A novel performance criterion approach to optimum design of PID controller using cuckoo search algorithm for AVR system, Journal of the Franklin Institute 355 (13) (2018) 5534-5559. doi:10.1016/j.jfranklin.2018.05.056.
- [24] Zwe-Lee Gaing, A particle swarm optimization approach for optimum design of PID controller in AVR system, IEEE Transactions on Energy Conversion 19 (2) (2004) 384–391, conference Name: IEEE Transactions on Energy Conversion. doi:10.1109/TEC.2003.821821.
- [25] S. Skogestad, Tuning for Smooth PID Control with Acceptable Disturbance Rejection, Industrial & Engineering Chemistry Research 45 (23) (2006) 7817–7822. doi:10.1021/ie0602815.

- [26] R. V. Rao, K. C. More, Optimal design of the heat pipe using TLBO (teaching-learning-based optimization) algorithm, Energy 80 (2015) 535-544. doi:10.1016/j.energy.2014.12.008.
- [27] X. Li, Y. Zhao, M. Lei, High precision and stability temperature control system for the immersion liquid in immersion lithography, Flow Measurement and Instrumentation 53 (2017) 317-325. doi:10.1016/j. flowmeasinst.2016.08.014.
- [28] R. V. Rao, V. J. Savsani, D. P. Vakharia, Teaching-learning-based optimization: A novel method for constrained mechanical design optimization problems, Computer-Aided Design 43 (3) (2011) 303-315. doi:10.1016/j.cad.2010.12.015.
- [29] C. M. Fonseca, P. J. Fleming, Multiobjective optimization and multiple constraint handling with evolutionary algorithms. I. A unified formulation, IEEE Transactions on Systems, Man, and Cybernetics - Part A: Systems and Humans 28 (1) (1998) 26–37, conference Name: IEEE Transactions on Systems, Man, and Cybernetics - Part A: Systems and Humans. doi:10.1109/3468.650319.
- [30] Y. Zhao, D. L. Trumper, R. K. Heilmann, M. L. Schattenburg, Optimization and temperature mapping of an ultra-high thermal stability environmental enclosure, Precision Engineering 34 (1) (2010) 164–170. doi:10.1016/j.precisioneng.2009.05.006.