A logical set theory approach to journal subject classification analysis: intra-system irregularities and inter-system discrepancies in Web of Science and Scopus

Shir Aviv-Reuven^{*}, Ariel Rosenfeld[†] Department of Information Sciences, Bar-Ilan University, Israel

September 7, 2022

Abstract

Journal classification into subject categories is an important aspect in scholarly research evaluation as well as in bibliometric analysis. However, this classification is not standardized, resulting in several different journal subject classification systems. In this study, we adopt a logical set theory-based definition of irregularities within a given classification system and discrepancies between systems and investigate their prevalence in the two most widely used indexing services of Web of Science (WoS) and Scopus. In both systems, we identify unusually sized categories, high overlap and incohesiveness between categories. In addition, across the two systems, journals are systematically classified to a different number of categories and most categories in either system are not adequately represented in the other system. Our findings suggest that these irregularities and discrepancies are, in fact, non-anecdotal and thus cannot be easily disregarded. Consequently, potentially misguided and/or inconsistent outcomes may be encountered when relying on these subject classification systems.

keywords: Journal subject classification \cdot Scientometrics \cdot Logical Set theory \cdot Web of Science \cdot Scopus

1 Introduction

Journal classification into subject categories is an important aspect of the journal indexing systems. From a theoretical perspective, this classification is an external expression of the internal structure of science and thus, it can foster research on the inherent relationships between scientific fields, institutes and researchers as well as many other scientometric phenomena. From a practical perspective, this classification is often used by researchers in order to find information related to their field of work and allows one to avoid sifting through possibly many irrelevant journals. Universities and other institutions also rely on these subject categories for their evaluation and, in many cases, request their researchers to publish their works in journals in a specific set of classifications or in journals which are highly ranked in their classified subject categories. For example, researchers are mainly evaluated based on the articles they published in high ranking journals in their respective field (e.g., top 25% of the journals in a subject category) (Dennis et al., 2006; McKiernan et al., 2019; Rice et al., 2020).

Unfortunately, classifying journals into subject categories is an ill-defined problem since the delineation of a scientific field of research is, itself, unclear and journals' boundaries need not necessarily align with those of any given field of study. Several key challenges include interdisciplinarity, multipisciplinarity and the dynamic nature of scientific enquiry (Zitt et al., 2019). While various frameworks for the delineation have been proposed in the past (e.g., Hammarfelt et al. (2017)), these differ in the structure of the classification, its granularity, semantic aspects and additional parameters (see Waltman and van Eck

^{*}avivres@biu.ac.il

[†]ariel.rosenfeld@biu.ac.il

(2019); Archambault et al. (2011)). As such, major indexing services such as Web of Science (WoS), Scopus and others have developed their own unique journal subject classification systems.

Journal classification systems use a variety of (partially) overlapping and non-exhaustive subject categories. This results in many journals being classified into more than a single category. However, the classification is not standardized and, as such, various irregularities *within* a given system and discrepancies *between* different systems may be encountered. Irregularities may misguide the users of these systems, potentially leading to unwarranted insights and conclusions. Discrepancies, on the other hand, suggest that the outcomes from one system may be inconsistent with those derived from another.

Logical set theory lends itself to mathematically defining such notions, as it is the main tools for analysing sets and their relationships. In our context, categories are viewed as sets of journals. As such, within a given journal subject classification system, we define three types of intra-system irregularities:

- 1. *Size*: Categories which lay at the extremes of the category size distribution, i.e., very small or very large.
- 2. *Similarity*: Pairs of categories for which the relative number of shared journals (i.e., journals which are at the intersection of both categories) is large.
- 3. Coverage: Categories in which all journals are shared with multiple other categories.

The rational behind the definition of these three irregularities is as follows: very small or very large categories are likely too refined or too crude to adequately represent a scientific category. Large intersection between categories calls into question the necessity of accommodating at least one of these categories. Coverage may indicate a multi-disciplinary category, but, if the minimal coverage requires a considerable number of categories, it could also indicate that the covered category is ill-defined.

When considering more than a single subject classification system, we further define three types of inter-system discrepancies:

- 1. Different number of categories per journal. Journals in one system are classified to a significantly different number of categories in the other.
- 2. *Similarity*: Subject categories in one system which exhibit a small (or empty) intersection with all categories in the second system.
- 3. *Coverage*: Categories in one system which can not be minimally covered by a very limited number of categories from the second system.

The rational behind the definition of these three discrepancies as follows: A significantly different number of categories assigned to the same journal in each system suggests that one system is more lenient in its classification than the other. Small intersection could imply that the category in one system has no corresponding category in the other system. Finally, a category in one system which cannot be minimally covered by a very limited number of categories in the other system, is considered to be unsatisfactorily represented in the other.

For the readers' convenience, relevant mathematical definitions and background on logical set theory is provided in Section 2.

The journal subject classification systems of WoS and Scopus are widely used in practice and thus play a central role in the academic community (Pranckutė, 2021). As such, in this work, we focus on their two journal subject classification systems and examine the *intra-system* and *inter-system* irregularities and discrepancies as defined above. We speculate that these irregularities will prove prevalent in both systems and that significant discrepancies will be encountered across the two systems.

2 Background and Related Work

Our work focuses on WoS and Scopus which are the two most influential and most researched scholarly indexing services. Both index various types of source titles such as journals, conference proceedings and books.

Starting with WoS, it has been traditionally considered a more reliable source for bibliometric analysis and extensive research has been conducted focusing on this index. Research analysing its journal subject classification system focused on the mapping of science and clustering based on its journal subject category classification system (Leydesdorff et al., 2013; Zhang et al., 2010). Other studies identified some of the problems associated with this classification system. Levdesdorff and Bornmann (2016) showed that WoS subject categories are insufficient for performing bibliometric normalization due to "indexer effects". They focused on the two fields- "Library and Information Science", which has a WoS subject category and "Science and Technology Studies" which does not, and performed a mapping of citation behavior for journals in these fields. Their results showed that normalization using these categories might seriously harm the quality of the evaluation. Haustein (2012) identified that WoS subject classification is controversial and problematic especially with regards to interdisciplinary fields due to the pigeonholing process taken when performing the classification. They claim that an alternative system to WoS subject classification is needed. In line with this recommendation, additional research by Perianes-Rodriguez and Ruiz-Castillo (2017); Shu et al. (2019) compared WoS journal level classification system with publication level classification systems. They concluded that publication level classification systems constitute a credible alternative to WoS classification system. Following these studies, Milojević (2020) presented a method for reclassification of WoS indexed articles into existing WoS categories as well as into 14 broad areas, based on the article references.

Turning to Scopus, which is a more recent indexing system, little research was done on its journal subject classification system. An early study by de Moya-Anegón et al. (2007) focused on Scopus journal subject distribution, geographical distribution, language of publication among other measures. Their analyses shows that Scopus has quite homogeneous global representation in nearly all areas except the Arts and Humanities. This study was conducted only 3 years after Scopus started indexing journals. A recent longitudinal analysis by Bordignon (2019) observed the changes in number of categories per journal and number of journals per category. They showed an increase on average in both aspects and concluded that newly added sources have been assigned to more fields and sub-fields on average than those indexed before the time period examined. Their findings corroborate those found in Wang and Waltman (2016) which observed that Scopus journals are assigned to a large number of categories. Their analysis further identified some issues related to category naming including near identical names and categories which are labelled as "Miscellaneous". In Lazić et al. (2017), the authors compared Scopus subject classification with the official classification of social sciences in Croatia and found a significant difference in the classifications. Their results showed Scopus mis-classifies journals to social sciences subject categories despite them publishing almost exclusively works related to natural sciences or biomedicine.

Many studies have compared the two systems along with other indexing databases. The main focus of these studies were the accuracy of these databases. This accuracy was measured using the rankings both systems induced by ordering the retrieved publications in decreasing order of the number of citations (Bar-Ilan et al., 2007) or the citation links completeness and accuracy (Visser et al., 2021; Franceschini et al., 2016). These studies identified that both systems suffer from incompleteness and inaccuracy of citation links and incorrect transcription of author names and/or title. The work by Meho and Sugimoto (2009) compared Scopus and WoS using citations behavior focusing on "Information Science" researchers. Their findings show that when the analysis was based on small entities, such as journals and institutions, the scholarly impact measure produced by the two systems vary significantly, while analysis based on larger entities such as countries and research domains produced similar scholarly impact measure. They claimed that the need to use one or both indexing services will vary among research domains when used for assessing research impact.

Several studies analysed author related metrics generated from citations in these systems. In Bar-Ilan (2008) WoS, Scopus and Google Scholar (GS) were compared in terms of the h-index for a specific set of researchers. Their findings show that, except for a few cases, the differences in the h-indices between WoS and Scopus are not significant, but the differences between GS and the two other systems are much more considerable. Harzing and Alakangas (2016) performed a longitudinal cross-disciplinary comparison of the WoS, Scopus and GS. Their results show that using the h-index with WoS as a data source, in the Life Sciences and Sciences was on average nearly eight times higher than in the Humanities.

Other studies compared these systems in respect to the coverage and distribution of journals and publications. These studies show that the difference in journal coverage between Scopus and WoS has grown over time and that differences in coverage resulted in variations in research output volumes, rank and global share of different countries (Singh et al., 2021; Jacso, 2005; Mongeon and Paul-Hus, 2016). In Mongeon and Paul-Hus (2016) the authors also observed that there is an over representation of certain countries and languages both in WoS and Scopus journal coverage. In addition, they show that WoS and Scopus journal coverage differ the most in the Natural Science and Engineering and in the Arts and Humanities fields. Bartol et al. (2014) showed that Scopus provides more records and more citations per record and, when focusing on disciplines, Scopus showed better coverage than WoS in Agriculture, Medical, and Natural Sciences and most noticeably in Engineering & Technology.

Turning to the comparison of the journal subject category classification methodology used by both systems, Wang and Waltman (2016) performed a detailed comparison of the classification systems of WoS and Scopus based on citation relations, where they measured the "connectedness" of a journal in respect to its assigned category and to other categories. They observed that, on average, journals have significantly more categories assignments in Scopus than in WoS. Furthermore, in Scopus journals are assigned to categories with which they are only weakly connected much more frequently than in WoS. They conclude that WoS and especially Scopus tend to be too lenient in assigning journals to categories. A recent study by Singh et al. (2020) analysed the accuracy of the subject classification systems of WoS, Scopus and Dimensions, by employing a user study where annotators ranked the classification accuracy of a large set of paper within each system. Their findings demonstrated that currently WoS is the most accurate classification system of the three and that the article level classification approach used in Dimensions may not necessarily outperform journal level classification as is done in Wos and Scopus.

Prior work has examined different aspects of WoS and Scopus indexing services (most recently Martín-Martín et al. (2021); Singh et al. (2021); Visser et al. (2021); Pranckutė (2021)), separately and/or combined. However, to the best of our knowledge, logical set theory has yet to be applied in the investigation of journal subject classification systems. As such, our work complements on existing literature in this realm which has predominantly relied on citation analysis.

We are not the first to adopt set theory-based analysis in bibliometrics in general. Rodriguez-Sánchez et al. (2014) performed graph based analysis where categories are modeled as vertices and edges represent the shared journals. Subochev et al. (2018) proposed ranking journals using methods from social choice and set theories to define aggregation methods of existing metrics. Fuzzy sets theory, a variant of the classic set theory, was applied to bibliometric analysis in order to capture the "fuzzy" nature of field delineation (Bensman, 2001; Egghe and Rousseau, 2002). In a study related to ours, Rons (2012) proposed a normalization method based on partitioning WoS categories according on their intersecting journals. Their focus was on the adaptation of standard field normalization techniques based on these partitions. To our knowledge, our study is the first to examine irregularities and discrepancies in journals subject category classification systems using this approach.

Mathematical Definitions

Our study leverages aspects of the logical set theory (Cantor, 1874). Set theory is a branch of mathematical logic that studies the characteristics and relations between collections of objects. In this work, we consider sets of journals and, separately, sets of categories as needed.

Let A and B be sets. We use the following operations (Kolmogorov and Fomin, 1975):

- Power the number of members in A, denoted |A|.
- Union the set of all members of A, B, or both, denoted $A \cup B$.
- Subset and Superset set A is a subset of set B if all members of A are also members of B, denoted $A \subseteq B$. if $A \subseteq B$ than B is a superset of A.
- Equivalence if $A \subseteq B$ and $B \subseteq A$ then A is equivalent to B, denoted A = B.
- Intersection the set all members of A which are also members of B, denoted $A \cap B$.
- Cover a collection of sets (B, C, \cdots) excluding A is said to cover A if all members of A are members of $B \cup C \cup \cdots$. A "minimal cover" of A is the smallest number of sets needed to cover A.

3 Data

Our study focuses on WoS and Scopus indexing systems. From each of these systems we downloaded the complete set of the indexed journals, and their associated categories. Overall, 21,424 journals were extracted from WoS and 40,804 journals were extracted from Scopus. We excluded journals which were showing as "Discontinued" or "Inactive" in Scopus (WoS does not contain this data). The number of journals indexed in Scopus, which remained after this cleanup, was 25,751.

Since the two systems do not cover the same set of journals and one of the aims of our study is to perform a comparative analysis between the two, we focus only on journals which are indexed in both systems. To identify these journals, journals from both systems were matched primarily based on their ISSN. In cases where the ISSN did not provide a match, we used the journals' e-ISSN as a secondary matching criteria¹. Finally, for the very few cases not matched by ISSN or e-ISSN, we used the name as a matching criteria. The name matching was done as case insensitive exact matching. The final set of journals for our analysis comprised of 13,247 journals with 254 categories in WoS and 327 categories in Scopus². Overall, 8,177 journals from WoS and 12,504 journals from Scopus which were not matched by these identifiers were removed from further consideration.

All data and code is available in GitHub under Journals Subject Classification.

4 Methods

In order to identify intra-system irregularities and inter-system discrepancies, as defined in Section 1, we adopt a logical set theory approach. Specifically, we consider each subject category as a set of all the journals assigned to it.

Accordingly, the *size* of the category is defined as the power of the set. We consider a category of less than 10 journals (less than 0.075% of all journals) to be a very small one whereas one containing more than 300 journals (more than 2.5% of all journals) to be a very big one. We measure the *similarity* between pairs of categories as the size of the intersection divided by by the size of the smaller category of the two. We consider a pair of categories to be similar if their similarity measure exceeds 80% and highly similar if their similarity measure exceeds 95%. Categories with a 100% similarity may either be equivalent or have a subset-superset relation as defined in Section 2. We compute the *coverage* of each category using a standard minimal coverage algorithm. We consider both complete coverage (i.e., all journals are covered) as well as nearly-complete coverage (i.e., more than 90% of all journals are covered).

A Wilcoxon Signed Ranks Test (Wilcoxon, 1992) is applied to examine whether a significantly different number of categories is assigned to each journal across the two systems.

5 Results and Discussion

5.1 Descriptive statistics

In order to get an initial understanding of the data, we display the descriptive statistics for WoS and Scopus journals and subject categories in Table 1 and Figures 1a, 1b. Note that in Table 1 the mean, SD and median (bottom 6 rows) are calculated using only the journals and categories under analysis. The figures display the number of categories any single journal is classified to. It can be seen that, in WoS, the number of categories each journal is classified to decreases quickly, with most journals being classified to a single category and the highest number of classifications for a single journal is 6. In Scopus, however, more than 4,000 journals are classified to 2 categories (approximately a third of all journals under analysis), with one journal being classified to 11 different categories. These results align with prior works in the field (e.g Wang and Waltman (2016); Pranckutė (2021))

 $^{^{1}}$ In order to perform these matches, cleanup was performed by removing the dash symbol which appeared in some of the identifiers as well as any leading zeros.

 $^{^{2}}$ The category "Reviews and References (medical)" was excluded as it did not include any journals from our analysis.

Descriptive Statistics		Scopus
Number of categories	254	327
Total number of journals	21,424	40,804
Number of journals analysed	13,247	$13,\!247$
Mean number of journals per category	83.67	94.28
SD number of journals per category	68.7	107.7
Median number journals per category	63	67
Mean number of subject categories assigned to each journal		2.34
SD number of subject categories assigned to each journal	0.78	1.28
Median number of subject categories assigned to each journal	1	2

Table 1: Descriptive statistics.

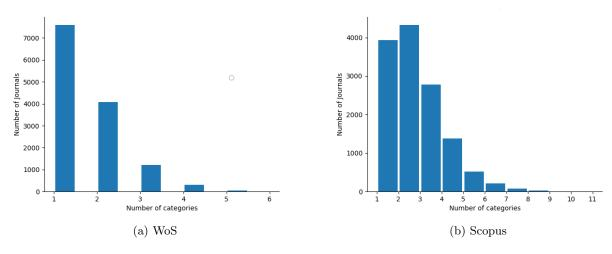


Figure 1: Number of categories assigned to each journal.

5.2 Intra-System irregularities

Size.

Tables 2 and 3 display very small and very large categories, respectively. Starting with very small categories, no category in WoS has less than 6 journals and only 3 categories are very small. Scopus, on the other hand, has 8 categories containing only a single or two journals and 30 categories are very small. Considering very large categories, again, WoS has only 3 such categories while Scopus has 15 such categories with the largest one containing 1139 journals, almost 10% of all analysed journals. Figure 2 displays the distribution of journals within categories for WoS and Scopus. As can be seen, the number of categories containing a large number of journals quickly decreases in both systems. It is also noticeable, both from Table 2 and from Figure 2, that Scopus has a significantly larger number of both small and large categories than WoS. This may be due to its higher number of total categories. These results seem to align with the statistics displayed in Table 1, specifically, the large SD in Scopus.

Scopus		Web Of Science		
Category	Num Journals	Category	Num Journals	
Dental Hygiene	1	Literature, African, Australian, Canadian	6	
Nurse Assisting	1	Andrology	8	
Drug Guides	1	Dance	8	
Emergency Medical Services	1			
Podiatry	1			
Immunology and Microbiology (miscellaneous)	1			
Pharmacology (nursing)	2			
Review and Exam Preparation	2			
Assessment and Diagnosis	3			
Care Planning	3			
Chiropractics	3			
Optometry	4			
Pharmacology, Toxicology and Pharmaceutics (misc)	4			
Complementary and Manual Therapy	4			
Pharmacy	5			
Fundamentals and Skills	5			
General Health Professions	6			
Equine	6			
Research and Theory	6			
Chemical Health and Safety	7			
Veterinary (miscellaneous)	7			
Dentistry (miscellaneous)	7			
Periodontics	8			
Health Professions (miscellaneous)	8			
Medical and Surgical Nursing	9			
Pediatrics	9			
Critical Care Nursing	9			
Occupational Therapy	9			
Emergency Nursing	9			
Nursing (miscellaneous)	9			

Table 2: Small categories in Web Of Science and Scopus, less than 10 journals in category.

Scopus		Web Of Science		
Category	Num Journals	Category	Num Journals	
Molecular Biology	300	Materials Science, Multidisciplinary	307	
Mechanical Engineering	304	Mathematics	322	
Biochemistry	305	Economics	372	
Condensed Matter Physics	306			
Language and Linguistics	322			
Economics and Econometrics	340			
Linguistics and Language	350			
Electrical and Electronic Engineering	352			
Cultural Studies	402			
Education	410			
Ecology, Evolution, Behavior and Systematics	442			
Literature and Literary Theory	448			
History	532			
Sociology and Political Science	537			
General Medicine	1139			

Table 3: Large categories in Web Of Science and Scopus, more than 300 journals in category.

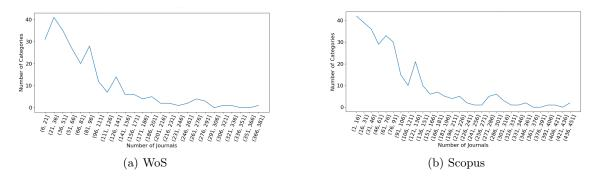


Figure 2: Number of journals contained in each category. X-Axis is the number of journals (in bins of 15), Y-Axis is the number of categories containing the associated number of journals.

Similarity.

Figures 3a and 3b show the distribution of intersections of categories. While both WoS and Scopus show a similar distribution pattern, overall, Scopus categories intersect with many more categories. In WoS, no category intersects with more than 60 categories while, in Scopus, 55 categories have an intersection with over 60 other categories each. Moreover, 7 categories have intersections with over 100 categories and the "General Medicine" category has intersections with over 200 categories.

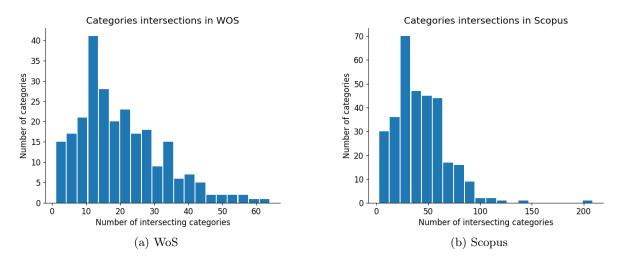


Figure 3: Number of intersecting categories per category.

The number of categories with an intersection with at least one other category in WoS is 252 - 99.2% of all WoS categories. Specifically, only 2 categories have no intersection with any other category. These are:

- "Dance", number of journals: 8
- "Literature, African, Australian, Canadian", number of journals: 6

Note that these are 2 of the only 3 very small categories found in WoS (see Table 2). In Scopus, the number of categories with an intersection with at least one other category is 325 - 99.4% of all Scopus categories. Specifically, only 2 categories in Scopus have no intersection with any other category. However, these two categories contain only a single journal:

- "Dental Hygiene", number of journals: 1
- "Nurse Assisting", number of journals: 1

Presumably, the single "Dental Hygiene" journal could be classified under "Dentistry (miscellaneous)" and the single journal under "Nurse Assisting" could be classified under "Nursing (miscellaneous)" or "Critical Care Nursing".

Focusing on similar and highly similar categories, Figure 4 presents the single pair of similar categories in WoS. Figure 5 presents the 5 pairs of similar categories and single pair of highly similar categories in Scopus. No equivalent categories are found in either WoS or Scopus. No subset or superset categories are found in WoS. However, Scopus does have 7 superset and 12 subset categories. Four of these are only subsets of others, i.e., all journals in these categories are classified solely to them and to their superset categories. Interestingly, these four categories are all single-journal categories as can be seen in Figure 6. It can also be observed that the "Podiatry" category is a subset of three categories which, seemingly, are not related to it at all ("Language and Linguistics", "Linguistics and Language" and "Computer Science Applications").

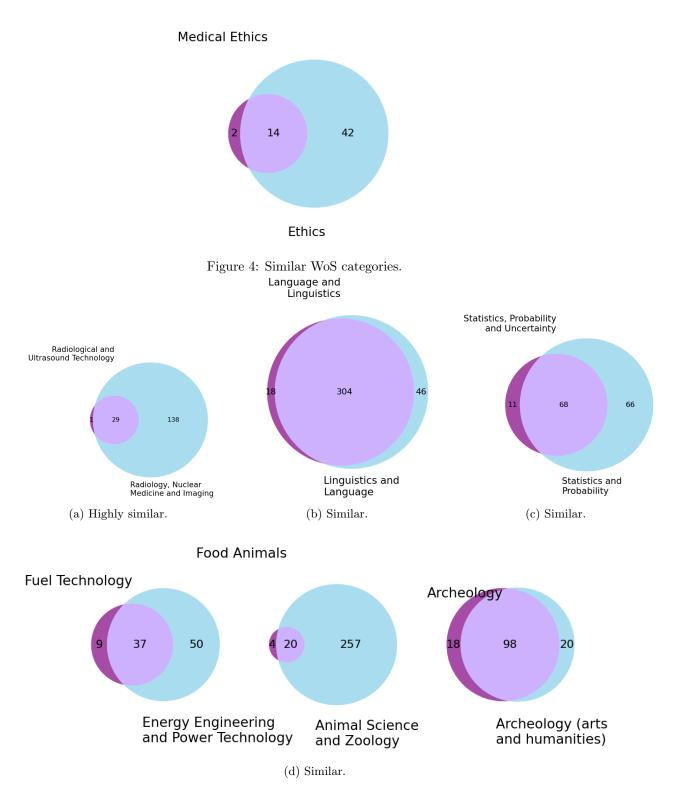


Figure 5: Similar and highly similar Scopus categories.

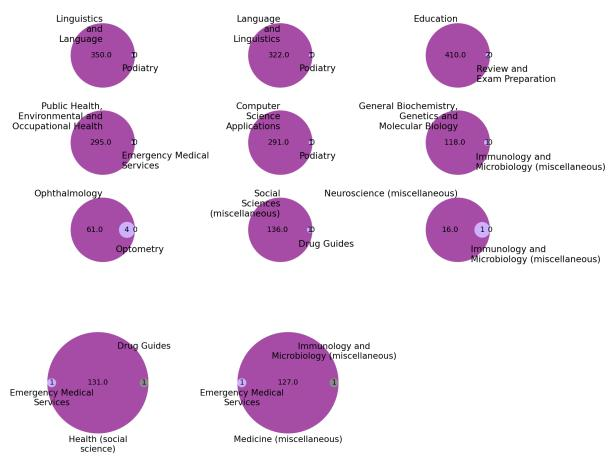


Figure 6: Subsets of Scopus categories.

Coverage.

In WoS, only 6 categories can be completely covered ($\sim 2\%$). All of these categories consist of between 13 and 78 journals in each category. The minimal number of categories needed to fully cover each of these six categories ranges from 4 to 15. Based on the very low number of categories which can be covered, we can deduce that all of the other categories in WoS ($\sim 98\%$) have at least one journal which is classified solely to that specific category (and thus these categories can not be completely covered). In Scopus, 56 categories ($\sim 17\%$) can be completely covered. These categories consist of between 1 and 183 journals in each category. The minimal number of categories needed to cover each of these categories ranges from 1 to 24 where 73% of these categories require more than 3 categories for minimal complete coverage. Recall that Scopus contains subset categories which naturally can be minimally covered by a single other category (i.e., the superset). Considering nearly-complete coverage, in WoS, 14 additional categories can be covered ($\sim 8\%$). The number of journals in each of these categories ranges from 13 to 193. The minimal number categories needed to cover these categories ranges from 5 to 39. In Scopus, 80 additional categories ($\sim 41\%$) can be covered, with number of journals ranging from 1 to 375. The minimal number of categories needed to cover each of these categories ranges from 1 to 56 and over 90% of the categories require at least 4 categories to minimally cover them. Figure 7 displays the minimal number of categories required for complete or nearly-complete coverage in respect to the number of journals in each category.

When considering nearly-complete coverage, a significantly larger number of categories can be covered, most prominently in Scopus. Most of these added categories contain less than 100 journals.

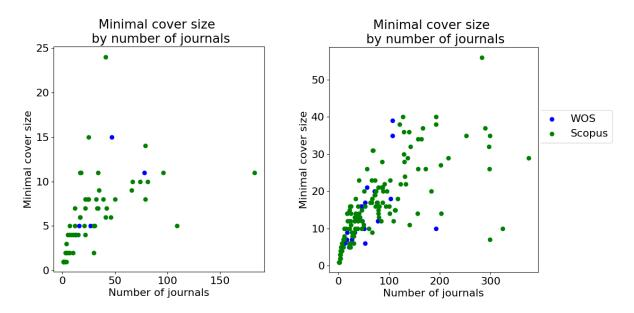


Figure 7: Minimal coverage in respect to number of journals. Complete (left) and nearly-complete (right) coverage, respectively.

5.3 Inter-System discrepancies

Different number of categories per journal.

The number of categories assigned to a journal in Scopus is statistically significantly higher than number of categories assigned in WoS, (Z = 3979962.5, p < 0.001). On average, a journal is classified to 2.34 categories in Scopus, whereas it is classified to 1.58 categories in WoS. This finding may suggest that Scopus uses a more lenient classification of journals to subject categories than WoS does. If that is the case, one would expect to identify substantial similarities between the two systems. This is examined next.

Similarity.

Recall that, in this work, we consider only the journals indexed by both systems. Thus, all categories in one system have at least one intersection with at least one category in the other.

Starting with WoS, nearly 30% of its categories have a similar category in Scopus, and only 6 highly similar categories are found (see Figure 8 for the highly similar categories). Turning to Scopus, only $\sim 20\%$ of its categories have a similar counterpart in WoS, and only a single highly similar category is found (see Figure 9). The names of these categories roughly match. For example, "Cardiac & Cardiovascular Systems" in WoS is highly similar to "Cardiology and Cardiovascular Medicine" in Scopus. The low number of similar categories may suggest that the 2 systems sparsely coincide in their category definition.

Figure 10 displays the results of a more relaxed definition of similarity, i.e., less than 80% shared journals. It can be seen that for low percentage of shared journals, as can be expected, all categories in one system have "enough" shared journals with at least one category in the second system. However, as the required percentage of shared journals increases, the number of similar categories quickly declines. The fact that the blue line is above the green line at nearly all points in the plot indicates that WoS's categories have similar Scopus categories for most examined shared journals percentages.

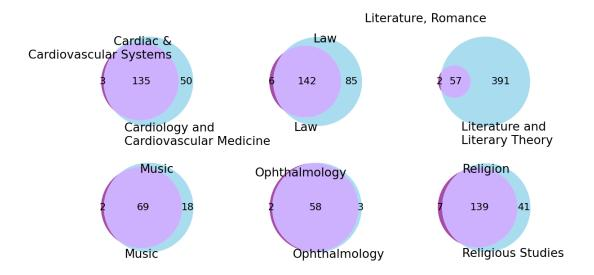


Figure 8: Highly similar WoS to Scopus categories. Purple- WoS categories, Cyan - Scopus categories.

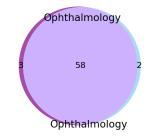


Figure 9: Highly similar Scopus to WoS categories. Purple- Scopus category, Cyan - WoS category.

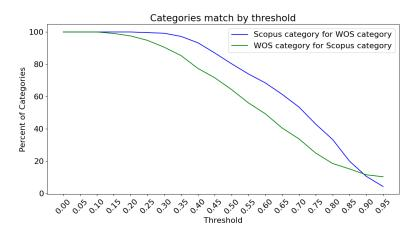


Figure 10: Match between WoS categories and Scopus categories based on percentage of shared journals in respect to total journals in the category.

No equivalent categories between WoS and Scopus are found. However, 13 categories in WoS have

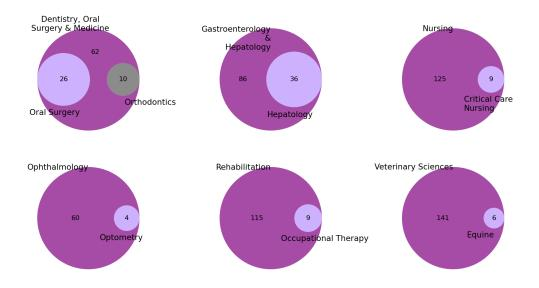


Figure 11: WoS categories which have Scopus subsets. Dark purple - WoS categories, lilac and gray - Scopus categories.

subsets in Scopus and 9 categories in Scopus have subsets in WoS. Figures 11 and 12 display the categories with more than a single journal. The names of these categories are very indicative of their relation. For example, WoS category "Dentistry, Oral Surgery & Medicine" is a superset of "Oral Surgery" and "Orthodontics", two of Scopus's categories.

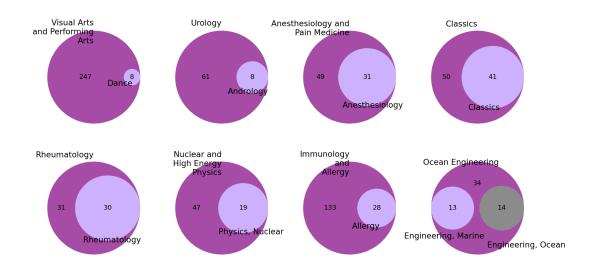


Figure 12: Scopus categories which have WoS subsets. Dark purple - Scopus categories, lilac and gray - WoS categories.

Coverage.

Starting with WoS, the minimal number of categories from Scopus required to completely cover all of WoS's journals is 279 (85% of the total Scopus categories). In order to achieve a nearly-complete coverage, 130 categories are needed (40%). Turning to Scopus, the minimal number of categories from WoS required to completely cover Scopus's journals is 248 (98% of WoS categories) In order to achieve a nearly-complete coverage, 140 categories are needed (55%). Taken jointly, these results indicate that the number of categories required to cover all journals in one system by the other is similar for both systems. Interestingly, in Scopus, 50 categories are not needed for the complete coverage of WoS. If one were to remove these categories from Scopus, both systems were to have roughly the same number of categories.

The minimal number of categories from Scopus required to completely cover each single WoS category ranges from 1 to 26. The minimal number of categories from WoS required to completely cover each single Scopus category ranges from 1 to 98. Figure 13 displays the minimal number of categories in one system required to completely cover each categories in the second system. Figure 14 displays the cumulative minimal cover needed for each system. As can be seen from both figures, in WoS, only $\sim 20\%$ of the categories are can be completely covered by up to of 3 categories from Scopus. Even in the case of nearly-complete coverage, only $\sim 40\%$ of the categories can be minimally covered by up to 3 categories. Scopus shows a similar trend as only $\sim 12\%$ of its categories can be completely covered by up to 3 categories from WoS. These findings suggest that the minimal number of categories required for coverage, either complete or nearly-complete, of any single category is at least 4 for the majority of categories. For example, for nearly-complete coverage, $\sim 30\%$ and $\sim 50\%$ of the categories in WoS and Scopus, respectively, require at least 5 categories.

Figure 15 displays the relations between the size of the minimal complete coverage and the number of journals in each category. It is noticeable that about 50% of the categories are minimally covered by 5 or more categories from the second system. Our findings concerning coverage further strengthen the conclusion that categories in either system are inadequately represented in the other system, or not represented at all.

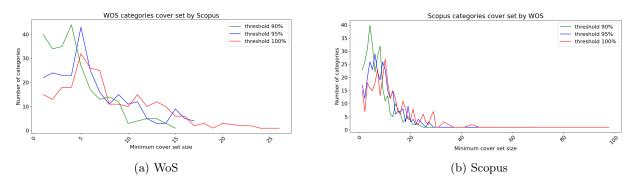


Figure 13: Complete and nearly-complete coverage.

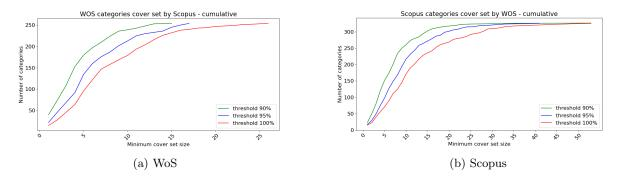


Figure 14: Cumulative complete and nearly-complete coverage.

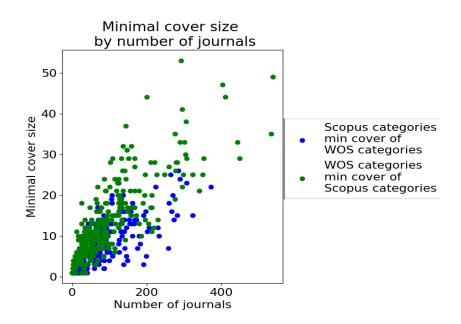


Figure 15: Complete Scopus coverage of WoS categories and complete WoS categories coverage of Scopus categories. Outliers removed.

6 Conclusions

In this study we have examined the intra-system irregularities and inter-system discrepancies the journal subject classification systems of WoS and Scopus.

Overall, our results indicate that irregularities are common in both systems. Specifically, in both systems we identify unusually sized categories, high overlap and incohesiveness between categories. These are especially prominent in Scopus. Discrepancies between the two systems are prevalent too. Specifically, journals are systematically classified to a different number of categories and most categories are not adequately represented in the other system with either one or a limited number of corresponding categories. As such, one system should not be considered as either a "finer grained version" or "close variant" of the other.

Consequently, relying on either one of these systems may misguide their users, potentially leading to unwarranted outcomes and conclusions which may also prove inconsistent when considering the other system. This may pose a significant concern when relying on these journal subject classification systems for scientometric research and practice. As such, users should consider alternatives to these two systems. Above all, our results advocate the standardization of journal subject classification.

Irregularities in journal subject classification systems may also pose a significant concern regarding journal scientometric scores and rankings, which often rely on the journal's associated categories. In future work, we plan to examine whether the identified irregularities lead to potential distortions in scores and rankings. In addition, we wish to further expand our study to include additional indexing services such as Dimensions and Google Scholar.

Limitations

We recognize that this study is limited in several aspects. First, our data pre-processing could have overlooked journals with slightly different names or incorrect ones. Note that we have performed a manual analysis of some of the journals in order to mitigate this issue as much as possible. In addition, our study focused only on journals indexed by both systems in order to identify discrepancies. As such, our findings are limited to the journals and categories under analysis. Last, our study has not considered or proposed a specific method for rectifying the identified irregularities and discrepancies.

Declarations of interest: none

This research did not receive any specific grant from funding agencies in the public, commercial, or not-for-profit sectors.

References

- Archambault, É., Beauchesne, O. H., and Caruso, J. (2011). Towards a multilingual, comprehensive and open scientific journal ontology. In Proceedings of the 13th international conference of the international society for scientometrics and informetrics, pages 66–77. Durban South Africa.
- Bar-Ilan, J. (2008). Which h-index?—a comparison of wos, scopus and google scholar. *Scientometrics*, 74(2):257–271.
- Bar-Ilan, J., Levene, M., and Lin, A. (2007). Some measures for comparing citation databases. Journal of Informetrics, 1(1):26–34.
- Bartol, T., Budimir, G., Dekleva-Smrekar, D., Pusnik, M., and Juznic, P. (2014). Assessment of research fields in scopus and web of science in the view of national research evaluation in slovenia. *Scientometrics*, 98(2):1491–1504.
- Bensman, S. J. (2001). Bradford's law and fuzzy sets: Statistical implications for library analyses. IFLA journal, 27(4):238–246.
- Bordignon, F. (2019). Tracking content updates in scopus (2011-2018): a quantitative analysis of journals per subject category and subject categories per journal. In *ISSI*, pages 1630–1640.
- Cantor, G. (1874). Ueber eine eigenschaft des inbegriffs aller reellen algebraischen zahlen. Journal für die reine und angewandte Mathematik, 77:258–262.
- de Moya-Anegón, F., Chinchilla-Rodríguez, Z., Vargas-Quesada, B., Corera-Álvarez, E., Muñoz-Fernández, F., González-Molina, A., and Herrero-Solana, V. (2007). Coverage analysis of scopus: A journal metric approach. *Scientometrics*, 73(1):53–78.
- Dennis, A. R., Valacich, J. S., Fuller, M. A., and Schneider, C. (2006). Research standards for promotion and tenure in information systems. *Mis Quarterly*, pages 1–12.
- Egghe, L. and Rousseau, R. (2002). A proposal to define a core of a scientific subject: A definition using concentration and fuzzy sets. *Scientometrics*, 54(1):51–62.
- Franceschini, F., Maisano, D., and Mastrogiacomo, L. (2016). Empirical analysis and classification of database errors in scopus and web of science. *Journal of Informetrics*, 10(4):933–953.
- Hammarfelt, B., Åström, F., and Hansson, J. (2017). Scientific publications as boundary objects: theorising the intersection of classification and research evaluation. In *Information research*, volume 22.
- Harzing, A.-W. and Alakangas, S. (2016). Google scholar, scopus and the web of science: a longitudinal and cross-disciplinary comparison. *Scientometrics*, 106(2):787–804.
- Haustein, S. (2012). Multidimensional journal evaluation: Analyzing scientific periodicals beyond the impact factor. Walter de Gruyter.
- Jacso, P. (2005). As we may search—comparison of major features of the web of science, scopus, and google scholar citation-based and citation-enhanced databases. *Current science*, 89(9):1537–1547.

Kolmogorov, A. N. and Fomin, S. V. (1975). Introductory real analysis. Courier Corporation.

- Lazić, N., Jokić, M., and Mateljan, S. (2017). Reliability of scopus subject classification of journals and its impact on bibliometric research.
- Leydesdorff, L. and Bornmann, L. (2016). The operationalization of "fields" as wos subject categories (wc s) in evaluative bibliometrics: The cases of "library and information science" and "science & technology studies". Journal of the Association for Information Science and Technology, 67(3):707–714.
- Leydesdorff, L., Carley, S., and Rafols, I. (2013). Global maps of science based on the new web-of-science categories. *Scientometrics*, 94(2):589–593.

- Martín-Martín, A., Thelwall, M., Orduna-Malea, E., and López-Cózar, E. D. (2021). Google scholar, microsoft academic, scopus, dimensions, web of science, and opencitations' coci: a multidisciplinary comparison of coverage via citations. *Scientometrics*, 126(1):871–906.
- McKiernan, E. C., Schimanski, L. A., Nieves, C. M., Matthias, L., Niles, M. T., and Alperin, J. P. (2019). Meta-research: use of the journal impact factor in academic review, promotion, and tenure evaluations. *Elife*, 8:e47338.
- Meho, L. I. and Sugimoto, C. R. (2009). Assessing the scholarly impact of information studies: A tale of two citation databases—scopus and web of science. Journal of the American Society for information science and technology, 60(12):2499–2508.
- Milojević, S. (2020). Practical method to reclassify web of science articles into unique subject categories and broad disciplines. *Quantitative Science Studies*, 1(1):183–206.
- Mongeon, P. and Paul-Hus, A. (2016). The journal coverage of web of science and scopus: a comparative analysis. *Scientometrics*, 106(1):213–228.
- Perianes-Rodriguez, A. and Ruiz-Castillo, J. (2017). A comparison of the web of science and publicationlevel classification systems of science. *Journal of Informetrics*, 11(1):32–45.
- Pranckutė, R. (2021). Web of science (wos) and scopus: The titans of bibliographic information in today's academic world. *Publications*, 9(1):12.
- Rice, D. B., Raffoul, H., Ioannidis, J. P., and Moher, D. (2020). Academic criteria for promotion and tenure in biomedical sciences faculties: cross sectional analysis of international sample of universities. *Bmj*, 369.
- Rodriguez-Sánchez, R., García, J. A., and Fdez-Valdivia, J. (2014). Evolutionary games between subject categories. *Scientometrics*, 101(1):869–888.
- Rons, N. (2012). Partition-based field normalization: An approach to highly specialized publication records. *Journal of Informetrics*, 6(1):1–10.
- Shu, F., Julien, C.-A., Zhang, L., Qiu, J., Zhang, J., and Larivière, V. (2019). Comparing journal and paper level classifications of science. *Journal of Informetrics*, 13(1):202–225.
- Singh, P., Piryani, R., Singh, V. K., and Pinto, D. (2020). Revisiting subject classification in academic databases: A comparison of the classification accuracy of web of science, scopus & dimensions. *Journal* of Intelligent & Fuzzy Systems, 39(2):2471–2476.
- Singh, V. K., Singh, P., Karmakar, M., Leta, J., and Mayr, P. (2021). The journal coverage of web of science, scopus and dimensions: A comparative analysis. *Scientometrics*, 126(6):5113–5142.
- Subochev, A., Aleskerov, F., and Pislyakov, V. (2018). Ranking journals using social choice theory methods: A novel approach in bibliometrics. *Journal of Informetrics*, 12(2):416–429.
- Visser, M., van Eck, N. J., and Waltman, L. (2021). Large-scale comparison of bibliographic data sources: Scopus, web of science, dimensions, crossref, and microsoft academic. *Quantitative Science Studies*, 2(1):20–41.
- Waltman, L. and van Eck, N. J. (2019). Field normalization of scientometric indicators. In Springer handbook of science and technology indicators, pages 281–300. Springer.
- Wang, Q. and Waltman, L. (2016). Large-scale analysis of the accuracy of the journal classification systems of web of science and scopus. *Journal of informetrics*, 10(2):347–364.
- Wilcoxon, F. (1992). Individual comparisons by ranking methods. In *Breakthroughs in statistics*, pages 196–202. Springer.

- Zhang, L., Liu, X., Janssens, F., Liang, L., and Glänzel, W. (2010). Subject clustering analysis based on isi category classification. *Journal of Informetrics*, 4(2):185–193.
- Zitt, M., Lelu, A., Cadot, M., and Cabanac, G. (2019). Bibliometric delineation of scientific fields. In Springer Handbook of Science and Technology Indicators, pages 25–68. Springer.