Design of Experiments for Stochastic Contextual Linear Bandits

Andrea Zanette* Institute for Computational and Mathematical Engineering Stanford University Stanford, CA zanette@stanford.edu

Kefan Dong* Department of Computer Science Stanford University Stanford, CA kefandong@stanford.edu Jonathan Lee* Department of Computer Science Stanford University Stanford, CA jnl@stanford.edu

Emma Brunskill

Department of Computer Science Stanford University Stanford, CA ebrun@cs.stanford.edu

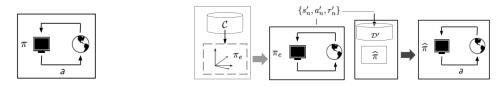
Abstract

In the stochastic linear contextual bandit setting there exist several minimax procedures for exploration with policies that are *reactive* to the data being acquired. In practice, there can be a significant engineering overhead to deploy these algorithms, especially when the dataset is collected in a distributed fashion or when a human in the loop is needed to implement a different policy. Exploring with a single non-reactive policy is beneficial in such cases. Assuming some batch contexts are available, we design a single stochastic policy to collect a good dataset from which a near-optimal policy can be extracted. We present a theoretical analysis as well as numerical experiments on both synthetic and real-world datasets.

1 Introduction

Designers in many application areas can now deploy personalized decision policies. For example, recent work used manual classification of students to deploy semi-personalized literacy tips text messages which can be done easily by leveraging popular text messaging platforms. This work found significant improvements in young children's literacy scores (Doss et al. (2019)), but also noted the substantial variation in when and what type of text messages were most effective for different families (Cortes et al. (2019); Doss et al. (2019)).

This setting and many others might substantially benefit from data-driven contextualized decision policies that optimize the desired expected outcome (such as literacy). Online machine learning methods like multi-armed bandits and reinforcement learning, that adaptively change interventions in response to outcomes in a closed loop process (see Figure 1a), may not yet be practical for such settings due to the expertise and infrastructure needed. However running an experiment with a fixed decision policy is likely to be both simple logistically (since such organizations already often



(a) Traditional online RL framework (b) Design

(b) Design of experiment with an online and offline component

Figure 1: Comparison between the traditional RL setting and design of experiments

design such decision policies by hand) and palatable, since many areas (education, healthcare, social sciences) commonly deploy experiments across a few conditions to find the best approach. For these reasons, a key opportunity is to design *static* or *non-reactive* policies that can be used to gather data to identify optimal contextualized decision policies.

More generally, a fixed data collection strategy is practically desirable (1) whenever multiple agents collect data asynchronously and communication to update their policy is difficult or impossible, and (2) whenever changing the policy requires a significant overhead either in the engineering infrastructure or in the training of human personnel. Indeed several works limit the number of policy switches with minimal sample complexity impact (Han et al., 2020; Ruan et al., 2020; Ren et al., 2020; Bai et al., 2019; Wang et al., 2021). In this work, motivated by the above settings, we go further and look for a *single, non-reactive* policy for data collection.

Setting and goal We consider the linear stochastic contextual bandit setting where each context $s \in S$ is sampled from a distribution μ and a context-dependent action set $a \in A_s$ is made available to the learner. The bandit instance is defined by a feature extractor $\phi(s, a)$ and some unknown parameter θ^* . Upon choosing an action $a \in A_s$, the linear reward function $r(s, a) = \phi(s, a)^{\top} \theta^* + \eta$ is revealed to the learner corrupted by mean zero 1-subGaussian noise η . Our goal is to construct an exploration policy π_e to gather a dataset, such that after that dataset is gathered, we can extract a near optimal policy $\hat{\pi}$ from it.

Perhaps surprisingly, there has been relatively little work on this setting. Prior work on exploration to quickly identify a near-optimal policy focuses on best-arm identification using adaptive policies that react to the observed rewards (Soare et al., 2014; Tao et al., 2018; Jedra and Proutiere, 2020) or design of experiments that produces a non-reactive policy for data collection (Kiefer and Wolfowitz, 1960; Esfandiari et al., 2019; Lattimore and Szepesvari, 2020); both lines of work assume that a *single*, repeated context with unchanging action set is presented to the learner. In contrast we are interested in identifying near-optimal context-specific decision policies. The closest related work (Ruan et al., 2020) investigates our task as a subtask for online regret learning, but requires an amount of data that scales as $\Omega(d^{16})$, which is impractical in applications with even moderate d.

Without any apriori information about the problem, no algorithm can do much better than deploying a random policy, which can require an amount of data that scales exponentially in d, see appendix F.1. However, in many common applications, *prior data about the context distribution* $\mu(s)$ and the state–action feature representation ϕ is available. For example, an organization will often know information about its customers and specify the feature representation used for state–action spaces in advance of trying out such actions.¹ The initially available state contexts are referred to as *offline* (state) contexts data.

Our algorithm leverages historical context data to enable data efficient design of experiments for stochastic linear contextual bandits. It uses offline context data C to design a non-reactive policy π_e to collect new, *online* data where reward feedback is observed (see Figure 1b), and uses the resulting dataset D' to learn a near-optimal on average decision policy π_e while the online data is being collected.

Contributions We make the following contributions.

• Using past state contexts only, we design a single, non-reactive policy to acquire online data that can be used to compute a context-dependent decision policy that is near-optimal in expectation across the contexts with high probability, for future use.

¹In other words, given a set of previously observed states s_1, \ldots, s_M , and a known state–action representation ϕ , for any potential action a, we can compute the resulting representation $\phi(s, a)$.

- Our algorithm achieves the minimax lower bound $\Omega(\min\{d \log(|S \times A|, d^2)\}/\epsilon^2)$ on the number of online samples (ignoring log and constants), while keeping the number of offline state contexts required polynomially small $(O(d^2/\epsilon^2)$ or $O(d^3/\epsilon^2))$.
- Our experiments on a simulation and on a learning to rank Yahoo dataset show our strategic design of experiments approach can learn better decision policies with less exploration data compared to standard exploration strategies that fail to exploit structure encoded in the historical contexts.

2 Related Work

There is an extensive line of literature on linear bandits, with most papers focusing on online regret. Research on sample complexity results has focused primarily on adaptive algorithms for noncontextual bandits with a simple or vectored action space (Soare et al., 2014; Tao et al., 2018; Xu et al., 2018; Fiez et al., 2019; Jedra and Proutiere, 2020; Degenne et al., 2020). Their sample complexity bounds depend on the suboptimality gap of the action set, and are therefore, instancedependent. The design of experiments literature (Kiefer and Wolfowitz, 1960; Esfandiari et al., 2019; Lattimore and Szepesvari, 2020; Ruan et al., 2020) has also focused on non-contextual bandits, but in designing a non-adaptive policy such that the resulting dataset can be used to identify an optimal arm with high probability.

A few recent papers consider learning the optimal policy for contextual bandits in the pure exploration setting (Deshmukh et al., 2018; Ruan et al., 2020). Deshmukh et al. (2018) propose an algorithm that yields an online reactive policy for when the reward is generated by a RKHS function on the input space: in contrast we focus on non-adaptive policies for stochastic linear contextual bandits.

The most related paper to this work is by Ruan et al. (2020). The main focus of Ruan et al. (2020) is to minimize the number of policy switches in the online phase while keeping the expected regret optimal. Directly applying Theorem 6 of Ruan et al. (2020) yields a $\tilde{O}(d^2/\epsilon^2)$ online sample complexity and $\tilde{O}(d^{16})$ offline sample complexity. Note that the offline sample complexity is independent of ϵ . As a trade-off, Ruan et al. (2020) have a highly suboptimal dependence on d, which leads to burn-in phase too large to be practically useful; their algorithm also suffers from a high computational complexity. However, note their work is focused on a different objective than what we have here.

3 Setup

We consider the stochastic linear contextual bandit model with stochastic contexts. A bandit instance is characterized by a tuple $\langle S, A, \mu, r \rangle$ where S is the context space and μ is the context distribution. For a context $s \in S$, the action space is denoted by A_s . The feature map $\phi : (s, a) \mapsto \phi(s, a) \in \mathbb{R}^d$ is assumed to be known and defines the linear reward model $r(s, a) = \phi(s, a)^{\top} \theta^* + \eta$ for some $\theta^* \in \mathbb{R}^d$ parameter and some mean-zero 1-subgaussian random variable η .

We occasionally use the \widetilde{O} notation to suppress polylog factors of the input parameters $d, \lambda, \frac{1}{\delta}$. We write $f \leq g$ if f = O(g), and $f \leq g$ if $f = \widetilde{O}(g)$. For a positive semi-definite matrix $\Sigma \in \mathbb{R}^{d \times d}$ and a vector $x \in \mathbb{R}^d$, let $\|x\|_{\Sigma} = \sqrt{x^{\top} \Sigma x}$. For two symmetric matrices A, B, we say $A \preccurlyeq B$ if B - A is positive semi-definite.

Our analysis consists of an offline and online component. We often add ' to indicate the online quantities, e.g., we denote with s_1, s_2, \ldots the offline contexts and with s'_1, s'_2, \ldots the online contexts.

3.1 Objective and Error Decomposition

As depicted in Figure 1, our approach is to leverage offline state contexts $C = \{s_1, \ldots, s_M\}$ where $s_m \sim \mu$ to design a single stochastic policy π_e to acquire data from an online data stream $C' = \{s'_1, \ldots, s'_N\}$. This generates a dataset $\mathcal{D}' = \{(s'_n, a'_n, r'_n)\}_{n=1,\ldots,N}$ where $s'_n \sim \mu, a'_n \sim \pi_e(s'_n)$ and $r'_n = r(s'_n, a'_n)$. Using \mathcal{D}' , the least-square predictor $\hat{\theta}$ and the corresponding greedy policy $\hat{\pi}$

can be extracted

$$\widehat{\theta} = \left(\Sigma'_N\right)^{-1} \sum_{i=1}^N \phi(s'_n, a'_n) r'_n, \qquad \widehat{\pi}(s) = \underset{a \in \mathcal{A}_s}{\arg\max} \phi(s, a)^\top \widehat{\theta} \tag{1}$$

where $\Sigma'_N = \left(\sum_{n=1}^N \phi(s'_n, a'_n) \phi(s'_n, a'_n)^\top + \lambda_{reg} I\right)$ is the empirical cumulative covariance matrix with regularization level λ_{reg} . The quality of the dataset \mathcal{D}' (and of the whole two-step procedure) is measured by the suboptimality of the extracted policy $\hat{\pi}$ obtained after data collection:

$$\mathbb{E}_{s \sim \mu}[\max_{a} \phi(s, a)^{\top} \theta^{\star} - \phi(s, \widehat{\pi}(s))^{\top} \theta^{\star}].$$
⁽²⁾

Note that Eq. (2) measures the expectation over the contexts of the suboptimality between the resulting decision policy $\hat{\pi}$ and the optimal policy. This is a looser criteria than a maximum norm bound which evaluates the error over any possible context s: in general this latter error may not be easily reduced if certain directions in feature space are rarely available.

A related objective is to minimize the maximum prediction error on the linear bandit instance

$$\mathbb{E}_{s \sim \mu} \max_{a} |\phi(s, a)^{\top} (\theta^{\star} - \widehat{\theta})| \leq \mathbb{E}_{s \sim \mu} \max_{a} \|\phi(s, a)\|_{(\Sigma'_{N})^{-1}} \|\theta^{\star} - \widehat{\theta}\|_{\Sigma'_{N}}$$
(3)

$$\leq \sqrt{\beta} \mathbb{E}_{s \sim \mu} \max_{a} \|\phi(s, a)\|_{(\Sigma'_N)^{-1}}.$$
(4)

In Eq. (4), the least square error $\|\theta^* - \hat{\theta}\|_{\Sigma'_N} \leq \sqrt{\beta}$ comes from least square regression analyses (Lattimore and Szepesvári, 2020): with probability at least $1 - \delta$ we have

$$\|\widehat{\theta} - \theta^{\star}\|_{\Sigma_{N}^{\prime}} \leq \sqrt{\beta} = \min\left\{\underbrace{\sqrt{2\ln 2|\mathcal{S} \times \mathcal{A}| + \ln \frac{1}{\delta}}}_{\text{Small }\mathcal{S} \times \mathcal{A}}, \underbrace{2\sqrt{2d\ln 6 + \ln \frac{1}{\delta}}}_{\text{Large }\mathcal{S} \times \mathcal{A}}\right\} + \underbrace{\sqrt{\lambda_{reg}}}_{\text{Regularization Effect}} (5)$$

The above expression assumes that the state-action-rewards (s'_n, a'_n, r'_n) are drawn i.i.d. from a fixed distribution. This is satisfied in our setting as the data-collection policy π_e is non-reactive to the online data. The parameter β governs the sample complexity as a function of the size of the state-action space and also highlights the impact of the regularization bias.

Small predictive error (Eq. (4)) can be used to bound the suboptimal gap of the greedy policy (Eq. (2)). Therefore to obtain good performance, it is sufficient to bound $\mathbb{E}_{s\sim\mu} \max_a \|\phi(s,a)\|_{(\Sigma'_N)^{-1}}$. This can be achieved by designing an appropriate sampling policy π_e to yield a set of (s'_n, a'_n, r'_n) tuples whose empirical cumulative covariance matrix Σ'_N is as 'large' as possible.

4 Algorithms

Reward-free LINUCB First, assume it is acceptable to have an algorithm that updates its policy reactively. In order to reduce $\mathbb{E}_{s\sim\mu} \max_a \|\phi(s,a)\|_{(\Sigma'_n)^{-1}}$ we could use an algorithm that, every time a context $s \sim \mu$ is observed, chooses the action $\arg \max_{a \in \mathcal{A}_s} \|\phi(s,a)\|_{(\Sigma'_n)^{-1}}$ where the norm $\|\phi(s,a)\|_{(\Sigma'_n)^{-1}}$ that represents the uncertainty is highest (cf. section 3.1). This corresponds to running the LINUCB algorithm (Abbasi-Yadkori et al., 2011a) with the empirical reward function set to zero. One can show that after $\approx d^2/\epsilon^2$ iterations the uncertainty $\sqrt{\beta} \mathbb{E}_{s\sim\mu} \max_a \|\phi(s,a)\|_{(\Sigma'_n)^{-1}} \leq \epsilon$; if the algorithm stores the observed reward r(s,a) in every visited context s and chosen action a, the greedy policy that can be extracted from this dataset (of size $\approx d^2/\epsilon^2$) is ϵ -optimal (cf. Eqs. (2),(4)), as desired.

Unfortunately we cannot run this reward-free algorithm online, as its policy is *reactive* to the online stream of observed online contexts *s* and selected actions *a*, while we want a non-reactive policy.

Algorithm 1 PLANNER (Reward-free LINUCB)

1: Input: Contexts $C = \{s_1, \ldots, s_M\}$, reg. λ_{reg} 2: $\Sigma_1 = \lambda_{reg} I$ 3: m = 14: for m = 1, 2, ... M do if $det(\Sigma_m) > 2 det(\Sigma_m)$ or m = 1 then 5: $\underbrace{\frac{m}{\Sigma_m} \leftarrow m}_{\substack{\underline{\Sigma}_m} \leftarrow \Sigma_m}$ end if 6: 7: 8: Define $\pi_m : s \mapsto \arg \max_{a \in \mathcal{A}_s} \|\phi(s, a)\|_{\Sigma_m^{-1}}$ 9: $\Sigma_{m+1} = \Sigma_m + \alpha \phi_m \phi_m^\top; \ \phi_m = \phi(s_m, \pi_m(\bar{s}_m))$ and for 10: 11: end for 12: **return** policy mixture π_{mix} of $\{\pi_1, \ldots, \pi_M\}$

Algorithm 2 SAMPLER1: Input:
$$\pi_{mix} = {\pi_1, \ldots, \pi_M}$$
, reg. λ_{reg} 2: Set $\mathcal{D}' = \emptyset$ 3: for $n = 1, 2, \ldots N$ do4: Receive context $s'_n \sim \mu$ 5: Sample $m \in [M]$ uniformly at random6: Select action $a'_n = \pi_m(s'_n)$ 7: Receive feedback reward r'_n 8: Store feedback $\mathcal{D}' = \mathcal{D}' \cup {s'_n, a'_n, r'_n}$ 9: end for10: return dataset \mathcal{D}'

Our algorithm leverages this idea and consists of two subroutines: 1) the *planner* (Alg. 1) which operates on offline contexts and identifies a mixture policy π_{mix} (this is the exploratory policy π_e mentioned in the introduction) 2) the *sampler* (Alg. 2) which runs π_{mix} online to finally gather the dataset. This way, π_{mix} is non-reactive to the online data.

Planner The purpose of the planner is to use past contexts to compute the exploratory policy. The planner runs the reward-free version of LINUCB on the offline context dataset C as described earlier in this section. This way, the planner selects the action a in the current offline context s_m that maximizes the uncertainty encoded in $\|\phi(s_m, a)\|_{\Sigma_m^{-1}}$ where Σ_m is a scaled, regularized, cumulative covariance over the contexts parsed so far and the actions selected. Note this procedure is possible since the state–action function $\phi(s_m, a)$ is assumed to be known for any input (s_m, a) pair, and no actual rewards are observed. The doubling schedule yields a short descriptor for the planner's policies $\{\pi_1, \ldots, \pi_M\}$. The variable \underline{m} indicates the last doubling update before iteration m.

A key choice is the parameter $\alpha \in (0, 1]$ in the cumulative covariance matrix update. The rationale is that when $\alpha < 1$ each rank-one update $\phi_m \phi_m^\top$ to the cumulative covariance gets *discounted*. The smaller α is, the more offline samples the planner needs to get to a sufficiently positive definite covariance matrix Σ_M . This choice effectively averages the updates and increases the estimation accuracy of the planner's covariance with respect to its conditional expectation.

Sampler Upon termination, the planner identifies a sequence of policies π_1, \ldots, π_M . Now consider the average policy π_{mix} : every time an action is needed, π_{mix} samples one index $m \in [M]$ uniformly at random and plays π_m . This is the policy that the sampler (Alg. 2) implements for $N = \alpha M \leq M$ fresh online contexts.

Upon playing π_m in state s'_n , the corresponding reward is observed and the tuple $(\{s'_n, a'_n, r'_n\})$ is stored. Since π_{mix} is the average policy played by the planner, we expect that running π_{mix} on the online dataset produces a covariance matrix Σ'_N similar to the planner's Σ_M . This means the sampler acquires the same information that the planner would have acquired in presence of a reward signal. Since the planner is the reward-free LINUCB algorithm, we expect its policy to efficiently reduce our uncertainty over the reward parameters and learn a near optimal policy; our analysis will make this intuition precise. Note the sampler's policy is non-reactive to the online stream of data.

5 Main Result

Theorem 1. Consider running Alg. 1 for $M = \widetilde{\Omega}(\frac{d^2\beta}{\lambda_{reg}\epsilon^2})$ iterations and Alg. 2 for $N = \widetilde{\Omega}(\frac{d\beta}{\epsilon^2})$ iterations with regularization $\lambda_{reg} \in (\Omega(\ln(d/\delta)), d]$. Let $\widehat{\theta}, \widehat{\pi}$ be as in Eq. (1). For any $\epsilon \leq 1$, with probability at least $1 - \delta$ the expected maximum uncertainty

$$\mathbb{E}_{s \sim \mu} \max_{a \in \mathcal{A}_s} |\phi(s, a)^\top (\theta^\star - \widehat{\theta})| \le \epsilon$$
(6)

and the suboptimality of the greedy policy $\hat{\pi}$ satisfies

$$\mathbb{E}_{s \sim \mu} \max_{a \in \mathcal{A}_s} \left(\phi(s, a) - \phi(s, \widehat{\pi}(s)) \right)^\top \theta^* \le 2\epsilon.$$
(7)

Sample Complexity Bounds					
		Small $\mathcal{S} \times \mathcal{A}$	Large $\mathcal{S} \times \mathcal{A}$	Large $\mathcal{S} \times \mathcal{A}$	
Offline Data	M	d^3/ϵ^2	d^3/ϵ^2	d^2/ϵ^2	
Online Data	N	$(d\ln \mathcal{S}\times\mathcal{A})/\epsilon^2$	d^2/ϵ^2	d^2/ϵ^2	
Regularization	λ_{reg}		1	d	

Table 1: Sample complexity bounds (ignoring constants and log terms) to obtain an ϵ -optimal policy

In Table 1 we instantiate the bounds from Theorem 1 in different settings, ignoring constants and log terms. This highlights different tradeoffs between the regularization λ_{reg} and the number of offline contexts ($M = N/\alpha$) needed to achieve the online minimax sample complexity lower bound $\approx \min\{d, \ln |S \times A|\} \times d/\epsilon^2$ (Chu et al., 2011; Abbasi-Yadkori et al., 2011b).

In the large action regime $\ln |\mathcal{S} \times \mathcal{A}| \gtrsim d$, a regularization level $\lambda_{reg} \approx d$ gives the optimal online sample complexity $N \approx d^2/\epsilon^2$ while requiring a context dataset of the same size $(M \approx d^2/\epsilon^2)$, by choosing $\alpha = 1$).

More often, a lower level of regularization can be preferable to introduce less bias. For example $\lambda_{reg} = 1$ is a common choice in linear bandits (Abbasi-Yadkori et al., 2011b; Chu et al., 2011). When the cumulative covariance matrix is less regularized, we may need to compensate with additional offline data to ensure the covariance matrices are accurately estimated, which is achieved by setting $M = N/\alpha \approx dN$ (i.e., $\alpha \approx 1/d$). In this way, additional samples are collected by the planner to maintain its covariance estimation accuracy (and hence its planning accuracy) despite the lower regularization. Interestingly in our experiments the algorithm performed well numerically even when $\lambda_{reg} < 1$ and $\alpha = 1$.

More generally, the amount of regularization should be set following the classical bias-variance tradeoff; its choice is mostly a statistical learning question, and its optimal value is normally problem dependent. As a result, the problem dependent tradeoff between different values of λ_{reg} is not reflected in our minimax analyses but can be appreciated in our numerical experiments on the real world dataset.

6 Proof Sketch

We give a brief proof sketch where we ignore constants and log factors; the full analysis can be found in the appendix. First we introduce some notation. We define the scaled cumulative covariance Σ_M at step m for the planner and the cumulative covariance Σ'_n for the sampler at step n:

$$\Sigma_m = \alpha \sum_{j=1}^{m-1} \phi(s_j, a_j) \phi(s_j, a_j)^\top + \lambda_{reg} I, \qquad \Sigma'_n = \sum_{j=1}^{n-1} \phi(s'_j, a'_j) \phi(s'_j, a'_j)^\top + \lambda_{reg} I \qquad (8)$$

where the planner's j actions is $a_j = \pi_j(s_j)$ and likewise the sampler's j actions is $a'_j \sim \pi_{mix}(s'_j)$.

Uncertainty Stochastic Process We represent the value of the uncertainty though a stochastic process. Let us define the filtration for the planner $\mathcal{F}_m = \sigma(s_1, \ldots, s_{m-1})$ at stage m and for the sampler $\mathcal{F}'_n = \sigma(s_1, \ldots, s_M, s'_1, \ldots, s'_{n-1})$ at stage n to represent the amount of information available. Let us also define the observed uncertainty U_m for the planner and likewise U'_n for the sampler:

$$U'_{m} \stackrel{def}{=} \max_{a \in \mathcal{A}_{s_{m}}} \|\phi(s_{m}, a)\|_{(\Sigma_{m})^{-1}}, \qquad U'_{n} \stackrel{def}{=} \max_{a \in \mathcal{A}_{s_{n}}} \|\phi(s_{n}, a)\|_{(\Sigma'_{n})^{-1}}.$$
(9)

We ultimately want to bound $\mathbb{E}'_n U'_n = \mathbb{E}[U'_n | \mathcal{F}_n] = \mathbb{E}_{s \sim \mu} \max_a \|\phi(s, a)\|_{(\Sigma'_n)^{-1}}$ when n = N, i.e., the average uncertainty at the end, see Section 4. Likewise, let us define $\mathbb{E}_m U_m = \mathbb{E}[U_m | \mathcal{F}_m] = \mathbb{E}_{s \sim \mu} \max_a \|\phi(s, a)\|_{(\Sigma_m)^{-1}}$.

We show that $\mathbb{E}'_N U'_N$ is minimized in two steps: 1) we show that the planner's uncertainty $\mathbb{E}_M U_M$ can be bounded 2) since the sampler implements the planner's average policy, $\mathbb{E}'_N U'_N$ cannot be too far from $\mathbb{E}_M U_M$.

We highlight that $M \ge N$ in general, i.e., the stochastic processes proceed a different speed. In fact, the planner needs more data than the sampler $(M \ge N)$ as the planner's policy is reactive to the offline contexts; this forces us to use more data-intensive concentration inequalities for the planner.

6.1 Offline Uncertainty

The next lemma is formally presented in Lemma 4 and Lemma 6 in the appendix and examines the reduction in the planner's expected uncertainty $\mathbb{E}_M U_M$.

Lemma 1 (Offline Expected Uncertainty). With high probability we have

$$\mathbb{E}_M U_M \le \frac{1}{M} \sum_{m=1}^M \mathbb{E}_m U_m \lessapprox \frac{1}{M} \sum_{m=1}^M U_m \lessapprox \sqrt{\frac{d}{\alpha M}}.$$

Proof sketch. We start by modifing a result from the classical bandit literature (e.g., Abbasi-Yadkori et al. (2011a)) to bound the average realized uncertainty U_m while accounting for the extra α scaling factor contained in the covariance matrix Σ_M :

$$\frac{1}{M} \sum_{m=1}^{M} U_m = \frac{1}{M} \sum_{m=1}^{M} \|\phi(s_m, a_m)\|_{\Sigma_m^{-1}} \lesssim \sqrt{\frac{d}{\alpha M}}.$$

The parameter α on the right hand side above arises from its inclusion in the definition of cumulative covariance Eq. 8. This justifies the last inequality in the lemma's statement.

While we bounded $\frac{1}{M} \sum_{m=1}^{M} U_m$, we need to bound the average conditional expectations $\frac{1}{M} \sum_{m=1}^{M} \mathbb{E}_m U_m$. Bernstein's inequality would bound the actual deviation $\sum_{m=1}^{M} U_m$ by the conditional variances (or expectations $\sum_{m=1}^{M} \mathbb{E}_m U_m$ given our boundness assumptions); here we need the opposite, and so we 'reverse' the inequality in Theorem 3 (*Reverse Bernstein for Martingales*) to claim $\sum_{m=1}^{M} \mathbb{E}_m U_m \lessapprox \sum_{m=1}^{M} U_m$ with high probability to conclude.

6.2 Online Uncertainty

In the prior section we showed that the planner would be successful in reducing its final uncertainty $\mathbb{E}_M U_M$ if it was collecting reward information; moreover, its sequence of policies π_1, \ldots, π_M only depends on the observed contexts. Because of this, if the sampler runs the planner's average policy π_{mix} , we would expect a similar reduction in the uncertainty $\mathbb{E}'_N U'_N$ after $N = \alpha M$ iterations (the α factor simply arises because the planner's information are discounted by α). The argument is formalized in Lemma 3 (*Relations between Offline and Online Uncertainty*) in the appendix, which we preview here. We let K be the number of policy switches by the sampler which is bounded by $K \leq d$ in Lemma 15 (*Number of Switches*) in appendix.

Lemma 2 (Relations between Offline and Online Uncertainty). If $\lambda_{reg} = \Omega(\ln \frac{d}{\delta})$ and $M = \Omega\left(\frac{KN}{\lambda_{reg}}\ln \frac{dNK}{\lambda_{reg}\delta}\right)$, upon termination of Alg. 1 and 2 it holds with high probability that

$$\mathbb{E}'_N U'_N \lesssim \mathbb{E}_M U_M.$$

Proof. Let d_1, \ldots, d_M be the conditional distributions of the feature vectors sampled at timesteps $1, \ldots, M$ in Alg. 1 after the algorithm has terminated. Conditioned on \mathcal{F}_M , the d_i 's are non-random. Then the conditional expected covariance matrix given \mathcal{F}_M can be defined as

$$\overline{\Sigma} = \alpha \sum_{i=1}^{M} \mathbb{E}_{\phi \sim d_i} \phi \phi^\top + \lambda_{reg} I$$
(10)

Now, our argument relies on some matrix concentration inequalities which hold if

$$\lambda_{reg} = \Omega(\ln \frac{d}{\delta}), \qquad \frac{1}{\alpha} = \Omega\left(\frac{K}{\lambda_{reg}}\ln \frac{dNK}{\lambda_{reg}\delta}\right).$$
 (11)

Precisely, from Lemma 13 (*Matrix Upper Bound Offline Phase*) and Lemma 14 (*Matrix Upper Bound Online Phase*) with high probability we have that

$$\forall x, \|x\|_2 \le 1: \qquad \|x\|_{(\Sigma'_N)^{-1}} \lesssim \|x\|_{\overline{\Sigma}^{-1}} \qquad \text{and} \qquad \|x\|_{\overline{\Sigma}^{-1}} \lesssim \|x\|_{\Sigma_M^{-1}}. \tag{12}$$

In words, we can relate the planner's (random) scaled covariance Σ_M to its conditional expectation $\overline{\Sigma}$, with the guarantee that it won't be very different from the sampler's covariance Σ'_N (which

implements the planner's policy). These concentration inequalities are key to the proof and are proved in the appendix.

Define the policy maximizing the online uncertainty $\pi'_n(s) = \arg \max_{a \in \mathcal{A}_s} \|\phi(s, a)\|_{(\Sigma'_n)^{-1}}$. Under the event in Eq. (12) we can write

$$\mathbb{E}'_{N} U'_{N} \stackrel{aej}{=} \mathbb{E}_{s \sim \mu} \max_{a \in \mathcal{A}_{s}} \|\phi(s, a)\|_{(\Sigma'_{N})^{-1}} = \mathbb{E}_{s \sim \mu} \|\phi(s, \pi'_{N}(s))\|_{(\Sigma'_{N})^{-1}} \lesssim \mathbb{E}_{s \sim \mu} \|\phi(s, \pi'_{N}(s))\|_{\overline{\Sigma}^{-1}} \\ \lesssim \mathbb{E}_{s \sim \mu} \|\phi(s, \pi'_{N}(s))\|_{\Sigma_{M}^{-1}} \leq \mathbb{E}_{s \sim \mu} \max_{a} \|\phi(s, a)\|_{\Sigma_{M}^{-1}} = \mathbb{E}_{M} U_{M}.$$

We can now tune the parameters α , λ_{req} . Starting from Eq. (4), we can write

$$\mathbb{E}_{s\sim\mu} \max_{a} \phi(s,a)^{\top} (\theta^{\star} - \widehat{\theta}) \leq \sqrt{\beta} \, \mathbb{E}'_{N} \, U'_{N} \lesssim \sqrt{\beta} \, \mathbb{E}_{M} \, U_{M} \lesssim \sqrt{\frac{\beta d}{\alpha M}} = \sqrt{\frac{\beta d}{N}}.$$
(13)

Thus, the rate-optimal online sample complexity $N \approx \frac{\beta d}{\epsilon^2}$ always suffices. However, we need a different number of offline contexts depending on the regularization that we want to adopt. Since $K \leq d$, the reader can verify that if $\lambda_{reg} \approx d$ then the preconditions in Eq. (11) are verified with $M \approx N$, so $\alpha \approx 1$. If a lower value for the regularization $\lambda \approx 1$ is desired, $M \approx dN$ would be required (thus $\alpha \approx \frac{1}{d}$).

The reason why we might need $M \ge N$ (i.e., $\alpha \le 1$) is that the planner's policy is adaptive to the observed offline contexts. This means that the planner's cumulative covariance Σ_M is not a sum of i.i.d. rank-one random matrices; in this case, we need either a more data-hungry concentration inequality or heavier regularization, leading to the the precondition on α in Eq. (11).

7 Experiments

In this section, we study the empirical properties of the planner and sampler in both a synthetic dataset and a real-world dataset from the Yahoo! Learning to Rank challenge (Chapelle and Chang, 2011). The objective of these experiments is to compare the performance of the planner-sampler pair with alternatives and analyze its sensitivity to regularization.

7.1 Synthetic dataset

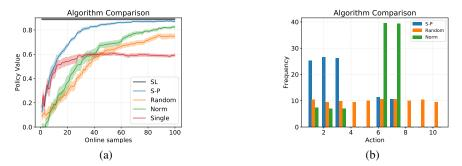


Figure 2: Synthetic Setting. In the left figure, the policy value performance of the sampler-planner (S-P) is compared with a random algorithm (Random), a largest norm algorithm (Norm), and an algorithm that always chooses the same single action (Single). Supervised learning (SL) represents an approximate upper bound; however, we don't expect the algorithms to be able to reach the SL performance as they all receive bandit feedback compared to the full feedback available to SL (10,000 samples). In the right figure, the empirical distributions over the actions chosen by the algorithms are compared, with the exception of Single, which always chooses action 1.

We first conduct a synthetic validation experiment in order to verify that the algorithms behave consistently with the intuition and theory developed in the previous sections. Towards this end, we constructed a simple linear contextual bandit problem with d = 20 and $\mathcal{A} = \{1, \ldots, 10\}$. Each

context $s \in S$ is associated with features vectors $\{\phi(x, a)\}_{a \in A}$. Each context belongs to one of three discrete categories with equal probability. In category *i*, the action a = i has features distributed as $\phi(X, a) \sim \mathcal{N}(0, \Sigma_1)$ where $\Sigma_1 = \text{diag}(1, 10^{-9}, \dots, 10^{-9})$. There are also two other actions with variance 1 at unique coordinates on the diagonal for each context. All contexts also share two actions a = 5, 6 such that $\phi(X, 5), \phi(X, 6) \sim \mathcal{N}(0, \text{diag}(10^{-9}, \dots, 10^{-9}, 5))$ independently. All remaining actions lead to identically zero features. The first d - 1 coordinates of θ were chosen randomly from $\{-1, 1\}^{d-1}$. The last coordinate is always zero.

We considered four algorithms: (1) a random algorithm that always chooses actions uniformly from \mathcal{A} , (2) a largest norm algorithm that always chooses the feature with the largest norm, (3) an algorithm that always chooses action 1 and (4) the sampler-planner algorithms proposed in this work. The planner is first run on an independent dataset of the same size as the one to be used for training in order to experience contexts from the same distribution that generates the online contexts. All algorithms are then run in the online phase with reward feedback. The algorithms are then evaluated based on their resulting policy values during the online phase on a held-out test set. All algorithms used $\lambda = 1$ and the planner used $\alpha = 1$ as these worked well empirically, though we further explore the impact of λ in the next section.

The synthetic dataset is designed in such a way that most actions are uninformative and that it is often most prudent to get information about the first and last coordinates since there is the most variance in those directions. Thus a random algorithm should perform poorly, spending time on irrelevant actions. The largest norm algorithm also fails: while much is learned about the last coordinate of θ , little is learned about the others which are necessary for making good decisions. Finally, the single action algorithm fails to account for the switching modes of the contexts. Figure 2 shows the policy values plotted over the number of samples taken and also the action distributions of the algorithms. Each line represents the mean of 20 trials and the error bars represent the standard error.

7.2 Learning to rank dataset

We evaluate the planner-sampler performance on real-world data from the Yahoo! Learning to Rank challenge (Chapelle and Chang, 2011), which has been used previously (Foster et al., 2018).

The ranking dataset is structured as follows. Each datapoint (row) is a 700-dimensional feature vector associated with a ranking relevance score that takes on values in $\{0, 1, 2, 3, 4\}$. Each datapoint is also associated with a single context, termed a query. Multiple datapoints matched with the same query correspond to actions (documents) that the learner can choose when presented with that query. The dataset is already divided into training, validation, and testing data.

The objective is to choose actions, among those presented for a given query, that maximize the relevance scores. Unlike the previous synthetic dataset, the reward function here is misspecified, i.e., it does not exactly follow a linear model. To reduce the computational burden, we randomly subsampled coordinates of the original 700-dimensional features down to 300-dimensional features. We then normalized them to ensure the norms are at most 1. Similar to prior work, we also limit the number actions (documents) available at any given context to K = 20.

As before, we compare the planner-sampler pair to a random algorithm and a supervised learning oracle that observes all the context-action features and relevance scores, which is 200,000 training samples in total. To simulate streaming the data online to the algorithms, we sequentially iterate through the contexts and present the associated features to the learner as actions. During the offline phase, we run the planner on the validation set where none of the relevance scores are observed in order to generate the sampling policies. During the online phase, we run both the sampler and the random algorithm on the training data such that they observe the same contexts but may take different actions. The maximum number of distinct contexts we can iterate over is about 3000. The resulting policies are evalu-

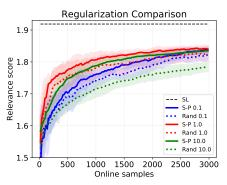


Figure 3: The sampler-planner (S-P) pair is compared with a random sampler (Rand) with varying levels of regularization λ . The supervised learning oracle (SL), which observes state-action pairs in the training set, is shown as baseline.

ated on the full test set after every 20 training ob-

servations. This experiment was repeated with varying values of the regularization parameter $\lambda \in \{0.1, 1, 10\}$. The planner uses $\alpha = 1$; we did not find significant improvements with $\alpha < 1$. Additional values for λ are reported in the supplementary material.

Figure 3 depicts the results. Each point on the graph represents the mean of 10 independent trials and the error bands represent the standard deviation. The randomness is due only to internal randomness in the algorithms and the randomized order in which the contexts are revealed. The sampler-planner consistently outperforms the random algorithm in most regimes, including $\lambda = 1$ where the pinnacle performance of both algorithms is achieved. The gap between the algorithms is widened for larger choices of λ . We notice that for $\lambda = 0.1$ the curves appear to catch up as more data is gathered; it is possible that they would outperform larger value of regularization if more samples were available. The optimal choice for λ depends on the bias-variance tradeoff for such problem. Note that despite misspecification, our sampler-planner approach consistently matches or significantly exceeds the performance of the baseline approach, particularly when the number of samples is small.

8 Conclusion

Assuming access to a set of offline contexts, this work proposes an algorithm to find a single stochastic policy to acquire data strategically. The procedure is sound as validated by a theoretical analysis and by experiments even when the reward model is not linear.

Our work opens several interesting directions: (1) can we devise a procedure that works across all values of regularization without severely impacting the amount of offline data we need? (2) how does the performance of the algorithm degrade if the online context distribution differs from the offline one? (3) can we incorporate prior reward data to reduce the sample complexity, and how is the benefit of such data impacted by the size of the state-action space, and the decision policy used to gather the prior reward data, which might be an adversarial procedure?

Our work presents little direct negative potential societal impacts though whether contextualized decision policies are beneficial or harmful depends on the setting and the optimization (reward function) chosen by a system designer.

References

- Abbasi-Yadkori, Y., Pal, D., and Szepesvari, C. (2011a). Improved algorithms for linear stochastic bandits. In *Advances in Neural Information Processing Systems (NIPS)*.
- Abbasi-Yadkori, Y., Pál, D., and Szepesvári, C. (2011b). Improved algorithms for linear stochastic bandits. In NIPS, volume 11, pages 2312–2320.
- Bai, Y., Xie, T., Jiang, N., and Wang, Y. X. (2019). Provably efficient q-learning with low switching cost. Advances in Neural Information Processing Systems, 32.
- Beygelzimer, A., Langford, J., Li, L., Reyzin, L., and Schapire, R. (2011). Contextual bandit algorithms with supervised learning guarantees. In *Proceedings of the Fourteenth International Conference on Artificial Intelligence and Statistics*, pages 19–26. JMLR Workshop and Conference Proceedings.
- Chapelle, O. and Chang, Y. (2011). Yahoo! learning to rank challenge overview. In *Proceedings of the learning to rank challenge*, pages 1–24. PMLR.
- Chu, W., Li, L., Reyzin, L., and Schapire, R. (2011). Contextual bandits with linear payoff functions. In Proceedings of the Fourteenth International Conference on Artificial Intelligence and Statistics, pages 208– 214. JMLR Workshop and Conference Proceedings.
- Cortes, K. E., Fricke, H. D., Loeb, S., Song, D. S., and York, B. N. (2019). When behavioral barriers are too high or low–how timing matters for parenting interventions. Technical report, National Bureau of Economic Research.
- Degenne, R., Ménard, P., Shang, X., and Valko, M. (2020). Gamification of pure exploration for linear bandits. In *International Conference on Machine Learning*, pages 2432–2442. PMLR.
- Deshmukh, A. A., Sharma, S., Cutler, J. W., Moldwin, M., and Scott, C. (2018). Simple regret minimization for contextual bandits. arXiv preprint arXiv:1810.07371.

- Doss, C., Fahle, E. M., Loeb, S., and York, B. N. (2019). More than just a nudge supporting kindergarten parents with differentiated and personalized text messages. *Journal of Human Resources*, 54(3):567–603.
- Esfandiari, H., Karbasi, A., Mehrabian, A., and Mirrokni, V. (2019). Regret bounds for batched bandits. *arXiv* preprint arXiv:1910.04959.
- Fiez, T., Jain, L., Jamieson, K., and Ratliff, L. (2019). Sequential experimental design for transductive linear bandits. arXiv preprint arXiv:1906.08399.
- Foster, D., Agarwal, A., Dudik, M., Luo, H., and Schapire, R. (2018). Practical contextual bandits with regression oracles. In *International Conference on Machine Learning*, pages 1539–1548. PMLR.
- Han, Y., Zhou, Z., Zhou, Z., Blanchet, J., Glynn, P. W., and Ye, Y. (2020). Sequential batch learning in finite-action linear contextual bandits. *arXiv preprint arXiv:2004.06321*.
- Jedra, Y. and Proutiere, A. (2020). Optimal best-arm identification in linear bandits. *Advances in Neural Information Processing Systems*, 33.
- Kiefer, J. and Wolfowitz, J. (1960). The equivalence of two extremum problems. Canadian Journal of Mathematics, 12:363–366.
- Lattimore, T. and Szepesvári, C. (2020). Bandit Algorithms. Cambridge University Press.
- Lattimore, T. and Szepesvari, C. (2020). Learning with good feature representations in bandits and in rl with a generative model. In *International Conference on Machine Learning (ICML)*.
- Ren, Z., Zhou, Z., and Kalagnanam, J. R. (2020). Batched learning in generalized linear contextual bandits with general decision sets. *IEEE Control Systems Letters*.
- Ruan, Y., Yang, J., and Zhou, Y. (2020). Linear bandits with limited adaptivity and learning distributional optimal design. arXiv preprint arXiv:2007.01980.
- Soare, M., Lazaric, A., and Munos, R. (2014). Best-arm identification in linear bandits. In Advances in Neural Information Processing Systems (NIPS), pages 828–836.
- Tao, C., Blanco, S., and Zhou, Y. (2018). Best arm identification in linear bandits with linear dimension dependency. In *International Conference on Machine Learning*, pages 4877–4886. PMLR.
- Tropp, J. A. (2012). User-friendly tail bounds for sums of random matrices. Foundations of computational mathematics, 12(4):389–434.
- Wang, T., Zhou, D., and Gu, Q. (2021). Provably efficient reinforcement learning with linear function approximation under adaptivity constraints. arXiv preprint arXiv:2101.02195.
- Xu, L., Honda, J., and Sugiyama, M. (2018). A fully adaptive algorithm for pure exploration in linear bandits. In *International Conference on Artificial Intelligence and Statistics*, pages 843–851. PMLR.
- Zanette, A., Cheng, C.-A., and Agarwal, A. (2021). Cautiously optimistic policy optimization and exploration with linear function approximation. *arXiv preprint arXiv:2103.12923*.

Contents

1	Introduction	1				
2	Related Work					
3	Setup	3				
	3.1 Objective and Error Decomposition	3				
4	Algorithms	4				
5	Main Result	5				
6	Proof Sketch	6				
	6.1 Offline Uncertainty	7				
	6.2 Online Uncertainty	7				
	6.3 Conclusion and Tradeoffs	8				
7	Experiments	8				
	7.1 Synthetic dataset	8				
	7.2 Learning to rank dataset	9				
8	Conclusion	10				
A	Proof of Theorem 1	13				
B	Linear Regression	15				
С	Bounding the Uncertainty	16				
D	Matrix Concentration Inequalities	19				
	D.1 Known Matrix Concentration Inequalities	19				
	D.2 Matrix Concentration Inequalities in All Directions	20				
	D.3 Relation Between Offline and Online Covariance Matrices	23				
E	Scalar Concentration Inequalities for Martingales	24				
	E.1 Bernstein Inequality for Martingales	24				
	E.2 Reverse Bernstein Inequality for Martingales	25				
F	Additional Remarks	26				
	F.1 Hard Instance that Requires Exploration	26				
	F.2 Remarks Regarding Ruan et al. (2020)	27				
G	Helper Lemmas	28				
Н	Additional Experiments and Information					

A Proof of Theorem 1

Proof. We start by invoking Proposition 2 (*Linear Regression with Union Bound*). Define a shorthand for the RHS of proposition 2

$$\sqrt{\beta} \stackrel{def}{=} \min\{\alpha_1, \alpha_2\} + \sqrt{\lambda_{reg}} \|\theta^\star\|_2 \tag{14}$$

With a rescaling on δ we write

$$\mathbf{P}\left(\underbrace{\forall (s,a): \quad |\phi(s,a)^{\top}(\theta^{\star} - \widehat{\theta})| \lesssim \|\phi(s,a)\|_{(\Sigma'_{N})^{-1}}\ln(N)\sqrt{\beta}}_{\mathcal{E}_{1}}\right) \ge 1 - \frac{\delta}{4}.$$
 (15)

Notice that under the event \mathcal{E}_1 above

$$\mathbb{E}_{s \sim \mu} \max_{a \in \mathcal{A}_s} |\phi(s, a)^\top (\theta^\star - \widehat{\theta})| \le \ln(N) \sqrt{\beta} \mathbb{E}_{s \sim \mu} \max_{a \in \mathcal{A}_s} \|\phi(s, a)\|_{(\Sigma'_N)^{-1}} = \ln(N) \sqrt{\beta} u'_N$$

Recall that K is the number of policy switches by the sampler and Lemma 15 gives $K = \widetilde{O}(d)$. We set

$$\lambda_{reg} = \Omega(\ln(d/\delta)),\tag{16}$$

$$M = \Omega\left(\frac{KN}{\lambda_{reg}}\ln\frac{d^2N}{\lambda_{reg}\delta}\right),\tag{17}$$

then Lemma 3 (*Relations between Offline and Online Uncertainty*) relates the expected online uncertainty u'_N with the expected offline uncertainty u_M

$$\mathbf{P}\left(\underbrace{u'_N \lesssim u_M}_{\mathcal{E}_2}\right) \ge 1 - \frac{\delta}{2} \tag{18}$$

Finally, the expected offline uncertainty is bounded by in Lemma 4 (*Offline Expected Uncertainty*) chained with Lemma 6 (*Sum of Observed Uncertainties*)

$$\mathbf{P}\left(\underbrace{u_M \lesssim \frac{1}{M} \ln \frac{1}{\delta} + \sqrt{\frac{1}{\alpha M} d \ln \left(\frac{d\lambda_{reg} + M}{d}\right)}}_{\mathcal{E}_3}\right) \ge 1 - \frac{\delta}{4}.$$
(19)

A union bound over the events $\mathcal{E}_1, \mathcal{E}_2, \mathcal{E}_3$ and chaining the statements now produces with probability at least $1 - \delta$

$$\mathbb{E}_{s \sim \mu} \max_{a \in \mathcal{A}_s} |\phi(s, a)^{\top} (\theta^{\star} - \widehat{\theta})| \lesssim \frac{\ln(N)\sqrt{\beta}}{M} \ln \frac{1}{\delta} + \ln(N) \sqrt{\frac{\beta}{\alpha M} d \ln \left(\frac{d\lambda_{reg} + M}{d}\right)}$$
(20)

$$\lesssim \frac{\ln(N)\sqrt{\beta}}{M} \ln \frac{1}{\delta} + \ln(N)\sqrt{\frac{\beta}{N}d\ln\left(\frac{d\lambda_{reg} + M}{d}\right)}$$
(21)

after recalling $\alpha = N/M$. As a result, we set

$$N = \Omega\left(\frac{d\beta}{\epsilon^2}\ln^3\left(\lambda_{reg} + \frac{d^2\beta}{\lambda_{reg}\epsilon\delta}\right)\right)$$

and

$$M = \Omega\left(\frac{Kd\beta}{\lambda_{reg}\epsilon^2}\ln^4\left(\lambda_{reg} + \frac{d^2\beta}{\lambda_{reg}\epsilon\delta}\right)\right).$$

As a result, we satisfy the preconditions in Eq. (17) because

$$\begin{split} & \frac{KN}{\lambda_{reg}} \ln \frac{d^2N}{\lambda_{reg}\delta} \\ &= \frac{K\frac{d\beta}{\epsilon^2} \ln^3 \left(\lambda_{reg} + \frac{d^2\beta}{\lambda_{reg}\epsilon\delta}\right)}{\lambda_{reg}} \ln \left(\frac{d^2}{\lambda_{reg}\delta}\frac{d\beta}{\epsilon^2} \ln^3 \left(\lambda_{reg} + \frac{d^2\beta}{\lambda_{reg}\epsilon\delta}\right)\right) \\ &\lesssim \frac{Kd\beta}{\lambda_{reg}\epsilon^2} \ln^3 \left(\lambda_{reg} + \frac{d^2\beta}{\lambda_{reg}\epsilon\delta}\right) 3 \ln \left(\frac{d}{\lambda_{reg}\delta}\frac{d\beta}{\epsilon} \ln \left(\lambda_{reg} + \frac{d^2\beta}{\lambda_{reg}\epsilon\delta}\right)\right) \quad \text{(Note that } \frac{d\beta}{\lambda_{reg}\delta} \ge 1\text{)} \\ &\lesssim \frac{Kd\beta}{\lambda_{reg}\epsilon^2} \ln^4 \left(\lambda_{reg} + \frac{d^2\beta}{\lambda_{reg}\epsilon\delta}\right). \end{split}$$

Note that $\epsilon \leq K d\sqrt{\beta}/\lambda_{reg}$. Then

$$\frac{\ln(N)\sqrt{\beta}}{M}\ln\frac{1}{\delta} \lesssim \frac{\epsilon \ln(N)}{\ln^4 \left(\lambda_{reg} + \frac{d^2\beta}{\lambda_{reg}\epsilon\delta}\right)}\ln\frac{1}{\delta}$$
(22)

By the facts $\ln(x\ln(y)) \leq \ln(xy) \leq 2\ln(\max(x,y))$ and $\ln(x^k) = k\ln(x),$ we have

$$\ln(N) = \ln\left(\frac{d\beta}{\epsilon^2}\ln^3\left(\lambda_{reg} + \frac{d^2\beta}{\lambda_{reg}\epsilon\delta}\right)\right) \le 3\ln\left(\frac{d\beta}{\epsilon}\ln\left(\lambda_{reg} + \frac{d^2\beta}{\lambda_{reg}\epsilon\delta}\right)\right)$$
(23)

$$\leq 6\ln\left(\max\left(\frac{d\beta}{\epsilon}, \lambda_{reg} + \frac{d^2\beta}{\lambda_{reg}\epsilon\delta}\right)\right) \leq 6\ln\left(\lambda_{reg} + \frac{d^2\beta}{\lambda_{reg}\epsilon\delta}\right).,\tag{24}$$

since λ is at most d so $\frac{d}{\lambda\delta}\geq 1.$ Continuing Eq. (22), we get

$$\frac{\ln(N)\sqrt{\beta}}{M}\ln\frac{1}{\delta} \lesssim \frac{\epsilon \ln(N)}{\ln^4 \left(\lambda_{reg} + \frac{d^2\beta}{\lambda_{reg}\epsilon\delta}\right)}\ln\frac{1}{\delta} \lesssim \epsilon.$$
(25)

Note also that under this choice for N the right most term of Eq. (21) can be upper bounded by

$$\ln(N)\sqrt{\frac{\beta}{N}d\ln\left(\frac{d\lambda_{reg}+M}{d}\right)} \lesssim \epsilon \ln(N)\sqrt{\ln^{-3}\left(\lambda_{reg}+\frac{d^2\beta}{\lambda_{reg}\epsilon\delta}\right)\ln\left(\frac{d\lambda_{reg}+M}{d}\right)}.$$
 (26)

Recall that $K=\widetilde{O}(d)\leq O(d^2).$ The logarithmic term can be upper bounded by

$$\ln\left(\frac{d\lambda_{reg}+M}{d}\right) = \ln\left(\lambda_{reg} + \frac{K\beta}{\lambda_{reg}\epsilon^2}\ln^4\left(\lambda_{reg} + \frac{d^2\beta}{\lambda_{reg}\epsilon\delta}\right)\right)$$
(27)

$$\lesssim \ln\left(\lambda_{reg} + \frac{d^2\beta}{\lambda_{reg}\epsilon^2}\ln^4\left(\lambda_{reg} + \frac{d^2\beta}{\lambda_{reg}\epsilon\delta}\right)\right)$$
(28)

$$\leq 4\ln\left(\lambda_{reg} + \frac{d^2\beta}{\lambda_{reg}\epsilon}\ln\left(\lambda_{reg} + \frac{d^2\beta}{\lambda_{reg}\epsilon\delta}\right)\right)$$
(29)

$$\leq 8\ln\left(\lambda_{reg} + \frac{d^2\beta}{\lambda_{reg}\epsilon\delta}\right).$$
(30)

Now we continue with Eq. (26)

$$\epsilon \ln(N) \sqrt{\ln^{-3} \left(\lambda_{reg} + \frac{d^2 \beta}{\lambda_{reg} \epsilon \delta}\right)} \ln\left(\frac{d\lambda_{reg} + M}{d}\right)$$

$$\lesssim \epsilon \ln(N) \sqrt{\ln^{-2} \left(\lambda_{reg} + \frac{d^2 \beta}{\lambda_{reg} \epsilon \delta}\right)}$$

$$\lesssim \epsilon \ln\left(\lambda_{reg} + \frac{d^2 \beta}{\lambda_{reg} \epsilon \delta}\right) \sqrt{\ln^{-2} \left(\lambda_{reg} + \frac{d^2 \beta}{\lambda_{reg} \epsilon \delta}\right)} \lesssim \epsilon.$$
(By Eq. (24))

Rescaling ϵ by a constant, we ensure

$$\mathbf{P}\left(\mathbb{E}_{s\sim\mu}\max_{a\in\mathcal{A}_s}|\phi(s,a)^{\top}(\theta^{\star}-\widehat{\theta})|\leq\epsilon\right)\geq 1-\delta.$$
(31)

Now we prove Eq. (7). Let $\pi^*(s) \stackrel{def}{=} \arg \max_{a \in \mathcal{A}_s} \phi(s, a)^\top \theta^*$. Define $\Delta(s) \stackrel{def}{=} \max_{a \in \mathcal{A}_s} |\phi(s, a)^\top (\theta^* - \widehat{\theta})|$ for shorthand. It follows immediately that

$$\phi(s,\widehat{\pi}(a))^{\top}\theta^{\star} \ge \phi(s,\widehat{\pi}(a))^{\top}\widehat{\theta} - \Delta(s), \tag{32}$$

$$\phi(s, \pi^{\star}(a))^{\top} \theta^{\star} \le \phi(s, \pi^{\star}(a))^{\top} \widehat{\theta} + \Delta(s).$$
(33)

By the definition of $\hat{\pi}$, we have

$$\phi(s,\widehat{\pi}(a))^{\top}\widehat{\theta} \ge \phi(s,\pi^{\star}(a))^{\top}\widehat{\theta}.$$
(34)

Combining Eqs. (32), (33), and (34) we get

$$\phi(s,\widehat{\pi}(a))^{\top}\theta^{\star} \ge \phi(s,\pi^{\star}(a))^{\top}\theta^{\star} - 2\Delta(s).$$
(35)

Consequently,

$$\mathbb{E}_{s \sim \mu} \left[\left(\phi(s, \pi^{\star}(a)) - \phi(s, \pi(a)) \right)^{\top} \theta^{\star} \right] \leq 2 \mathbb{E}_{s \sim \mu} \left[\Delta(s) \right].$$
(36)

As a result, under the same event indicated by Eq. (31), we get

$$\mathbb{E}_{s \sim \mu} \left[\left(\phi(s, \pi^{\star}(s)) - \phi(s, \widehat{\pi}(s)) \right)^{\top} \theta^{\star} \right] \le 2\epsilon,$$
(37)

which is exactly Eq. (7).

B Linear Regression

Proposition 1 (Linear Regression Non-Adaptive Setting). Consider drawing n i.i.d. copies of ϕ_i from some fixed distribution, and define

$$\widehat{\theta} = \left(\sum_{i=1}^{n} \phi_i \phi_i^\top + \lambda_{reg} I\right)^{-1} \sum_{i=1}^{n} \phi_i y_i$$
$$y_i = \phi_i^\top \theta^\star + \eta_i \tag{38}$$

where

for some fixed θ^* and η_i is mean zero 1-subgaussian conditioned on ϕ_i . Then for any fixed vector x

$$\mathbf{P}\left(x^{\top}(\theta^{\star}-\widehat{\theta}) \leq \|x\|_{\Sigma^{-1}}\left(\sqrt{2\ln\frac{2}{\delta}} + \sqrt{\lambda_{reg}}\|\theta^{\star}\|_{2}\right)\right) \geq 1 - \delta.$$

Proof.

$$x^{\top}(\theta^{\star} - \widehat{\theta}) = x^{\top}\theta^{\star} - x^{\top} \left(\sum_{i=1}^{n} \phi_{i}\phi_{i}^{\top} + \lambda_{reg}I\right)^{-1} \left(\sum_{i=1}^{n} \phi_{i}\left(\phi_{i}^{\top}\theta^{\star} + \eta_{n}\right) + \lambda_{reg}\theta^{\star} - \lambda_{reg}\theta^{\star}\right)$$
(39)

$$= -x^{\top} \Sigma^{-1} \sum_{i=1}^{n} \phi_i \eta_i + \lambda_{reg} x^{\top} \Sigma^{-1} \theta^{\star}.$$
(40)

Using Cauchy-Schwartz we have

$$\lambda_{reg} x^{\top} \Sigma^{-1} \theta^* \le \lambda_{reg} \|x\|_{\Sigma^{-1}} \|\theta^*\|_{\Sigma^{-1}}.$$
(41)

We have that $\lambda_{reg} \|\theta^*\|_{\Sigma^{-1}} \leq \sqrt{\lambda_{reg}} \|\theta^*\|_2$. Since the feature vectors ϕ_i 's are sampled from a fixed distribution, conditioned on the sampled state-actions ϕ_i , both the covariance matrix Σ is fixed and the noise η_i is independent and 1 sub-Gaussian. Define $v_i = x^T \Sigma^{-1} \phi_i \eta_i$. Then conditioned on the sampled state-actions ϕ_i , the vs are independent random $(x^T \Sigma^{-1} \phi_i)^2$ sub-Gaussian random variables and we can apply Hoeffding's inequality, conditioned on the observed state-action features ϕ_i :

$$\mathbf{P}\left(\left|\sum_{i=1}^{n} x^{\top} \Sigma^{-1} \phi_{i} \eta_{i}\right| \leq \sqrt{2 \sum_{i=1}^{n} (x^{\top} \Sigma^{-1} \phi_{i})^{2} \ln \frac{2}{\delta}} = \|x\|_{\Sigma^{-1}} \sqrt{2 \ln \frac{2}{\delta}}\right) \geq 1 - \delta.$$
(42)

Combining with the regularization part, we conclude.

Proposition 2 (Linear Regression with Union Bound). *In the same setting as proposition 1 we have that*

$$\mathbf{P}\left(\forall (s,a): \phi(s,a)^{\top} (\theta^{\star} - \widehat{\theta}) \le \|\phi(s,a)\|_{\Sigma^{-1}} \left(\min\{\alpha_1, \alpha_2\} + \sqrt{\lambda_{reg}} \|\theta^{\star}\|_2\right)\right) \ge 1 - \delta.$$

where

$$\alpha_1 \stackrel{def}{=} \sqrt{2\ln 2|\mathcal{S} \times \mathcal{A}| + \ln \frac{1}{\delta}}$$
(43)

$$\alpha_2 \stackrel{def}{=} 2\sqrt{2d\ln 6 + \ln\frac{1}{\delta}} \tag{44}$$

Proof. The proof essentially follows from taking the sharper of two results obtained as follows:

- 1. Invoke proposition 1 with a union bound over the state-action space (this gives the bound with the α_1 term)
- 2. This follows from a discretization argument; see e.g., (Lattimore and Szepesvári, 2020), in particular, their equation 20.3.

C Bounding the Uncertainty

We use the notation $u_m = \mathbb{E}_m U_m$ and $u'_n = \mathbb{E}'_n U'_n$ for short.

Lemma 3 (Relations between Offline and Online Uncertainty). If $\lambda_{reg} = \Omega(\ln \frac{d}{\delta})$ and $M = \Omega\left(\frac{KN}{\lambda_{reg}} \ln \frac{dNK}{\lambda_{reg}\delta}\right)$, upon termination of algorithms 1 and 2 it holds that

$$\mathbf{P}\left(u_N' \lesssim u_M\right) \ge 1 - \frac{\delta}{2}$$

where the probability is over the offline context dataset $C = \{s_1, \ldots, s_M\}$ and the online context dataset $C' = \{s'_1, \ldots, s'_N\}$.

Proof. Let d_1, \ldots, d_M be the conditional distributions of the feature vectors sampled at timesteps $1, \ldots, n$ in algorithm 1 after the algorithm has terminated. Conditioned on $\mathcal{F}_M = \sigma(s_1, \ldots, s_M)$, the d_i 's are non-random; let

$$\overline{\Sigma} = \alpha \sum_{i=1}^{M} \mathbb{E}_{\phi \sim d_i} \phi \phi^\top + \lambda_{reg} I$$
(45)

be the conditional expectation of the cumulative covariance matrix and let

$$\Sigma'_{n} = \sum_{i=1}^{n} (\phi'_{i})(\phi'_{i})^{\top} + \lambda_{reg} I$$
(46)

be the cumulative covariance matrix experienced in algorithm 2 where $\phi'_i \stackrel{def}{=} \phi(s'_n, a'_n)$ is the sampled feature during the execution of algorithm 1. If $\lambda_{reg} = \Omega(\ln \frac{d}{\delta})$ and $M = \Omega\left(\frac{KN}{\lambda_{reg}} \ln \frac{dNK}{\lambda_{reg}}\right)$ we obtain from Lemma 13 (*Matrix Upper Bound Offline Phase*) and Lemma 14 (*Matrix Upper Bound Online Phase*)

$$\mathbf{P}\left(\forall x, \|x\|_{2} \le 1 : \|x\|_{\overline{\Sigma}^{-1}} \le 2 \|x\|_{\Sigma_{M}^{-1}}\right) \ge 1 - \frac{\delta}{4}$$
(47)

$$\mathbf{P}\left(\forall x, \|x\|_{2} \le 1 : \|x\|_{(\Sigma'_{N})^{-1}} \le 9 \|x\|_{\overline{\Sigma}^{-1}}\right) \ge 1 - \frac{\delta}{4}.$$
(48)

Define the policy maximizing the online uncertainty

$$\pi'_{n}(s) = \arg\max_{a \in \mathcal{A}_{s}} \|\phi(s, a)\|_{(\Sigma'_{n})^{-1}}.$$
(49)

Under the two above events we can write

$$u_N' \stackrel{def}{=} \mathbb{E}_{s \sim \mu} \max_{a \in \mathcal{A}_s} \|\phi(s, a)\|_{(\Sigma_N')^{-1}}$$
(50)

$$= \mathbb{E}_{s \sim \mu} \|\phi(s, \pi'_{N}(s))\|_{(\Sigma'_{N})^{-1}}$$

$$\leq 9 \mathbb{E}_{s \sim \mu} \|\phi(s, \pi'_{N}(s))\|_{-1}$$
(51)
(52)

$$\leq 9 \mathbb{E}_{s \sim \mu} \|\phi(s, \pi_N(s))\|_{\overline{\Sigma}^{-1}}$$

$$\leq 18 \mathbb{E} \|\phi(s, \pi'_{-}(s))\|_{s} ,$$

$$(52)$$

$$\leq 10 \mathbb{E}_{s \sim \mu} \| \phi(s, \pi_N(s)) \|_{\Sigma_M^{-1}}$$

$$\leq 18 \mathbb{E} \qquad \max \| \phi(s, \sigma) \|$$

$$\leq 18 \mathbb{E} \qquad \max \| \phi(s, \sigma) \|$$

$$\leq 19 \mathbb{E} \qquad \max \| \phi(s, \sigma) \|$$

$$\leq 10 \mathbb{E} \qquad \max \| \phi(s, \sigma) \|$$

$$\leq 18 \mathbb{E}_{s \sim \mu} \max_{a} \|\phi(s, a)\|_{\Sigma_{M}^{-1}}$$

$$(54)$$

$$\leq 18 \mathbb{E}_{s \sim \mu} \max_{a} \|\phi(s, a)\|_{\Sigma_{M}^{-1}}$$
(55)

$$= 18u_M.$$
 (56)

Lemma 4 (Offline Expected Uncertainty). We have that

$$\mathbf{P}\left(u_M \le \frac{1}{M} \sum_{m=1}^M u_m \lesssim \frac{1}{M} \left[\ln\frac{1}{\delta} + \sum_{m=1}^M U_m\right] \stackrel{def}{=} \frac{\mathcal{R}(M, \frac{\delta}{4})}{M} \right) \ge 1 - \frac{\delta}{4}.$$

Proof. Consider the event that the sum of the predictable means $\sum_{m=1}^{M} u_m = \sum_{m=1}^{M} \mathbb{E}[U_m \mid \mathcal{F}_m]$ does not deviate significantly from $\sum_{m=1}^{M} U_m$:

$$\mathcal{E}(\delta) \stackrel{def}{=} \left\{ \sum_{n=1}^{M} u_m \le \frac{1}{4} \left(c_1(\delta) + \sqrt{c_1^2(\delta) + 4\left(\sum_{m=1}^{M} U_m + c_2(\delta)\right)} \right)^2 \stackrel{def}{=} \mathcal{R}hs(M,\delta) \right\}.$$
(57)

Using Theorem 3 (*Reverse Bernstein for Martingales*) (which also defines c_1, c_2) we obtain

$$\mathbf{P}\left(\mathcal{E}(\delta/4)\right) \ge 1 - \frac{\delta}{4}.$$
(58)

From Lemma 5 (*Decreasing Uncertainty*) we know that the sequence $\{u_n\}_{n=1}^{N+1}$ is surely decreasing, which means that the last element must be less than the average:

$$u_M \le \frac{1}{M} \sum_{n=1}^M u_m = \frac{\mathcal{R}hs(M, \delta/4)}{M}$$
(59)

where in particular the equality holds under the event $\mathcal{E}(\delta)$. Finally using Cauchy-Schwartz we conclude that under the same event

$$\sum_{n=1}^{M} u_m \lesssim c_1^2(\delta) + c_2(\delta) + \sum_{m=1}^{M} U_m \stackrel{def}{=} \mathcal{R}(M, \delta).$$
(60)

Lemma 5 (Decreasing Uncertainty). For every n it holds that

$$u_{n+1} \leq u_n.$$

Proof. By linear algebra, we must have

 $\Sigma_{\underline{n+1}} \succeq \Sigma_{\underline{n}} \qquad \longrightarrow \quad \Sigma_{\underline{n+1}}^{-1} \preceq \Sigma_{\underline{n}}^{-1}$

Using the definitions we have:

$$u_{n+1} = \mathbb{E}_{s \sim \mu} \max_{a \sim \mathcal{A}_s} \|\phi(s, a)\|_{\Sigma_{\underline{n+1}}^{-1}}$$
(61)

$$\leq \mathbb{E}_{s \sim \mu} \max_{a \sim \mathcal{A}_s} \|\phi(s, a)\|_{\Sigma_n^{-1}} \tag{62}$$

$$=u_n.$$
 (63)

Lemma 6 (Sum of Observed Uncertainties). If $\lambda_{reg} \ge 1$ and and $\alpha \le 1$ then

$$D \stackrel{def}{=} \sum_{n=1}^{M} U_m \lesssim \sqrt{\frac{M}{\alpha}} d \ln\left(\frac{d\lambda_{reg} + M}{d}\right).$$
(64)

Proof. Let $\{\phi_m\}$ be the feature vectors experienced during the offline phase; we have

$$\sum_{m=1}^{M} U_m = \sum_{m=1}^{M} \|\phi_m\|_{\Sigma_{\underline{m}}^{-1}}$$
(65)

$$=\sum_{m=1}^{M} \|\phi_{m}\|_{\left(\alpha \sum_{j=1}^{m} \phi_{j} \phi_{j} + \lambda_{reg} I\right)^{-1}}$$
(66)

$$\leq \sqrt{M \sum_{m=1}^{M} \|\phi_m\|_{\left(\alpha \sum_{j=1}^{m} \phi_j \phi_j + \lambda_{reg} I\right)^{-1}}^{2}}$$
(67)

$$=\sqrt{\frac{M}{\alpha}\sum_{m=1}^{M}\|\sqrt{\alpha}\phi_m\|^2_{\left(\sum_{j=1}^{m}\sqrt{\alpha}\phi_j\sqrt{\alpha}\phi_j+\lambda_{reg}I\right)^{-1}}}$$
(68)

$$\leq \sqrt{\frac{M}{\alpha} \times 3 \times \ln \frac{\det\left(\sum_{j=1}^{M} \sqrt{\alpha} \phi_j \sqrt{\alpha} \phi_j^{\top} + \lambda_{reg} I\right)}{\det\left(\lambda_{reg} I\right)}}_{\substack{\det f \\ = \mathcal{I}}}$$
(69)

where the first inequality follows from Cauchy-Schwartz. The second inequality follows from Lemma 7 (*Elliptical Potential Argument Lemma with Doubling*), where the precondition for Lemma 7 (*Elliptical Potential Argument Lemma with Doubling*) is satisfied by Lemma 8 (*Maximum Determinant Ratio*) since $\alpha \leq 1$. Finally, to bound the information gain \mathcal{I} , note $||\sqrt{\alpha}\phi_i||_2 \leq 1$ since $\alpha \leq 1$. Then (Abbasi-Yadkori et al., 2011b)'s Lemma 11

$$\ln \det \left(\sum_{j=1}^{M} \sqrt{\alpha} \phi_j \sqrt{\alpha} \phi_j^T + \lambda_{reg} I \right) - \ln \det \left(\lambda_{reg} I \right)$$

$$\leq d \ln((\operatorname{Tr}(\lambda_{reg} I) + M)/d) - \ln \det(\lambda_{reg} I)$$

Since

$$\ln \det \left(\lambda_{reg} I\right) = d \ln \left(\lambda_{reg}\right) \ge 1. \tag{70}$$

Then

$$\ln \det \left(\sum_{j=1}^{M} \sqrt{\alpha} \phi_j \sqrt{\alpha} \phi_j^{\top} + \lambda_{reg} I \right) \le d \ln \left(\frac{d\lambda_{reg} + M}{d} \right)$$
(71)

Lemma 7 (Elliptical Potential Argument Lemma with Doubling). (see (Zanette et al., 2021, Lemma 36)) Let x_1, \dots, x_M be a sequence of vectors such that $||x_i||_2 \leq 1$. Define $\Sigma_m = \lambda_{reg}I + \sum_{i=1}^{m-1} x_i x_i^{\top}$. Suppose $\underline{m} \leq m$ satisfies $\det(\Sigma_m) \leq 4 \det(\Sigma_m)$. Then we have

$$\sum_{m=1}^{M} \|x_i\|_{\Sigma_m^{-1}} \le 3\ln \frac{\det(\Sigma_{M+1})}{\det(\lambda_{reg}I)}.$$
(72)

Lemma 8 (Maximum Determinant Ratio). (see (Zanette et al., 2021, Lemma 34)) Let x_1, \dots, x_M be a sequence of vectors such that $||x_i||_2 \leq 1$. and assume $\lambda \geq 1$. Define $\Sigma_m = \lambda_{reg}I + \sum_{i=1}^{m-1} x_i x_i^{\top}$. Then for $\underline{m} \leq m$ we have $\det(\Sigma_m) \leq 4 \det(\Sigma_m)$.

D Matrix Concentration Inequalities

In this section we present matrix concentration inequalities used in our proof.

D.1 Known Matrix Concentration Inequalities

The following result about eigenvalues lower and upper bounds is well known.

Lemma 9 (Theorem 1.1 of Tropp (2012)). Let X_1, \dots, X_n be a sequence of independent, positive semi-definite, self-adjoint matrices with dimension d. Suppose $\lambda_{\max}(X_k) \leq R$ almost surely. Define $\mu_{\min} = \lambda_{\min}(\sum_k \mathbb{E} X_k)$ and $\mu_{\max} = \lambda_{\max}(\sum_k \mathbb{E} X_k)$. Then

$$\Pr\left(\lambda_{\min}\left(\sum_{k=1}^{n} X_{k}\right) \le (1-\delta)\mu_{\min}\right) \le d\left(\frac{e^{-\delta}}{(1-\delta)^{1-\delta}}\right)^{\mu_{\min}/R} \text{for } \delta \in [0,1),$$
(73)

$$\Pr\left(\lambda_{\max}\left(\sum_{k=1}^{n} X_k\right) \ge (1+\delta)\mu_{\max}\right) \le d\left(\frac{e^{\delta}}{(1+\delta)^{1+\delta}}\right)^{\mu_{\max}/R} \text{for } \delta \ge 0.$$
(74)

We loosen the above inequalities to make them more amenable to a direct use.

Corollary 1. In the setting of Lemma 9, with $\delta \in [0, 1]$

$$\Pr\left(\lambda_{\min}\left(\sum_{k=1}^{n} X_{k}\right) \le (1-\delta)\mu_{\min}\right) \le d\left(1-\frac{\delta^{2}}{2}\right)^{\mu_{\min}/R},\tag{75}$$

$$\Pr\left(\lambda_{\max}\left(\sum_{k=1}^{n} X_{k}\right) \ge (1+\delta)\mu_{\max}\right) \le d\left(1-\frac{\delta^{2}}{4}\right)^{\mu_{\max}/R}.$$
(76)

In addition, for any $\mu \ge \mu_{\max}$,

$$\Pr\left(\lambda_{\max}\left(\sum_{k=1}^{n} X_{k}\right) \ge 2\mu\right) \le d\exp\left(-\mu/(4R)\right).$$
(77)

Proof. The first two inequalities follows from the fact that $\forall \delta \in [0, 1]$

$$\frac{e^{\delta}}{(1+\delta)^{1+\delta}} \le 1 - \frac{\delta^2}{4} \tag{78}$$

$$\frac{e^{-\delta}}{(1-\delta)^{1-\delta}} \le 1 - \frac{\delta^2}{2}.$$
(79)

Now we prove Eq. (77). Let $r = \mu/\mu_{\text{max}}$. Since $r \ge 1$ we have

$$\Pr\left(\lambda_{\max}\left(\sum_{k=1}^{n} X_{k}\right) \ge (1+\delta)\mu\right) = \Pr\left(\lambda_{\max}\left(\sum_{k=1}^{n} X_{k}\right) \ge (r+r\delta)\mu_{\max}\right) \tag{80}$$

$$\leq \Pr\left(\lambda_{\max}\left(\sum_{k=1}^{n} X_k\right) \ge (1+r\delta)\mu_{\max}\right) \le d\left(\frac{e^{r\delta}}{(1+r\delta)^{1+r\delta}}\right)^{\mu_{\max}/R},\tag{81}$$

where the last inequality is due to Lemma 9.

By basic algebra we have $\frac{e^x}{(1+x)^{1+x}} \leq e^{-x/4}$ for all $x \geq 1$. As a result, let $\delta = 1$ we have

$$d\left(\frac{e^r}{(1+r)^{1+r}}\right)^{\mu_{\max}/R} \le d\exp\left(-\frac{r\mu_{\max}}{4R}\right) = d\exp\left(-\frac{\mu}{4R}\right).$$
(82)

Therefore,

$$\Pr\left(\lambda_{\max}\left(\sum_{k=1}^{n} X_{k}\right) \ge 2\mu\right) \le d\exp\left(-\frac{\mu}{4R}\right).$$
(83)
of.

which completes the proof.

In the following development we need to 'sandwich' the cumulative matrix around its expectation; as a step towards this, we first derive concentration inequalities as a function of the minimum eigenvalue.

For the following lemma, see also Lemma 20 (Ruan et al., 2020).

Lemma 10 (Matrix Upper and Lower Bound with Minimum Eigenvalue). Let $X_1, \dots, X_n \sim \mathcal{D}$ be *i.i.d.* samples from \mathcal{D} where $X_k \in \mathbb{R}^{d \times d}$. Suppose X_k is positive semi-definite for all $k \in [n]$ and $\lambda_{\max}(X_k) \leq 1$ almost surely. Let $\lambda = \lambda_{\min}(\mathbb{E}_{X \sim \mathcal{D}} X) > 0$. Then for $\delta \in [0, 1]$ we have

$$\Pr\left(\frac{1}{n}\sum_{k=1}^{n}X_{k} \preccurlyeq (1+\delta)\mathbb{E}[X]\right) \ge 1 - d\left(1 - \frac{\delta^{2}}{4}\right)^{n\lambda}$$
(84)

$$\Pr\left(\frac{1}{n}\sum_{k=1}^{n}X_{k} \succcurlyeq (1-\delta)\mathbb{E}[X]\right) \ge 1 - d\left(1 - \frac{\delta^{2}}{2}\right)^{n\lambda}.$$
(85)

Proof. We prove the first inequality first. Let $\Sigma = \mathbb{E}[X]$ and define $Y = \Sigma^{-1/2} X \Sigma^{-1/2}$. Then using linearity of expectation we have

$$\mathbb{E}[Y_k] = \mathbb{E}[\Sigma^{-1/2} X_k \Sigma^{-1/2}] = \Sigma^{-1/2} \left(\mathbb{E} X_k\right) \Sigma^{-1/2} = \Sigma^{-1/2} \Sigma \Sigma^{-1/2} = I.$$
(86)

In addition,

$$\left|Y_{k}\right|_{\mathrm{op}} \leq \left\|\Sigma^{-1/2}\right\|_{\mathrm{op}} \left\|X_{k}\right\|_{\mathrm{op}} \left\|\Sigma^{-1/2}\right\|_{\mathrm{op}} \leq 1/\lambda$$

almost surely. As a result, $\lambda_{\max}(Y_k^{\top}) \leq 1/\lambda$. Now corollary 1 gives (with $\mu_{max} = \mu_{min} = n$)

$$\Pr\left(\lambda_{\max}\left(\sum_{k=1}^{n} Y_{k}\right) \le (1-\delta)n\right) \le d\left(1-\frac{\delta^{2}}{2}\right)^{n\lambda},\tag{87}$$

$$\Pr\left(\lambda_{\max}\left(\sum_{k=1}^{n} Y_k\right) \ge (1+\delta)n\right) \le d\left(1-\frac{\delta^2}{4}\right)^{n\lambda}.$$
(88)

Now, to derive the result for $\delta \in [0,1]$ consider

$$\Pr\left(\frac{1}{n}\sum_{k=1}^{n}X_{k} \preccurlyeq (1+\delta)\mathbb{E}[X]\right) = \Pr\left(\frac{1}{n}\sum_{k=1}^{n}Y_{k} \preccurlyeq (1+\delta)I\right)$$
(By Eq.(86))
$$=\Pr\left(\lambda_{\max}\left(\sum_{k=1}^{n}Y_{k}\right) \le (1+\delta)n\right)$$
$$=1-\Pr\left(\lambda_{\max}\left(\sum_{k=1}^{n}Y_{k}\right) > (1+\delta)n\right)$$
$$\ge 1-d\left(1-\frac{\delta^{2}}{4}\right)^{n\lambda}.$$
(By Eq. (87))

Finally, to derive the other statement we proceed similarly. We have

$$\Pr\left(\frac{1}{n}\sum_{k=1}^{n}X_{k} \succcurlyeq (1-\delta)\mathbb{E}[X]\right) = \Pr\left(\frac{1}{n}\sum_{k=1}^{n}Y_{k} \succcurlyeq (1-\delta)I\right) \qquad (By \text{ Eq.}(86))$$
$$=\Pr\left(\lambda_{\max}\left(\sum_{k=1}^{n}Y_{k}\right) \ge (1-\delta)n\right)$$
$$=1-\Pr\left(\lambda_{\max}\left(\sum_{k=1}^{n}Y_{k}\right) < (1-\delta)n\right)$$
$$\ge 1-d\left(1-\frac{\delta^{2}}{2}\right)^{n\lambda}. \qquad (By \text{ Eq.}(88))$$

Using the lemma just derived, we can derive a matrix upper bound (in all directions) that does not depend on the minimum eigenvalue.

Lemma 11 (Matrix Upper Bound). Let X_1, \dots, X_n be i.i.d. samples from \mathcal{D} where $X_k \in \mathbb{R}^{d \times d}$. Suppose X_k is positive semi-definite and $\|X_k\|_{op} \leq 1$ for all $k \in [n]$ almost surely. For any fixed $\lambda > 0$,

$$\Pr\left(\frac{1}{n}\sum_{k=1}^{n}X_{k} \preccurlyeq 6\lambda I + 2\mathbb{E}_{X\sim\mathcal{D}}[X]\right) \ge 1 - 2d\exp\left(-\frac{n\lambda}{4}\right).$$
(89)

Proof. Let $\Sigma = \mathbb{E}_{x \sim \mathcal{D}}[X]$. Consider the spectrum decomposition of Σ , denoted by $\Sigma = \sum_{k=1}^{d} \lambda_k v_k v_k^{\top}$. Without loss of generality, we assume $\lambda_1 \geq \lambda_2 \geq \cdots \geq \lambda_d$. Let $R = \sup\{k : \lambda_k \geq \lambda\}$. Define $P_+ = \sum_{k=1}^{R} v_k v_k^{\top}$, $P_- = \sum_{k=R+1}^{d} v_k v_k^{\top}$ and $Q = \sum_{k=1}^{R} v_k e_k^{\top} \in \mathbb{R}^{d \times R}$ where $e_k \in \mathbb{R}^R$ is the k-th basis for R-dimensional space.

Since $\{v_k\}$ is a set of orthogonal basis, we have $P_+ + P_- = I$. By algebraic manipulation we get

$$\frac{1}{n}\sum_{k=1}^{n}X_{k} = (P_{+} + P_{-})^{\top} \left(\frac{1}{n}\sum_{k=1}^{n}X_{k}\right)(P_{+} + P_{-})$$
(90)

$$= \frac{1}{n} \sum_{k=1}^{n} P_{+}^{\top} X_{k} P_{+} + \frac{1}{n} \sum_{k=1}^{n} \left(P_{+}^{\top} X_{k} P_{-} + P_{-}^{\top} X_{k} P_{+} P_{-}^{\top} X_{k} P_{-} \right).$$
(91)

Note that for any $u \in \mathbb{R}^R$ we have $u^\top Q^\top \Sigma Q u = \sum_{k=1}^R \lambda_k \langle u, e_k \rangle^2 \ge \lambda \|u\|_2^2$. As a result, $\lambda_{\min}(Q^\top \Sigma Q) = \lambda_{\min}(\mathbb{E}_{x \sim \mathcal{D}} Q^\top X Q) \ge \lambda$. Consequently, applying Lemma 10 we get

$$\Pr\left(\frac{1}{n}\sum_{k=1}^{n}P_{+}^{\top}X_{k}P_{+} \preccurlyeq 2 \mathbb{E}_{X\sim\mathcal{D}}[P_{+}^{\top}XP_{+}]\right)$$

$$= \Pr\left(\frac{1}{n}\sum_{k=1}^{n}QQ^{\top}X_{k}QQ^{\top} \preccurlyeq 2 \mathbb{E}_{X\sim\mathcal{D}}[QQ^{\top}XQQ^{\top}]\right) \qquad \text{(By the definition of } Q.\text{)}$$

$$\geq \Pr\left(\frac{1}{n}\sum_{k=1}^{n}Q^{\top}X_{k}Q \preccurlyeq 2 \mathbb{E}_{X\sim\mathcal{D}}[Q^{\top}XQ]\right)$$

$$\geq 1 - d\left(1 - \frac{1}{4}\right)^{n\lambda} \geq 1 - d\exp\left(-\frac{n\lambda}{4}\right).$$

[Note we cannot directly apply Lemma 10 to the top of the above sequence because that lemma requires a minimum eigenvalue greater than 0 and $P_+^{\dagger}X_kP_+$ is not full rank.]

Next, by the linearity of expectation we get $\mathbb{E}_{X \sim \mathcal{D}}[P_+XP_+^\top] = P_+(\mathbb{E}_{X \sim \mathcal{D}}[X])P_+^\top = P_+\Sigma P_+^\top$. Recall that the spectrum decomposition gives $\Sigma = \sum_{k=1}^d \lambda_k v_k v_k^\top$, where $\langle v_k, v_j \rangle = \mathbb{I}[j=k]$. As a result.

$$P_{+}^{\top}\Sigma P_{+} = \left(\sum_{k=1}^{R} v_{k}v_{k}^{\top}\right) \left(\sum_{k=1}^{d} \lambda_{k}v_{k}v_{k}^{\top}\right) \left(\sum_{k=1}^{R} v_{k}v_{k}^{\top}\right)$$
(92)

$$= \left(\sum_{k=1}^{R} \lambda_k v_k v_k^{\mathsf{T}}\right) \preccurlyeq \left(\sum_{k=1}^{a} \lambda_k v_k v_k^{\mathsf{T}}\right) = \Sigma.$$
(93)

Consequently we get $\mathbb{E}_{X \sim \mathcal{D}}[P_+X^\top P_+] = P_+^\top \Sigma P_+ \preccurlyeq \Sigma = \mathbb{E}_{X \sim \mathcal{D}}[X]$. Therefore we have

$$\Pr\left(\frac{1}{n}\sum_{k=1}^{n}P_{+}^{\top}X_{k}P_{+} \preccurlyeq 2\mathbb{E}_{X\sim\mathcal{D}}[X]\right) \ge 1 - d\exp\left(-\frac{n\lambda}{4}\right).$$
(94)

On the other hand, we upper bound the second term in Eq. (91) by Lemma 9. Let $Y_k = (P_+ X_k P_-^\top + P_- X_k P_+^\dagger + P_- X_k P_-^\top)$. Then we have $||Y_k||_{\text{op}} \le ||Y_k + P_+ X_k P_+^\top||_{\text{op}} \le ||Y_k - P_+ X_k P_+ X_k P_+ \||_{\text{op}} \le ||Y_k - P_+ X_k P_+ X_k P_+ X_k P_+ \||_{\text{op}} \le ||Y_k - P_+ X_k P_+ X_k P_+ \||_{\text{op}} \le ||Y_k - P_+ X_k P_+ X_k P_+ \||_{\text{op}} \le ||Y_k - P_+ X_k P_+ X_k P_+ \||_{\text{op}} \le ||Y_k - P_+ X_k P_+ X_k P_+ \||_{\text{op}} \le ||Y_k - P_+ X_k P_+ X_k P_+ \||_{\text{op}} \le ||Y_k - P_+ X_k P_+ X_k P_+ \||_{\text{op}} \le ||Y_k - P_+ X_k P_+ X_k P_+ \||_{\text{op}} \le ||Y_k - P_+ X_k P_+ X_k P_+ X_k P_+ \||_{\text{op}} \le ||Y_k - P_+ X_k P_+ X_k P_+ X_k P_+ \||_{\text{op}} \le ||Y_k - P_+ X_k P_+ X_k P_+ \||_{\text{op}} \le ||Y_k - P_+ X_k P_+ X_k P_+ X_k P_+ \||_{\text{op}} \le ||Y_k - P_+ X_k P_+ X_k P_+ X_k P_+ \||_{\text{op}} \le ||Y_k - P_+ X_k P_+ X_k P_+ \||_{\text{op}} \le ||Y_k - P_+ X_k P_+ X_k P_+ \||_{\text{op}} \le ||Y_k - P_+ X_k P_+ X_k P_+ \||_{\text{op}} \le ||Y_k - P_+ X_k P_+ X_k P_+ \||_{\text{op}} \le ||Y_k - P_+ X_k P_+ X_k P_+ \||_{\text{op}} \le ||Y_k - P_+ X_k P_+ X_k P_+ \||_{\text{op}} \le ||Y_k - P_+ X_k P_+ X_k P_+ \||Y_k - P_+ X_k P_+ \||_{\text{op}} \le ||Y_k - P_+ X_k P_+ X_k P_+ \||_{\text{op}} \le ||Y_k - P_+ X_k P_+ \||Y_k - P_+ X_k \||Y_k - P_+ X_$ $||X_k||_{\text{op}} \leq 1$. In addition,

$$\mathbb{E}[Y_k] = P_+ \Sigma P_-^\top + P_- \Sigma P_+^\top + P_- \Sigma P_-^\top.$$
(95)

We claim that $\lambda_{\max}(\mathbb{E}[Y_k]) \leq 3\lambda$. Indeed, for any $v \in S^{d-1}$ we have

$$v^{\top} \mathbb{E}[Y_k] v = v^{\top} P_+ \Sigma P_-^{\top} v + v^{\top} P_- \Sigma P_+^{\top} v + v^{\top} P_- \Sigma P_-^{\top} v.$$
(96)

Recall that $P_{-} = \sum_{k=1}^{d} \mathbb{I}[\lambda_k < \lambda] v_k v_k^{\top}$ where $\{\lambda_k\}, \{v_k\}$ are the eigen-vectors and eigen-values of Σ . For any $v \in S^{d-1}, P_{-}^{\top}v$ lies in the linear space spanned by $\{v_i : \lambda_i < \lambda\}$. As a result, $\left\|\Sigma P_{-}^{\top}v\right\|_{2} \leq \lambda \left\|v\right\|_{2}$. In addition, $\left\|P_{+}\right\|_{\text{op}} \leq 1$, which leads to $\left\|P_{+}^{\top}v\right\|_{2} \leq \left\|v\right\|_{2}$. Similarly, $\left\|P_{-}^{\top}v\right\|_{2} \leq \left\|v\right\|_{2}$. Consequently,

$$v^{\top} \mathbb{E}[Y_k] v \leq \|P_+^{\top} v\|_2 \|\Sigma P_-^{\top} v\|_2 + \|\Sigma P_-^{\top} v\|_2 \|P_+^{\top} v\|_2 + \|P_-^{\top} v\|_2 \|\Sigma P_-^{\top} v\|_2$$
(97)
$$\leq 3\lambda \|v\|_2^2.$$
(98)

for all $v \in S^{d-1}$. Therefore we prove $\lambda_{\max}(\mathbb{E}[Y_k]) \leq 3\lambda$.

Now apply corollary 1 on Y_k and we get

$$\Pr\left(\frac{1}{n}\sum_{k=1}^{n}Y_{k} \preccurlyeq 6\lambda I\right) \ge 1 - d\exp\left(-\frac{3\lambda n}{4}\right). \tag{99}$$

Combining Eq. (94) and Eq. (99) we prove the desired result.

Likewise, we can easily obtain the following matrix lower bound without any dependence on the minimum eigenvalue (see also Lemma 21 from (Ruan et al., 2020)).

Lemma 12 (Matrix Lower Bound). Let X_1, \dots, X_n be i.i.d. samples from \mathcal{D} where $X_k \in \mathbb{R}^{d \times d}$. Suppose X_k is positive semi-definite and rank one and $\|X_k\|_{op} \leq 1$ for all $k \in [n]$ almost surely. For any fixed $\lambda \geq 0$

$$\Pr\left(3\lambda I + \frac{1}{n}\sum_{k=1}^{n} X_k \succcurlyeq \frac{1}{8}\mathbb{E}_{X\sim\mathcal{D}}[X]\right) \ge 1 - 2d\exp\left(-\frac{n\lambda}{8}\right).$$
(100)

Corollary 2. Let X_1, \dots, X_n be i.i.d. samples from \mathcal{D} where $X_k \in \mathbb{R}^{d \times d}$. Suppose X_k is positive semi-definite, and $\|X_k\|_{\text{op}} \leq 1$ for all $k \in [n]$ almost surely. For any fixed t > 0 we have

$$\Pr\left(\forall m \le n, \sum_{k=1}^{m} X_k \preccurlyeq 6tI + 2m \mathbb{E}_{X \sim \mathcal{D}}[X]\right) \ge 1 - 2nd \exp\left(-t/4\right).$$
(101)

(102)

Proof. For any fixed $m \leq n$, applying lemma 11 with $\lambda = t/m$ we get

$$\Pr\left(\sum_{k=1}^{m} X_k \preccurlyeq 6tI + 2m \mathbb{E}_{X \sim \mathcal{D}}[X]\right) = \Pr\left(\frac{1}{m} \sum_{k=1}^{m} X_k \preccurlyeq 6\frac{t}{m}I + 2\mathbb{E}_{X \sim \mathcal{D}}[X]\right)$$
(103)

$$\leq 1 - 2d \exp(-t/4). \tag{104}$$
nion bound over $m \in [n]$ we prove Eq. (101).

By union bound over $m \in [n]$ we prove Eq. (101).

D.3 Relation Between Offline and Online Covariance Matrices

Notation: Let n_k be the expected number of samples in the online phase allocated to policy π^k . Lemma 13 (Matrix Upper Bound Offline Phase). algorithm 1 produces a comulative covariance matrix Σ_M that satisfies

$$\mathbf{P}\left(\Sigma_M \preccurlyeq 2\overline{\Sigma}\right) \ge 1 - \frac{\delta}{4} \tag{105}$$

as long as

$$M \ge \frac{96KN}{\lambda_{reg}} \ln \frac{192dNK}{\lambda_{reg}\delta}.$$
(106)

Proof. From Lemma 15 (*Number of Switches*) we know that at most K distinct policies are produced during the execution of algorithm 1 where K is defined in that lemma.

Let $\phi_i^{(k)}$ be the *i* sampled feature during phase *k*. Let m_k be the values that *m* takes on during phase *k*. Note that although m_k is a random variable, we have $m_k \leq M$ almost surely. As a result, applying corollary 2 with $t = \frac{\lambda_{reg}}{\delta \alpha K}$ we get

$$\mathbf{P}\left(\sum_{i=1}^{m_k} \phi_i^{(k)} \phi_i^{(k),\top} \preccurlyeq \left(\frac{\lambda_{reg}}{\alpha K} I + 2m_k \mathbb{E}_{\phi \sim d^{(k)}}[\phi\phi^\top]\right)\right) \ge 1 - 2dM \exp\left(-\frac{\lambda_{reg}}{24\alpha K}\right).$$
(107)

Now multiplying the event inside the probability by $\alpha = \frac{n_k}{m_k} = \frac{N}{M}$ we get

$$\Sigma^{(k)} \stackrel{def}{=} \alpha \sum_{i=1}^{m_k} \phi_i^{(k)} \phi_i^{(k),\top} \preccurlyeq \frac{\lambda_{reg}}{K} I + 2n_k \mathbb{E}_{\phi \sim d^{(k)}} [\phi \phi^\top].$$
(108)

After a union bound on the number of phases we can write

$$\mathbf{P}\left(\Sigma_{M} \stackrel{def}{=} \sum_{k=1}^{K} \Sigma^{(k)} + \lambda_{reg}I \preccurlyeq 2\lambda_{reg}I + 2\sum_{k=1}^{K} n_{k} \mathbb{E}_{\phi \sim d^{(k)}}[\phi\phi^{\top}] \stackrel{def}{=} 2\overline{\Sigma}\right)$$
(109)

$$\geq 1 - 2dMK \exp\left(-\frac{\lambda_{reg}}{24\alpha K}\right). \tag{110}$$

and substituting the value of α on the right hand side now gives

$$\mathbf{P}\left(\Sigma_M \preccurlyeq 2\overline{\Sigma}\right) \ge 1 - 2dMK \exp\left(-\frac{\lambda_{reg}M}{24KN}\right).$$
(111)

The final result follows from basic algebra.

Lemma 14 (Matrix Upper Bound Online Phase). Recall that

$$\Sigma'_{n} = \sum_{j=1}^{n-1} \phi(s'_{j}, a'_{j}) \phi(s'_{j}, a'_{j})^{\top} + \lambda_{reg} I, \qquad \overline{\Sigma} = \alpha \sum_{i=1}^{M} \mathbb{E}_{\phi \sim d_{i}} \phi \phi^{\top} + \lambda_{reg} I.$$
(112)

Algorithm 2 produces a cumulative covariance matrix Σ'_N that satisfies

$$\mathbf{P}\left(9\Sigma_N' \succcurlyeq \overline{\Sigma}\right) \ge 1 - \frac{\delta}{4} \tag{113}$$

as long as $\lambda_{reg} \ge 24 \ln \frac{8d}{\delta}$.

Proof. Notice that conditioned on the run of algorithm 1, the distributions $d^{(1)}, \ldots, d^{(K)}$ of the features ϕ corresponding to the policies $\pi^{(1)}, \ldots, \pi^{(K)}$ are fixed (non-random), hence $\overline{\Sigma} = \sum_{k=1}^{K} \Sigma^{(k)}$ is non-random. Also, let ϕ'_i be the *i* feature vector collected during the online phase. Notice that conditioned on all the random variables during the offline portion we can write

$$\mathbb{E}\Sigma_N' = \lambda_{reg}I + \mathbb{E}\sum_{i=1}^N (\phi_i')(\phi_i')^\top$$
(114)

$$= \lambda_{reg} I + \sum_{k=1}^{K} \mathbb{E} \sum_{i=1}^{n'_k} \mathbb{E}_{\phi \sim d^{(k)}} \phi \phi^{\top}$$
(115)

where n'_k is the number of times that policy $\pi^{(k)}$ is sampled during the online phase. Continuing,

$$= \lambda_{reg} I + \sum_{k=1}^{K} \mathbb{E} \, n'_k \, \mathbb{E}_{\phi \sim d^{(k)}} \, \phi \phi^\top$$
(116)

$$= \lambda_{reg} I + \sum_{k=1}^{K} n_k \mathbb{E}_{\phi \sim d^{(k)}} \phi \phi^{\top}$$
(117)

$$\stackrel{def}{=} \overline{\Sigma}.$$
 (118)

Now, apply Lemma 12 (Matrix Lower Bound) with $\lambda = \lambda_{reg}/(3N)$ we get

$$\mathbf{P}\left(8\left(3N\lambda I + \sum_{i=1}^{N}(\phi_{i}')(\phi_{i}')^{\top}\right) \succcurlyeq \sum_{k=1}^{K} n_{k} \mathbb{E}_{\phi \sim d^{(k)}} \phi \phi^{\top}\right)$$
(119)

$$\geq 1 - 2d \exp\left(-\frac{N\lambda}{8}\right) = 1 - 2d \exp\left(-\frac{\lambda_{reg}}{24}\right). \tag{120}$$

Recall that $\Sigma'_N = \lambda_{reg}I + \sum_{i=1}^N (\phi'_i)(\phi'_i)^\top$ and $\overline{\Sigma} = \lambda_{reg}I + \sum_{k=1}^K n_k \mathbb{E}_{\phi \sim d^{(k)}} \phi \phi^\top$. Eq. (119) implies that

$$\mathbf{P}\left(3N\lambda I + 8\left(\underbrace{\frac{3N\lambda}{\lambda_{reg}}I + \sum_{i=1}^{N}(\phi_{i}')(\phi_{i}')^{\top}}_{\Sigma_{N}'}\right) \succeq \underbrace{3N\lambda I + \sum_{k=1}^{K}n_{k}\mathbb{E}_{\phi\sim d^{(k)}}\phi\phi^{\top}}_{\overline{\Sigma}}\right)$$
(121)

$$\geq 1 - 2d \exp\left(-\frac{\lambda_{reg}}{24}\right). \tag{122}$$

By setting $\lambda_{reg} \geq 24 \ln \frac{8d}{\delta}$ we have

$$\mathbf{P}\left(9\Sigma_N' \succcurlyeq \overline{\Sigma}\right) \ge 1 - \delta/4. \tag{123}$$

E Scalar Concentration Inequalities for Martingales

E.1 Bernstein Inequality for Martingales

The following lemma is the same as Theorem 1 from Beygelzimer et al. (2011) as is reported here for completeness.

Theorem 2 (Bernstein's Inequality for Martingales). Consider the stochastic process $\{X_t\}$ adapted to the filtration $\{\mathcal{F}_t\}$. Assume $X_t \leq 1$ almost surely. Then

$$\forall \lambda \in (0,1], \qquad \mathbf{P}\left(\sum_{t=1}^{T} X_t \le \lambda \sum_{t=1}^{T} \mathbb{E}_t X_t^2 + \frac{1}{\lambda} \ln \frac{1}{\delta}\right) \ge 1 - \delta, \tag{124}$$

which implies

$$\mathbf{P}\left(\sum_{t=1}^{T} X_t \le 2\sqrt{\left(\sum_{t=1}^{T} \mathbb{E}_t X_t^2\right) \ln \frac{1}{\delta}} + 2\ln \frac{1}{\delta}\right) \ge 1 - \delta.$$
(125)

For completeness, we reprove the theorem below:

Proof. Define the random variable M_t as

$$M_t = M_{t-1} \exp(\lambda X_t - \lambda^2 \mathbb{E}_t X_t^2)$$
(126)

where in particular $M_0 = 1$. Recall the inequality $e^x \le 1 + x + x^2$ for $x \le 1$ and $1 + x \le e^x$:

$$\mathbb{E}_t M_t = M_{t-1} \mathbb{E}_t \exp(\lambda X_t - \lambda^2 \mathbb{E}_t X_t^2)$$
(127)

$$\leq M_{t-1} \mathbb{E}_t \left[(1 + \lambda X_t + \lambda^2 X_t^2) \right] \exp(-\lambda^2 \mathbb{E}_t X_t^2) \tag{128}$$

$$\leq M_{t-1} \exp(\lambda^2 \mathbb{E}_t X_t^2) \exp(-\lambda^2 \mathbb{E}_t X_t^2)$$
(129)

$$= M_{t-1}.$$
 (130)

Thus $\{M_t\}$ is a supermartingale sequence adapted to $\{\mathcal{F}_t\}$. In particular, $\mathbb{E} M_t \leq M_0 = 1$ using the tower property. Now by the Markov inequality

$$\mathbf{P}\left(\underbrace{\lambda\sum_{t=1}^{T}X_{t}-\lambda^{2}\sum_{t=1}^{T}\mathbb{E}_{t}X_{t}^{2}}_{\ln M_{t}}>\ln\frac{1}{\delta}\right)=\mathbf{P}\left(M_{t}>\frac{1}{\delta}\right)\leq\frac{\mathbb{E}M_{t}}{\frac{1}{\delta}}\leq\delta$$
(131)

This implies that with probability at least $1 - \delta$ the following event holds:

$$\lambda \sum_{t=1}^{T} X_t - \lambda^2 \sum_{t=1}^{T} \mathbb{E}_t X_t^2 = \ln M_t \le \ln \frac{1}{\delta}$$
(132)

which is the first part of the thesis. Now, we choose λ . If $\sum_{t=1}^{T} \mathbb{E}_t X_t^2 \leq \ln \frac{1}{\delta}$ then under the above event we obtain with $\lambda = 1$ (the largest possible value)

$$\sum_{t=1}^{T} X_t \le \sum_{t=1}^{T} \mathbb{E}_t X_t^2 + \ln \frac{1}{\delta} \le 2 \ln \frac{1}{\delta}.$$
(133)

If conversely $\sum_{t=1}^{T} \mathbb{E}_t X_t^2 \ge \ln \frac{1}{\delta}$ then let $\lambda = \sqrt{\frac{\ln \frac{1}{\delta}}{\sum_{t=1}^{T} \mathbb{E}_t X_t^2}} \le 1$ to obtain (still under the same event)

$$\sum_{t=1}^{T} X_t \le 2\sqrt{\left(\sum_{t=1}^{T} \mathbb{E}_t X_t^2\right) \ln \frac{1}{\delta}}.$$
(134)

Therefore, summing the rhs of eqs. (133) and (134) to cover both cases we obtain the second part of the thesis. $\hfill\square$

E.2 Reverse Bernstein Inequality for Martingales

Bernstein's inequality bounds the sum a random variable $\sum_t X_t$ using second moment information $\sum_t \operatorname{Var}_t X_t$; in our case (positive random variables in [0, 1]), the sum of the conditional variances $\sum_t \operatorname{Var}_t X_t$ is upper bounded by the sum of the means $\sum_t \mathbb{E}_t X_t$.

This section provides the 'reverse' inequality: Assuming a bound on the sum a random variable $\sum_t X_t$, it bounds the conditional sum of the means $\sum_t \mathbb{E}_t X_t$.

Theorem 3 (Reverse Bernstein for Martingales). Let $(\Sigma, \mathcal{F}, \mathbf{P})$ be a probability space and consider the stochastic process $\{X_t\}$ adapted to the filtration $\{\mathcal{F}_t\}$. Let $\mathbb{E}_t X_t \stackrel{def}{=} \mathbb{E}[X_t | \mathcal{F}_{t-1}]$ be the conditional expectation of X_t given \mathcal{F}_t . If $0 \leq X_t \leq 1$ then it holds that

$$\mathbf{P}\left(\sum_{t=1}^{T} \mathbb{E}_{t} X_{t} \ge \frac{1}{4} \left(c_{1} + \sqrt{c_{1}^{2} + 4\left(\sum_{t=1}^{T} X_{t} + c_{2}\right)}\right)^{2}\right) \le \delta, \qquad c_{1} = 2\sqrt{\ln\frac{1}{\delta}}, \ c_{2} = 2\ln\frac{1}{\delta}$$
(135)

25

Proof. Consider the random 'noise'

$$\xi_t \stackrel{def}{=} \mathbb{E}_t X_t - X_t \tag{136}$$

which allows us to write

$$\sum_{t=1}^{T} \mathbb{E}_t X_t = \sum_t^{T} (\xi_t + X_t)$$
(137)

Then Theorem 2 (*Bernstein's Inequality for Martingales*) ensures the following high probability statement for appropriate $c_1 = 2\sqrt{\ln \frac{1}{\delta}}$, $c_2 = 2\ln \frac{1}{\delta}$:

$$\mathbf{P}\left(\sum_{t=1}^{T}\xi_t \le c_1 \sqrt{\sum_{t=1}^{T} \mathbb{E}_t \xi_t^2} + c_2\right) \ge 1 - \delta.$$
(138)

Notice that since $0 \le X_t \le 1$ we have

$$\mathbb{E}_t \xi_t^2 = \mathbb{E}_t (X_t - \mathbb{E}_t X_t)^2 \tag{139}$$
$$- \mathbb{E}_t \mathbf{Y}^2 - (\mathbb{E}_t \mathbf{Y})^2 \tag{140}$$

$$= \mathbb{E}_t X_t^2 - (\mathbb{E}_t X_t)^2 \tag{140}$$

$$\leq \mathbb{E}_t \, X_t^2 \tag{141}$$

$$\leq \mathbb{E}_t X_t. \tag{142}$$

Plugging back into the above display and using eq. (137) gives

$$\mathbf{P}\left(\sum_{t=1}^{T} \xi_t = \sum_{t=1}^{T} \left(\mathbb{E}_t X_t - X_t\right) \le c_1 \sqrt{\sum_{t=1}^{T} \mathbb{E}_t X_t} + c_2\right) \ge 1 - \delta$$
(143)

or equivalently

$$\mathbf{P}\left(\sum_{t=1}^{T} \mathbb{E}_t X_t \le \sum_{t=1}^{T} X_t + c_1 \sqrt{\sum_{t=1}^{T} \mathbb{E}_t X_t} + c_2\right) \ge 1 - \delta.$$
(144)

Solving for $\sum_{t=1}^{T} \mathbb{E}_t X_t$ gives under such event

$$\sum_{t=1}^{T} \mathbb{E}_t X_t \le \frac{1}{4} \left(c_1 + \sqrt{c_1^2 + 4\left(\sum_{t=1}^{T} X_t + c_2\right)} \right)^2.$$
(145)

F Additional Remarks

F.1 Hard Instance that Requires Exploration

Even with a fixed context, uniform exploration ignores the structure of the reward function, and is therefore suboptimal. Consider the case where d = 2 and $\phi(1, 1) = (1, 0)$ and $\phi(1, i) = (0, 1)$ for $2 \le i \le A$. The context is fixed and there are A actions. A uniform exploration requires $\Omega(A/\epsilon^2)$ samples to estimate the reward for action 1. In contrast, the optimal exploration policy is

$$\pi(1) = \begin{cases} 1, & \text{w.p. 1/2,} \\ 2, & \text{w.p. 1/2.} \end{cases}$$

And the corresponding sample complexity is $\widetilde{O}(1/\epsilon^2)$.

On the other hand, the policy that ignores context is also suboptimal. Consider the policy $\pi^G(s)$ that returns the G-optimal design on the action set \mathcal{A}_s . The policy π^G explores optimally for a fixed context. Ruan et al. (2020)'s Lemma 4 implies that this policy achieves an online sample complexity

 $\widetilde{O}(d^3/\epsilon^2)$. For completeness, we also include a hard instance for π^G . Let $\mathcal{S} = \{s_1, \dots, s_k\}$ and $\mathcal{A}_s = \{a_1, \dots, a_{k+1}\}$. Assume a uniform distribution over the state space \mathcal{S} . The feature vector is defined as follows.

$$\phi(s_i, a_j) = \begin{cases} e_j, & \text{when } j \le k, \\ e_{i+k}, & \text{when } j = k+1. \end{cases}$$
(146)

Note that in this case, the dimension of the feature vector is d = 2k. For a fixed $s \in S$, the G-optimal design returns the uniform exploration policy. As a result, the expected covariance matrix is $\Sigma = \mathbb{E}_{s \sim S, a \sim A} \phi(s, a) \phi(s, a)^{\top} = \text{diag}(1/(k+1), \cdots, 1/(k+1), 1/k(k+1), \cdots, 1/k(k+1))$. It follows that

$$\mathbb{E}_{s\sim\mathcal{S}}\max_{a\in\mathcal{A}_s}\phi(s,a)^{\top}\Sigma^{-1}\phi(s,a) \geq \mathbb{E}_{s\sim\mathcal{S}}\phi(s,a_{k+1})^{\top}\Sigma^{-1}\phi(s,a_{k+1}) = k(k+1) = \Omega(d^2).$$

In contrast, the optimal exploration policy is

$$\pi(s_i) = \begin{cases} U(\{a_1, \cdots, a_k\}), & \text{w.p. } 1/2, \\ a_{k+1}, & \text{w.p. } 1/2, \end{cases}$$
(147)

where $U(\cdot)$ denotes the uniform distribution. Correspondingly, we have $\Sigma = \text{diag}(1/2k, \cdots, 1/2k)$, and

$$\mathbb{E}_{s \sim \mathcal{S}} \max_{a \in \mathcal{A}_s} \phi(s, a)^\top \Sigma^{-1} \phi(s, a) \le O(d).$$
(148)

F.2 Remarks Regarding Ruan et al. (2020)

Section 6 of Ruan et al. (2020) argues that when $\lambda_{reg} < 1/d$, the covariance matrix doesn't concentrate. Their construction works as follows. Consider a fixed offline dataset C with size M. The context space is S = [d]. The action space is $A_1 = \{1\}$ and $A_s = \{1, 2\}$ for $2 \le s \le d$. The feature vector is defined as

$$\phi(1,1) = e_1, \quad \phi(s,1) = e_s, \quad \phi(s,2) = \sqrt{1 - \frac{d}{M}}e_s + \sqrt{\frac{d}{M}}e_1.$$
 (149)

The context distribution μ is

$$\mu(1) = \frac{1}{dM}, \quad \mu(s) = \frac{1}{d-1} \left(1 - \frac{1}{dM} \right), \forall s \ge 2.$$
(150)

Then with probability at least 1/d, C contains a single occurrence of context 1. Ruan et al. (2020) argues that in this case, there exits a policy π such that the covariance on C deviates from the population one when $\lambda_{reg} < \frac{1}{d}$.

The policy is $\pi(s) = 1$. Let $\hat{\Sigma} = \lambda_{reg}I + \sum_{s_i \in \mathcal{C}} \phi(s_i, \pi(s_i))\phi(s_i, \pi(s_i))^\top$. We can compute that

$$\mathbb{E}_{s \sim \mathcal{C}} \max_{a \in \mathcal{A}_s} \phi(s, a)^\top \hat{\Sigma}^{-1} \phi(s, a) \le O(d/M).$$
(151)

Now consider the true distribution μ . Let $\Sigma = \lambda_{reg}I + M \mathbb{E}_{s \sim \mu} \phi(s, \pi(s))\phi(s, \pi(s))^{\top}$. By basic algebra we get $\Sigma = \lambda_{reg}I + M \operatorname{diag}(1/(dM), \mu(2), \cdots, \mu(d))$. As a result, we can compute

$$\mathbb{E}_{s\sim\mu} \max_{a\in\mathcal{A}_s} \phi(s,a)^{\top} \Sigma^{-1} \phi(s,a)$$

= $\mu(1)\frac{d}{2} + \sum_{s=2}^{d} \mu(s) \max\left(\frac{1}{\lambda_{reg} + M\mu(s)}, \left(1 - \frac{d}{M}\right)\frac{1}{\lambda_{reg} + M\mu(s)} + \frac{d}{M}\frac{1}{\lambda_{reg} + 1/d}\right)$
 $\geq \Omega(d^2/M).$

Note the inequality follows due to the rightmost term and substituting in $\lambda_{reg} < \frac{1}{d}$. Comparing the estimate of the empirical covariance with the true expectation, we observe the covariance matrix doesn't concentrate. Indeed, in the setting where $\lambda_{reg} < 1$, the concentration events $\mathcal{E}_1, \mathcal{E}_2, \mathcal{E}_3$ in the proof of Theorem 1 fail with constant probability. Since Ruan et al. (2020) focus on small regularization setting, their algorithm first finds a "core" of the contexts. This procedure makes their

algorithm much more complex compared with ours, and increases the number of offline samples required.

Now if we set $\lambda_{reg} = 1$, by the same computation we get

$$\mathbb{E}_{s \sim \mu} \max_{a \in \mathcal{A}_s} \phi(s, a)^\top \Sigma^{-1} \phi(s, a) \le \Omega(d/M).$$

Hence, the concentration events hold and Theorem 1 gives a much tighter offline sample complexity.

G Helper Lemmas

Lemma 15 (Number of Switches). Algorithm 1 generates at most K distinct policies:

$$K \le d \ln_2 \left(1 + \frac{M}{d\lambda_{reg}} \right) = \widetilde{O}(d) \tag{152}$$

Proof. Notice that $\det(\Sigma_1) = \lambda_{reg}^d$ and $\det(\Sigma_M) \le (\lambda + \frac{M}{d})^d$ (see proof of lemma 11 in (Abbasi-Yadkori et al., 2011a)). Every time the policy changes the determinant of Σ_m at least doubles. Let K denote the number of times the policy is updated. By induction,

$$\left(\lambda_{reg} + \frac{M}{d}\right)^d \ge \det(\Sigma_M) \ge 2^K \det(\Sigma_1) \ge 2^K \lambda_{reg}^d$$
(153)

Solving for K concludes.

H Additional Experiments and Information

The Yahoo! dataset is available freely for research purposes through Yahoo! Webscope. Use of the dataset required accepting an agreement not to share the original in a way that the dataset could be reconstructed. The dataset is available at the following link:

https://webscope.sandbox.yahoo.com/catalog.php?datatype=c

The data consists entirely of numerical feature vectors and does not contain any identifiable or offensive information. To run the experiments, we used a standard Amazon Web Services EC2 c5.xlarge instance with 4 vCPUs and 8gb of memory.

For the subsampling to create 300-dimensional feature vectors, we selected the following 0-indexed coordinates to include out of full 700. These coordinates were chosen randomly by sampling with replacement. The specific indices that were used are in the supplementary material.

H.1 Additional Plots

In addition to the three choices of regularization shown in Figure 3 for the real-world dataset, we ran additional more extreme values, but omitted them for clarity in the plot. In Figure 4, we see the same algorithms plotted with both large values of regularization (≥ 1) and small values of regularization (≤ 1).

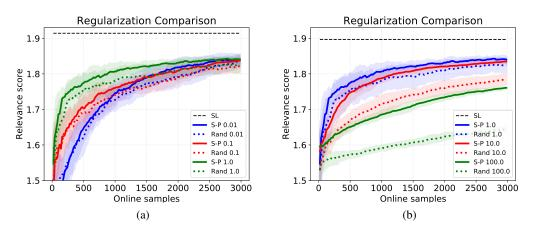


Figure 4: The left figure shows the sampler-planner (S-P) compared to the random algorithm with small regularization $\lambda \in \{0.01, 0.1, 1.0\}$. The right shows the same for $\lambda \in \{1.0, 10.0, 100.0\}$.