# Inverse Contextual Bandits: Learning How Behavior Evolves over Time

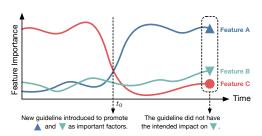
Alihan Hüyük<sup>\*1</sup> Daniel Jarrett<sup>\*1</sup> Mihaela van der Schaar<sup>12</sup>

### Abstract

Understanding a decision-maker's priorities by observing their behavior is critical for transparency and accountability in decision processessuch as in healthcare. Though conventional approaches to policy learning almost invariably assume stationarity in behavior, this is hardly true in practice: Medical practice is constantly evolving as clinical professionals fine-tune their knowledge over time. For instance, as the medical community's understanding of organ transplantations has progressed over the years, a pertinent question is: How have actual organ allocation policies been evolving? To give an answer, we desire a policy learning method that provides interpretable representations of decision-making, in particular capturing an agent's non-stationary knowledge of the world, as well as operating in an offline manner. First, we model the evolving behavior of decision-makers in terms of contextual bandits, and formalize the problem of Inverse Contextual Bandits (ICB). Second, we propose two concrete algorithms as solutions, learning parametric and nonparametric representations of an agent's behavior. Finally, using both real and simulated data for liver transplantations, we illustrate the applicability and explainability of our method, as well as benchmarking and validating its accuracy.

### 1. Introduction

Modeling decision-making policies is a central concern in computational and behavioral science, with key applications in healthcare [1], economics [2], and cognition [3]. The business of *policy learning* is to determine an agent's decision-making policy given observations of their behavior.



*Figure 1. Evaluating Impact of Policies via ICB.* Policy-makers introduce a new clinical guideline to promote Features A and B as main factors of consideration in making a certain decision, while previously, clinicians relied on Feature C instead. The new guideline succeeds at establishing Feature A as such but not Feature B. Using, ICB we can infer how the importance of these features have evolved over time and observe quantitatively that Feature B indeed did not gain importance despite the original intentions. Now, the policy-makers can revise their guideline accordingly.

Typically, the objective is either to replicate the behavior of some demonstrator (cf. "imitation learning") [4, 5], or to match their performance on the basis of some reward function (cf. "apprenticeship learning") [6, 7]. However, equally important is the pursuit of "descriptive modeling" [8, 9]—that is, of learning interpretable parameterizations of behavior for auditing, quantifying, and understanding decision-making policies. For instance, recent work has studied representing behaviors in terms of rules [10], goals [11], intentions [12], preferences [13], subjective dynamics [14], as well as counterfactual outcomes [15].

Evolving Behaviors In this work, we ask a novel descriptive question: How has the observed behavior changed over time? While conventional approaches to policy learning almost invariably assume that decision-making agents are stationary, this is rarely the case in practice: In many settings, behaviors evolve constantly as decision-makers learn more about their environment and adjust their policies accordingly. In fact, disseminating new knowledge from medical research into actual clinical practice is itself a major endeavor in healthcare [16, 17, 18]. This research question is new: While capturing "variation in practice" in observed data has been studied in the context of demonstrations containing mixed policies [19, 20], multiple tasks [21, 22], and subgroup-/patient-specific preferences [8], little work has attempted to capture variation in practice over time as an agent's knowledge of the world evolves.

<sup>&</sup>lt;sup>\*</sup>Equal contribution <sup>1</sup>Department of Applied Mathematics and Theoretical Physics, University of Cambridge, UK <sup>2</sup>Department of Electrical Engineering, University of California, Los Angeles, USA. Correspondence to: Alihan Hüyük <ah2075@cam.ac.uk>.

Proceedings of the 39<sup>th</sup> International Conference on Machine Learning, Baltimore, Maryland, USA, PMLR 162, 2022. Copyright 2022 by the author(s).

**Example (Organ Allocations)** As our core application, consider organ allocation practices for liver transplantations: In the medical community, our understanding of organ transplantations has changed numerous times over past decades [23, 24, 25]. Thus an immediate question lies in *how* actual organ allocation practices have changed over the years. Having a data-driven, quantitative, and—importantly—interpretable description of how practices have evolved is crucial: It would enable policy-makers to objectively evaluate if the policies they introduced have had the intended impact on practice; this would in turn play a substantial role in designing better policies going forward (see Figure 1) [8].

To tackle questions of this form, we desire a policy learning method that satisfies three key desiderata: It should provide an (i.) *interpretable* description of observed behavior. It should be able to capture an agent's (ii.) *non-stationary* knowledge of the world. It should operate in an (iii.) *offline* manner—since online experimentation is impossible in high-stakes environments such as healthcare.

Inverse Contextual Bandits To accomplish this, we first identify the organ allocation problem as a contextual bandits problem [26, 27, 28]: Given each arriving instance of patient and organ features (i.e., the context), an agent makes an allocation decision (i.e. the action), whence some measure of feedback is perceived (i.e., internal reward). Crucially, the environment (i.e., precisely, its reward dynamics) is unknown to the agent and must be actively learned, so the agent maintains beliefs about their environment (i.e., internal knowledge). Not only must an agent select actions that "exploit" the knowledge they have, but they must also select actions that "explore" the environment to update their knowledge. Thus the behavior of a learning agent is naturally modeled as a generalized bandit strategy-that is, how to take actions based on their knowledge, and how to update their knowledge based on the outcomes of their actions.

Now, the *forward* contextual bandits problem asks the (normative) question: Given an unknown environment, what is an effective bandit strategy that minimizes some notion of regret? By contrast, our focus here is instead on the opposite direction—that is, in formalizing and solving the problem of *Inverse Contextual Bandits* ("ICB"): We ask the (descriptive) question: Given demonstrated behavior from a decision-making agent, how has the agent's knowledge been evolving over time? Precisely, we wish to learn interpretable representations of generalized bandit strategies from the observable context-action pairs generated by those strategies—regardless of whether they are effective.

**Contributions** Our contributions are three-fold. In the sequel, we first formalize the ICB problem, identifying it with the data-driven objective of inferring an agent's internal reward function along with their internal trajectory of beliefs about the environment (Section 2). Second, we propose

two learning algorithms, imposing different specifications regarding the agent's behavioral strategy: The first parameterizes the agent's knowledge in terms of Bayesian updates, whereas the second makes the milder specification that the agent's behavior evolves smoothly over time (Section 3). Third, through both simulated and real-world data for liver transplantations, we illustrate how ICB can be applied as an investigative device for recovering and explaining the evolution of organ allocation practices over the years, as well as validating the accuracy of our algorithms (Section 5).

## 2. Inverse Contextual Bandits

**Preliminaries** Consider a *decision-making problem* of the form  $\mathbb{D} := (X, A, \mathcal{R}, \mathcal{T})$ , where X indicates the state space, A the action space,  $\mathcal{R} \in \Delta(\mathbb{R})^{X \times A}$  the reward dynamics, and  $\mathcal{T} \in \Delta(X)^{X \times A}$  the transition dynamics. At each time  $t \in \mathbb{Z}_+$ , the decision-making agent is presented with some state  $x_t \in X$  and decides to take an action  $a_t \in A$ , whence an immediate reward  $r_t \sim \mathcal{R}(x_t, a_t)$  is received, and a subsequent state  $x_{t+1} \sim \mathcal{T}(x_t, a_t)$  is presented. Let the *decision-making policy* employed by the agent be denoted  $\pi \in \Delta(A)^X$ , actions are sampled according to  $a_t \sim \pi(x_t)$ .

In the forward direction, given reward dynamics  $\mathcal{R}$  and transition dynamics  $\mathcal{T}$ , the *reinforcement learning* problem ("RL") deals with determining the optimal policy that maximizes some notion of expected cumulative rewards [29]:  $\pi_{\mathcal{R},\mathcal{T}}^* \coloneqq \operatorname{argmax}_{\pi \in \Delta(A)^X} \mathbb{E}_{\pi,\mathcal{R},\mathcal{T}} \sum_t r_t$ . In the opposite direction, given some observed behavior policy  $\pi_b$ and transition dynamics  $\mathcal{T}$ , the *inverse reinforcement learning* problem ("IRL") deals with determining the reward dynamics  $\mathcal{R}$  with respect to which  $\pi_b$  appears optimal. For instance, the classic max-margin approach seeks [30]:  $\mathcal{R}^* \coloneqq \operatorname{argmin}_{\mathcal{R}}(\max_{\pi} \mathbb{E}_{\pi,\mathcal{R},\mathcal{T}} \sum_t r_t - \mathbb{E}_{\pi_b,\mathcal{R},\mathcal{T}} \sum_t r_t).$ 

**Problems with No Dynamics Access** In conventional RL (and IRL), the decision-maker has unrestricted access to environment dynamics—either explicitly (i.e.,  $\mathcal{R}$ ,  $\mathcal{T}$  are simply *known* and used in computing the optimal policy), or implicitly (i.e., the agent may *interact* freely with the environment during training). In contrast, in our setting the agent has no such luxuries—not only are the dynamics not known to the agent, but neither do they enjoy a distinct sandboxed training phase prior to live deployment. Without such access, the agent must consider both the information they may gain when taking actions (cf. "exploration") and also the expected rewards due to those actions (cf. "exploitation"). Note that this property results in much more difficult learning problems—in both the forward and inverse directions (see Appendix B for a more detailed discussion).

Consider environments parameterized by *environment parameters*  $\rho \in P$ , such that the reward dynamics of an environment are given by  $\mathcal{R}_{\rho}$ , and the transition dynamics by  $\mathcal{T}_{\rho}$ .

Let  $\rho_{env}$  denote the true environment parameter, such that the actual rewards received by an agent are distributed as  $r_t \sim \mathcal{R}_{\rho_{env}}(x_t, a_t)$ , and the actual states encountered by the agent are distributed as  $x_{t+1} \sim \mathcal{T}_{\rho_{env}}(x_t, a_t)$ . Since  $\rho_{env}$  is unknown by the agent, they take actions on the basis of their beliefs about it; these beliefs are described by probability distributions  $\mathcal{P}_{\beta} \in \Delta(P)$  over environment parameters, and parameterized by *belief parameters*  $\beta \in B$ . For each time t, let  $\beta_t$  capture the agent's belief at the beginning of that step.

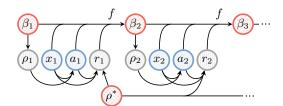
Each time step, the agent first samples an environment parameter  $\rho_t \sim \mathcal{P}_{\beta_t}$  according to their belief  $\beta_t$ , then takes an action according to  $\pi^*_{\mathcal{R}_{\rho_t},\mathcal{T}_{\rho_t}}$ , which is the optimal policy under the sampled environment parameter. This ensures that each action is taken with probability proportional to the probability with which the agent believes it to be optimal. Essentially, the agent's policy  $\pi_t$ at time t is induced by their belief  $\beta_t$  such that  $\pi_t(x)[a] = \pi_{\beta_t}(x)[a] \coloneqq \mathbb{E}_{\rho \sim \mathcal{P}_{\beta_t}}[\pi^*_{\mathcal{R}_{\rho},\mathcal{T}_{\rho}}(x)[a]]$ . After receiving a reward  $r_t$ , the agent updates their current belief parameter according to a (possibly-stochastic) *belief-update function*  $f \in \Delta(B)^{B \times X \times A \times \mathbb{R}}$ , such that  $\beta_{t+1} \sim f(\beta_t, x_t, a_t, r_t)$ . Together with the initial belief parameter  $\beta_1$ , the agent's belief at time t is a (possibly-stochastic) function of the history  $h_t = \{x_{1:t-1}, a_{1:t-1}, r_{1:t-1}\}$  defined recursively via f.

#### 2.1. Contextual Bandits Setting

In this work, we consider state transitions that occur independently of past states and actions. Due to this property, decisions can be made greedily without consideration of what future states may be, and yields a contextual bandits problem [26, 27, 28]. Note that this captures the organ allocation problem well: Distributions of newly arriving organs are largely independent of prior allocation decisions; in fact, transplantation and allocation policies are often modeled in bandit-like settings [31, 32, 33]. Formally:

**Definition 1 (Contextual Bandits)** Consider a decisionmaking problem  $\mathbb{D} := (X, A, \mathcal{R}, \mathcal{T})$ , where  $\mathcal{R}, \mathcal{T}$  are unknown to the agent. Let  $\mathcal{T}(x, a) = \mathcal{T}'$  for some  $\mathcal{T}' \in \Delta(X)$ , for all  $x \in X, a \in A$ , such that policies are greedy:  $\operatorname{supp}(\pi_t^*(x_t)) = \operatorname{argmax}_{a_t \in A} \bar{\mathcal{R}}_{\rho_t}(x_t, a_t)$ , where  $\bar{\mathcal{R}}_{\rho}(x, a) := \mathbb{E}_{r \sim \mathcal{R}_{\rho}(x, a)}[r]$  indicates the mean reward function, and ties are broken arbitrarily. Given a space of environment parameterizations P, the *contextual bandits* problem is to design a space of belief parameterizations B, and to determine the optimal belief-update function  $f^* := \operatorname{argmax}_{f \in \Delta(B)^{B \times X \times A \times \mathbb{R}}} \sum_t \mathbb{E}_{f, \pi_{\beta_t}, \mathcal{R}, \mathcal{T}}[r_t].$ 

Now, suppose that an agent follows a bandit-type policy for T time steps; this would generate an *observational dataset* of contexts and actions  $\mathcal{D} := \{\boldsymbol{x}_{1:T}, \boldsymbol{a}_{1:T}\}$  (adhering to the contextual bandits literature, we refer to states as "contexts" hereafter). But since rewards  $r_t$  and beliefs  $\beta_t$  are quantities *internal* to the decision-maker, we assume that they are not



*Figure 2. Graphical Model for ICB.* We aim to infer the quantities in red (dotted) give the quantities in blue (solid) ones.

part of the observational dataset: The former represents the agent's preferences over outcomes after observing contexts and taking actions, which is not explicitly observable; likewise, the latter represents the agent's beliefs about what kinds of outcomes their actions result in, which is also not explicitly observable. Thus we ask the novel question:

From the dataset D, can we infer the true environment parameter  $\rho_{env}$ , as well as the belief trajectory  $\beta_{1:T}$ ?

**Definition 2 (Inverse Contextual Bandits)** Consider again a contextual bandit problem  $\mathbb{D} := (X, A, \mathcal{R}, \mathcal{T})$ , and recall that dynamics  $\mathcal{R}, \mathcal{T}$  are unknown to the agent. Given an observational dataset  $\mathcal{D}$ , and parameter families P, Bfor environments and beliefs, the *inverse contextual bandits* problem ("ICB") is to determine the true environment parameter  $\rho_{env}$  and the belief parameters  $\beta_{1:T}$  (see Figure 2).

It is important to observe that the novelty here is general that is, in posing the "inverse" question of how knowledge evolves over time. Focusing our attention on contextual bandits simply represents a specific choice of problem setting: In this first work on tackling the *inverse* problem in modeling non-stationary agents, it presents a more tractable problem for analysis, and is moreover especially suited for our motivating application in organ allocations. Note that in the bandit setting, the fact that transition dynamics are unknown to the agent is ultimately inconsequential due to greedy policies; we refer to  $\rho$  simply as "reward parameter" hereafter. We leave generalization to arbitrary transition dynamics  $\mathcal{T} \in \Delta(X)^{X \times A}$  to future work. Also note that ICB itself is not a bandit problem (see Appendix C).

**Remark 1 (Environment vs. State Beliefs)** When speaking of inferring "beliefs" here in our setting, we are referring to *environment beliefs*—that is, an agent's knowledge of the environment's rewards. It is important to distinguish this from *state beliefs* in partially-observed environments [34, 35]—that is, an agent's estimate of which latent state they are in. State beliefs are computed by an agent using their (known) environment parameters, whereas environment beliefs concern the environment's (unknown) parameters themselves. State beliefs can be easily inferred [36]: all factors that contribute to state-belief updates (i.e., observations and actions) are observable; on the other hand, environment beliefs are more technically challenging due to latent factors (i.e., internal rewards  $r_{1:T}$ ) that are never observable.

Formally, the *forward problem* of contextual bandits can be framed as a POMDP  $(S, A, \Omega, \tilde{\mathcal{T}}, \mathcal{O}, \tilde{\mathcal{R}})$ , where S := $X \times P, \ \Omega \coloneqq X \times \mathbb{R}$  with  $\mathbb{R}$  being the reward space,  $\tilde{\mathcal{T}}(x,\rho,a)[x',\rho'] \coloneqq \mathcal{T}(x,a)[x']\delta(\rho'-\rho)$  with  $\delta$  being the Dirac delta function,  $\mathcal{O}(x,\rho,a)[x',r] := \delta(x'-x)$  $\mathcal{R}_{\rho}(x,a)[r]$ , and  $\mathcal{R}(x,\rho,a) \coloneqq \bar{\mathcal{R}}_{\rho}(x,a)$ . Then, a forward agent would maintain beliefs  $b_t[x,\rho] := \mathcal{P}_{\beta_t}[\rho]$  updated according to some belief-update function f. However, now consider the inverse problem of inferring beliefs from observational data. In usual POMDPs (e.g., in [36]), this involves inferring  $\{b_t\}$  given a *complete* dataset  $\mathcal{D} = \{a_{1:T}, \omega_{1:T}\}$ of actions and emissions (and assuming f is Bayesian). But in the ICB problem, actually  $\boldsymbol{\omega}_{1:T} \coloneqq (\boldsymbol{x}_{1:T}, \boldsymbol{r}_{1:T})$  and we have no access to  $r_{1:T}$  at all. Hence, our learning problem involves inferring  $\{b_t\}$  given an *incomplete* dataset  $\mathcal{D} = \{ \boldsymbol{a}_{1:T}, \boldsymbol{\omega}_{1:T} \setminus \boldsymbol{r}_{1:T} \}$  of actions and incomplete emissions (and not necessarily assuming f is Bayesian). As such, tackling ICB with conventional IO-HMM inference methods is not possible either (see Appendix C).

**Remark 2 (Subjective vs. Objective Reward)** When speaking of learning what "rewards" an agent is optimizing, the novelty here that our objective refers to the full *belief trajectory*  $\beta_{1:T}$  of the agent. It is important to distinguish this from simply learning the *ground-truth parameter*  $\rho_{env}$  as in typical IRL. The ground-truth parameter is an objective quantity capturing the "prescriptive" notion of what the agent *ought to be* optimizing, whereas the belief trajectory is a subjective quantity capturing the "descriptive" notion of what the agent *appears to be* optimizing. Existing work in learning from non-stationary agents has focused solely on  $\rho_{env}$ , which is all that is required for apprenticeship [37, 38]. In contrast, for the goal of understanding behavior (and how it evolves), Definition 2 brings  $\beta_{1:T}$  to focus.

#### 3. Bayesian Inverse Contextual Bandits

We operate in the standard contextual bandits setting [26]: Consider a *d*-dimensional action space *A*, and suppose at each time *t* the agent observes a *k*-dimensional context  $x_t[a] \in \mathbb{R}^k$  for each possible action, thus the context space is given by  $X := \mathbb{R}^{d \times k}$ . Let the space of reward parameters be  $P := \mathbb{R}^k$ . Rewards are assumed linear with respect to contexts  $x_t$ , and normally-distributed with mean  $\overline{\mathcal{R}}_{\rho}(x, a) = \langle \rho, x[a] \rangle$  and known variance  $\sigma^2$ ; that is,  $\mathcal{R}_{\rho}(x, a) := \mathcal{N}(\langle \rho, x[a] \rangle, \sigma^2)$  with  $\mathcal{N}(\mu, \sigma^2)$  indicating the normal distribution with mean  $\mu$  and variance  $\sigma^2$ , and  $\langle \cdot, \cdot \rangle$ denoting the inner product. (Note that these assumptions can be relaxed later in Section 3.1 below.)

**Belief Updates** Before tackling a much more general case, we begin by modeling the agent's beliefs as Gaussian posteriors over  $\rho_{env}$ , and their belief-update function f as Bayesian updates. Formally, beliefs are described by the family of distributions  $\mathcal{P}_{\beta} := \mathcal{N}(\mu, \Sigma)$ , where

 $\beta := \{\mu, \Sigma\} \in \mathbb{R}^k \times \mathbb{R}^{k \times k}$ , and  $\mathcal{N}(\mu, \Sigma)$  is the multivariate Gaussian distribution with mean vector  $\mu$  and covariance matrix  $\Sigma$ . At each time t, given the posterior  $\beta_t = \{\mu_t, \Sigma_t\}$ —such that  $\rho_{\text{env}}|h_t \sim \mathcal{N}(\mu_t, \Sigma_t)$ —and the observation  $(x_t, a_t, r_t)$ , the belief-update  $f(\beta_t, x_t, a_t, r_t)$  is the Dirac delta centered at  $\beta_{t+1} = \{\mu_{t+1}, \Sigma_{t+1}\}$ , with:

$$\mu_{t+1} \coloneqq \Sigma_{t+1} \Big( \Sigma_t^{-1} \mu_t + \frac{1}{\sigma^2} r_t x_t[a_t] \Big)$$

$$\Sigma_{t+1} \coloneqq \Big( \Sigma_t^{-1} + \frac{1}{\sigma^2} x_t[a_t] x_t[a_t]^\mathsf{T} \Big)^{-1} .$$
(1)

Here, the initial belief  $\beta_1 = {\mu_1, \Sigma_1}$  represents the agent's (unknown) prior over  $\rho_{env}$ .

Finally, to facilitate Bayesian analysis, we consider softoptimal policies as usual (see e.g., [39]). Formally, instead of picking actions uniformly from  $\operatorname{argmax}_{a \in A} \bar{\mathcal{R}}_{\rho_t}(x_t, a_t)$ , they are chosen as follows:

$$\pi^*_{\mathcal{R}_{\rho_t}}(x_t)[a_t] \coloneqq e^{\alpha \bar{\mathcal{R}}_{\rho_t}(x_t, a_t)} / \sum_{a \in A} e^{\alpha \bar{\mathcal{R}}_{\rho_t}(x_t, a)} , \quad (2)$$

where  $\alpha \in \mathbb{R}_+$  adjusts the stochasticity of action selection  $(\alpha \to \infty$  recovers the hard-optimal case).

**Bayesian Learning** We propose an expectation-maximization (EM)-like algorithm that estimates the true reward parameter  $\rho_{env}$  and the initial belief parameter  $\beta_1$ , and samples the belief trajectory  $\beta_{2:T}$  in alternating steps. First, the joint distribution of all quantities of interest is:

$$\mathbb{P}(\rho_{\text{env}},\beta_{1},\boldsymbol{r}_{1:T},\boldsymbol{\rho}_{1:T},\mathcal{D}) = \mathbb{P}(\rho_{\text{env}},\beta_{1}) \\ \times \prod_{t=1}^{T} \mathbb{P}(x_{t}) \mathbb{P}(\rho_{t}|\beta_{t}) \mathbb{P}(a_{t}|x_{t},\rho_{t}) \mathbb{P}(r_{t}|\rho_{\text{env}},x_{t},a_{t}) .$$
<sup>(3)</sup>
$$\mathbb{P}_{\mathcal{F}_{t}}[\rho_{t}] \mathbb{P}_{\mathcal{F}_{t}}[\rho_{t}] \mathbb{P}_{\mathcal{F}_{t}}[\alpha_{t}] \mathbb{P}_{\mathcal{F}_{t}}[\alpha_{t}] \mathbb{P}(x_{t},\alpha_{t})[r_{t}] .$$

Note that since each belief parameter  $\beta_t$  is a deterministic function of the initial belief parameter  $\beta_1$  and the history  $h_t$ (cf. Equation 1), rewards  $r_{1:T-1}$  and belief parameters  $\beta_{2:T}$ are essentially interchangeable given the initial belief and context-action pairs  $\mathcal{D}$  (i.e., one is completely identified by the other). Then, starting with some initial estimates  $\hat{\rho}_{env}$  and  $\hat{\beta}_1$  for the true reward parameter and the initial belief parameter, we iteratively obtain better estimates by performing the following two steps:

• *Expectation step:* Compute the expected log-likelihood of  $\rho_{\text{env}}$ ,  $\beta_1$  given current estimates  $\hat{\rho}_{\text{env}}$ ,  $\hat{\beta}_1$ :

$$\mathcal{Q}(\rho_{\text{env}},\beta_{1};\hat{\rho}_{\text{env}},\hat{\beta}_{1}) \coloneqq \mathbb{E}_{\boldsymbol{r}_{1:T},\boldsymbol{\rho}_{1:T}|\hat{\rho}_{\text{env}},\hat{\beta}_{1},\mathcal{D}}[\log \mathbb{P}(\boldsymbol{r}_{1:T},\boldsymbol{\rho}_{1:T},\mathcal{D}|\rho_{\text{env}},\beta_{1})],$$
(4)

which we shall approximate by sampling reward values and reward parameters  $\{\boldsymbol{r}_{1:T}^{(i)}, \boldsymbol{\rho}_{1:T}^{(i)}\}_{i=1}^{N}$  from the distribution  $\mathbb{P}(\boldsymbol{r}_{1:T}, \boldsymbol{\rho}_{1:T} | \hat{\rho}_{\text{env}}, \hat{\beta}_{1}, \mathcal{D})$  using Markov chain Monte Carlo (MCMC) methods. • *Maximization step:* Compute new estimates  $\hat{\rho}'_{env}, \hat{\beta}'_1$  that yield an improved expected log-posterior:

$$\begin{aligned} &\mathcal{Q}(\hat{\rho}_{\text{env}}', \hat{\beta}_{1}'; \hat{\rho}_{\text{env}}, \hat{\beta}_{1}) + \log \mathbb{P}(\hat{\rho}_{\text{env}}, \hat{\beta}_{1}') \\ &> \mathcal{Q}(\hat{\rho}_{\text{env}}, \hat{\beta}_{1}; \hat{\rho}_{\text{env}}, \hat{\beta}_{1}) + \log \mathbb{P}(\hat{\rho}_{\text{env}}, \hat{\beta}_{1}) , \end{aligned} \tag{5}$$

which can be achieved using gradient-based methods.

Sampling Rewards and Reward Parameters Observe that reward values  $r_{1:T}$  are Gaussian-distributed when conditioned on reward parameters  $\rho_{1:T}$  (which means they can be sampled exactly conditioned on reward parameters):

**Lemma 1** Let  $\mathbf{r}_{1:T} = [r_1 \cdots r_T] \in \mathbb{R}^T$  and let  $X_t = (1/\sigma^2)[x_1[a_1] \cdots x_t[a_t] \mathbf{0}_{k,(T-t)}] \in \mathbb{R}^{k \times T}$ , where  $\mathbf{0}_{i,j}$  is the zero matrix with dimensions  $i \times j$ . Then we have that  $\mathbf{r}_{1:T}|\mathbf{\rho}_{1:T}, \hat{\rho}_{env}, \hat{\beta}_1, \mathcal{D} \sim \mathcal{N}(\tilde{\mu}, \tilde{\Sigma})$ , where

$$\tilde{\mu} \coloneqq \tilde{\Sigma} \left( X_T^{\mathsf{T}} \hat{\rho}_{\mathsf{env}} + \sum_{t=2}^T X_{t-1}^{\mathsf{T}} (\rho_t - \hat{\Sigma}_t \hat{\Sigma}_1^{-1} \hat{\mu}_1) \right)$$
  

$$\tilde{\Sigma} \coloneqq \left( \frac{1}{\sigma^2} I + \sum_{t=2}^T X_{t-1}^{\mathsf{T}} \hat{\Sigma}_t X_{t-1} \right)^{-1}.$$
(6)

*Proof.* All proofs can be found in Appendix F.

This motivates a Gibbs-like sampling procedure whereby samples from  $\mathbb{P}(\mathbf{r}_{1:T}, \boldsymbol{\rho}_{1:T} | \hat{\rho}_{env}, \hat{\beta}_1, \mathcal{D})$  are approximated by sampling  $\mathbf{r}_{1:T}$  and  $\boldsymbol{\rho}_{1:T}$  in an alternating fashion from their respective conditional distributions  $\mathbb{P}(\mathbf{r}_{1:T} | \boldsymbol{\rho}_{1:T}, \hat{\rho}_{env}, \hat{\beta}_1, \mathcal{D})$  and  $\mathbb{P}(\boldsymbol{\rho}_{1:T} | \mathbf{r}_{1:T}, \hat{\rho}_{env}, \hat{\beta}_1, \mathcal{D})$  instead. However, note that sampling reward parameters  $\boldsymbol{\rho}_{1:T}$  from its conditional is not as easy to perform exactly as sampling reward values  $\mathbf{r}_{1:T}$ . We achieve it by first observing that  $\rho_t$ 's are independent from each other conditioned on  $\mathbf{r}_{1:T}$ :

$$\mathbb{P}(\boldsymbol{\rho}_{1:T}|\boldsymbol{r}_{1:T}, \hat{\rho}_{\text{env}}, \hat{\beta}_1, \mathcal{D}) \propto \prod_{t=1}^T \mathbb{P}(\rho_t|\hat{\beta}_t) \mathbb{P}(a_t|x_t, \rho_t),$$
(7)

Then, we sample each  $\rho_t$  in turn by performing a single iteration of the Metropolis-Hastings algorithm using  $\mathcal{P}_{\hat{\beta}_t}$  as the proposal distribution. Algorithm 1 (Bayesian ICB) summarizes the overall procedure.

Algorithm 1 Bayesian ICB

1: **Parameters:** Parameters  $\sigma^2$  and  $\alpha$ , learning rate  $\eta \in \mathbb{R}_+$ 2: **Input:** Dataset  $\mathcal{D}$ , prior  $\mathbb{P}(\rho_{env}, \beta_1)$ 3: Initialize  $\hat{\rho}_{env}, \beta_1 \sim \mathbb{P}(\rho_{env}, \beta_1)$ 4: **loop** Initialize  $r_{1:T}^{(0)}$ ,  $\rho_{1:T}^{(0)}$ for  $i \in \{1, 2, ..., N\}$  do Sample  $r_{1:T}^{(i)} \sim \mathbb{P}(r_{1:T} | \rho_{1:T}^{(i-1)}, \hat{\rho}_{env}, \hat{\beta}_1, \mathcal{D})$  via Lemma 1 5: 6: 7: for  $t \in \{1, 2, ..., T\}$  do Sample  $\rho', \rho'' \sim \mathcal{P}_{\beta_t[\hat{\beta}_1, \boldsymbol{x}_{1:t-1}, \boldsymbol{a}_{1:t-1}, \boldsymbol{r}_{1:t-1}]}$ 8: 9:  $\begin{array}{l} p \leftarrow \min\{1, \mathbb{P}(a_t | x_t, \rho_t = \rho') / \mathbb{P}(a_t | x_t, \rho_t = \rho'')\}\\ \rho_t^{(i)} \leftarrow \rho' \text{ w.p. } p, \text{ and } \rho'' \text{ otherwise} \end{array}$ 10: 11: end for 12: 13: end for  $\bar{\mathcal{Q}}(\rho_{\text{env}},\beta_1) = \frac{1}{N} \sum_{i=1}^{N} \log \mathbb{P}(\boldsymbol{r}_{1:T}^{(i)}, \boldsymbol{\rho}_{1:T}^{(i)}, \mathcal{D} | \rho_{\text{env}}, \beta_1)$ 14: 15:  $\{\hat{\rho}_{\text{env}}, \hat{\beta}_1\} \leftarrow \{\hat{\rho}_{\text{env}}, \hat{\beta}_1\}$  $\begin{aligned} &+\eta [\nabla_{\{\rho_{\mathrm{env}},\beta_1\}} \bar{\mathcal{Q}}(\rho_{\mathrm{env}},\beta_1)]_{\{\rho_{\mathrm{env}},\beta_1\}=\{\hat{\rho}_{\mathrm{env}},\hat{\beta}_1\}} \\ &+\eta [\nabla_{\{\rho_{\mathrm{env}},\beta_1\}} \log \mathbb{P}(\rho_{\mathrm{env}},\beta_1)]_{\{\rho_{\mathrm{env}},\beta_1\}=\{\hat{\rho}_{\mathrm{env}},\hat{\beta}_1\}} \end{aligned}$ 16: end loop 17: **Output:**  $\hat{\rho}_{env}$ ,  $\{\boldsymbol{\beta}_{1:T}^{(i)} | \hat{\beta}_1, \boldsymbol{x}_{1:T}, \boldsymbol{a}_{1:T}, \boldsymbol{r}_{1:T}^{(i)}\}_{i=1}^N$ 

#### 3.1. Nonparametric Bayesian ICB

So far, we have modeled the learning procedure of the agent with Bayesian updates, and estimated the parameters that characterize their learning procedure (i.e., the true reward parameter  $\rho_{env}$  and the initial belief parameter  $\beta_1$ ). Clearly, this approach can be similarly applied to different parameterizations of the agent's behavior (e.g., using a UCB-based model, or a general function approximator for f). In this section, instead of imposing a particular type of belief-update, we take a nonparametric approach and regard the agent's beliefs  $\beta_{1:T}$  more generally as a random process. First, we establish a prior  $\mathbb{P}(\beta_{1:T})$  over that belief process, then describe a procedure to sample from the posterior  $\mathbb{P}(\beta_{1:T}|\mathcal{D})$ .

**Gaussian Process Prior** Different from above, now let the agent's beliefs be described by the family of distributions  $\mathcal{P}_{\beta} := \mathcal{N}(\beta, \Sigma_P)$  for  $\beta \in \mathbb{R}^k$ , where the covariance matrix  $\Sigma_P \in \mathbb{R}^{k \times k}$  controls the variability of reward parameters sampled from beliefs. Let  $\beta_{1:T} = [\beta_1 \cdots \beta_T] \in \mathbb{R}^{k \times T}$ ; here we consider a multivariate Gaussian process as prior over belief parameters  $\beta_{1:T}$ :

$$\operatorname{vec}(\boldsymbol{\beta}_{1:T}) \sim \mathcal{N}(\mathbf{0}, \Sigma_T \otimes \Sigma_B),$$
 (8)

where  $\otimes$  denotes the Kronecker product,  $\Sigma_T \in \mathbb{R}^{T \times T}$ controls the covariances between different time steps, and  $\Sigma_B \in \mathbb{R}^{k \times k}$  controls the covariances between different components of a given belief  $\beta_t$ . Although our methodology is applicable for any arbitrary  $\Sigma_T$ , we shall fix  $(\Sigma_T)_{ij} =$  $\min\{i, j\}$  so our prior becomes a multivariate Wiener process, and differences  $\delta_t := \beta_t - \beta_{t-1}$  between consecutive beliefs are independent and identically distributed according to  $\mathcal{N}(0, \Sigma_B)$ —that is  $\mathbb{P}(\delta_t) \propto \exp(-\frac{1}{2}\delta_T^T \Sigma_B^{-1} \delta_t)$ . Intuitively, this means our prior favors belief trajectories that vary smoothly over time, where differences between consecutive beliefs are probabilistically bounded by  $\Sigma_B$  (since larger changes in consecutive beliefs  $\beta_t$  and  $\beta_{t+1}$  are exponentially less likely in relation to  $\Sigma_B$ ).

**Sampling Beliefs from the Posterior** Having established a Gaussian process prior  $\mathbb{P}(\beta_{1:T})$ , observe that the posterior for  $\beta_{1:T}$  is still a Gaussian process when conditioned on the reward parameters  $\rho_{1:T}$ :

**Lemma 2** Let  $\boldsymbol{\rho}_{1:T} = [\rho_1 \cdots \rho_T] \in \mathbb{R}^{k \times T}$ . Then we have that  $\operatorname{vec}(\boldsymbol{\beta}_{1:T}) | \boldsymbol{\rho}_{1:T}, \mathcal{D} \sim \mathcal{N}(\tilde{\mu}, \tilde{\Sigma})$ , with

$$\tilde{\mu} \coloneqq \tilde{\Sigma} (I \otimes \Sigma_P)^{-1} \operatorname{vec}(\boldsymbol{\rho}_{1:T}) \\ \tilde{\Sigma} \coloneqq \left( (\Sigma_T \otimes \Sigma_B)^{-1} + (I \otimes \Sigma_P)^{-1} \right)^{-1} .$$
(9)

Therefore, similar to the parametric version of our algorithm, we can approximate samples from the posterior  $\mathbb{P}(\beta_{1:T}|\mathcal{D})$ by sampling  $\beta_{1:T}$  and  $\rho_{1:T}$  in an alternating fashion from their respective conditional distributions  $\mathbb{P}(\beta_{1:T}|\rho_{1:T}, \mathcal{D})$ and  $\mathbb{P}(\rho_{1:T}|\beta_{1:T}, \mathcal{D})$ , and discarding the samples for  $\rho_{1:T}$ . Likewise, we sample each  $\rho_t$  in turn by performing a single iteration of the Metropolis-Hastings algorithm. Algorithm 2 (Nonparametric Bayesian ICB) summarizes the overall sampling procedure. Note that unlike Algorithm 1, this nonparametric approach no longer imposes any restrictions whatsoever—e.g., linearity with respect to contexts, normal distribution about the mean—on the form of  $\mathcal{R}_{\rho}$  (see Appendix C for a discussion of differences between Algorithm 1 and 2).

Algorithm 2 Nonparametric Bayesian ICB1: Parameters: Covariance matrices  $\Sigma_P$  and  $\Sigma_B$ 2: Input: Dataset  $\mathcal{D}$ 3: Initialize  $\rho_{1:T}^{(0)}, \beta_{1:T}^{(0)}$ 4: for  $i \in \{1, 2, ..., N\}$  do5: Sample  $\beta_{1:T}^{(i)} \sim \mathbb{P}(\beta_{1:T} | \rho_{1:T}^{(i-1)}, \mathcal{D})$  via Lemma 26: for  $t \in \{1, 2, ..., T\}$  do7: Sample  $\rho', \rho'' \sim \mathcal{P}_{\beta_t^{(i)}}$ 8:  $p \leftarrow \min\{1, \mathbb{P}(a_t | x_t, \rho_t = \rho') / \mathbb{P}(a_t | x_t, \rho_t = \rho'')\}$ 9:  $\rho_t^{(i)} \leftarrow \rho'$  w.p. p, and  $\rho''$  otherwise10: end for11: end for12: Output:  $\{\beta_{1:T}^{(i)}\}_{i=1}^N$ 

### 4. Related Work

**Policy Learning** In modeling an agent's decision-making from their observed behavior, the overarching goal is often in *imitation learning* (i.e., to replicate their actions) or in *apprenticeship learning* (i.e., to match their performance). The former directly parameterizes imitation policies as black-box functions, typically based on behavioral cloning [40, 45, 46] or state-action distribution matching [47, 48, 49]. The latter takes the indirect approach of first inferring some reward function for which the agent's demonstrations are assumed to be optimal—and on the basis of which an apprentice policy is trained; this is often done via Bayesian [39, 50, 51] or max-ent [52, 53, 54] IRL. In contrast, our overarching goal is in *descriptive modeling* (i.e., to learn interpretable parameterizations for explaining observed behavior, see Appendix C for a detailed discussion on

our interpretability criteria) [8, 9]. For instance, recent work has represented policies in terms of human-understandable rules [10], goals [11], intentions [12], preferences [13, 55], subjective dynamics [14, 56], and counterfactuals [15].

Learning from Variation Precisely, we wish to understand how behavior has changed over time, especially relevant in healthcare as knowledge [23, 24, 25] and practices [16, 17, 18] continuously evolve. While variation in practice has been captured in policy learning from multimodal [19, 20], multi-task [21, 22], and compound-task [42, 57] demonstrations, little has sought to describe variation over time. Some research has explored IRL from nonstationary agents, using labeled data generated by agents performing specific policy updates over time [37, 38] or ranked post-hoc by an expert [43, 58]. However, all of these simply attempt to infer the optimal reward (viz. ground-truth  $\rho_{env}$ ) for the (prescriptive) goal of apprenticeship, revealing nothing about how the actual behavior has evolved (viz. trajectories  $\beta_{1:T}$  for the (descriptive) goal of understanding. The only close attempt has simply used change-point detection to allow inferring a sequence of optimal rewards as usual [44]. Most recently, [59] learns policies from non-stationary demonstrations but not in a reward-based form as in IRL.

**Bandits Setting** To the best of our knowledge, this is the first formal attempt at learning interpretable representations of non-stationary behavior. In formulating and solving this challenge of learning  $\beta_{1:T}$ , we have focused on the bandit setting [26, 27, 28]. Now, the general notion of an "inverse" bandit problem had been independently proposed by [60] and [61] as the bandit-based counterpart to apprenticeship from a learning agent [37, 38, 43, 58]. However, they both ignore the presence of contexts (viz. "non-contextual" bandits), and—more importantly—identical to the apprenticeship works above, they only attempt to infer the ground-truth reward  $\rho_{env}$ , without regard to the trajectory of evolution itself. Table 1 contextualizes ICB with respect to related works in learning from decision-making behavior.

Table 1. Comparison with Related Work. We aim to provide an [1] interpretable account (i.e. reward-based or white-box) of [2] nonstationary behavior (i.e. evolving over time) that explicitly captures the [3] trajectory of changes itself (i.e. the agent's knowledge) in a [4] stepwise fashion (i.e. versus batched intervals), and [5] shares information between consecutive estimates (i.e.  $\beta_t$ ,  $\beta_{t+1}$  are not independent).

Prob	elem Formulation	Axis of Variation	Learning Target	Interpretable Output <sup>1</sup>	Non-Station- ary Agent <sup>2</sup>	Trajectory of Changes <sup>3</sup>	Stepwise Evolution <sup>4</sup>	Information Sharing <sup>5</sup>	Examples
y ng	Imitation Learning	-	$\pi_b$	X	Х	-	-	-	[40]
Policy Learning	Apprenticeship Learning	-	$ ho^*$	1	×	-	-	-	[41]
	Interpretable Policy Learning	-	$\pi_b$	1	X	-	-	-	[14]
on	Multi-Modal Imitation	K clusters	$\{\pi_{b,k}\}$	X	X	-	-	-	[20]
P a	Compound-Task Learning	K sub-tasks	$\{\pi_k^*\}$	X	×	-	-	-	[42]
	Multi-Task Apprenticeship	K clusters	$\{\rho_k^*\}$	1	X	-	-	-	[22]
on me	Ranked Reward Extrapolation	N samples	$ ho^*$	1	1	Х	X	Х	[43]
Variation over Time	Inverse Soft Policy Improvement	M intervals	$ ho^*$	1	1	X	X	X	[37]
V <sup>2</sup>	Change-Points Reward Learning	M intervals	$\{\rho_m^*\}$	1	1	1	X	X	[44]
Inverse Contextual Bandits T tim		T time steps	$\rho^*, \{\beta_t\}$	1	1	1	1	1	(Ours)

## **5. Illustrative Examples**

Three aspects of our approach deserve empirical demonstration, and we shall highlight them in turn:

- *Explainability*: ICB should help us understand how medical practice has changed over the years, which is our primary motivation in developing ICB.
- *Belief Accuracy*: ICB should recover accurate beliefs in a robust manner across a variety of learning agents without being sensitive to the underlying learning procedure.
- *Reward Accuracy:* ICB should recover accurate groundtruth reward parameters in a similarly robust manner and "extrapolate beyond" suboptimal demonstrations.

**Decision Environments** We consider data from the Organ Procurement & Transplantation Network ("OPTN") as of Dec. 4, 2020, which consists of patients registered for liver transplantation from 1995 to 2020 [62]. We are interested in the decision-making problem of matching organs that become available with patients who are waiting for a transplantation. For each decision, the action space  $A_t$  consists of patients who were in the waitlist at the time of an organ's arrival t, while the context  $x_t[a]$  for each patient  $a \in A_t$ includes the features of both the organ and the patient. We consider k = 8 features: {ABO mismatch, age, creatinine, dialysis, INR, life support, bilirubin, weight difference}. Appendix A discusses our feedback model in more detail.

In addition to the OPTN dataset, to better validate the performance of our method in a more controlled manner, we also devise a semi-synthetic decision environment, where the features  $\{x_t[a]\}_{a \in A_t}$  of potential organ-patient pairs are taken from the OPTN dataset, but the organs are matched with a final patient  $a_t \in A_t$  for transplantation according to the policies of a variety of simulated learning agents. We determine the ground-truth reward parameter  $\rho_{env}$  of this semi-synthetic environment by performing ordinary linear regression over the survival time of patients who actually underwent a transplantation.

**Learning Agents** For the semi-synthetic experiments, we generate observational datasets by employing the following simulated agents, which includes a stationary agent as well as six (non-stationary) learning agents:

- *Stationary*: The agent knows the ground-truth  $\rho_{env}$  and takes actions accordingly (i.e.,  $\rho_t = \rho_{env}$  for all t).
- *Sampling*: The agent employs the posterior sampling-based bandit strategy proposed in [26] (cf. Equation 1).
- *Optimistic*: The agent selects actions based on optimistic estimates of their rewards; this is LinUCB in [27].
- *Greedy*: The agent only exploits their knowledge greedily and does not explore their environment effectively.
- *Stepping*: The agent first explores the environment with uniform preferences until some time *t*<sup>\*</sup>, whence they learn the

ground-truth reward parameter  $\rho_{env}$  and immediately begin taking actions accordingly. In healthcare, stepping behavior like this may occur when new guidelines are introduced.

- *Linear*: The agent learns the true reward parameter  $\rho_{env}$  in a linear fashion, starting with uniform preferences.
- *Regressing*: The agent first acquires the ground-truth reward parameter  $\rho_{env}$  gradually until some time  $t^*$ , at which point they begin to regress while retaining some amount of knowledge. This is a particularly challenging setting because the regressing agent's behavior does not improve monotonically.


**Benchmark Algorithms** We consider all the applicable algorithms in the literature as well as our algorithms Bayesian ICB (**B-ICB**) and Nonparametric Bayesian ICB (**NB-ICB**):

- B-IRL [39]: This is the classic Bayesian inverse reinforcement learning algorithm that has been widely applied to a variety of problem settings [50, 63, 64]. As usual, it assumes 
   ρ<sub>t</sub> = ρ<sub>env</sub> for all t ∈ {1,...,T}.
- *M*-fold-IRL: This runs a copy of Bayesian IRL for each of *M* equal-sized intervals in the dataset. Note that setting M = T is equivalent to assuming that beliefs over time are completely independent from each other.
- **CP-IRL** [44]: This recently-proposed method runs *M* copies of Bayesian IRL as well but it employs a change-point detection algorithm to learn best places to divide the dataset (hence referred to as "CP"-IRL).
- **I-SPI** [37]: This recently-proposed method assumes the agent updates their behavioral policy via "soft policy improvements", which can be "inverted" to recover  $\rho_{env}$  (hence referred to as inverse "SPI"). In our setting, this is equivalent to assuming the agent is less stochastic over time (i.e., larger values of  $\alpha$ ). However, I-SPI only recovers the ground-truth  $\rho_{env}$ , and does not provide any estimate for belief trajectories.
- **T-REX** [43]: This recently-proposed method learns  $\rho_{env}$  using rankings between context-action pairs; absent explicit rankings, it assumes that pairs encountered later in time are preferred over earlier ones (i.e.,  $(x_t, a_t) \prec (x_{t'}, a_{t'})$  if t < t'). Like I-SPI, T-REX only infers  $\rho_{env}$ , not beliefs.

In addition to these benchmark algorithms, as a baseline we also report the performance of simply estimating all preferences to be uniform—that is,  $\hat{\rho}_{env} = \hat{\rho}_t = -1/k$ (**Baseline**). Details regarding both the learning agents and the benchmark algorithms can be found in Appendix D.<sup>1</sup>

**Explainability** First, we direct attention to the potential utility of ICB as an *investigative device* for auditing and quantifying behaviors as they evolve. We use NB-ICB to estimate belief parameters  $\{\beta_t = \mathbb{E}[\rho_t]\}_{t=1}^T$  for liver transplantations in the OPTN dataset. Since the agent's rewards are linear combinations of features weighted per their belief parameters, we may naturally interpret the normalized belief parameters  $|\beta_t(i)| / \sum_{j=1}^k |\beta_t(j)|$  as the *relative importance* of each feature  $i \in \{1, \ldots, k\}$ . Figure 3 shows the relative importances of all eight features in 2000 and 2010,

<sup>&</sup>lt;sup>1</sup>Code to replicate our main results is made available at https: //github.com/alihanhyk/invconban and https:// github.com/vanderschaarlab/invconban.



(a) Feature Importances in 2000 (b) Feature Importances in 2010

*Figure 3. Relative Feature Importances in 2000 and 2010.* INR gains significant importance—despite being the least important feature initially—with the introduction of MELD in 2002.




Figure 4. Relative Feature Importances over Time for Creatinine, INR, and Bilirubin. Significant changes in behavior have generally coincided with the important events surrounding guidance on liver allocation policies [66] (note that these were unknown to ICB).

and Figure 4 shows the importance of creatinine, INR, and bilirubin—components considered in the MELD (Model for End-stage Liver Disease) score, a scoring system for assessing the severity of chronic liver disease [65]. Empirically, three observations immediately stand out: First, INR and creatinine appear to have gained significant importance over the 2000s, despite being the least important features in 2000. Second, their importances appear to have subsequently decreased towards the end of the decade. Third, since 2015 their importances appear to have steadily increased again.

Interestingly, we can actually verify that these findings are perfectly consistent with the medical environments of their respective time periods. First, the MELD scoring system itself was introduced in 2002, which-using INR and creatinine as their most heavily weighted components-explains the rise in importance of those features in the 2000s. More specifically, not only these factors are weighted positively as in MELD but also their weights evolve in a direction that is consistent with the introduction of MELD (i.e., they are weighted more and more positively over time). Second, over time there was an increase in the usage of MELD exception points (i.e., patients getting prioritized for special conditions like hepatocellular carcinoma, which are not directly reflected in their laboratory MELD scores), which explains the decrease in relative importance for such MELD components. Third, 2015 saw the introduction of an official cap on the use of MELD exception points (e.g., limited at 34 for hepatocellular carcinoma), which is consistent with the subsequent increase in relative importance of those features.

Figure 4 also plots important historical events that happened regarding liver allocation policies [66]. Of course, ICB has

*Table 2. Mean Error of Belief Estimates.* B-ICB and NB-ICB are best across all types of agents. Note that I-SPI and T-REX are not applicable as they do not estimate belief trajectories. Standard error for is given in parentheses (for five runs).

	Learning Agent							
Algorithm	Stationary	Sampling	Optimistic	Greedy	Stepping	Linear	Regressing	
Baseline	0.477 (.00)	0.395 (.03)	0.391 (.03)	0.385 (.02)	0.238 (.00)	0.238 (.00)	0.238 (.00	
B-IRL	0.252 (.24)	0.206 (.09)	0.241 (.19)	0.248 (.20)	0.262 (.02)	0.165 (.01)	0.154 (.01	
5-fold IRL	0.294 (.04)	0.369 (.07)	0.313 (.04)	0.310 (.03)	0.333 (.04)	0.289 (.03)	0.292 (.07	
10-fold IRL	0.424 (.01)	0.407 (.06)	0.401 (.06)	0.399 (.05)	0.398 (.02)	0.386 (.01)	0.388 (.04	
T-fold IRL	1.168 (.01)	1.134 (.02)	1.140 (.01)	1.135 (.01)	1.117 (.01)	1.103 (.01)	1.105 (.01	
5-fold CP-IRL	0.272 (.04)	0.334 (.03)	0.280 (.02)	0.277 (.02)	0.294 (.04)	0.282 (.02)	0.278 (.01	
10-fold CP-IRL	0.409 (.03)	0.462 (.07)	0.388 (.05)	0.384 (.05)	0.374 (.04)	0.376 (.04)	0.401 (.03	
B-ICB	0.120 (.03)	0.140 (.01)	0.121 (.01)	0.120 (.01)	0.234 (.01)	0.153 (.01)	0.147 (.02	
NB-ICB	0.201 (.02)	0.178 (.01)	0.152 (.04)	0.149 (.03)	0.150 (.01)	0.134 (.01)	0.140 (.01	

Table 3. Mean Error of Ground-Truth Reward Estimates. B-ICB is best across all types of agents. *M*-fold IRL, CP-IRL, and NB-ICB are not applicable as they do not estimate  $\rho_{env}$ . Standard error is given in parantheses (for five runs).

	Learning Agent							
Algorithm	Stationary	Sampling	Optimistic	Greedy	Stepping	Linear	Regressing	
Baseline	0.477 (.00)	0.477 (.00)	0.477 (.00)	0.477 (.00)	0.477 (.00)	0.477 (.00)	0.477 (.00)	
B-IRL	0.252 (.24)	0.224 (.11)	0.258 (.16)	0.266 (.18)	0.237 (.03)	0.266 (.02)	0.251 (.02)	
I-SPI	0.231 (.21)	0.206 (.09)	0.276 (.20)	0.263 (.18)	0.237 (.03)	0.266 (.02)	0.250 (.02)	
T-REX	1.482 (.06)	1.463 (.06)	1.480 (.05)	1.479 (.06)	1.447 (.08)	1.428 (.08)	1.438 (.98)	
B-ICB	0.121 (.03)	0.149 (.05)	0.148 (.03)	0.141 (.04)	0.161 (.02)	0.225 (.02)	0.246 (.02)	

no knowledge of these events during training, so any apparent changes in behavior in the figure are discovered solely on the basis of organ-patient matching data in the OPTN dataset. Intriguingly, the importance of bilirubin appears to have not increased until 2008, instead of earlier when the MELD score was first introduced. Now, there are possible clinical explanations for this: For instance, bilirubin is not weighted as heavily as other features when computing MELD scores, so their importance may not have been apparent until the later years, when patients generally became much sicker (with higher MELD scores overall). In any case, however, the point here is precisely that ICB is an investigative device that allows introspectively describing how policies have changed in this manner-such that notable phenomena may be duly investigated with a datadriven starting point (see Appendix C for a discussion on how to interpret behavior with ICB).

Belief Accuracy Since it is not possible to compare the belief parameters of different algorithms directly, we define  $\|\mathbb{E}_{\rho \sim \mathcal{P}_{\beta_t}}[\rho] - \mathbb{E}_{\rho \sim \mathcal{P}_{\hat{\beta}_t}}[\rho]\|_1$  as the error of belief estimate  $\hat{\beta}_t$ at time t. Then, Table 2 shows the mean error of belief estimates learned by various algorithms in our semi-synthetic environment. As we would expect, B-ICB performs the best for the Sampling, Optimistic, and Greedy agents-which learn via Bayesian updates-while NB-ICB-which is more flexible in terms how it models belief trajectories-performs the best for the Stepping, Linear, and Regressing agents. Interestingly, we also observe that both M-fold IRL and CP-IRL perform worse than vanilla IRL. This could be due to the fact that-in both algorithms-the estimates for each interval are trained with fewer data points and independently from the other intervals; that is, there is no *information* sharing and potential similarities between adjacent intervals

are disregarded. In contrast, both B-ICB and NB-ICB formalize some relationship between beliefs at different time steps (viz. Equations 1 and 8); under either formulation, beliefs at different time steps are never independent from each other. Finally, it is worth noting that NB-ICB is capable of capturing the sudden change in the Stepping agent's behavior despite assuming "smoothly" evolving beliefs (see Appendix A for an additional example). More experiments that evaluate belief accuracy can be found in Appendix E.

**Reward Accuracy** Defining  $\|\rho_{env} - \hat{\rho}_{env}\|_1$  as the error in estimating the ground-truth parameter  $\rho_{env}$ , Table 3 shows the mean error for various algorithms. B-ICB performs the best; this shows that not only can it recover (subjective) descriptors of how the agent appears to be behaving over time, but can also infer the (objective) prescriptor of how the agent ought to be behaving ideally. That is, B-ICB can also "extrapolate beyond" suboptimal demonstrations to infer the ground-truth reward. Interestingly, T-REX completely fails: This is because in the contextual bandits setting, it effectively assumes later context-action pairs (i.e., generated by a better policy) on average earn larger rewards than earlier ones (i.e., generated by a worse policy)-but this ignores the stochastic arrival of contexts themselves, which (in contextual bandits) is independent of the policy! For instance, sicker patients at a later time may always yield worse outcomes, no matter how much better the allocation policy has become. Appendix A discusses in much more detail why existing methods fail in the ICB setting.

### 6. Conclusion

We motivated the importance of learning interpretable representations of non-stationary behavior, formalized the problem of inferring belief trajectories from data, and proposed concrete algorithms with demonstrated advantages in explainability and accuracy over existing methods. Two points deserve brief comment in closing. First, we focused on contextual bandits; while this encapsulates a large class of applications, future work may investigate generalizing this approach to environments with arbitrary transition dynamics. Second, it is crucial to keep in mind that ICB does not claim to identify the real intentions of an agent; humans are complex, and rationality is bounded. What it does do, is to provide an interpretable explanation of how an agent is *effectively* behaving, offering a quantitative yardstick by which to investigate hypotheses and understand behavior.

## Acknowledgements

This work was supported by the US Office of Naval Research, Alzheimer's Research UK, The Alan Turing Institute under the EPSRC grant EP/N510129/1, and the National Science Foundation under grant numbers 1407712, 1462245, 1524417, 1533983, and 1722516. Our experiments are based on the liver transplant data from OPTN, which was supported in part by Health Resources and Services Administration contract HHSH250-2019-00001C.

### References

- A. Li, S. Jin, L. Zhang, and Y. Jia, "A sequential decision-theoretic model for medical diagnostic system," *Technol. Healthcare*, vol. 23, no. 1, pp. 37–42, 2015.
- [2] J. A. Clithero, "Response times in economics: Looking through the lens of sequential sampling models," *J. Econ. Psychol.*, vol. 69, pp. 61–86, 2018.
- [3] J. Drugowitsch, R. Moreno-Bote, and A. Pouget, "Relation between belief and performance in perceptual decision making," *PLOS ONE*, vol. 9, no. 5, 2014.
- [4] M. Bain and C. Sammut, "A framework for behavioural cloning," *Mach. Intell.*, vol. 15, pp. 103–129, 1996.
- [5] J. Ho and S. Ermon, "Generative adversarial imitation learning," in *Proc. 30th Conf. Neural Inf. Process. Syst.*, 2016.
- [6] P. Abbeel and A. Y. Ng, "Apprenticeship learning via inverse reinforcement learning," in *Proc. 21st Int. Conf. Mach. Learn.*, 2004.
- [7] D. S. Brown, R. Coleman, R. Srinivasan, and S. Niekum, "Safe imitation learning via fast Bayesian reward inference from preferences," in *Proc. 37th Int. Conf. Mach. Learn.*), 2020.
- [8] D. Jarrett, A. Hüyük, and M. van der Schaar, "Inverse decision modeling: Learning interpretable representations of behavior," in *Proc. 38th Int. Conf. Mach. Learn.*, 2021.
- [9] T. Bewley, "Am I building a white box agent or interpreting a black box agent?" arXiv preprint arXiv:2007.01187, 2020.
- [10] T. Bewley, J. Lawry, and A. Richards, "Modelling agent policies with interpretable imitation learning," in *TAILOR Workshop at ECAI*, 2020.
- [11] T. Zhi-Xuan, J. L. Mann, T. Silver, J. B. Tenenbaum, and V. K. Mansinghka, "Online Bayesian goal inference for boundedly-rational planning agents," in *Proc.* 24th Conf. Neural Inf. Process. Syst., 2020.
- [12] H. Yau, C. Russell, and S. Hadfield, "What did you think would happen? Explaining agent behaviour through intended outcomes," in *ICML Workshop on Extending Explainable AI*, 2020.

- [13] D. Jarrett and M. van der Schaar, "Inverse active sensing: Modeling and understanding timely decisionmaking," in *Proc. 37th Int. Conf. Mach. Learn.*, 2020.
- [14] A. Hüyük, D. Jarrett, C. Tekin, and M. van der Schaar, "Explaining by imitating: Understanding decisions by interpretable policy learning," *Proc. 9th Int. Conf. Learn. Representations*, 2021.
- [15] I. Bica, D. Jarrett, A. Hüyük, and M. van der Schaar, "Learning what-if explanations for sequential decisionmaking," *Proc. 9th Int. Conf. Learn. Representations*, 2021.
- [16] J. M. Grimshaw and I. T. Russell, "Achieving health gain through clinical guidelines II: Ensuring guidelines change medical practice," *Qual. Health Care*, vol. 3, no. 1, pp. 45–52, 1994.
- [17] R. Foy, G. MacLennan, J. Grimshaw, G. Penney, M. Campbell, and R. Grol, "Attributes of clinical recommendations that influence change in practice following audit and feedback," *J. Clin. Epidemiology*, vol. 55, no. 7, pp. 717–722, 2002.
- [18] E. H. Bradley, M. Schlesinger, T. R. Webster, D. Baker, and S. K. Inouye, "Translating research into clinical practice: Making change happen," *J. Amer. Geriatrics Soc.*, vol. 52, no. 11, pp. 1875–1882, 2004.
- [19] Z. Wang, J. Merel, S. Reed, G. Wayne, N. de Freitas, and N. Heess, "Robust imitation of diverse behaviors," in *Proc. 31st Conf. Neural Inf. Process. Syst.*, 2017.
- [20] F.-I. Hsiao, J.-H. Kuo, and M. Sun, "Learning a multimodal policy via imitating demonstrations with mixed behaviors," in *Proc. 32nd Conf. Neural Inf. Process. Syst.*, 2018.
- [21] M. Babes, V. Marivate, and M. L. Littman, "Apprenticeship learning about multiple intentions," in *Proc.* 28th Int. Conf. Mach. Learn., 2011.
- [22] G. Ramponi, A. Likmeta, A. M. Metelli, A. Tirinzoni, and M. Restelli, "Truly batch model-free inverse reinforcement learning about multiple intentions," in *Proc.* 23rd Int. Conf. Artif. Intell. Statist., 2020.
- [23] T. E. Starzl, S. Iwatsuki, D. H. van Thiel, J. C. Gartner, B. J. Zitelli, J. J. Malatack, R. R. Schade, B. W. Shaw Jr., T. R. Hakala, J. T. Rosenthal, and K. A. Porter, "Evolution of liver transplantation," *Hepatology*, vol. 2, no. 5, pp. 614S–636S, 1982.
- [24] R. Adam, P. McMaster, J. G. O'Grady, D. Castaing, J. L. Klempnauer, N. Jamieson, P. Neuhaus, J. Lerut, M. Salizzoni, S. Pollard, and F. Muhlbacher, "Evolution of liver transplantation in Europe: Report of the

European Liver Transplant Registry," *Liver Transplantation*, vol. 9, no. 12, pp. 1231–1243, 2003.

- [25] R. Adam, V. Karam, V. Delvart, J. O'Grady, D. Mirza, J. Klempnauer, D. Castaing, P. Neuhaus, N. Jamieson, M. Salizzoni, and S. Pollard, "Evolution of indications and results of liver transplantation in Europe. A report from the European Liver Transplant Registery (eltr)," *J. Hepatology*, vol. 57, no. 3, pp. 675–688, 2012.
- [26] S. Agrawal and N. Goyal, "Thompson sampling for contextual bandits with linear payoffs," in *Proc. 30th Int. Conf. Mach. Learn.*, 2013, pp. 127–135.
- [27] W. Chu, L. Li, L. Reyzin, and R. Schapire, "Contextual bandits with linear payoff functions," in *Proc. 14th Conf. Artif. Intell. Statis.*, 2011.
- [28] L. Li, W. Chu, J. Langford, and R. E. Schapire, "A contextual-bandit approach to personalized news article recommendation," in *Proc. 19th Int. Conf. World Wide Web*, 2010.
- [29] R. S. Sutton and A. G. Barto, *Reinforcement Learning: An Introduction.* MIT press, 2018.
- [30] A. Y. Ng, S. J. Russell *et al.*, "Algorithms for inverse reinforcement learning," *Proc. 17th Proc. Int. Conf. Mach. Learn.*, 2000.
- [31] Y. S. Tang, A. A. Scheller-Wolf, and S. R. Tayur, "Generalized bandits with learning and queueing in split liver transplantation," *Social Sci. Res. Netw.*, 2021.
- [32] J. Berrevoets, J. Jordon, I. Bica, A. Gimson, and M. van der Schaar, "OrganITE: Optimal transplant donor organ offering using an individual treatment effect," in *Proc. 24th Conf. Neural Inf. Process. Syst.*, 2020.
- [33] Y. Qin, F. Imrie, A. Hüyük, D. Jarrett, A. E. Gimson, and M. van der Schaar, "Closing the loop in medical decision support by understanding clinical decisionmaking: A case study on organ transplantation," in *Proc. 35th Conf. Neural Inf. Process. Syst.*, 2021.
- [34] J. Pineau, G. Gordon, S. Thrun *et al.*, "Point-based value iteration: An anytime algorithm for pomdps," in *Proc. 18th Int. Joint Conf. Artif. Intell.*, 2003.
- [35] H. Kurniawati, D. Hsu, and W. S. Lee, "Sarsop: Efficient point-based pomdp planning by approximating optimally reachable belief spaces," *Robot.: Sci. Syst.*, 2008.
- [36] J. Choi and K.-E. Kim, "Inverse reinforcement learning in partially observable environments," J. Mach. Learn. Res., vol. 12, pp. 691–730, 2011.

- [37] A. Jacq, M. Geist, A. Paiva, and O. Pietquin, "Learning from a learner," in *Proc. 36th Int. Conf. Mach. Learn.*, 2019.
- [38] G. Ramponi, G. Drappo, and M. Restelli, "Inverse reinforcement learning from a gradient-based learner," *arXiv preprint arXiv:2007.07812*, 2020.
- [39] D. Ramachandran and E. Amir, "Bayesian inverse reinforcement learning," in *Proc. 20th Int. Joint Conf. Artif. Intell.*, 2007.
- [40] B. Piot, M. Geist, and O. Pietquin, "Boosted and reward-regularized classification for apprenticeship learning," in *Proc. 13th Int. Conf. Auton. Agents Multi*agent Syst., 2014.
- [41] D. Lee, S. Srinivasan, and F. Doshi-Velez, "Truly batch apprenticeship learning with deep successor features," in *Proc. 28th Int. Joint Conf. Artif. Intell.*, 2019.
- [42] S.-H. Lee and S.-W. Seo, "Learning compound tasks without task-specific knowledge via imitation and selfsupervised learning," in *Proc. 37th Int. Conf. Mach. Learn.*, 2020.
- [43] D. S. Brown, W. Goo, P. Nagarajan, and S. Niekum, "Extrapolating beyond suboptimal demonstrations via inverse reinforcement learning from observations," in *Proc. 36th Int. Conf. Mach. Learn.*, 2019.
- [44] A. Likmeta, A. M. Metelli, G. Ramponi, A. Tirinzoni, M. Giuliani, and M. Restelli, "Dealing with multiple experts and non-stationarity in inverse reinforcement learning: An application to real-life problems," *Mach. Learn.*, vol. 110, p. 2541–2576, 2021.
- [45] D. A. Pomerleau, "Efficient training of artificial neural networks for autonomous navigation," *Neural Comput.*, vol. 3, no. 1, pp. 88–97, 1991.
- [46] D. Jarrett, I. Bica, and M. van der Schaar, "Strictly batch imitation learning by energy-based distribution matching," in *Proc. 34th Conf. Neural Inf. Process. Syst.*, 2020.
- [47] N. Baram, O. Anschel, and S. Mannor, "Model-based adversarial imitation learning," in *Proc. 34th Int. Conf. Mach. Learn.*, 2017.
- [48] W. Jeon, S. Seo, and K.-E. Kim, "A Bayesian approach to generative adversarial imitation learning," in *Proc.* 32nd Conf. Neural Inf. Process. Syst., 2018.
- [49] X. Zhang, Y. Li, Z. Zhang, and Z.-L. Zhang, "f-gail: Learning f-divergence for generative adversarial imitation learning," in Proc. 34th Conf. Neural Inf. Process. Syst., 2020.

- [50] J. Choi and K.-E. Kim, "MAP inference for Bayesian inverse reinforcement learning," in *Proc. 25th Conf. Neural Inf. Process. Syst.*, 2011.
- [51] A. Balakrishna, B. Thananjeyan, J. Lee, F. Li, A. Zahed, J. E. Gonzalez, and K. Goldberg, "On-policy robot imitation learning from a converging supervisor," in *Conf. Robot. Learn.*, 2020.
- [52] B. D. Ziebart, A. L. Maas, J. A. Bagnell, and A. K. Dey, "Maximum entropy inverse reinforcement learning," in *Proc. 23rd AAAI Conf. Artif. Intell.*, 2008.
- [53] J. Fu, K. Luo, and S. Levine, "Learning robust rewards with adversarial inverse reinforcement learning," *Proc.* 6th Int. Conf. Learn. Representations, 2018.
- [54] A. H. Qureshi, B. Boots, and M. C. Yip, "Adversarial imitation via variational inverse reinforcement learning," *Proc. 7th Int. Conf. Learn. Representations*, 2019.
- [55] A. Hüyük, W. R. Zame, and M. van der Schaar, "Inferring lexicographically-ordered rewards from preferences," in *Proc. 36th AAAI Conf. Artif. Intell.*, 2022.
- [56] S. Reddy, A. Dragan, and S. Levine, "Where do you think you're going?: Inferring beliefs about dynamics from behavior," in *Proc. 31st Int. Conf. Neural Inf. Process. Syst.*, 2018.
- [57] M. Sharma, A. Sharma, N. Rhinehart, and K. M. Kitani, "Directed-info GAIL: learning hierarchical policies from unsegmented demonstrations using directed information," in *Proc. 7th Int. Conf. Learn. Representations*, 2019.
- [58] D. S. Brown and S. Niekum, "Deep Bayesian reward learning from preferences," in *NeurIPS Workshop on Safety and Robustness in Decision-Making*, 2019.
- [59] A. J. Chan, A. Curth, and M. van der Schaar, "Inverse online learning: Understanding non-stationary and reactionary policies," in *Proc. 105h Int. Conf. Learn. Respresentations*, 2022.
- [60] L. Chan, D. Hadfield-Menell, S. Srinivasa, and A. Dragan, "The assistive multi-armed bandit," in *Proc. 14th Annu. ACM/IEEE Int. Conf. Human-Robot Interact.*, 2019.
- [61] W. Guo, K. K. Agrawal, A. Grover, V. Muthukumar, and A. Pananjady, "Learning from an exploring demonstrator: Optimal reward estimation for bandits," *arXiv preprint arXiv:2106.14866*, 2021.

- [62] Organ Procurement and Transplantation Network and the Scientific Registry of Transplant Recipients. *Department of Health and Human Services, Health Resources and Services Administration, Healthcare Systems Bureau, Division of Transplantation, Rockville, MD.* 2020.
- [63] C. A. Rothkopf and C. Dimitrakakis, "Preference elicitation and inverse reinforcement learning," in *Proc. 11th Joint Eur. Conf. Mach. Learn. Knowl. Discovery Databases*, 2011.
- [64] S. Balakrishnan, Q. P. Nguyen, B. K. H. Low, and H. Soh, "Efficient exploration of reward functions in

inverse reinforcement learning via Bayesian optimization," Proc. 34th Conf. Neural Inf. Process. Syst., 2020.

- [65] M. Bernardi, S. Gitto, and M. Biselli, "The MELD score in patients awaiting liver transplant: Strengths and weaknesses," *Frontiers Liver Transplantation*, vol. 54, no. 6, pp. 1297–1306, 2010.
- [66] Organ Procurement and Transplantation Network: Timeline of Evolution of Liver Allocation and Distribution Policy. Accessed on: Sep. 9, 2021. [Online]. Available: https://optn.transplant.hrsa. gov/governance/key-initiatives/ liver-timeline/.

### A. Discussion on Experiments

**Applicability of Existing Methods** Why existing methods should fail or otherwise not apply in our setting requires further exposition. First, note that since ICB is a novel problem (which the proposed B-ICB and NB-ICB algorithms are designed to solve directly), algorithms from prior works will inherently be suboptimal, because they were simply not designed to solve the ICB problem. Concretely, the goal of capturing the *evolution* of non-stationary behavior requires the following (see Table 1):

- (a) **Trajectory of Changes**: Instead of learning a single, static ground-truth reward parameter, we specifically wish to capture the entire trajectory of changes itself.
- (b) Stepwise Evolution: If the agent's knowledge evolves continuously over time (i.e., in a step-wise fashion), we wish to capture that continuous change (vs. a course, interval-wise approach).
- (c) Information Sharing: For efficiency in learning, the method should be able to share information between consecutive estimate (i.e.,  $\beta_t$ ,  $\beta_{t+1}$  are not independent).

No prior work has been designed with all of these consideration in mind. With respect to Table 2 results (i.e., assessing how well evolving knowledge is learned):

- *B-IRL*: This only learns a single, static ground-truth reward parameter for the entire trajectory, failing all of (a), (b), and (c), hence would underfit.
- *M-fold IRL and CP-IRL*: These accomplish (a), but their interval-wise approach fails both (b) and (c), hence would underfit, and is data inefficient.
- *T-fold IRL*: This accomplishes (a) and (b), but fails (c) catastrophically by using only one datum to generate each estimate, hence is data inefficient.

With respect to Table 3 (i.e., assessing how well the groundtruth reward is learned), the method should account for nonstationary behavior—as opposed to assuming the agent is optimal for the learned ground-truth reward the entire time:

- *B-IRL*: This assumes that the agent is optimal for the learned ground-truth reward the entire time, which causes model mismatch.
- *I-SPI*: This accounts for non-stationarity, but makes the specific assumption that the behavioral policy is updated via soft policy improvement steps. In the contextual bandits setting, this is equivalent to the assumption that the agent behaves less stochastically as time passes. This is clearly an unreasonably strong assumption, and leads to a model mismatch.
- *T-REX*: This makes the specific assumption that contextaction pairs encountered later in time are preferred over

earlier ones. In the contextual bandits setting, this is equivalent to the assumption that later context-action pairs (i.e., generated by a better policy) on average earn larger rewards than earlier ones (i.e., generated by a worse policy). But this ignores the stochastic arrival of contexts themselves, which (in contextual bandits) is independent of the policy. For instance, sicker patients at a later time may always yield worse outcomes, no matter how much better the allocation policy has become.

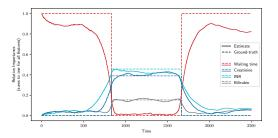
For these reasons, we do not expect existing methods to work. Simply put, they were not designed to handle the ICB problem. (And the results corroborate our hypotheses).

**Modeling Sudden Changes** NB-ICB is capable of identifying sudden changes in behavior since it does not assume a particular mechanism with which the non-stationary behavior has came to be. In this section, we aim to demonstrate this capability with additional experiments. Such sudden changes might occur in clinical settings when new guidelines are introduced or existing guidelines are amended hence it is critical for our purposes to be able to model them.

Before the introduction of MELD score, the dominant factor of consideration in allocating organs was the waiting time of patients [67]. In fact, MELD was partly introduced to promote the use of features that are more reliable indicators of a patient's liver function (namely creatinine, INR, and bilirubin) than waiting time. Now, consider a hypothetical scenario where a MELD-based policy is introduced at time  $t = \lceil T/3 \rceil$  but later withdrawn at time  $t = \lfloor 2T/3 \rfloor$  for T = 2500. Suppose this causes two sudden changes in clinical practice: (i) Before MELD is introduced, clinicians make decisions based solely on waiting times but they start complying perfectly with the MELD-based policy once it is introduced. (ii) Later when the MELD-based policy is withdrawn, clinicians revert back to following their original policy based on waiting times again.

In this hypothetical scenario, the context x[a] for a potential organ-patient match consists of four features: {waiting time, creatinine, INR, bilirubin}. Like in our semi-synthetic experiments, we sample these features from the real OPTN data for liver transplantations. For  $t \in [T/3, 2T/3]$  (i.e., when the MELD-based policy is in place),  $\rho_t$  is such that  $\bar{\mathcal{R}}_{\rho_t}(x, a) = 9.57 \log(\text{creatinine}) + 11.2 \log(\text{INR}) + 3.78 \log(\text{bilirubin})$ , which matches with the real feature weights used in MELD score [67]. Otherwise,  $\rho_t$  is such that  $\bar{\mathcal{R}}_{\rho_t}(x, a) = (\text{waiting time})$ .

Figure 5 qualitatively shows that NB-ICB is able to identify the sudden changes in behavior caused by first the introduction and later the withdrawal of the MELD-based policy. Quantitatively, Table 4 shows that NB-ICB is still the most accurate algorithm in estimating belief parameters (notably, more accurate than algorithms with change point detection).



*Figure 5*. Relative feature importances of waiting time, creatinine, INR, bilirubin when modeling sudden changes as estimated by NB-ICB together with ground-truth feature importances.

*Table 4.* Mean error of belief estimates when modeling sudden changes, where NB-ICB performs the best.

Algorithm	Mean Error
B-IRL	$1.158\pm0.041$
5-fold B-IRL	$0.591 \pm 0.025$
10-fold B-IRL	$0.422\pm0.026$
T-fold B-IRL	$1.661\pm0.006$
5-fold CP-IRL	$0.310\pm0.032$
10-fold CP-IRL	$0.369\pm0.060$
NB-ICB	$\textbf{0.308} \pm \textbf{0.024}$

Incorporating Outcomes as Feedback In our analysis of OPTN data, we have adopted a feature-based approach instead of modeling learning based patient survival or death as outcomes. While the latter would have been possible, there are two key reasons why the former is more preferable in practice: First, as a matter of real-world policy, organ allocation decisions are driven by score-based factors that depend (linearly) on decision-time features: e.g., "MELD" scores (used in the EU), "MELD/Na" scores (used in the US), "TB" scores (used in the UK), etc. that are functions of such features-which we use. Second, incorporating outcomes would require making strong assumptions about how they impact beliefs (e.g., to assume "rewards" for survival/death are  $\pm c$  for some constant c). Since our objective is to build an investigative device for recovering/explaining the evolution of real-world clinical practice, a feature-based approach (with weaker assumptions) is more appropriate.

#### **B.** Discussion on Novelty and Setting

**Problem Setup** Consider a Markov decision process  $\mathbb{D} = (X, A, \mathcal{R}, \mathcal{T})$  as defined in Section 2. In the most general case, the agent has no access to environment dynamics  $\mathcal{R}, \mathcal{T}$ , so some degree of learning must occur. Let *t* index the cumulative number of interactions with the environment; if the environment is episodic, then time steps accumulate across resets of the environment's state.

Now, let f denote a probabilistic, online algorithm that learns some parameter  $\rho$  of the MDP; for instance, we con-

sider this to be a parameterization of the environment dynamics (but this formalism also applies to learning value functions or black-box policies). And let  $\beta_t$  denote the agent's *t*-th step knowledge of the quantity being learned; for instance, this would be a parameterization of their probabilistic belief about the environment dynamics. Note that each  $\beta$  naturally induces a policy  $\pi_{\beta}$ :

$$\pi_{\beta}(x)[a] \coloneqq \mathbb{E}_{\rho \sim \mathcal{P}_{\beta}}[\pi^*_{\mathcal{R}_{\rho},\mathcal{T}_{\rho}}(x)[a]], \qquad (10)$$

where  $\pi^*_{\mathcal{R}_{\rho},\mathcal{T}_{\rho}}$  denotes the optimal policy that corresponds to point-valued knowledge that the environment dynamics are exactly  $\mathcal{R}_{\rho}, \mathcal{T}_{\rho}$ . Finally, let *T* be the time step when the algorithm *f* terminates (e.g., due to some measure of convergence). Broadly, *T* partitions the agent's behavior into two distinct phases:

• *Training phase*: This is where *f* progressively updates the agent's knowledge by interacting with the environment. Within this phase, we may define the *train-time expected return*:

$$V_{\text{train}}^{\mathcal{R}}(f) \coloneqq \sum_{t \leq T} \mathbb{E}[r_t \sim \mathcal{R} | \beta_1, \beta_t \sim f, x_t \sim \mathcal{T}, a_t \sim \pi_{\beta_t}] .$$
<sup>(11)</sup>

• *Testing phase*: Now after the training has finished, the agent ends up with final  $\beta_T$ , and may then be deployed in the environment. Within this phase, we may define the *test-time expected return*:

$$V_{\text{test}}^{\mathcal{R}}(\pi) \coloneqq \sum_{t>T} \mathbb{E}[r_t \sim \mathcal{R} | x_t \sim \mathcal{T}, a_t \sim \pi] \,.$$
(12)

Usually, if some knowledge  $\beta_T$  were learned in a prior training phase, the agent would naturally set  $\pi = \pi_{\beta_T}$  in the testing phase.

**Forward Problem** In the forward direction, an agent seeks to determine the optimal policy that maximizes some notion of expected return. Generally, there are two distinct classes of problems that are of interest: The first assume that agent has access to environment dynamics (either explicitly, via direct knowledge of  $\mathcal{R}, \mathcal{T}$ ; or implicitly, via interaction with the environment in an unassessed training phase). The second assumes the agent has no such access to environment dynamics (therefore learning must occur via interaction with the environment in an assessed training phase).

Problem 1A (Agent has dynamics access): In this setting, either the dynamics are explicitly known, so no training phase is required (the agent can simply perform planning using dynamic programming, or simulation-based search, etc.), or the agent may freely interact with the environment in an unassessed training phase. Either way, V<sub>train</sub> is irrelevant; the agent simply seeks the following:

$$\pi^* \coloneqq \operatorname{argmax}_{\pi} V_{\text{test}}^{\mathcal{R}}(\pi) \,. \tag{13}$$

**Inverse Contextual Bandits** 

Table 5. Classification of problems in sequential decision-making.

	Forward Problem	Inverse Problem
Agent has dynamics access	Problem 1A	Problem 2A
(i.e., agent optimizes for exploitation only)	(e.g., any optimal control)	(e.g., Bayesian IRL [39])
Agent has no dynamics access	Problem 1B	Problem 2B
(i.e., agent balances exploration and exploitation)	(e.g., contextual bandits)	(e.g., Bayesian ICB (Ours))

• Problem 1B (Agent has no dynamics access): In this setting, the training phase is assessed as well—that is, not only does the agent seek the optimal policy for test-time deployment, but they also care about the return generated during the training phase. On the flip side, note that once *f* terminates,  $V_{\text{test}}^{\mathcal{R}}$  is trivially minimized for any *T* by setting  $\pi = \pi_{\beta_T}$ . Thus the agent seeks the following:

$$f^* \coloneqq \operatorname{argmax}_f V_{\operatorname{train}}^{\mathcal{R}}(f)$$
 (14)

Crucially, in the former, the agent is optimizing  $\pi^*$  based on an "exploitation-only" metric. Whereas in the latter, the agent is required to select an  $f^*$  that balances "exploitation" and "exploration".

**Inverse Problem** Now, suppose we—as investigators—are given an observational dataset  $\mathcal{D} := \{x_{1:T}, a_{1:T}\}$  of states and actions generated by some agent. The inverse problem deals with determining the true environment parameter  $\rho_{env}$  and/or the agent's belief parameters  $\beta_{1:T}$ , with respect to which the agent's behavior appears most optimal. This is often treated with a Bayesian formulation:

• **Problem 2A (Agent has dynamics access)**: In this setting, we seek the following:

$$\hat{\rho}_{env} \coloneqq \operatorname{argmax}_{\rho} \mathbb{P}(\rho) \\ \times \mathbb{P}(\mathcal{D}|x_t \sim \mathcal{T}_{\rho}, a_t \sim \operatorname{argmax}_{\pi} V_{\text{test}}^{\mathcal{R}_{\rho}}(\pi)) .$$
(15)

• **Problem 2B** (Agent has no dynamics access): In this setting, we seek the following:

$$\hat{\rho}_{\text{env}}, \boldsymbol{\beta}_{1:T} \coloneqq \operatorname{argmax}_{\rho, \boldsymbol{\beta}_{1:T}} \mathbb{P}(\rho, \boldsymbol{\beta}_{1:T}) \\ \times \mathbb{P}(\mathcal{D}|\beta_1, \beta_t \sim \operatorname{argmax}_f V_{\text{train}}^{\mathcal{R}_{\rho}}(f), \qquad (16) \\ x_t \sim \mathcal{T}_{\rho}, a_t \sim \pi_{\beta_t}).$$

Note that Problem 2A is equivalent to a generalization of Bayesian inverse reinforcement learning [39]. More broadly, as the "opposite" to Problem 1A, different flavors of inverse reinforcement learning all share the property that they involve—explicitly or implicitly—the quantity  $V_{\text{test}}^{\mathcal{R}_{\rho}}$ . For instance, max-margin inverse reinforcement learning [30] seeks  $\hat{\rho}_{\text{env}} \coloneqq \operatorname{argmax}_{\rho}(V_{\text{test}}^{\mathcal{R}_{\rho}}(\pi_{\mathcal{D}}) - \max_{\pi}V_{\text{test}}^{\mathcal{R}_{\rho}}(\pi))$ .

On the other hand, Problem 2B is novel, and has not been studied before. Now, as an initial exploration of

this problem setting, in this work we consider state transitions that occur independently of past states and actions (which is especially suited for our motivating application to organ allocations). In the forward sense, this corresponds to a special case of Problem 1B that yields the "contextual bandits" setting; this means that decisions can be made greedily:  $\sup(\pi_{\mathcal{R}_{\rho},\mathcal{T}_{\rho}}^{*}(x)) = \operatorname{argmax}_{a} \bar{\mathcal{R}}_{\rho}(x, a)$ , with ties broken arbitrarily. In the inverse sense, this corresponds to a special case of Problem 2B that yields the "inverse contextual bandits" setting; this means that  $\mathcal{T}$  being unknown is ultimately inconsequential, and we may simply treat  $\rho$  as the "reward parameter".

Importantly, inverse contextual bandits is *not*—in any shape or form—subsumed by inverse reinforcement learning. Note that B-IRL is an instantiation of Problem 2A, whereas B-ICB is an instantiation of Problem 2B. Table 5 summarizes the above discussion.

## **C. Further Discussions**

**Interpretability** In terms of interpretability, we are taking the standard view that an interpretable description of behavior should locate the factors that contribute to individual decision, in language readily understood by domain experts [68]. With respect to non-stationary behavior, this concretely manifests in three aspects:

- (1) Feature Importance: As is often the case for interpreting supervised learning as well, in representing decision-making a basic desideratum is that the relative importances of inputs be quantified. We argue that linear weights—which we use—are inherently interpretable.
- (2) Task-level Description: Specifically for modeling decision-making behavior, however, clearly a task-level description (viz. reward function) is a more concisely interpretable account of the behavior than standard input-output feature sensitivities for a black-box policy model.
- (3) Non-stationary Behavior: Finally, the most important factor in our setting is that we wish to describe non-stationary behavior. Note that none of the usual approaches to post-hoc or ante-hoc machine learning interpretability can readily accommodate this unique aspect.

Given these considerations, let us look at standard approaches to modeling classifiers and/or policies:

- *Input-output feature importance (e.g., [69])*: This satisfies criterion (1), but not (2) or (3).
- *Counterfactual explanations (e.g., [70])*: This satisfies criterion (1), but not (2) or (3).
- *Inverse reinforcement learning (e.g., [15])*: This satisfies criteria (1) and (2), but not (3).
- *Compound-task imitation learning (e.g., [42])*: This satisfies criteria (3), but not (1) or (2).
- Learning from a learner: In addition, while I-SPI [37] and T-REX [43] superficially handle non-stationary behavior, they actually only seek to recover the groundtruth reward from such behavior (i.e.,  $\rho_{env}$ , and do not attempt to describe the evolution of such behavior over time as we do (i.e.,  $\beta_1, \ldots, \beta_T$ )).

In contrast, this is precisely why we propose ICB, which satisfies all three criteria: ICB explicitly seeks to describe how behavior changes over time by learning  $\beta_1, \ldots, \beta_T$ , which are beliefs over task-level reward functions that give insight into feature importances in the behavior.

It should be emphasized that the primary innovation here is not in proposing any new definition of interpretability. Rather, the novelty is in proposing a formulation and solution to ICB (more generally to Problem 2B in Appendix B) that retains all the advantages of conventional IRL, while importantly—generalizing to the case where we learn from the non-stationary behavior of an agent with no access to environment dynamics. Of course, we can always naively adapt IRL methods to satisfy criterion (3)—that is, by conducting IRL within discrete intervals within the data: This is simply M-fold IRL, and CP-IRL [44], and does not take advantage of the fact that beliefs over time are likely correlated. As corroborated by our experiments, these methods do not appear effective, likely due to the loss of data efficiency from lack of information sharing across time.

**Interpreting Behavior with ICB** Suppose we were policymakers, or auditors—in any case, suppose we had a prior *hypothesis* about how behaviors may/should have changed over time. For instance, consider that we introduced a new policy at some time in the past, and would like to verify that it had the intended effect on actual clinical practice. As the OPTN experiment demonstrates, ICB gives a tool for estimating an answer to this question.

In doing so external context (i.e., knowledge of the times new policies were introduced, or otherwise knowledge of the times at which we hypothesize there to be behavior changes) is crucial. In particular, they should be known *beforehand*. Simply running ICB on a behavioral dataset, and then trying to fish for and explain any trends found, would not be valid use of the method. Finally, note that ICB does not claim to identify the *real* intentions of an agent: Humans are complex, and rationality is bounded. What it does do, is to provide a representation of how an agent is effectively behaving, offering a quantitative method to investigate hypotheses.

Algorithm 1 vs. Algorithm 2 Algorithm 1 models the learning procedure of the underlying agent with Bayesian updates and learns both an estimate of the ground-truth reward, as well as the trajectory of beliefs. Whereas, Algorithm 2 models the agent's trajectory of beliefs more generally as a random process but only learns the trajectory of beliefs, without estimating the ground-truth reward. Hence, applying and interpreting the results of each approach depends on the assumptions and specific use case.

For instance, Algorithm 1 makes stronger assumptions, but gives an estimate of  $\rho_{env}$ . Since this estimate tells us what the behavioral policy may appear to be optimizing (but is not necessarily perfectly successful at optimizing yet), the estimate can potentially be used to set a new explicit guideline—which, if followed successfully—would yield new policies that outperform the existing dataset. Conversely, Algorithm 2 makes weaker assumptions, but the tradeoff is that only a description of the evolution of knowledge is recovered, without an estimate of the ground-truth reward for downstream use.

Forward Agent as an IO-HMM The agent in ICB can be viewed as an *Input-Output HMM* (IO-HMM): At any point, the "hidden state" of the model is the agent's belief  $\beta_t$ , the "input" to the model is the tuple  $(x_t, a_t, r_t)$ , the "transition function" is the belief-update function f, and the "output" of the model is the reward parameter  $\rho_t$ . In fact, this is depicted in Figure 2 (see the arrows on the top half of the figure).

However, there is a crucial difference: In this IO-HMM, we do not even observe its "outputs" (i.e.,  $\rho_t$ ), and even its "inputs" are only partially-observed (i.e.,  $r_t$ ). So, learning is much more challenging—be it the IO-HMM parameter  $\rho_{env}$ , or the hidden state sequence  $\beta_1, \ldots, \beta_T$ . Thus even if we chose to cast this problem into a generic IO-HMM framework, it would still be the case that conventional IO-HMM learning techniques are not applicable.

Now, the reason learning is still possible, is that we have additional *prior knowledge* that relates the "inputs"  $(x_t, a_t, r_t)$ to the "outputs"  $\rho$ , such that we can treat them as latent variables for inference. These relationships are also depicted in Figure 2 (see the arrows on the bottom half of the figure). And the algorithms we propose precisely leverage these prior relationships for learning.

Is ICB itself a bandit acting in the same domain? The answer is no. There is only ever a single bandit  $\mathbb{D} := (X, A, \mathcal{R}, \mathcal{T})$  considered in our setting, which the underlying agent interacts with through a single sequence of actions.

There is also only ever a single environment (identified by the tuple  $\mathcal{R}, \mathcal{T}$ ), which the agent starts off having no knowledge about. The agent employs a single belief-update function f to maintain their internal beliefs about the environment at each time step. Each time step, the agent is presented with a new context  $x \sim \mathcal{T}$ , and takes an action  $a \sim \pi_{\beta}(x)$  based on their policy  $\pi_{\beta}$ .

From the perspective of the agent, the forward problem of coming up with a good belief-update function f to maximize rewards in expectation over the entire (single) sequence of interactions is a bandit problem, precisely the "contextual bandit" problem (see Definition 1). From the perspective of the investigator, the inverse problem is simply learning  $\rho_{\text{env}}$ ,  $\beta_{1:T}$  from  $\mathcal{D}$ , which is the (single) observed sequence of contexts and actions (i.e., "inverse contextual bandits") belongs to an entirely different class problems. Note that, unlike the agent, we as investigators do not interact the environment, observe sequential rewards, nor maintain and update beliefs of any form.

#### **D.** Experimental Details

**Decision Environments** There are 308,912 patients in the OPTN dataset who either were waiting for a liver transplantation or underwent a liver transplantation. Among these patients, we have filtered out the ones who never underwent a transplantation, the ones who were under the age of 18 or had a donor who was under the age of 18, and the ones who had a missing value for ABO Mismatch, Creatinine, Dialysis, INR, Life Support, Bilirubin, or Weight Difference. This filtering has left us with 31,059 patients, each corresponding to a different donor arrival. For the real-data experiments, we have sampled 2500 donor arrivals uniformly at random, and for each arrival, in addition to the patient who received the donor organ, sampled two more patients who were in the waitlist for a transplantation at the time of donor's arrival in order to form an action space. For the simulated experiments, we have sampled 500 donor arrivals and two patients for each arrival uniformly at random.

**Learning Agents** All agents select actions stochastically as described in (3) with  $\alpha = 20$ . Specifically, for each agent:

- Sampling: We set  $\sigma = 0.10$ .
- Optimistic: The agent forms the same posteriors as Sampling but selects actions such that  $a_t = \operatorname{argmax}_{a \in A} \mu_t^{\mathsf{T}} x_t[a] + x_t[a]^{\mathsf{T}} \Sigma_t x_t[a].$
- *Greedy:* The agent forms the same posteriors as *Sampling* but acts based on the mean reward parameters  $\rho_t = \mathbb{E}_{\rho \sim \beta_t}[\rho]$  instead of  $\rho_t \sim \beta_t$ .
- Stepping: Formally, this agent is given by  $\rho_t = -1/k$  for  $t \in \{1, \ldots, t^*\}$  and  $\rho_t = \rho_{\text{env}}$  for  $t \in \{t^* + 1, \ldots, T\}$ . In our experiments, we set  $t^* = T/2$ .

- *Linear*: Formally, this agent is given by the linear relation  $\rho_t = t/T \cdot \rho_{env} + (1 t/T) \cdot (-1/k).$
- *Regressing*: Formally, this agent is given by  $\rho_t = t/t^* \cdot \rho_{\text{env}} + (1 t/t^*) \cdot \rho^0$  for  $t \in \{1, \ldots, t^*\}$  and  $\rho_t = (t-t^*)/(T-t^*) \cdot \rho^{\gamma} + (1 (t-t^*)/(T-t^*)) \cdot \rho_{\text{env}}$  for  $t \in \{t^* + 1, \ldots, T\}$ , where  $\rho^0 = -1/k$  and  $\rho^{\gamma} = \gamma \rho_{\text{env}} + (1 \gamma)\rho^0$ . Here,  $\gamma \in [0, 1]$  controls the amount of knowledge that is retained. In our experiments, we set  $t^* = T/2$  and  $\gamma = 0$ .

**Benchmark Algorithms** We implement each benchmark algorithm as described in the following:

- *B-IRL*: We have run the Metropolis-Hastings algorithm for 10,000 iterations to obtain 1,000 samples from  $\mathbb{P}(\rho_{\text{env}}|\mathcal{D})$  with intervals of 10 iterations between each sample after 10,000 burn-in iterations. At each iteration, new candidate samples are generated by adding Gaussian noise with covariance matrix  $0.005^2I$  to the last sample. The final estimate  $\hat{\rho}_{\text{env}}$  is formed by averaging all samples.
- *M-fold-IRL*: Formally, this assumes  $\rho_t = \rho^{(j)}$  for  $t \in \{1+\lfloor (j-1)T/M \rfloor, \ldots, \lfloor jT/M \rfloor\}$  and  $j \in \{1, \ldots, M\}$ . We have used B-IRL as the IRL solver for each individual fold  $j \in \{1, \ldots, M\}$ .
- *CP-IRL*: Similar to *M*-fold IRL, this assumes  $\rho_t = \rho^{(j)}$  for  $t \in (t^{(j-1)}, t^{(j)})$  and  $j \in \{1, ..., M\}$ , where  $t^{(0)} = 0$  and  $t^{(M)} = T$ . However unlike *M*-fold IRL, it employs a change-point detection algorithm to learn the  $t^{(j)}$ 's together with the  $\rho^{(j)}$ 's. We have partitioned the trajectory  $\{1, ..., T\}$  into sub-trajectories of length 10 when detecting change points and used B-IRL as the IRL solver.
- *I-SPI*: We have assumed that the agent performs soft policy improvement after each time step (starting with a uniformly random policy). When computing soft policy improvements, the transition probabilities *T*(*x*, *a*)[*x'*] = *T*[*x'*] were estimated using the empirical distribution of contexts in dataset *D*—that is expectations of the form E<sub>x'~T'</sub>[·] were approximated by computing <sup>1</sup>/*T* ∑<sub>x'∈D</sub>[·] instead. Similar to B-IRL, we have run the Metropolis-Hastings algorithm to obtain 1,000 samples from P(ρ<sub>env</sub>|D) (using the same proposal distribution as B-IRL). Again, the final estimate *ρ̂*<sub>env</sub> was formed by averaging all samples.
- *T-REX*: We have maximized the likelihood given in [43] using the Adam optimizer with a learning rate of 0.001,  $\beta_1 = 0.9$  and  $\beta_2 = 0.999$  until convergence, that is when the likelihood stopped improving for 100 iterations.
- *B-ICB*: We have set  $\sigma = 0.10$ ,  $\alpha = 20$ , and N = 1000 (with an additional 1000 samples as burn-in). When taking gradient steps, we have used the RMSprop optimizer with a learning rate of 0.001 and a discount factor of 0.9. We have run our algorithm for 100 iterations.

	Learning Agent							
Algorithm	Stationary	Sampling	Optimistic	Greedy	Stepping	Linear	Regressing	
Baseline	0.547 (.00)	0.549 (.01)	0.550 (.00)	0.549 (.00)	0.562 (.00)	0.559 (.00)	0.556 (.00)	
B-IRL	0.024 (.02)	0.025 (.00)	0.022 (.00)	0.022 (.00)	0.064 (.01)	0.027 (.00)	0.025 (.00)	
5-fold IRL	0.044 (.00)	0.048 (.00)	0.038 (.01)	0.038 (.01)	0.057 (.01)	0.050 (.01)	0.043 (.00)	
10-fold IRL	0.085 (.02)	0.068 (.01)	0.069 (.02)	0.068 (.02)	0.078 (.02)	0.073 (.01)	0.071 (.01)	
T-fold IRL	0.417 (.05)	0.354 (.02)	0.441 (.06)	0.441 (.05)	0.361 (.07)	0.365 (.06)	0.393 (.04)	
5-fold CP-IRL	0.065 (.00)	0.070 (.01)	0.059 (.01)	0.058 (.01)	0.057 (.01)	0.060 (.01)	0.055 (.00)	
10-fold CP-IRL	0.112 (.01)	0.103 (.01)	0.099 (.02)	0.098 (.02)	0.093 (.02)	0.093 (.01)	0.091 (.02)	
B-ICB	0.014 (.00)	0.024 (.00)	0.012 (.00)	0.011 (.00)	0.054 (.01)	0.022 (.00)	0.024 (.00)	
NB-ICB	0.047 (.01)	0.036 (.00)	0.026 (.01)	0.025 (.01)	$0.029\ (.01)$	0.025 (.01)	0.023 (.00)	

*Table 6.* KL-distance between estimated and ground-truth action distributions as a measure of action matching performance.

• *NB-ICB*: We have set  $\Sigma_P = 5 \cdot 10^{-4} \cdot I$  and  $\Sigma_B = 5 \cdot 10^{-5} \cdot I$ . We have taken 1,000 samples from  $\mathbb{P}(\beta_{1:T}|\mathcal{D})$  with an interval of 10 iterations between each sample after 10,000 burn-in iterations (i.e., N = 20,000).

#### **E.** Additional Experiments

Action Matching While action matching is the standard metric used to evaluate imitation performance, it requires evaluation on held-out data, which—in the non-stationary setting—is impossible using real data: This is because the evolution of beliefs are inferred from trajectories of all time steps; if some observations are withheld for testing, then the belief trajectories learned during training would be incorrect in the first place. That said, in semi-synthetic settings we can compute the KL-distance between estimated and ground-truth action distributions as a measure of action matching performance. Table 6 reports this metric for the same scenarios as in Table 2.

**Model Misspecification** Broadly, we have two modeling choices to make in ICB: (i) how beliefs and updates are

*Table 7.* Mean error of belief estimates for quadratic agents misspecified as being linear.

	Learning Agent						
Algorithm	Stationary	Sampling	Optimistic	Greedy	Stepping	Linear	Regressing
Baseline	0.663 (.00)	0.553 (.02)	0.541 (.02)	0.543 (.02)	0.331 (.00)	0.332 (.00)	0.332 (.00)
B-IRL	0.125 (.01)	0.213 (.04)	0.254 (.10)	0.254 (.10)	0.222 (.03)	0.398 (.04)	0.244 (.04)
5-fold IRL	0.318 (.04)	0.446 (.06)	0.304 (.04)	0.306 (.04)	0.311 (.03)	0.358 (.05)	0.328 (.04)
10-fold IRL	0.473 (.08)	0.514 (.04)	0.437 (.06)	0.438 (.06)	0.414 (.08)	0.394 (.05)	0.416 (.05)
T-fold IRL	1.227 (.01)	1.179 (.02)	1.185 (.01)	1.186 (.01)	1.125 (.01)	1.149 (.01)	1.125 (.01)
5-fold CP-IRL	0.344 (.07)	0.384 (.03)	0.277 (.02)	0.277 (.02)	0.310 (.04)	0.291 (.05)	0.304 (.05)
$10\mathchar`-fold$ CP-IRL	0.536 (.09)	0.522 (.05)	0.427 (.06)	0.428 (.06)	0.445 (.06)	0.438 (.05)	0.430 (.02)
B-ICB	0.188 (.11)	0.164 (.04)	0.174 (.03)	0.175 (.03)	0.189 (.03)	0.378 (.03)	0.215 (.02)
NB-ICB	0.278 (.04)	0.233 (.05)	0.223 (.08)	0.226 (.08)	0.140 (.03)	0.204 (.02)	0.179 (.02)

structured ( $\mathcal{P}_{\beta}, f$ ), and (ii) how reward functions are structures ( $\mathcal{R}_{\rho}$ ). In all of our semi-synthetic experiments (except for the Sampling agent),  $\mathcal{P}_{\beta}$  and f are misspecified by all algorithms. In all cases, both versions of ICB did the best, which gives evidence that our approach still performs under model misspecification. Regarding the choice of  $\mathcal{R}_{a}$ , note that as a matter of real-world policy, organ allocation decisions are driven by score-based factors that indeed depend linearly on patient features: e.g., the "MELD" score (used in the EU), the "MELD/Na" score (used in the US), the "TB" score (used in the UK), etc. That said, there is nothing stopping us from using arbitrary nonlinear functions: As an example here, we run experiments for the same learning agents as before but with quadratic reward functions, where we used the same k = 8 features as before but replaced age, INR, and weight difference with  $(age)^2$ ,  $(INR)^2$ , and (weight difference)<sup>2</sup> respectively. However, we kept all benchmark algorithms the same, so all algorithms (including ours) misspecify  $\mathcal{R}_{\rho}$ . Table 7 reports belief accuracy for these quadratic agents; either B-ICB or NB-ICB still performs the best except for the Stationary agent.

#### F. Proofs of Lemmas

**Proof of Lemma 1** First note that  $\mu_t = \sum_t (\sum_{1}^{-1} \mu_1 + X_{t-1} r_{1:T})$  by definition. Then, we have

$$\begin{split} \mathbb{P}(\boldsymbol{r}_{1:T}|\boldsymbol{\rho}_{1:T}, \hat{\rho}_{\text{env}}, \hat{\beta}_{1}, \mathcal{D}) \\ &\propto \mathbb{P}(\boldsymbol{r}_{1:T}, \boldsymbol{\rho}_{1:T}, \hat{\rho}_{\text{env}}, \hat{\beta}_{1}, \mathcal{D}) \\ &\propto \prod_{t=1}^{T} \mathbb{P}(r_{t}|\hat{\rho}_{\text{env}}, x_{t}, a_{t}) \times \prod_{t=2}^{T} \mathbb{P}(\rho_{t}|\hat{\beta}_{t}) \\ &\propto \prod_{t=1}^{T} \mathcal{R}_{\hat{\rho}_{\text{env}}}(x_{t}, a_{t})[r_{t}] \times \prod_{t=2}^{T} \mathcal{P}_{\hat{\beta}_{t}}[\rho_{t}] \\ &\propto \mathcal{N}(\sigma^{2} X_{T}^{\mathsf{T}} \hat{\rho}_{\text{env}}, \sigma^{2} I)[\boldsymbol{r}_{1:T}] \times \prod_{t=2}^{T} \mathcal{N}(\hat{\mu}_{t}, \hat{\Sigma}_{t})[\rho_{t}] \\ &\propto \mathcal{N}(\sigma^{2} X_{T}^{\mathsf{T}} \hat{\rho}_{\text{env}}, \sigma^{2} I)[\boldsymbol{r}_{1:T}] \times \prod_{t=2}^{T} \exp\left(-\frac{1}{2} \cdot (\rho_{t} - \hat{\mu}_{t})^{\mathsf{T}} \hat{\Sigma}_{t}^{-1}(\rho_{t} - \hat{\mu}_{t})\right) \\ &\propto \mathcal{N}(\sigma^{2} X_{T}^{\mathsf{T}} \hat{\rho}_{\text{env}}, \sigma^{2} I)[\boldsymbol{r}_{1:T}] \end{split}$$

$$\begin{split} & \times \prod_{t=2}^{T} \exp\left(-\frac{1}{2} \cdot \left(\rho_{t} - \hat{\Sigma}_{t} \hat{\Sigma}_{1}^{-1} \hat{\mu}_{1} - \hat{\Sigma}_{t} X_{t-1} \mathbf{r}_{1:T}\right)^{\mathsf{T}} \cdot \hat{\Sigma}_{t}^{-1} \\ & \cdot \left(\rho_{t} - \hat{\Sigma}_{t} \hat{\Sigma}_{1}^{-1} \hat{\mu}_{1} - \hat{\Sigma}_{t} X_{t-1} \mathbf{r}_{1:T}\right)\right) \\ & \propto \mathcal{N}(\sigma^{2} X_{T}^{\mathsf{T}} \hat{\rho}_{\mathsf{env}}, \sigma^{2} I)[\mathbf{r}_{1:T}] \\ & \times \prod_{t=2}^{T} \exp\left(-\frac{1}{2} \cdot \left(\mathbf{r}_{1:T}^{\mathsf{T}} X_{t-1}^{\mathsf{T}} \hat{\Sigma}_{t} X_{t-1} \mathbf{r}_{1:T} - 2(\rho_{t} - \hat{\Sigma}_{t} \hat{\Sigma}_{1}^{-1} \hat{\mu}_{1})^{\mathsf{T}} X_{t-1} \mathbf{r}_{1:T}\right)\right) \right) \\ & \propto \mathcal{N}(\sigma^{2} X_{T}^{\mathsf{T}} \hat{\rho}_{\mathsf{env}}, \sigma^{2} I)[\mathbf{r}_{1:T}] \\ & \times \prod_{t=2}^{T} \exp\left(-\frac{1}{2} \cdot \left(\mathbf{r}_{1:T} - (X_{t-1}^{\mathsf{T}} \hat{\Sigma}_{t} X_{t-1})^{-1} X_{t-1}^{\mathsf{T}} (\rho_{t} - \hat{\Sigma}_{t} \hat{\Sigma}_{1}^{-1} \hat{\mu}_{1})\right)^{\mathsf{T}} \\ & \cdot X_{t-1}^{\mathsf{T}} \hat{\Sigma}_{t} X_{t-1} \cdot \left(\mathbf{r}_{1:T} - (X_{t-1}^{\mathsf{T}} \hat{\Sigma}_{t} X_{t-1})^{-1} X_{t-1}^{\mathsf{T}} (\rho_{t} - \hat{\Sigma}_{t} \hat{\Sigma}_{1}^{-1} \hat{\mu}_{1})\right) \right) \\ & \propto \mathcal{N}(\sigma^{2} X_{T}^{\mathsf{T}} \hat{\rho}_{\mathsf{env}}, \sigma^{2} I)[\mathbf{r}_{1:T}] \\ & \times \prod_{t=2}^{T} \mathcal{N}\left((X_{t-1}^{\mathsf{T}} \hat{\Sigma}_{t} X_{t-1})^{-1} X_{t-1}^{\mathsf{T}} (\rho_{t} - \hat{\Sigma}_{t} \hat{\Sigma}_{1}^{-1} \hat{\mu}_{1}), (X_{t-1}^{\mathsf{T}} \hat{\Sigma}_{t} X_{t-1})^{-1}\right)[\mathbf{r}_{1:T}] \\ & \propto \mathcal{N}(\sigma^{2} X_{T}^{\mathsf{T}} \hat{\rho}_{\mathsf{env}}, \sigma^{2} I)[\mathbf{r}_{1:T}] \\ & \times \mathcal{N}\left(\left(\sum_{t=2}^{T} X_{t-1}^{\mathsf{T}} \hat{\Sigma}_{t} X_{t-1}\right)^{-1} \left(\sum_{t=2}^{T} X_{t-1}^{\mathsf{T}} (\rho_{t} - \hat{\Sigma}_{t} \hat{\Sigma}_{1}^{-1} \hat{\mu}_{1})\right), \\ & \left(\sum_{t=2}^{T} X_{t-1}^{\mathsf{T}} \hat{\Sigma}_{t} X_{t-1}\right)^{-1} \left(\sum_{t=2}^{T} X_{t-1}^{\mathsf{T}} (\rho_{t} - \hat{\Sigma}_{t} \hat{\Sigma}_{1}^{-1} \hat{\mu}_{1})\right), \\ & \left(\sum_{t=2}^{T} X_{t-1}^{\mathsf{T}} \hat{\Sigma}_{t} X_{t-1}\right)^{-1} \left(X_{T}^{\mathsf{T}} \hat{\rho}_{\mathsf{env}} + \sum_{t=2}^{T} X_{t-1}^{\mathsf{T}} (\rho_{t} - \hat{\Sigma}_{t} \hat{\Sigma}_{1}^{-1} \hat{\mu}_{1})\right), \\ & \left(\frac{1}{\sigma^{2}} I + \sum_{t=2}^{T} X_{t-1}^{\mathsf{T}} \hat{\Sigma}_{t} X_{t-1}\right)^{-1} \left(X_{T}^{\mathsf{T}} \hat{\rho}_{\mathsf{env}} + \sum_{t=2}^{T} X_{t-1}^{\mathsf{T}} (\rho_{t} - \hat{\Sigma}_{t} \hat{\Sigma}_{1}^{-1} \hat{\mu}_{1})\right), \\ & \left(\frac{1}{\sigma^{2}} I + \sum_{t=2}^{T} X_{t-1}^{\mathsf{T}} \hat{\Sigma}_{t} X_{t-1}\right)^{-1} \right) [\mathbf{r}_{1:T}]. \end{split}$$

### Proof of Lemma 2 We have

## **Supplementary References**

- [67] R. B. Freeman Jr, R. H. Wiesner, J. P. Roberts, S. McDiarmid, D. M. Dykstra, and R. M. Merion, "Improving liver allcoation: MELD and PELD," *Amer. J. of Transplantation*, vol. 4, pp. 114–131, 2004.
- [68] A. Holzinger, C. Biemann, C. S. Pattichis, and D. B. Kell, "What do we need to build explainable AI systems for the medical domain?" *arXiv preprint arXiv:1712.09923*, 2017.
- [69] S. Lundberg and S. Lee, "A unified approach to interpreting model predictions," in *Proc. 31st Int. Conf. Neural Inf. Process. Syst.*, 2017.
- [70] Y. Goyal, Z. Wu, J. Ernst, D. Batra, D. Parikh, and S. Lee, "Counterfactual visual explanations," in *Proc. 36th Int. Conf. Mach. Learn.*, 2019.