#### Inner core static tilt inferred from intradecadal oscillation in the Earth's rotation

Yachong An<sup>1</sup><sup>†</sup>, Hao Ding<sup>1</sup><sup>\*</sup><sup>†</sup>, Zhifeng Chen<sup>1</sup>, Wenbin Shen<sup>1</sup>, Weiping Jiang<sup>2</sup><sup>\*</sup>

1 School of Geodesy and Geomatics, Hubei LuoJia Laboratory, Wuhan University, 430079, Wuhan, China

2 GNSS Research Center, Wuhan University, Wuhan, China

\* Corresponding author. Email: <u>dhaosgg@sgg.whu.edu.cn</u>; wpjiang@whu.edu.cn

*† These authors contributed equally to this work.* 

#### Abstract

The geodynamic state of the inner core remains an enigma, encompassing the presence of a static tilt between the inner core and mantle. Following the experimental confirmation of an ~8.5yr signal in polar motion as the inner core wobble (ICW), a normal mode of the inner core, we report that the ~8.5yr oscillation contained in the length-of-day variations in the Earth's rotation has good phase consistency with it. Our analysis demonstrated a  $0.17\pm0.03^{\circ}$  static tilt of the inner core (more likely towards ~90°W) relative to the mantle, which is two orders of magnitude lower than the 10° assumed in certain geodynamic researches. This tilt is consistent with the assumption that the average density in the northwestern hemisphere of the inner core should be greater than that in the other regions. Besides, the observed ICW period ( $8.5\pm0.2yr$ ) suggests a  $0.52\pm0.05g/cm^3$  density jump at the inner core boundary.

## Introduction

The flat solid Earth consists mainly of a solid inner core, a liquid outer core, and a solid mantle

with the same center of mass, which is reduced to a series of layered elliptical surfaces on which the density is constant in the classical model<sup>1,2</sup>. The current theories regarding the Earth's rotation involve the consideration of the mantle's elliptical surfaces of constant density, whose symmetry axes are aligned in the direction of rotation, and hydrostatic effects necessitate that the inner core's figure axis  $\Omega_{ic}$  (as defined in Appendix A of ref. 2) and rotation axis  $\Omega'_m$  are aligned with the mantle's figure or rotation axis  $\Omega_m$  (which are nearly identical due to centrifugal torque) in order to maintain equilibrium. The presence of random torques acting on the inner core results in a slight tilt and further excites a prograde rotation mode known as the inner core wobble (ICW), i.e., the inner core's figure axis  $\Omega_{ic}$ wobbles about its rotation axis  $\Omega'_m^{2-4}$  (also represents the direction of the lowest gravitational potential energy of the mantle-inner core system). The above 'tilt' between the  $\Omega_{ic}$  and  $\Omega'_m$  is a generally dynamic tilt, and in this case, the ICW theoretically appears only in the polar motion (PM) of the Earth's rotation<sup>2,3,5</sup>. In addition, the ICW period is very sensitive to the density jump  $\Delta \rho_{ICB}$  at the inner core boundary (ICB;  $\Delta \rho_{\rm ICB}$  is still not well constrained<sup>6</sup>), and based on the PREM model<sup>1</sup>, theory predicts that its period falls in the range of 6.6-7.8yr<sup>3,7-9</sup>. However, the elliptical surfaces of constant density within the heterogeneous mantle may exhibit random tilting around its rotation axis  $\Omega_m$ considering its solid properties, particularly with significant uncertainties at the core-mantle boundary (CMB). Consequently, the inner core's rotation axis  $\Omega'_m$ , which signifies the direction of the static equilibrium of the inner core (and corresponds to the lowest gravitational potential energy of the mantle-inner core system<sup>10</sup>), was previously believed to deviate from alignment with the mantle's axis  $\Omega_m$  and instead possess a tilt relative to it, and thereby the 'tilt' between the  $\Omega'_m$  and  $\Omega_m$  is called as static tilt. To explain the decadal oscillations in both the PM and the length-of-day variation ( $\Delta LOD$ ) as the possible ICW, the inner core's rotation axis  $\Omega'_m$  is proposed to coincide with the dipole axis of the geomagnetic field (tilted 10° westwards from  $\Omega_m$ )<sup>11</sup>. Despite the absence of confirmed observations of the ICW<sup>12,13</sup> and the lack of universal acceptance of the excessive static tilt of 10°, the possibility of a static-tilted inner core remains, and further investigation has been conducted to explore the impact of a static tilt on the period of the ICW<sup>12</sup>. Theoretically, such a static tilt must affect some modes that are sensitive to the inner core. However, no relevant eigenfrequency deviation has been clearly detected in the core-sensitive normal modes of Earth's free oscillation<sup>14,15</sup>, which denotes that this static tilt is still uncertain, it may not exist or is quite small. Overall, a statically tilted inner core will be of great importance to some fundamental research about the Earth, such as the differential rotation of the inner core, the Earth's surface gravity changes, the seismic tomography of the deep Earth, and the Geodynamo theory<sup>6,12,14,16-20</sup>.

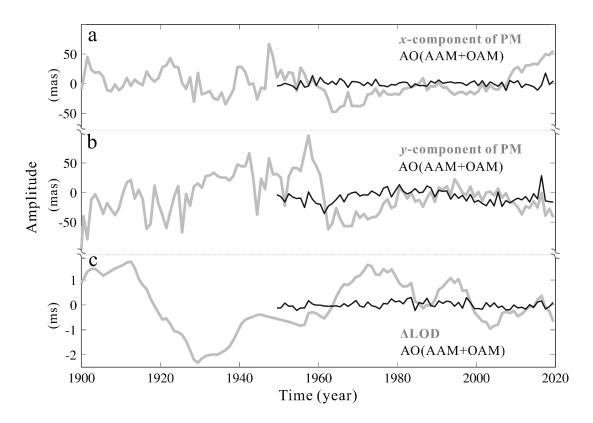
A statically tilted inner core will induce changes in the rotational normal modes of the Earth, with the ICW being the most sensitive. In the presence of a statically tilted inner core, the ICW will manifest not only in the PM but also in the  $\Delta LOD^{11}$ . By identifying a similar periodic signal in the  $\Delta LOD$  and establishing its correlation with the ICW identified in the PM, we can, in turn, ascertain the presence of a statically tilted inner core. Furthermore, the angle  $\theta$  of static tilt can be determined by comparing the corresponding amplitudes of the two signals (in the PM and in the  $\Delta LOD$ , respectively).

#### **Results and Discussion**

#### The ~8.5yr ICW signal appearing in the PM and ΔLOD

In this study, we report the results from the  $\Delta$ LOD and PM time series. The chosen  $\Delta$ LOD time series is a yearly time series with a 1900-2020 time span. For the PM time series, the 1900-2020 EOPC01 time series with one-year sampling is used (*x* and *y* components). The pretreatments of the

 $\Delta$ LOD and PM time series are shown in the Methods. Figure 1 shows the  $\Delta$ LOD and PM records used. For the periodic signals present in the PM and  $\Delta$ LOD, the consensus is that they are excited by the Earth's internal or external sources through the conversion of angular momentum<sup>21</sup>. Hence, we need to rule out the influence of external excitation sources before determining that a target signal is from the Earth's internal motion. There are three external excitation sources of the PM and  $\Delta$ LOD changes, the atmospheric, oceanic, and hydrological effects. Of these, the first two effects are the two main external excitation sources<sup>21-23</sup>; although hydrological effects will also excite the Earth's rotation changes, previous studies have proven that the hydrological effects have no significant contribution to the target 5.5-10yr period band<sup>13,23</sup> and different hydrological models have clear deviations<sup>13,24</sup>. Hence, similar to previous studies<sup>13,22</sup>, we only consider the atmospheric and oceanic effects. The PM and  $\Delta$ LOD excited by the atmospheric angular momentum (AAM) and oceanic angular momentum (OAM) are also shown in Figure 1.



**Figure 1. The used PM and \DeltaLOD records.** The *x* component (a) and *y* component (b) of the observed PM records from 1900 to 2020 (grey curves) and the PM excited by the AAM+OAM (AO: black curve) from 1949 to 2020; (c) the observed  $\Delta$ LOD record from 1900 to 2020 (grey curves) and the  $\Delta$ LOD excited by the AAM+OAM (AO: black curve) from 1949 to 2020.

Different from the oceanic tidal signals that have both prograde and retrograde components in PM<sup>25-27</sup>, the ICW is a prograde motion (the same as the Chandler wobble, i.e., the mantle wobble); in the complex spectra of the PM, a prograde/retrograde wobble only has a positive/negative frequency. The identification of the well-known Chandler wobble is based on this feature<sup>28-30</sup>. Therefore, as a prograde motion, the ICW only appears on the positive frequency axis of the PM spectrum and this is a distinguishing feature for identifying it. Based on the 1960-2017 PM record without removing the AO (AAM+OAM) effects, a previous study<sup>13</sup> used this feature to identify an ~8.7yr signal for the ICW; here, we perform independent detection by using a longer record (1949-2020) and further consider the

AO effects. Figure 2 shows the normalized AR-z spectra (see Methods) of the PM and  $\Delta$ LOD records in the 1949-2020 time span, in which the AO effects have been removed. Figure 2a shows four different harmonic signals (~5.9yr, ~7.3yr, ~8.5yr, and ~9-11yr) in the positive frequency axis; only the ~8.5yr signal has no corresponding spectral peak in the negative frequency axis (The AR-z method is meant for determining the presence of a signal and estimating its frequency, the amplitude of it contains no direct information about the actual complex amplitude of the detected signal). The corresponding Fourier spectra of the PMs (observed and AO excited) show similar findings (see Figure. S2b in the Supplementary Information). Among these harmonics, the ~5.9yr signal has been suggested as the inner core oscillation coupled with torsional wave in the Earth's core but still remains controversial<sup>31-</sup> <sup>33</sup>; the ~7.3yr signal can be interpreted as the Magneto-Coriolis eigenmode in the Earth's core based on a theoretical model<sup>34</sup>; the peak in the  $\sim$ 9-11yr is possible from the  $\sim$ 11yr Schwabe solar cycle. The adjacent ~13yr signal (Figure 2a) also has both positive and negative frequencies; similar period was also found in the geomagnetic dipole field<sup>35</sup>, but the underlying mechanism is still enigmatic; the ~18-23yr spectral peak may be mainly caused by the 18.6yr tidal signal and the ~22yr Hale solar cycle or high-latitude MAC (magnetic-Archimedes-Coriolis forces) wave<sup>36</sup> in the Earth's core; those periods are too long to be the ICW<sup>3,7-9</sup>. Therefore, the 8.52±0.19yr signal is the only candidate for the ICW. Since no other mechanism has been proposed to account for such a prograde ~8.5yr motion, and the AO effects have been removed, we can conclude that the 8.5yr signal is the ICW. In addition, the uncertainties for the estimates in this study were based on a bootstrap procedure<sup>37</sup>.

Comparing Figures 2a and 2b, a finding is that the six periodic/quasi-periodic signals in the positive frequency axis of the PM spectra are also present in the spectrum of the  $\Delta$ LOD. This mainly benefits from the high-frequency resolution of the AR-z spectrum and its strong sensitivity to harmonic

signals<sup>38</sup>; the Fourier spectra can only identify parts of those signals (see Figure S2). These consistencies deserve further attention, but we only focus on the 8.5yr signal (the ICW signal). Figure 2b confirms that the ICW signal is also present in the  $\Delta$ LOD (with an 8.47±0.32yr period); this finding preliminarily suggests that there should be a static tilt between the inner core and the mantle. Given that the AO effects have no significant contribution to the target signal, we use the 1900-2020 PM and  $\Delta$ LOD records to extract the ~8.5yr signal to obtain higher resolutions. For simplicity, we directly use a cosine least-square fitting process.

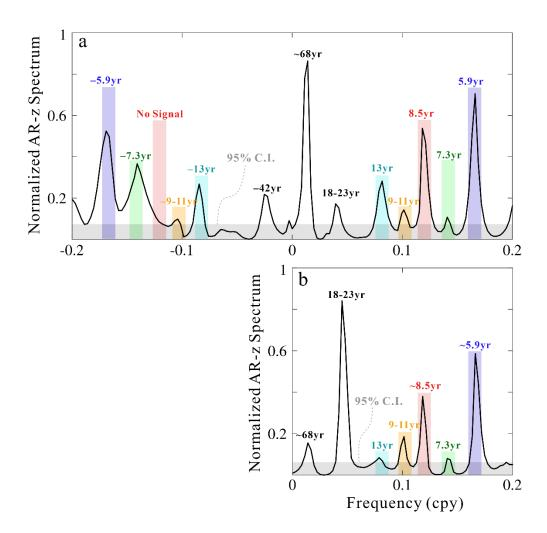


Figure 2. Normalized AR-z spectra of the PM (a) and ΔLOD (b) records from the 1949-2020 time

**span.** The AO (AAM+OAM) effects were removed from the used records. Different colored rectangles indicate different periodic signals.

#### Static tilt between the inner core and mantle

To further obtain the orientation of the static tilt angle  $\theta$  and its magnitude, we need to determine the fluctuation characteristics of the axial torque  $\Gamma_z (\propto d\Delta \text{LOD}/dt$ ; see Methods) exerted on the mantle. Hence, we directly fit the ~8.5yr signal from  $d\Delta \text{LOD}/dt$ ; the fitted results from  $\Delta \text{LOD}$  can be found in Figure S3.

Figure 3 shows the fitted ICW from the  $d\Delta \text{LOD}/dt$  and the x and y components of the PM. Clearly, the ICW from the y-component is ahead of that from the x-component by  $\sim \pi/2$  (see green areas in Figure 3); since the directions of x and y have a  $\pi/2$  angle difference in the equatorial plane, these findings are acceptable. The most important point obtained from Figure 3 is that, for the first time, we find that the ICW signals contained in the y component of the PM and  $d\Delta \text{LOD}/dt$  have almost synchronous phases; the extracted oscillations using a more complicated method (the normal timefrequency transform, NTFT<sup>39</sup>) show almost the same results (see Figure S3). This synchronicity is not a random phenomenon and at least demonstrates that the inner core tilts in a particular direction (see the possible scenario in Figure 4). The axial torque  $\Gamma_z$  reaches its peak/trough only when the  $\Gamma_z$  is in the plane defined by the static tilted axis  $\Omega'_m$  and the rotation axis of the mantle  $\Omega_m$ ; hence, we can deduce that the inner core tilts should be along the ~90°E–90°W direction.

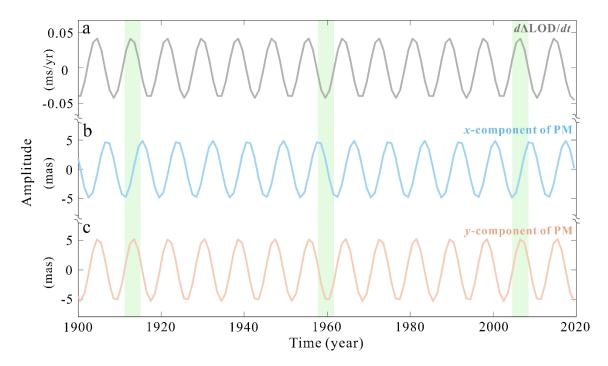


Figure 3. The least-square fitted ~8.5 yr signals from different records. From (a) the  $d\Delta LOD/dt$ ; (b) x component of the PM, and (c) y component of the PM. The time span used is 1900-2020, and the sampling interval is one year.

Given the *y* component of the PM along the 90°W longitude, the phase synchronization in Figures 3a and 3c indicates that the inner core is more likely tilted in the 90°W direction, which is also similar to that suggested by previous studies<sup>11,12,40,41</sup>. In terms of the long-term dynamic conservation of the Earth's angular momentum, this static westwards tilt is consistent with the effect of the non-axisymmetric mass of the inner core, i.e., the western hemisphere (more specifically, the northwestern hemisphere) of the inner core should have greater average densities. To explain the asymmetry between the inner core's eastern and western hemispheres in seismological observations<sup>42,43</sup>, a previous dynamical model considers the crystallization and melting at the surface of the inner core and has similar suggestions<sup>44</sup>, i.e., the western hemisphere of the inner core is denser than its eastern hemisphere. Interestingly, a seismological study has suggested that the western hemisphere of the inner core's western

hemisphere was also suggested<sup>46</sup>; a more nuanced research found that the western zone is largely confined to the northern hemisphere<sup>47</sup>; those suggestions are generally consistent with the westwards statically tilted inner core that we found.

Here we can propose the following scenario as schematically depicted in Figure 4: There is a static westward tilt  $\theta$  between the inner core and the mantle, resulting in the inner core exhibiting a wobbling motion around the tilted axis  $\Omega'_m$ . This wobbling motion leads to the exchange of angular momentum between the mantle and inner core in both the equatorial and axial directions of the mantle, consequently giving rise to the appearance of the ICW in both the PM and  $\Delta$ LOD. The inner core and mantle then obtain the maximum or minimum deviation at ~90°E–90°W (i.e.,  $x \approx 0$ ) equatorial diameter; the torque on the inner core (equatorial plane of the inner core) thus has a maximum/minimum component on the axis of rotation when  $x \approx 0$ . At the same time, the  $\Delta$ LOD is also 0 due to a first derivative relationship with the exchange of the axial angular momentum (see Figure S3). Therefore, there will be a good phase consistency between the  $d\Delta$ LOD/dt and the y component of the PM for the ICW (confirmed in Figure 3).

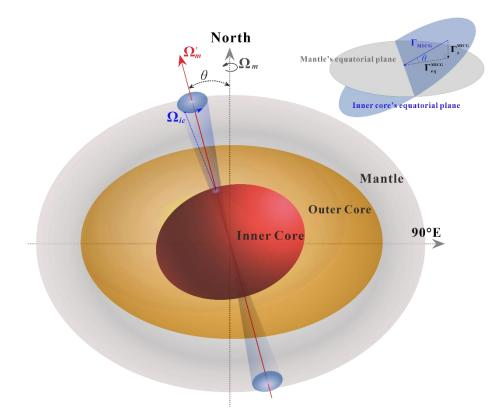


Figure 4. Schematic depiction of the tilted ICW. The figure axis of the inner core wobbles about its rotation axis tilted to the mantle in a small circular orbit (see blue shaded area).  $\Omega_m$  is the rotation axis of the mantle,  $\Omega'_m$  and  $\Omega_{ic}$  are respectively the rotation axis and dynamic figure axis of the inner core, and  $\theta$  is the static tilt angle between  $\Omega_m$  and  $\Omega'_m$ . The upper right subgraph shows how to get  $\theta$  from the torques  $\left| \Gamma_z^{\text{MICG}} \right|$  and  $\left| \Gamma_{\text{eq}}^{\text{MICG}} \right|$  (see also in Methods).

Next, we estimate the tilt  $\theta$ . The heterogeneous mantle forms a tilted rotation axis of the inner core  $\Omega'_m$  which has the lowest mantle-inner core gravitational (MICG) potential energy (the axis at the equilibrium state); the deviation of the inner core's figure axis  $\Omega_{ic}$  from the equilibrium state caused by the ICW will result in a MICG restoring torque  $\Gamma_{\text{MICG}}$  which always brings the inner core back to the equilibrium state, that is, the torque  $\Gamma_{\text{MICG}}$  always in the plane (blue plane in Figure 4) perpendicular to the inner core's rotation axis  $\Omega'_m$ ; the plane is also the mean equatorial plane of the inner core. This MICG torque can also be decomposed into the equatorial and axial torques exerted on

the mantle due to the tilt of the inner core. If there is no static tilt between the inner core and mantle, the axial torque exerted on the mantle will be 0, and the entire gravitational torque will provide the equatorial torque exerted on the mantle.

Under the MICG coupling, the equatorial torque exerted on the mantle can be written as the following (see Methods):

$$\left| \boldsymbol{\Gamma}_{\text{eq}}^{\text{MICG}} \right| = (\boldsymbol{C}_m - \boldsymbol{A}_m) \boldsymbol{\Omega}_0^2 \left| \boldsymbol{\chi}_{\text{ICW}}(t) \right|$$
(1)

where  $\chi_{ICW}(t)$  is the excitation sequence of the ICW in the PM, and the observed ICW is almost the same as its excitation sequence due to the low frequency<sup>21,48</sup> (see Methods). Since the ICW identified in the PM has an amplitude of 4.7±0.4 mas, we can calculate  $|\Gamma_{eq}^{MICG}|$  to be  $(2.87\pm0.24)\times10^{19}$  N·m. According to the theorem of angular momentum, the axial torque exerted on the mantle is written as the following (see Methods):

$$\left|\Gamma_{z}^{\text{MICG}}\right| = \frac{\Omega_{0}C_{m}}{\text{LOD}}\frac{d(\Delta \text{LOD}_{\text{ICW}})}{dt}$$
(2)

Substituting the amplitude of 0.046±0.005 ms/yr (corresponding to the amplitude of 0.061±0.007 ms of  $\Delta \text{LOD}_{\text{ICW}}$ ) and the period of 8.5yr for the observed ICW signal in the  $\Delta \text{LOD}$  into Equation (2), the axial torque  $|\Gamma_z^{\text{MICG}}|$  is calculated to be  $(8.61\pm0.95)\times10^{16}$  N·m; this is only a small component of the equatorial torque of the inner core caused by the ICW due the inner core static tilt. Therefore, the static tilt angle  $\theta$ , or the angle between the axis about which the inner core wobbles and the rotation axis of the mantle, is calculated as  $\arctan\left(|\Gamma_z^{\text{MICG}}|/|\Gamma_{eq}^{\text{MICG}}|\right)$  (see Figure 4) and equal to  $0.17\pm0.03^\circ$ ; this is much smaller than previous assumptions.

Our observed ICW period is slightly larger than the theoretical values  $(6.6-7.8 \text{yr})^{3,7-9}$ , but considering that even the generally accepted Chandler wobble observation period of prograde ~430 days is ~30 days longer than its theoretical periods<sup>28-30</sup>, free core nutation observation period of

retrograde ~430 days is ~20 days shorter than its theoretical periods<sup>49,50</sup>, and that the density jump  $\Delta \rho_{ICB}$  at the ICB was also poorly determined<sup>6,51</sup>, this deviation is accepted. Considering this newly determined period of the ICW, we can also invert the density jump  $\Delta \rho_{ICB}$ . Taking the density profiles of the PREM model as a reference, we finally obtained  $\Delta \rho_{ICB} = 0.52 \pm 0.05$  g/cm<sup>3</sup> (see Methods), which is smaller than that of the PREM model (0.598 g/cm<sup>3</sup>).

In summary, based on the Earth's rotation observations (PM and  $\Delta$ LOD), we experimentally confirmed for the first time that the 8.5yr signal is the ICW. The evidence indicates that the inner core is tilted to the mantle along ~90°W, and the inverted tilt angle is 0.17±0.03°; this static tilt angle means that the average density in the northwest hemisphere of the inner core should be greater. The larger observed period may also indicate that the eastwards differential rotation rate of the inner core should be much less than 1° per year<sup>12,16</sup>. Besides, the density jump of 0.52±0.05 g/cm<sup>3</sup> at the ICB is also inverted based on the observed ICW period. Undeniably, it is difficult for seismological observations to detect such inner core static tilt directly, but interestingly, the results from seismological studies showed that the western/northwestern hemisphere (or at least its top layer) of the inner core may be relatively denser<sup>42-47</sup>. These suggestions, although they have some uncertainties, are qualitatively consistent with our finding of a westwards-tilted inner core, and we suggest such consistency should be helpful to the inner core oscillation or differential rotation.

#### Methods

#### Conservation of angular momentum of the mantle and inner core

Considering the mantle alone, the law of angular momentum can be rewritten as<sup>48</sup>:

$$\frac{d}{dt}\mathbf{H}_{m} + \mathbf{\Omega} \times \mathbf{H}_{m} = \mathbf{\Gamma}_{m}$$
(3)

where Earth's angular velocity  $\Omega = \Omega_0[m_1, m_2, 1+m_3]^T$ ; the mantle angular momentum is:

$$\mathbf{H}_{m} = \mathbf{I}_{m} \mathbf{\Omega} \tag{4}$$

The asymmetric part of the mantle mentioned above is insignificant relative to its axisymmetric part, and the mantle can still be approximately as axisymmetric in the calculation of torque for simplicity;  $I_m$  is the mantle moment of inertia tensor initially expressed in the principal axes:

$$\mathbf{I}_{m} = \begin{bmatrix} A_{m} & 0 & 0\\ 0 & A_{m} & 0\\ 0 & 0 & C_{m} \end{bmatrix}$$
(5)

Combining the above equations with the eigenfrequency of the free Euler wobble replaced by the Chandler wobble  $\sigma_{CW}$ , the equatorial torque exerted on the mantle can be obtained by the observed PM

$$\frac{i}{\sigma_{\rm CW}} \frac{d\mathbf{m}}{dt} + \mathbf{m} = \chi(t) = \frac{\Gamma_{\rm eq}}{i(C_m - A_m)\Omega_0^2}$$
(6)

where  $\Gamma_{eq} = \Gamma_1 + i\Gamma_2$  is the equatorial torque exerted on the mantle;  $\Omega_0 = 7.29212 \times 10^{-5} \text{ s}^{-1}$  is the mean (sidereal) rotation rate<sup>9</sup>;  $A_m = 7.0999 \times 10^{37} \text{ kg} \cdot \text{m}^2$  and  $C_m = 7.1236 \times 10^{37} \text{ kg} \cdot \text{m}^2$  are the equatorial and axial moments of inertia of the mantle, respectively;  $\mathbf{m} = m_1 + im_2 = x - iy$  is the observed PM;  $\chi(t) = \chi_1 + i\chi_2$ is its excitation function. The relation between an excitation function of complex frequency  $\sigma$  and the motion of the observed pole is  $\chi(t) = (1 - \sigma/\sigma_{CW})\mathbf{m}$  (in which  $\sigma_{CW} = \omega_{CW} + i\gamma_{CW}$ ,  $\omega_{CW} = 2\pi \cdot 0.843$  cpy and  $\gamma_{CW} = \omega_{CW}/2Q_{CW}$ ;  $Q_{CW} \approx 30{\text{-}}150)^{52,53}$ . Thus, there is little difference between excitation and observation in the low-frequency band.

Similarly, the axial torque exerted on the mantle can be obtained by the following:

$$\Omega_0 C_m \frac{dm_3}{dt} = \Gamma_z \tag{7}$$

where  $m_3 = -\Delta \text{LOD/LOD}$ ; LOD =86400s. Combining with Eqs. (1), (2), (6) and (7), we can directly infer the static tilted angle of the inner core from the ICW signal in the  $\Delta \text{LOD}$  and PM, which is

impossible in related previous studies<sup>11,12</sup>.

## Stabilized AR-z spectrum

A real discrete time series with the length of N equally spaced samples, which contains M harmonics, is written as (which satisfies the AR relation<sup>54</sup>):

$$x(n) = \sum_{j=1}^{M} \left[ \mathbf{A}_{j} \exp\left(in\sigma_{j}\right) + \mathbf{A}_{j}^{*} \exp\left(-in\sigma_{j}^{*}\right) \right], \ n = 1, 2, 3, \dots, N$$
(8)

where  $\mathbf{A}_j = A_j \exp(i\phi_j)/2$  is the complex amplitude ( $A_j$  and  $\phi_j$  are the amplitude and initial phase) and  $\sigma_j = \omega_j + i\alpha_j$  is the complex frequency of a given harmonic ( $\omega_j$  and  $\alpha_j$  are the angular frequency and decay rate). By using a frequency-domain AR method, the complex frequency  $\sigma_j$  can be estimated<sup>38</sup>. A Lorentzien power spectrum in the complex *z* plane can be formed as follows<sup>38</sup>:

$$P(\sigma_i) = \frac{1}{\left|\exp(\tilde{\sigma}_i) - \exp(i\sigma_i)\right|^2}, \quad i = 1, 2, \dots, N$$
(9)

where  $\tilde{\sigma}_i$  and  $\sigma_i$  are the estimated and referred complex frequencies, respectively. For the specific execution of the stabilized AR-z spectrum, please see the Supplementary Information.

## Constraint for the density jump at the ICB

The frequency of the ICW can be written as follows (in cpsd: cycle per solar day)<sup>3</sup>:

$$\sigma_{\rm ICW} = \left[ \alpha_3 (1 + \alpha_g) (e_s + S_{34}^g + S_{34}^p) \right] / \left( 1 + K^{\rm ICB} \right)$$
(10)

where the elastic compliances  $S_{34}^{g} = -1.812 \times 10^{-6}$ ,  $S_{34}^{p} = -2.686 \times 10^{-4}$  and  $K^{\text{ICB}}$  is a dimensionless coupling constant<sup>55</sup> and Real( $K^{\text{ICB}}$ )=  $1.11 \times 10^{-3}$ ;  $\alpha_3$  and  $\alpha_g$  have the following forms:

$$\begin{cases} \alpha_3 = 1 - (A'e'/A_s e_s)\alpha_g \\ \alpha_g = \frac{3G}{a_s^5 \Omega^2} \left( \left[ \frac{5\bar{\rho}}{3\rho_f} + 1 \right] A'e' - A_s e_s \right) - 1 \end{cases}$$
(11)

where  $\rho_f$  is the fluid density just outside the ICB,  $\bar{\rho}$  is the mean density of the inner core,  $A_s$  and  $e_s$  are the equatorial moment of inertia and the dynamical ellipticity of the inner core, respectively, and A'and e' have similar definitions but for a body of the inner core radius with the constant mass of that of the fluid core at the ICB<sup>2</sup>.

$$\begin{cases}
A_{s} = \frac{8\pi}{3} \int_{0}^{a_{s}} \rho(r) \left\{ r^{4} - \frac{1}{15} \frac{d[\varepsilon(r) \cdot r^{5}]}{dr} \right\} dr \\
A'e' = \frac{8\pi}{15} \rho_{f} a_{s}^{5} \varepsilon_{s} \\
A'\left(1 + \frac{e'}{3}\right) = \frac{8\pi}{15} \rho_{f} a_{s}^{5}
\end{cases}$$
(12)

in which  $\varepsilon(r)$  is the geometrical ellipticity of the Earth and  $a_s$  is the inner core radius. Taking the PREM model as a reference because it is the generally accepted model, underlying the conservation of the whole Earth's mass and angular momentum, we can modify the density of the outer core (based on the related expression given in PREM) and hence change the inner core density profile to obtain the observed ICW period. When the observed 8.5yr period is obtained, the corresponding  $\Delta \rho_{ICB}$  is the one we recommend using.

#### **Datasets and Preprocessing**

The PM observations were obtained from the EOPC01 dataset (1861/01-1889/12 with 0.1yr sampling and 1900/01-2019/12 with 0.05yr sampling); the  $\Delta$ LOD record was combined with a long-term dataset<sup>56</sup> (1623/06-2008/06 with 1yr sampling from IERS; EOPC01) and the EOPC04  $\Delta$ LOD record<sup>57</sup> (1962/01-2019/12 with 1-day sampling); the AAM (1949/01-2019/12, sampling at 6 hours) record was from the Special Bureau for the Atmosphere<sup>58-60</sup>. The AAM was calculated from NCEP/NCAR reanalyses archived on pressure surfaces, and the inverted barometer (IB) pressure term

was chosen as the mass term. The OAM record was obtained from the Special Bureau for the Oceans' datasets: ECCO\_50yr<sup>61</sup> (1949/01-2003/01, sampling at 10 days) and ECCO\_kf080i<sup>62</sup> (1993/01-2020/3, sampling at 1 day). To standardize the sampling intervals of the records, we down-sampled all records to 1yr, and to avoid aliasing effects in this down-sampling process, a low-pass filter (with a cut-off frequency  $f_c$ = 0.5 cpy) was used prior to down-sampling.

Note that although the theoretical amplitudes of the 8.85yr and 9.3yr zonal tides are quite small (only ~2 µs for the 9.3yr tide and less than 1 µs for the 8.85yr tide) and far less than the background noise level of the  $\Delta$ LOD time series, they were removed from this  $\Delta$ LOD record based on a given model<sup>63</sup> to avoid the effects of some well-known signals on the target ~8yr period band. The  $d\Delta$ LOD/dt was obtained by a classical discrete numerical derivation algorithm, i.e.,  $d\Delta$ LOD( $t_i$ )/dt=  $[\Delta$ LOD( $t_{i+1}$ )- $\Delta$ LOD( $t_i$ )]/ $\Delta t$ .

#### Data availability

All data used in this work are available via IERS (<u>https://www.iers.org/IERS/EN/DataProducts/data.html</u>).

## **Code availability**

The code of the AR-z spectrum has been uploaded to <u>https://agupubs.onlinelibrary.wiley.com/doi/10.1029/2018JB015890</u>. It is also available from the corresponding author H.D upon request.

## References

- 1. Dziewonski, A. M., & Anderson, D. L. (1981). Preliminary reference Earth model. *Physics of the Earth and Planetary Interiors*, 25(4), 297-356.
- Mathews, P. M., Buffett, B. A., Herring, T. A., & Shapiro, I. I. (1991). Forced nutations of the Earth: Influence of inner core dynamics: 1. Theory. *Journal of Geophysical Research: Solid Earth*, 96(B5), 8219-8242.
- 3. Dumberry, M. (2009). Influence of elastic deformations on the inner core wobble. *Geophysical Journal International*, 178(1), 57-64.
- Rochester, M. G., Crossley, D. J., & Zhang, Y. L. (2014). A new description of Earth's wobble modes using Clairaut coordinates: 1. Theory. *Geophysical Journal International*, 198(3), 1848-1877.
- 5. Guo, J. Y., Greiner-Mai, H., & Ballani, L. (2005). A spectral search for the inner core wobble in Earth's polar motion. *Journal of Geophysical Research: Solid Earth*, *110*(B10).
- Tkalčić, H. (2017). The Earth's inner core: Revealed by observational seismology. Cambridge University Press
- Rochester, M. G., & Crossley, D. J. (2009). Earth's long-period wobbles: a Lagrangean description of the Liouville equations. *Geophysical Journal International*, 176(1), 40-62.
- Crossley, D. J., & Rochester, M. G. (2014). A new description of Earth's wobble modes using Clairaut coordinates 2: Results and inferences on the core mode spectrum. *Geophysical Journal International*, 198(3), 1890-1905.
- 9. Mathews, P. M., Buffett, B. A., Herring, T. A., & Shapiro, I. I. (1991). Forced nutations of the Earth: Influence of inner core dynamics: 2. Numerical results and comparisons. *Journal of Geophysical Research: Solid Earth*, 96(B5), 8243-8257.
- 10. Chao, B. F. (2017). Dynamics of axial torsional libration under the mantle-inner core gravitational

interaction. Journal of Geophysical Research: Solid Earth, 122(1), 560-571.

- Greiner-Mai, H., Jochmann, H., & Barthelmes, F. (2000). Influence of possible inner-core motions on the polar motion and the gravity field. *Physics of the Earth and Planetary Interiors*, *117*(1-4), 81-93.
- 12. Guo, J. Y., & Ning, J. S. (2002). Influence of inner core rotation and obliquity on the inner core wobble and the free inner core nutation. *Geophysical Research Letters*, 29(8), 45-1.
- 13. Ding, H., Pan, Y., Xu, X. Y., Shen, W., & Li, M. (2019). Application of the AR-z spectrum to polar motion: A possible first detection of the inner core wobble and its implications for the density of Earth's core. *Geophysical Research Letters*, 46(23), 13765-13774.
- 14. Deuss, A. (2014). Heterogeneity and anisotropy of Earth's inner core. *Annual Review of Earth and Planetary Sciences*, *42*, 103-126.
- 15. Ding, H., & Chao, B. F. (2015). Data stacking methods for isolation of normal-mode singlets of Earth's free oscillation: Extensions, comparisons, and applications. *Journal of Geophysical Research: Solid Earth*, 120(7), 5034-5050.
- Song, X., & Richards, P. G. (1996). Seismological evidence for differential rotation of the Earth's inner core. *Nature*, 382(6588), 221-224.
- 17. Dumberry, M. (2008). Decadal variations in gravity caused by a tilt of the inner core. *Geophysical Journal International*, *172*(3), 921-933.
- Tkalčić, H. (2015). Complex inner core of the Earth: The last frontier of global seismology. *Reviews* of Geophysics, 53(1), 59-94.
- Triana, S. A., Dumberry, M., Cébron, D., Vidal, J., Trinh, A., Gerick, F., & Rekier, J. (2022). Core eigenmodes and their impact on the earth's rotation. *Surveys in Geophysics*, 1-42.

- 20. Wang, W., & Vidale, J. E. (2022). Earth's inner core rotation, 1971 to 1974, illuminated by innercore scattered waves. *Earth and Planetary Science Letters*, 577, 117214.
- 21. Gross, R. S. (2007). Earth rotation variations-long period. Treatise on Geophysics, 3, 239-294.
- Holme, R., & De Viron, O. (2013). Characterization and implications of intradecadal variations in length of day. *Nature*, 499(7457), 202-204.
- 23. Chen, J., Wilson, C. R., Kuang, W., & Chao, B. F. (2019). Interannual oscillations in earth rotation. Journal of Geophysical Research: Solid Earth, 124(12), 13404-13414.
- 24. Jin, S., Chambers, D. P., & Tapley, B. D. (2010). Hydrological and oceanic effects on polar motion from GRACE and models. *Journal of Geophysical Research: Solid Earth*, *115*(B2).
- 25. Herring, T. A., & Dong, D. (1994). Measurement of diurnal and semidiurnal rotational variations and tidal parameters of Earth. *Journal of Geophysical Research: Solid Earth*, 99(B9), 18051-18071.
- 26. Chao, B. F., & Ray, R. D. (1997). Oceanic tidal angular momentum and Earth's rotation variations. Progress in Oceanography, 40(1-4), 399-421.
- 27. Gross, R. S. (2000). The excitation of the Chandler wobble. *Geophysical Research Letters*, 27(15), 2329-2332.
- 28. Chandler, S. C. (1891). On the variation of latitude, II. The Astronomical Journal, 11, 65-70.
- 29. Newcomb, S. (1891). On the periodic variation of latitude, and the observations with the Washington primevertical transit. *The Astronomical Journal*, *11*, 81-82.
- 30. Colombo, G., & Shapiro, I. I. (1968). Theoretical model for the Chandler wobble. *Nature*, 217(5124), 156-157.
- 31. Buffett, B. A. (1996). Gravitational oscillations in the length of day. Geophysical Research Letters,

23(17), 2279-2282.

- 32. Buffett, B. A., & Mound, J. E. (2005). A Green's function for the excitation of torsional oscillations in the Earth's core. *Journal of Geophysical Research: Solid Earth*, *110*(B8).
- 33. Gillet, N., Jault, D., Canet, E., & Fournier, A. (2010). Fast torsional waves and strong magnetic field within the Earth's core. *Nature*, 465(7294), 74-77.
- 34. Gillet, N., Gerick, F., Jault, D., Schwaiger, T., Aubert, J., & Istas, M. (2022). Satellite magnetic data reveal interannual waves in Earth's core. *Proceedings of the National Academy of Sciences*, *119*(13), e2115258119.
- 35. Jin, R. S., & Thomas, D. M. (1977). Spectral line similarity in the geomagnetic dipole field variations and length of day fluctuations. *Journal of Geophysical Research*, *82*(5), 828-834.
- 36. Nicolas, Q., & Buffett, B. (2023). Excitation of high-latitude MAC waves in Earth's core. *Geophysical Journal International*, 233(3), 1961-1973.
- 37. Efron, B., & Tibshirani, R. (1986). Bootstrap methods for standard errors, confidence intervals, and other measures of statistical accuracy. *Statistical Science*, 54-75.
- Ding, H., & Chao, B. F. (2018). Application of stabilized AR-z spectrum in harmonic analysis for geophysics. *Journal of Geophysical Research: Solid Earth*, 123(9), 8249-8259.
- 39. Liu, L., Hsu, H., & Grafarend, E. W. (2007). Normal Morlet wavelet transform and its application to the Earth's polar motion. *Journal of Geophysical Research: Solid Earth*, *112*(B8).
- 40. Greiner-Mai, H. (1997). Possible relations between the rotational axis of the earth's inner core and the magnetic dipole axis. *Astronomische Nachrichten*, *318*(1), 63-71.
- 41. Szeto, A. M. K., & Smylie, D. E. (1989). Motions of the inner core and mantle coupled via mutual gravitation: regular precessional modes. *Physics of the Earth and Planetary Interiors*, 54(1-2),

38-49.

- 42. Tanaka, S., & Hamaguchi, H. (1997). Degree one heterogeneity and hemispherical variation of anisotropy in the inner core from PKP (BC)–PKP (DF) times. *Journal of Geophysical Research: Solid Earth*, 102(B2), 2925-2938.
- 43. Creager, K. C. (1999). Large-scale variations in inner core anisotropy. *Journal of Geophysical Research: Solid Earth*, 104(B10), 23127-23139.
- 44. Alboussière, T., Deguen, R., & Melzani, M. (2010). Melting-induced stratification above the Earth's inner core due to convective translation. *Nature*, *466*(7307), 744-747.
- 45. Monnereau, M., Calvet, M., Margerin, L., & Souriau, A. (2010). Lopsided growth of Earth's inner core. *Science*, *328*(5981), 1014-1017.
- 46. Zhang, Y., Nelson, P., Dygert, N., & Lin, J. F. (2019). Fe alloy slurry and a compacting cumulate pile across Earth's inner-core boundary. *Journal of Geophysical Research: Solid Earth*, 124(11), 10954-10967.
- 47. Brett, H., Hawkins, R., Waszek, L., Lythgoe, K., & Deuss, A. (2022). 3D transdimensional seismic tomography of the inner core. *Earth and Planetary Science Letters*, 593, 117688.
- 48. Kuang, W., Chao, B. F., & Chen, J. (2017). Decadal polar motion of the Earth excited by the convective outer core from geodynamo simulations. *Journal of Geophysical Research: Solid Earth*, 122(10), 8459-8473.
- 49. Zhang, H., & Shen, W. (2021). Core-mantle topographic coupling: a parametric approach and implications for the formulation of a triaxial three-layered Earth rotation. *Geophysical Journal International*, 225(3), 2060-2074.
- 50. Getino, J., & Ferrándiz, J. M. (2001). Forced nutations of a two-layer Earth model. Monthly Notices

of the Royal Astronomical Society, 322(4), 785-799.

- 51. Masters, G., & Gubbins, D. (2003). On the resolution of density within the Earth. *Physics of the Earth and Planetary Interiors*, *140*(1-3), 159-167.
- 52. Furuya, M., & Chao, B. F. (1996). Estimation of period and Q of the Chandler wobble. *Geophysical Journal International*, *127*(3), 693-702.
- 53. An, Y., & Ding, H. (2022). Revisiting the period and quality factor of the Chandler wobble and its possible geomagnetic jerk excitation. *Geodesy and Geodynamics*, *13*(5), 427-434.
- 54. Chao, B. F. (1990). On the use of maximum entropy/autoregressive spectrum in harmonic analysis of time series. *Pure and Applied Geophysics*, *134*(2), 303-311.
- 55. Mathews, P. M., Herring, T. A., & Buffett, B. A. (2002). Modeling of nutation and precession: New nutation series for nonrigid Earth and insights into the Earth's interior. *Journal of Geophysical Research: Solid Earth*, 107(B4), ETG-3.
- 56. Stephenson, F. R., & Morrison, L. V. (1985). Non-tidal changes in the length of the day: 700 BC to AD 1982. *Geophysical Surveys*, 7, 201–210.
- 57. Bizouard, C. (2018). Continental drift of the rotation pole: observation and theory. *IOP Conference Series Materials Science and Engineering*, 468(1), 012005.
- 58. Kalnay, E., Kanamitsu, M., Kistler, R., Collins, W., Deaven, D., Gandin, L., ... & Joseph, D. (1996). The NCEP/NCAR 40-year reanalysis project. *Bulletin of the American meteorological Society*, 77(3), 437-472.
- Barnes, R. T. H., Hide, R., White, A. A., & Wilson, C. A. (1983). Atmospheric angular momentum fluctuations, length-of-day changes and polar motion. *Proceedings of the Royal Society of London*. *A. Mathematical and Physical Sciences*, 387(1792), 31-73.

- 60. Salstein, D. A., & Rosen, R. D. (1997). Global momentum and energy signals from reanalysis systems. *NASA*, (19990018984).
- Gross, R. S., Fukumori, I., & Menemenlis, D. (2005). Atmospheric and oceanic excitation of decadal-scale Earth orientation variations. *Journal of Geophysical Research: Solid Earth*, *110*(B9).
- 62. Gross, R. S. (2009). An improved empirical model for the effect of long-period ocean tides on polar motion. *Journal of Geodesy*, *83*(7), 635-644.
- 63. Ray, R. D., & Erofeeva, S. Y. (2014). Long-period tidal variations in the length of day. *Journal of Geophysical Research: Solid Earth*, *119*(2), 1498-1509.

## Acknowledgements

The authors thank Wei Wang and B.F. Chao for their useful suggestions and discussion. This study is supported by the National Natural Science Foundation of China (Grants: 41974022, 41721003, and 42192531), the Special Fund of Hubei Luojia Laboratory (grant # 220100002), the Educational Commission of Hubei Province of China (Grant: 2020CFA109), and Key Laboratory of Geospace Environment and Geodesy, Ministry of Education, Wuhan University (grant # 210204).

## **Authors contributions**

D.H and W.J supervised the project. Y.A and D.H conceived the idea and designed the experiments. Y.A conceived the data analysis and wrote the first draft. D.H prepared the figures, assisted in the overall conceptualization and interpretation of results, and contributed substantially to the writing of the manuscript. Z.C, W.J and W.S contributed to discussions of the data and analysis. All authors participated in the writing of the manuscript.

# **Competing interests**

The authors declare that they have no competing interests.

Correspondence and requests for materials should be addressed to Hao Ding and Weiping Jiang.

Supplementary Information for:

## Inner core static tilt inferred from intradecadal oscillation in the Earth's rotation

Yachong An<sup>1,3</sup>, Hao Ding<sup>1,3</sup>\*, Zhifeng Chen<sup>1</sup>, Wenbin Shen<sup>1</sup>, Weiping Jiang<sup>2</sup>\*

1 School of Geodesy and Geomatics, Hubei LuoJia Laboratory, Wuhan University, 430079, Wuhan,

China

2 GNSS Research Center, Wuhan University, 430079, Wuhan, China

3 These authors contributed equally: Yachong An, Hao Ding

\* Corresponding author. Email: <u>dhaosgg@sgg.whu.edu.cn</u>; <u>wpjiang@whu.edu.cn</u>

## This file includes:

Supplementary Text

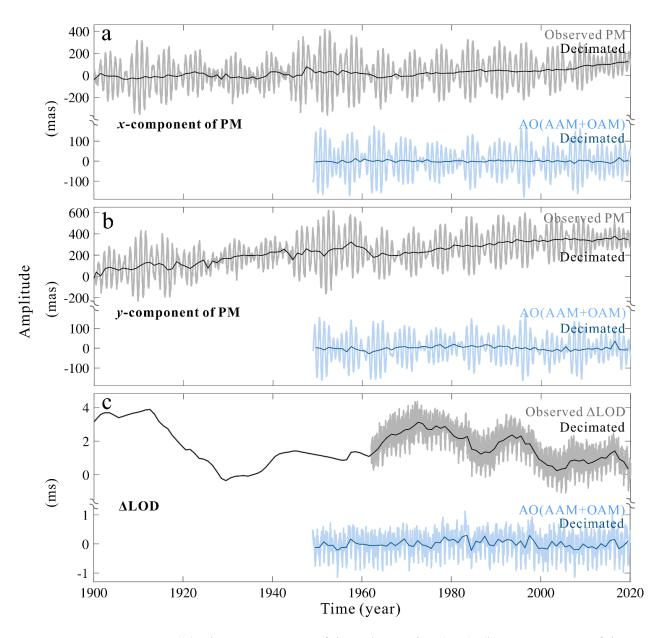
Supplementary Figure 1 to Figure 3

Supplementary References (1 and 2)

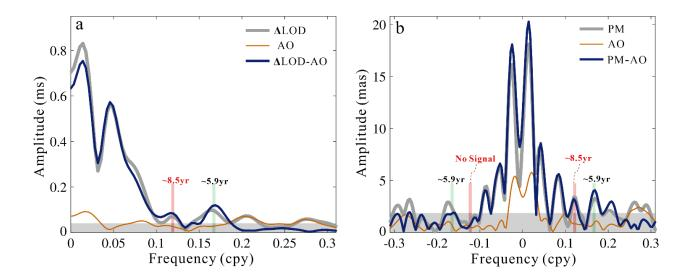
#### The execution of the stabilized AR-z spectrum

The Lorentzien power spectrum, Eq (9) in the main text, is constructed by "blindly" forcing the AR solution for each and every elementary Fourier frequency bin. An AR-z (Lorentzien) peak will appear in the frequency spectrum whenever a pole exists, signifying a harmonic signal at the frequency in question<sup>1</sup>. In the Fourier frequency bins (or the z-domain bins), where no actual signal exists, the apparent AR spectrum is due solely to noise in a statistically random way; a test code can be found in Ref. 1. To further suppress the error estimation caused by noise, i.e., constructing the stabilized AR-z spectrum<sup>1</sup>, the Monte Carlo method is introduced. Adding an artificial white noise series to a data record will obtain an AR-z spectrum; this contains artificial white noise. This process is repeated *K* times ( $K \ge 300$ ); the stabilized AR-z spectrum is finally obtained by raising the product spectrum to the *K*-th power. The end result is an accentuation of real-signal peaks against the reduced-variance background noise spectrum (see details in Ref. 1).

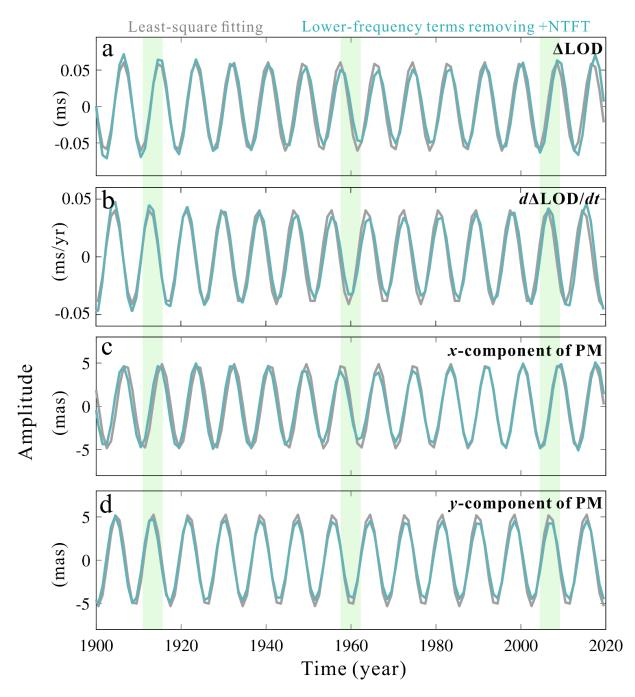
There are two important paraments for constructing the stabilized AR-z spectrum, the added noise level *R* and the *Q* factor for the target signal. For *R*, given that we used the MATLAB code 'randn.m' to produce the white noise which contains random 71 numbers (the used  $\Delta$ LOD/PM have a 71yr long, 1949-2020), we selected *R*= 0.05 for the  $\Delta$ LOD, and *R*= 6 for the PM. As for *Q*, since we did not know the *Q* of the target signal in advance, we chose a value close to infinity, *Q*= 1×10<sup>20</sup>.



**Supplementary Figure 1.** (a) The *x* component of the polar motion (PM), (b) *y* component of the PM, and (c) length-of-day variation ( $\Delta$ LOD) observation with their corresponding excited results by the atmospheric and oceanic angular momentum (AAM+OAM; AO). Here, the *x* and *y* components of the PM are the reported location of the celestial intermediate pole within the terrestrial reference frame, with the *x* component along the Greenwich meridian and the *y* component along 90°W longitude.



**Supplementary Figure 2.** (a) Fourier amplitude spectra of the observed length-of-day variation ( $\Delta$ LOD) sequence (949.5-2019.5), the  $\Delta$ LOD excited by atmospheric and oceanic angular momentum (AAM+OAM, abbreviated as AO), and the residual sequence ( $\Delta$ LOD-AO). Panel (b) is similar to panel (a) but considers the polar motion (PM; *x*-*iy*). The grey shading represents the background noise level. Different from the AR-z spectra, in the target frequency band, only the ~5.9yr and the ~8.5yr signals can be identified in the Fourier spectra. The AO effects clearly have no significant contribution to the target frequency band. Using this figure, we find that only the ~8.5yr signal satisfies the special feature of the inner core wobble (ICW) of only having a positive frequency.



**Supplementary Figure 3.** The extracted ~8.5yr oscillations using the least-square fitting method (grey curves) and the normal time-frequency transform (NTFT)<sup>2</sup> combined with removing the low-frequency terms (cyan curves) from the (a) length-of-day variation ( $\Delta$ LOD), (b)  $d\Delta$ LOD/dt, (c) x component of the PM, and (d) y-component of the polar motion (PM). The results of the NTFT can be used to reconstruct the time-varying amplitude of the ~8.5yr oscillations and provide further validation of the results in the Main.

## References

- Ding, H., & Chao, B. F. (2018). Application of stabilized AR-z spectrum in harmonic analysis for geophysics. *Journal of Geophysical Research: Solid Earth*, 123(9), 8249-8259.
- 2. Liu, L., Hsu, H., & Grafarend, E. W. (2007). Normal Morlet wavelet transform and its application to the Earth's polar motion. *Journal of Geophysical Research: Solid Earth*, *112*(B8).