Coordinate-wise Control Variates for Deep Policy Gradients

Yuanyi Zhong¹ Yuan Zhou¹² Jian Peng¹

Abstract

The control variates (CV) method is widely used in policy gradient estimation to reduce the variance of the gradient estimators in practice. A control variate is applied by subtracting a baseline function from the state-action value estimates. Then the variance-reduced policy gradient presumably leads to higher learning efficiency. Recent research on control variates with deep neural net policies mainly focuses on scalarvalued baseline functions. The effect of vectorvalued baselines is under-explored. This paper investigates variance reduction with coordinatewise and layer-wise control variates constructed from vector-valued baselines for neural net poli-We present experimental evidence sugcies. gesting that lower variance can be obtained with such baselines than with the conventional scalarvalued baseline. We demonstrate how to equip the popular Proximal Policy Optimization (PPO) algorithm with these new control variates. We show that the resulting algorithm with proper regularization can achieve higher sample efficiency than scalar control variates in continuous control benchmarks.

1. Introduction

Policy gradient methods have been empirically very successful in many real-life reinforcement learning (RL) problems, including high-dimensional continuous control and video games (Schulman et al., 2017; Mnih et al., 2016; Sutton et al., 2000; Williams, 1992). Compared to alternative approaches to RL, policy gradient methods have several properties that are especially appealing to practitioners. For example, they directly optimize the performance criterion hence can continuously produce better policies. They do not require the knowledge of the environment dynamics (model-free) thus have broad applicability. They are typically on-policy, i.e., estimating the gradients with on-policy rollout trajectories, thus are easy to implement without the need of a replay buffer.

However, in real life, policy gradient methods have long suffered from the notorious issue of high gradient variance since Monte Carlo methods are used in policy gradient estimation (Sutton et al., 2000; Sutton and Barto, 2018). Optimization theory dictates that the convergence speed of stochastic gradient descent crucially depends on the variance of the stochastic gradient (Ghadimi et al., 2016). In principle, a lower variance policy gradient estimator should lead to higher sample efficiency.

Therefore, for a long time, people have investigated various ways to reduce the variance of policy gradient estimators. The control variates (CV) method, a well-established variance reduction technique in Statistics (Rubinstein and Marcus, 1985; Nelson, 1990), is a representative approach (Mnih et al., 2016; Schulman et al., 2015a; 2017; Sutton and Barto, 2018). In order to reduce the variance of an unbiased Monte Carlo estimator, a control variate with known expectation under the randomness is subtracted from (and the expectation added back to) the original estimator. The resulting estimator would still be unbiased but have lower variance than the original estimator if the control variate correlates with the original estimator.

Researchers in reinforcement learning utilize a baseline function to construct the control variate. The term "baseline function" refers to the function that is subtracted from the return estimates when computing policy gradients. Consider a state dependent baseline function $b(\mathbf{s})$, then the gradient estimator is $\nabla \log \pi(\mathbf{s}, \mathbf{a}) \left(\hat{Q}(\mathbf{s}, \mathbf{a}) - b(\mathbf{s})\right)$. Here, the baseline b corresponds to the control variate $\nabla \log \pi(\mathbf{s}, \mathbf{a})b(\mathbf{s})$. A frequently-used baseline is the approximate state value function $b(\mathbf{s}) = V(\mathbf{s})$ due to its convenience and simplicity. The value function baseline is not optimal in terms of variance reduction though. The optimal state-dependent baseline is known as the squared-gradientnorm weighted average of the state-action values (Weaver and Tao, 2001; Greensmith et al., 2004; Zhao et al., 2011).

Baseline functions and control variates have contributed to the success of policy gradients in modern deep RL (Schul-

¹Department of Computer Science, UIUC ²Department of Industrial and Enterprise Systems Engineering, UIUC. Correspondence to: Yuanyi Zhong <yuanyiz2@illinois.edu>.

Reinforcement Learning for Real Life (RL4RealLife) Workshop in the 38^{th} International Conference on Machine Learning, 2021. Copyright 2021 by the author(s).

man et al., 2017; Mnih et al., 2016; Chung et al., 2020) and many works have followed up. For example, one line of follow-up work designs state-action dependent baselines rather than state-only dependent baselines to achieve further variance reduction (Liu et al., 2018; Grathwohl et al., 2018; Wu et al., 2018). Nevertheless, prior works only consider the scalar-valued functions as baselines. Scalarvalued baselines ignore the differences between gradient coordinates. The fact that the policy gradient estimator is a random vector rather than a single random variable has been largely overlooked. Since the gradient is a vector, it is possible to employ a vector-valued function as the baseline to construct coordinate-wise control variates. In other words, it is feasible to apply a separate control variate for each coordinate of the gradient vector in order to achieve even further variance reduction.

In this paper, we investigate this new possibility of vectorvalued baseline functions through extensive experiments on continuous control benchmarks. These new families of coordinate-wise and group-wise (layer-wise) control variates derived from the vector-valued baselines respect the differences between the parameter coordinates and sample points. We equip the popular Proximal policy optimization (PPO) algorithm (Schulman et al., 2017) with the new control variates. The experiment results demonstrate that indeed further variance reduction and higher learning efficiency can be obtained with these more sophisticated control variates than the conventional scalar control variates.

2. Related work

Policy gradient (PG) methods. There is a large body of literature on policy gradient methods (Williams, 1992; Sutton et al., 2000; Konda and Tsitsiklis, 2000; Kakade, 2002; Peters and Schaal, 2006; Mnih et al., 2016; Schulman et al., 2015a; 2017; Gu et al., 2017a; Fakoor et al., 2020). They are a class of reinforcement learning algorithms that leverage gradients on a parameterized policy to do local policy search. In particular, the Policy Gradient Theorem proves the correctness of the general approach (Sutton et al., 2000). The REINFORCE algorithm (Williams, 1992) can be thought of as PG with Monte Carlo estimated episodic return. The actor-critic variants (e.g., Advantage Actor-Critic) (Konda and Tsitsiklis, 2000; Mnih et al., 2016) learn a value function approximation at the same time as policy learning, and adopt the bootstrapped value estimates rather than the (fully) Monte Carlo estimates to compute the gradients, which has led to better learning efficiency. Generalized Advantage Estimation (GAE) considers a geometric average of the bootstrapped values from different time steps as a low variance estimator for the advantage function (Schulman et al., 2015b) in a way similar to $TD(\lambda)$ (Sutton and Barto, 2018). Trust Region Policy Optimization (Schulman et al., 2015a) and Proximal Policy Optimization (Schulman et al., 2017) derive variants of PG by extending ideas from Conservative Policy Iteration (Kakade and Langford, 2002) and Natural Policy Gradient (Kakade, 2002) into the deep learning regime.

Variance reduction with control variates. The control variates method was seen in Monte Carlo simulation (Rubinstein and Marcus, 1985; Nelson, 1990; Glynn and Szechtman, 2002) and finance (Glasserman, 2003). Its application in reinforcement learning or Markov decision processes dates back to at least (Weaver and Tao, 2001; Greensmith et al., 2004). Although the most common choice of baseline in practice is the value function (Schulman et al., 2017; Mnih et al., 2016), it is known that the optimal scalar-valued state-dependent baseline is the Q values weighted by the squared gradient norms of the policy function (Weaver and Tao, 2001; Greensmith et al., 2004; Zhao et al., 2011; Peters and Schaal, 2006).

Many have followed this line of work to construct better control variates. For example, Gu et al. (2017b), Liu et al. (2018), Grathwohl et al. (2018) and Wu et al. (2018) developed (state-)action-dependent control variates to reduce the variance further, since the action-dependent CV can better correlate with original PG estimator. The actiondependent CVs are later more carefully analyzed by Tucker et al. (2018). Recently, Cheng et al. (2020) extended action-dependent CV to trajectory-wise CV by exploiting the temporal structure. An earlier report (Pankov, 2018) was motivated similarly and presented the similar main result to Cheng et al. (2020). Nevertheless, these work consider scalar-valued baseline functions, i.e., a single control variate for the whole PG. Huang and Jiang (2020) showed many policy gradient estimators can be derived from finite difference of importance sampling evaluation estimators, and proposed a general form of PG that subsumes (Cheng et al., 2020) as a special case. Their additional term takes the form of gradient of state-action baselines which can be viewed as vector-valued CV.

An early work (Peters and Schaal, 2006) described the possibility of closed-form coordinate-wise baselines in the context of robotics and *shallow* policy parameterization (in fact, linear function as the mean of a Gaussian). Our paper differs from them in that (1) we demonstrate the effectiveness of coordinate CV in the context of deep neural nets and modern policy optimization algorithm (PPO) rather than vanilla policy gradients; (2) we study *fitted* baselines instead of closed-form baselines; (3) we investigate the possibility of novel layer-wise CVs specifically for neural nets which is in-between coordinate-wise and scalar CVs.

Other variance reduction techniques. Besides the control variates method, there exist other tools to build low variance gradient estimators. Rao-Blackwellization is a classic information-theoretic variance reduction technique that has been applied in estimating gradients of discrete distribution (Liu et al., 2019). Others seek to apply wellestablished stochastic optimization techniques in convex optimization literature, such as the Stochastic Variance Reduced Gradient (SVRG) (Johnson and Zhang, 2013; Reddi et al., 2016) and the Stochastic Average Gradient (SAG) (Schmidt et al., 2017) to policy optimization (Papini et al., 2018) and deep Q-learning (Anschel et al., 2017). Variance reduction is also possible through action clipping if we allow the final estimator to be biased (Cheng et al., 2019). AVEC (Flet-Berliac et al., 2021) proposed to use the residual variance as an objective function for the critic, which leads to better value function estimates and better low variance gradient estimator.

3. Method

We review the variance reduction with control variates technique in policy gradient methods and introduce the coordinate-wise control variates and demonstrate how to integrate them with PPO.

3.1. Background

Reinforcement learning (RL) is often formalized as maximizing the expected cumulative return obtained by an agent in a Markov decision process (S, A, P, r). Here the set S is the state space, the set A is the action space, $\mathcal{P}(\mathbf{s}_{t+1}|\mathbf{s}_t, \mathbf{a}_t)$ is the (probabilistic) transition function (dynamics), and $r(\mathbf{s}, \mathbf{a})$ is the reward function. The infinite-horizon γ -discounted return setting defines the expected cumulative return as

$$J = \mathbb{E}\left[\sum_{t=0}^{\infty} \gamma^t r(\mathbf{s}_t, \mathbf{a}_t)\right].$$
 (1)

The policy gradient method is a popular class of model-free RL methods that directly optimizes the return of a parameterized policy π_{θ} , by treating RL as a stochastic optimization problem and applying gradient ascent. The gradient is obtained by the Policy Gradient Theorem (Sutton et al., 2000) as in Eq. 2.

$$\nabla_{\theta} J(\theta) = \mathbb{E}_{\mathbf{s}, \mathbf{a} \sim \pi_{\theta}} \nabla_{\theta} \log \pi_{\theta}(\mathbf{a} | \mathbf{s}) Q_{\pi_{\theta}}(\mathbf{s}, \mathbf{a}).$$
(2)

The shorthand notation $\mathbf{s}, \mathbf{a} \sim \pi_{\theta}$ denotes that the expectation is taken over the state-action distribution induced by π_{θ} . Specifically, \mathbf{s} is drawn from the (un-normalized) discounted state distribution $\sum_{t=0}^{\infty} \gamma^t \Pr[\mathbf{s}_t = s]^1$ and $\mathbf{a}|\mathbf{s}$ is drawn from the conditional action distribution $\pi_{\theta}(a|\mathbf{s})$.

 $Q_{\pi_{\theta}}$ refers to the state-action value function associated with the policy π_{θ} . Given the Q value estimates $\hat{Q}_{\pi_{\theta}}$, one can easily construct the following Monte Carlo estimator of the policy gradient with a state-action pair sample (or with *n* i.i.d. state-action pairs and the average of the same constituting estimator).

$$\mathbf{g}^{0} = \nabla_{\theta} \log \pi_{\theta}(\mathbf{a}|\mathbf{s}) \hat{Q}_{\pi_{\theta}}(\mathbf{s}, \mathbf{a})$$
(3)
where $\mathbf{s}, \mathbf{a} \sim \pi_{\theta}$

Optimization theory predicts that the convergence rate of stochastic gradient descent depends crucially on the variance of the gradient estimator. For example, Ghadimi et al. (2016) states that the iteration complexity of mirror descent methods to an ϵ -approximate stationary point in non-convex problems follows $O\left(\frac{\sigma^2}{\epsilon^2}\right)$ where $\sigma^2 = \text{Tr Var[gradient]}$.

Therefore, for decades, researchers have studied various ways to reduce the variance of the policy gradient estimators. The control variates (CV) method is a prominent one. In its generic form, suppose g is the original unbiased Monte Carlo estimator, c is a control variate which correlates with g and has known expectation, then $g' = g - c + \mathbb{E}[c]$ is an unbiased estimator to the same quantity as g but with lower variance. In the policy optimization context, a new estimator is constructed in Eq. 4 by subtracting, for instance, a state-dependent baseline function b(s) from the Q value estimation term. This effectively constructs the control variate $\nabla_{\theta} \log \pi_{\theta}(\mathbf{a}|\mathbf{s})b(\mathbf{s})$.

$$\mathbf{g}^{b} = \nabla_{\theta} \log \pi_{\theta}(\mathbf{a}|\mathbf{s}) (\hat{Q}_{\pi_{\theta}}(\mathbf{s}, \mathbf{a}) - b(\mathbf{s})) \qquad (4)$$

where $\mathbf{s}, \mathbf{a} \sim \pi_{\theta}$

This is valid because, for any real-valued function b(s), the expectation of the control variate is

$$\mathbb{E}_{\mathbf{s}} \left[\mathbb{E}_{\mathbf{a}|\mathbf{s}\sim\pi_{\theta}} \left[\nabla_{\theta} \log \pi_{\theta}(a|\mathbf{s})b(\mathbf{s}) \right] \right]$$

= $\mathbb{E}_{\mathbf{s}} \left[b(\mathbf{s}) \int_{a} \pi_{\theta}(a|\mathbf{s}) \nabla_{\theta} \log \pi_{\theta}(a|\mathbf{s}) da \right]$
= $\mathbb{E}_{\mathbf{s}} \left[b(\mathbf{s}) \int_{a} \nabla_{\theta} \pi_{\theta}(a|\mathbf{s}) da \right]$
= $\mathbb{E}_{\mathbf{s}} \left[b(\mathbf{s}) \nabla_{\theta} \left(\int_{a} \pi_{\theta}(a|\mathbf{s}) da \right) \right]$
= $\mathbb{E}_{\mathbf{s}} \left[b(\mathbf{s}) \nabla_{\theta} 1 \right] = 0.$

A common choice of baseline function in practice (Schulman et al., 2015a; Mnih et al., 2016; Schulman et al., 2017) is the estimated version $\hat{V}_{\pi_{\theta}}$ of the expected value $V_{\pi_{\theta}}(\mathbf{s}) = \mathbb{E}_{\mathbf{a}|\mathbf{s}\sim\pi_{\theta}}Q_{\pi_{\theta}}(\mathbf{s},\mathbf{a})$ through function approximation due to simplicity. We call this estimator with value

¹If we instead define the normalized state distribution by multiplying $1 - \gamma$, there needs to be a $\frac{1}{1-\gamma}$ coefficient in front of the policy gradient in Eq. 2.

function baseline as g^v in Eq. 5.

$$\mathbf{g}^{v} = \nabla_{\theta} \log \pi_{\theta}(\mathbf{a}|\mathbf{s}) (\hat{Q}_{\pi_{\theta}}(\mathbf{s}, \mathbf{a}) - \hat{V}_{\pi_{\theta}}(\mathbf{s}))$$
(5)
where $\mathbf{s}, \mathbf{a} \sim \pi_{\theta}$

3.2. Minimum variance control variates

The variance of a *d*-dimensional policy gradient estimator g can be defined in one way as the trace of the (co)variance matrix, i.e.

$$\mathbb{V}[\mathbf{g}] = \operatorname{Tr} \operatorname{Var}[\mathbf{g}] = \sum_{j=1}^{d} \operatorname{Var}[\mathbf{g}_j] = \sum_{j=1}^{d} \mathbb{E}[\mathbf{g}_j^2] - \mathbb{E}[\mathbf{g}_j]^2$$
(6)

A minimum variance control variate can be found by explicitly minimizing $\mathbb{V}[\mathbf{g}^b]$ with respect to *b*. After inspection, one can notice that only the first term of Eq. 6 depends on *b* while the second term does not. By minimizing $\sum_{j=1}^{d} \mathbb{E}[\mathbf{g}_j^{b^2}]$ w.r.t. *b*, we can easily arrive at the following optimal scalar-valued state-dependent baseline (Weaver and Tao, 2001; Greensmith et al., 2004; Zhao et al., 2011).

$$\sum_{j=1}^{d} \mathbb{E}[\mathbf{g}_{j}^{b^{2}}] = \mathbb{E} \sum_{j=1}^{d} \left(\frac{\partial}{\partial \theta_{j}} \log \pi_{\theta}(\mathbf{a}|\mathbf{s})\right)^{2} \left(\hat{Q}_{\pi_{\theta}}(\mathbf{s},\mathbf{a}) - b(\mathbf{s})\right)^{2}$$
$$= \mathbb{E} \left[\|\nabla_{\theta} \log \pi_{\theta}(\mathbf{a}|\mathbf{s})\|^{2} \left(\hat{Q}_{\pi_{\theta}}(\mathbf{s},\mathbf{a}) - b(\mathbf{s})\right)^{2} \right].$$
(7)

For any state
$$\mathbf{s}$$
, $\frac{\partial}{\partial b(\mathbf{s})} \sum_{j=1}^{d} \mathbb{E}[\mathbf{g}_{j}^{b^{2}}] = 0 \implies$
 $b^{*}(\mathbf{s}) = \frac{\mathbb{E}_{\mathbf{a}|\mathbf{s}\sim\pi_{\theta}}\left[\|\nabla_{\theta}\log\pi_{\theta}(\mathbf{a}|\mathbf{s})\|^{2}\hat{Q}_{\pi_{\theta}}(\mathbf{s},\mathbf{a})\right]}{\mathbb{E}_{\mathbf{a}|\mathbf{s}\sim\pi_{\theta}}\|\nabla_{\theta}\log\pi_{\theta}(\mathbf{a}|\mathbf{s})\|^{2}}.$ (8)

3.3. Coordinate-wise and layer-wise control variates

Now, is Eq. 8 truly optimal? The answer is yes, in the sense if we restrict ourselves to scalar-valued baseline functions $b(\mathbf{s}) : \mathbf{S} \mapsto \mathbb{R}$, which is essentially assigning the same control variate to all coordinates of the gradient vector. However, scalar-valued baselines disrespect the difference between coordinates. If we relax the baseline function space to vector-valued functions, namely $c(\mathbf{s}) = (c_1(\mathbf{s}), c_2(\mathbf{s}), \dots, c_d(\mathbf{s})) : \mathbf{S} \mapsto \mathbb{R}^d$ where *d* is the dimension of the gradient, the gradient variance could potentially be further reduced.

Consider the following family of policy gradient estimators with coordinate-wise control variates,

$$\mathbf{g}^{c} = (\mathbf{g}_{1}^{c}, \mathbf{g}_{2}^{c}, \dots, \mathbf{g}_{d}^{c}),$$
$$\mathbf{g}_{j}^{c} = \frac{\partial}{\partial \theta_{j}} \log \pi_{\theta}(\mathbf{a}|\mathbf{s}) \left(\hat{Q}_{\pi_{\theta}}(\mathbf{s}, \mathbf{a}) - c_{j}(\mathbf{s}) \right) \qquad (9)$$
where $\mathbf{s}, \mathbf{a} \sim \pi_{\theta}.$

We assign a separate baseline function $c_j(\mathbf{s}), j = 1 \dots d$ for each coordinate of the gradient vector, or equivalently, a vector-valued baseline $c(\mathbf{s})$ for the whole gradient. Since the space of feasible solutions is enlarged, the minimum variance estimator in this family would be able to achieve a lower variance than the scalar-value counterpart. Without any restrictions on function space containing c_j , the optimal vector-valued baseline admits a form similar to Eq. 8, except that now the weights are the squared partial derivatives instead of the gradient norm:

$$c_{j}^{*}(\mathbf{s}) = \frac{\mathbb{E}_{\mathbf{a}|\mathbf{s}\sim\pi_{\theta}}\left[\left(\frac{\partial \log \pi_{\theta}(\mathbf{a}|\mathbf{s})}{\partial \theta_{j}}\right)^{2}\hat{Q}_{\pi_{\theta}}(\mathbf{s},\mathbf{a})\right]}{\mathbb{E}_{\mathbf{a}|\mathbf{s}\sim\pi_{\theta}}\left(\frac{\partial \log \pi_{\theta}(\mathbf{a}|\mathbf{s})}{\partial \theta_{j}}\right)^{2}}.$$

When function approximation is used, we have the following proposition that formalizes the intuition and suggests that further variance reduction could be achieved with more sophisticated control variates.

Proposition 1 (Variance comparison). *Given a real-valued* function class $F : S \mapsto \mathbb{R}$ for b, c_j and $\hat{V}_{\pi_{\theta}}$. Let the optimal scalar-valued baseline be

$$b^* = \operatorname*{arg\,min}_{b \in \mathsf{F}} \mathbb{V}[\mathbf{g}^b]$$

and the optimal vector-valued baseline be

$$c^* = \operatorname*{arg\,min}_{c \in \mathsf{F}^d} \mathbb{V}[\mathbf{g}^c].$$

The variances of the policy gradient estimators with the optimal coordinate-wise CV, the optimal scalar CV, and the value function CV satisfy the following relationship:

$$\mathbb{V}[\mathbf{g}^{c^*}] \leq \mathbb{V}[\mathbf{g}^{b^*}] \leq \mathbb{V}[\mathbf{g}^v].$$

Proof. The proposition is a straightforward consequence of the definition of minimizers.

Comparing \mathbf{g}^c and \mathbf{g}^b , since c_j and b belong to the same basic function class, $c' = (b^*, b^*, \dots, b^*)$ is a special case such that $c' \in \mathsf{F}^d$. This means the coordinate-wise CV is more expressive than the scalar-valued CV. Furthermore, the minimizer c^* in this more expressive function class will be able to achieve a smaller objective value than c'. Hence, $\mathbb{V}[\mathbf{g}^{c^*}] \leq \mathbb{V}[\mathbf{g}^{c'}] = \mathbb{V}[\mathbf{g}^{b^*}].$

Comparing \mathbf{g}^{b*} and \mathbf{g}^{v} , this is trivially true because $\mathbb{V}[\mathbf{g}^{b^*}] = \min_{b \in \mathsf{F}} \mathbb{V}[\mathbf{g}^b] \leq \mathbb{V}[\mathbf{g}^b], \forall b \in \mathsf{F} \text{ and } \hat{V}_{\pi_{\theta}} \in \mathsf{F}$ by assumption.

A middle ground between the scalar-valued and the fully coordinate-wise control variates is the group-wise version. The coordinates of the gradient vector can be partitioned into disjoint groups. Within each group, the same control variate is shared. A natural choice of grouping strategy is to

4

partition by the layers in a neural network (i.e., parameter tensors). We refer to this variant as the **Layer-wise CV**.

In practice, we may choose neural nets as the baseline function class in our experiments. We build a fully-connected neural net with the same architecture as the value function except for the last layer. For the coordinate-wise baseline function, the last layer outputs d predictions where d is the number of policy parameter coordinates. For the layer-wise baseline function, the number of outputs equals the number of layer weight tensors.

3.4. Fitting a neural vector-valued baseline

We use the following loss function to train the vectorvalued baseline function $c_{\phi} = (\dots, c_{j,\phi}, \dots)$ parameterized by ϕ . The general form of this loss takes two flexible hyper-parameters λ and ρ , where λ plays the role of interpolating between fitting a value function and minimizing variance, and ρ imposes a proximal regularization term inspired by the original PPO. Intuitively, this loss is still fitting c to the Q values but weighted by the squared derivatives. A coordinate $j \in \{1, 2, \dots, d\}$ or data point $i \in \{1, 2, \dots, n\}$ (n is the number of state-action pairs) with large derivative values may get more weights to reduce the overall gradient variance.

$$L^{\text{baseline}} = \frac{1}{nd} \sum_{i=1}^{n} \sum_{j=1}^{d} \left\{ \left(\hat{Q}_{\pi_{\theta}}(\mathbf{s}_{i}, \mathbf{a}_{i}) - c_{j,\phi}(\mathbf{s}_{i}) \right)^{2} \\ \underbrace{\cdot \left((1-\lambda) \overline{\left(\frac{\partial}{\partial \theta_{j}} \log \pi_{\theta}(\mathbf{a}_{i} | \mathbf{s}_{i}) \right)^{2}} + \lambda \right)}_{\lambda \text{-interpolated Empirical Variance}}$$
(10)
$$+ \underbrace{\rho \cdot \left(c_{j,\phi}(\mathbf{s}_{i}) - c_{j,\phi_{\text{old}}}(\mathbf{s}_{i}) \right)^{2}}_{\text{Proximal Regularization}} \right\}$$

The over-line in $\overline{\left(\frac{\partial}{\partial \theta_j} \log \pi_{\theta}(\mathbf{a}_i | \mathbf{s}_i)\right)^2}$ indicates that the derivative square is normalized to have 1 as its mean value in a mini-batch, namely $\overline{\left(\frac{\partial}{\partial \theta_j} \log \pi_{\theta}(\mathbf{a}_i | \mathbf{s}_i)\right)^2} = \frac{\left(\frac{\partial}{\partial \theta_j} \log \pi_{\theta}(\mathbf{a}_i | \mathbf{s}_i)\right)^2}{\frac{1}{n} \sum_i \left(\frac{\partial}{\partial \theta_j} \log \pi_{\theta}(\mathbf{a}_i | \mathbf{s}_i)\right)^2}$. In this way, the loss function is properly normalized: It is only affected by the relative difference between different coordinates but not the absolute scale of the gradient. As a special case of Eq. 10 when $\lambda = 1$, there is no difference between the losses for different j, the objective degenerates into fitting a conventional value function approximation. When $\lambda \to 0$, the loss stays more faithfully to the definition of gradient variance.

Since we do mini-batch gradient descent to optimize Eq. 10 in practice, using the original definition of variance as objective might not be desirable when the mini-batch sample is small. The new c_{ϕ} might easily over-fit to the cur-

Alg	gorithm 1: PPO with coordinate-wise CV.					
1 II	itialize policy π_{θ} , baseline c_{ϕ} , and value function;					
2 fo	or $i = 0, 1, 2, \dots$ do					
3	i i i i i i i i i i i i i i i i i i i					
	$D = \{s_i, a_i, r_i\}_{i=1}^n$ with policy π_{θ} ;					
4	Compute TD(λ) return estimates $\hat{Q}_{\pi_{\theta}}$ with D and					
	the fitted value function;					
5	$ heta_{ ext{old}} \leftarrow heta, \phi_{ ext{old}} \leftarrow \phi;$					
6	Update the vector-valued baseline c_{ϕ} by (Eq. 10)					
	$\phi \leftarrow \operatorname{argmin}_{\phi} L^{\text{baseline}}(\phi, \phi_{\text{old}}, D, \hat{Q}_{\pi_{\theta}});$					
7	Compute per-coordinate advantages \hat{A}_j by Eq. 12;					
8	Update the policy with surrogate loss Eq. 13 by					
	$\theta \leftarrow \operatorname{argmin}_{\theta} L^{\operatorname{ppo}}(\theta, \theta_{\operatorname{old}}, D, \hat{Q}_{\pi_{\theta}}, \hat{A}_{j});$					
9	Update the value function as in the original PPO;					
10 r	eturn π_{θ} ;					

rent sample due to the large number of free parameters. The proximal term is out of this consideration. This is inpired by PPO, as the original PPO employs a similar kind of proximal methods to update the value function approximator (Schulman et al., 2017). When ρ is large, the regularization term encourages the new baseline function to stay close to the old one and induces conservative updates to the baseline parameters.

3.5. Integration with Proximal Policy Optimization

We show how to integrate the coordinate-wise control variates with the popular Proximal Policy Optimization (PPO) algorithm (Schulman et al., 2017). Since PPO introduces several modifications over the vanilla policy gradient, applying the coordinate-wise control variates requires some non-trivial redesign of the PPO objective functions, as we shall see in Sec. 3.5.2.

3.5.1. THE ORIGINAL PPO OBJECTIVE

Given a trajectory sample of n state-action-reward tuple $D = \{(s_i, a_i, r_i)\}_{i=1}^n$, PPO defines a surrogate objective motivated by proximal/trust-region methods for policy improvement:

$$L^{\text{ppo}} = \frac{1}{n} \sum_{i=1}^{n} \left[\min\left\{ \frac{\pi_{\theta}(a_i|s_i)}{\pi^{\text{old}}(a_i|s_i)} \hat{A}(s_i, a_i), \\ \left[\frac{\pi_{\theta}(a_i|s_i)}{\pi^{\text{old}}(a_i|s_i)} \right]_{1-\epsilon}^{1+\epsilon} \hat{A}(s_i, a_i) \right\} \right].$$
(11)

In the objective, π^{old} is the old policy (fixed), π_{θ} is the policy to be optimized, and \hat{A} is the estimated advantage function usually computed with the Generalized Advantage Estimation (GAE) (Schulman et al., 2015b). PPO further de-

fines the following clipped importance sampling ratio:

$$\omega_{i} = \omega(a_{i}|s_{i}) = \begin{cases} \left[\frac{\pi_{\theta}(a_{i}|s_{i})}{\pi^{\text{old}}(a_{i}|s_{i})}\right]^{1+\epsilon} & \text{if } \hat{A}(s_{i},a_{i}) \geq 0;\\ \left[\frac{\pi_{\theta}(a_{i}|s_{i})}{\pi^{\text{old}}(a_{i}|s_{i})}\right]_{1-\epsilon} & \text{if } \hat{A}(s_{i},a_{i}) < 0. \end{cases}$$

Here the notation $[\cdot]^{1+\epsilon} = \min\{\cdot, 1+\epsilon\}, [\cdot]_{1-\epsilon} = \max\{\cdot, 1-\epsilon\}$, and $[\cdot]^{1+\epsilon}_{1-\epsilon} = [[\cdot]^{1+\epsilon}]_{1-\epsilon}$.

Moreover, note that the advantage function is implicitly using the value function as the baseline function, i.e., $\hat{A}(s_i, a_i) = \hat{Q}_{\pi_{\theta}}(s_i, a_i) - \hat{V}_{\pi_{\theta}}(s_i)$. Computing the GAE \hat{A} is equivalent to computing the TD(λ) for \hat{Q} (Schulman et al., 2015b; Sutton and Barto, 2018). Then the PPO objective can be rewritten as the weighted sum

$$L^{\text{ppo}} = \frac{1}{n} \sum_{i=1}^{n} \left[\omega(a_i | s_i) \hat{A}(s_i, a_i) \right]$$
$$= \frac{1}{n} \sum_{i=1}^{n} \left[\omega(a_i | s_i) \left(\hat{Q}_{\pi_{\theta}}(s_i, a_i) - \hat{V}_{\pi_{\theta}}(s_i) \right) \right].$$

Notice that the gradient of the PPO objective for the policy parameter theta can also be expressed in the following compact form using the clipped ratio

$$\nabla_{\theta} L^{\text{ppo}} = \frac{1}{n} \sum_{i=1}^{n} \left[\omega_{i} \mathbf{1}_{\omega_{i} \neq 1 \pm \epsilon} \nabla_{\theta} \log \pi_{\theta}(a_{i} | s_{i}) \hat{A}(s_{i}, a_{i}) \right]$$
$$= \frac{1}{n} \sum_{i=1}^{n} \left[\omega_{i} \mathbf{1}_{\omega_{i} \neq 1 \pm \epsilon} \cdot \nabla_{\theta} \log \pi_{\theta}(a_{i} | s_{i}) \\\cdot \left(\hat{Q}_{\pi_{\theta}}(s_{i}, a_{i}) - \hat{V}_{\pi_{\theta}}(s_{i}) \right) \right].$$

This now resembles very much to the policy gradient estimators Eq. 5 and Eq. 4 except for the importance weights $\omega_i \mathbf{1}_{\omega_i \neq 1 \pm \epsilon}$. The indicator function $\mathbf{1}_{\omega_i \neq 1 \pm \epsilon}$ occurs due to the way how AutoGrad works. When a sample point is clipped, it does not contribute to the final gradient calculation, as the AutoGrad engine regards $1 \pm \epsilon$ as constants without gradients. Hence, PPO can be thought of as adaptively dropping sample points to avoid extreme gradient values. In practice, only a small fraction of sample points are clipped and the remaining ω_i are close to 1. Therefore, we can still leverage an empirical variant to Eq. 7 to fit a baseline function other than $\hat{V}_{\pi_{\theta}}$ in the hope to reduce the final gradient variance.

3.5.2. PPO + COORDINATE-WISE CV

When using the coordinate-wise control variates, i.e., using the corresponding vector-valued baseline function), conceptually, a separate clipped objective is defined for each

6

parameter coordinate. Note the difference from the previous equations in subscripts j.

For any $i \in \{1, 2, ..., n\}$ and $j \in \{1, 2, ..., d\}$, we analogously have the following set of equations.

$$\omega_{ij} = \omega_j(a_i|s_i) = \begin{cases} \left[\frac{\pi_{\theta}(a_i|s_i)}{\pi^{\text{old}}(a_i|s_i)}\right]^{1+\epsilon} & \text{if } \hat{A}_j(s_i, a_i) \ge 0; \\ \left[\frac{\pi_{\theta}(a_i|s_i)}{\pi^{\text{old}}(a_i|s_i)}\right]_{1-\epsilon} & \text{if } \hat{A}_j(s_i, a_i) < 0. \end{cases}$$
$$\hat{A}_j(s_i, a_i) = \hat{Q}(s_i, a_i) - c_{j,\phi}(s_i). \tag{12}$$

$$L_j^{\text{ppo}} = \frac{1}{n} \sum_{i=1}^n \left[\omega_j(a_i | s_i) \hat{A}_j(s_i, a_i) \right].$$
(13)

.

This looks cumbersome to compute, as constructing *d* separate loss functions and doing back-propagation is computationally too expensive. Thankfully, if we inspect the formula for the new objectives' gradients, we notice that the $\frac{\partial}{\partial \theta_s} \log \pi_{\theta}$ part only needs to be computed once.

$$\frac{\partial L^{\text{ppo}}}{\partial \theta_j} = \frac{1}{n} \sum_{i=1}^n \left[\omega_{ij} \mathbf{1}_{\omega_{ij} \neq 1 \pm \epsilon} \frac{\partial}{\partial \theta_j} \log \pi_{\theta}(a_i | s_i) \hat{A}_j(s_i, a_i) \right]$$
$$= \frac{1}{n} \sum_{i=1}^n \left[\omega_{ij} \mathbf{1}_{\omega_{ij} \neq 1 \pm \epsilon} \cdot \frac{\partial}{\partial \theta_j} \log \pi_{\theta}(a_i | s_i) \right]$$
$$\cdot \left(\hat{Q}_{\pi_{\theta}}(s_i, a_i) - c_{j,\phi}(s_i) \right) \right].$$

Leveraging efficient per-example AutoGrad implementations in deep learning libraries such as PyTorch (Paszke et al., 2019), we can compute the $\nabla \log \pi_{\theta}(a_i|s_i)$ for all (s_i, a_i) examples in one backward pass. Then the policy gradient is simply the matrix multiplication between $\nabla \log \pi_{\theta}$ and the per-coordinate advantages. Putting everything together, the modified PPO algorithm with coordinate-wise CV is outlined in Alg. 1.

There is one caveat here: In theory, the samples used to fit the baseline function and to optimize the policy need to be independent to make policy gradient unbiased. However, in practical implementations of PPO (Schulman et al., 2017; Liu et al., 2018), this requirement is often loosened since (1) The state-action values are computed before the policy optimization; (2) Mini-batching is employed to train the baselines, the value function and the policy function jointly or separately; The stochasticity in the process might decorrelate the data points; (3) PPO is often interpreted as a policy optimization algorithm rather than a vannila policy gradient method; It works as long as local policy improvement can be achieved. We indeed find during our experimentation that the choice of dependent or independent samples for baseline and policy training do not significantly affect performance.

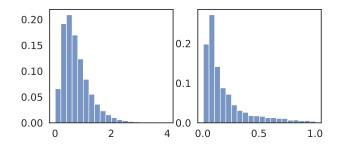


Figure 1. The histograms of $\frac{1}{d} \sum_{j=1}^{d} \left| \frac{\partial \log \pi_{\theta}(a_i|s_i)}{\partial \theta_j} \right|^2$ (left) and $\frac{1}{n} \sum_{i=1}^{n} \left| \frac{\partial \log \pi_{\theta}(a_i|s_i)}{\partial \theta_j} \right|^2$ (right). The squared gradient norms exhibit a tailed distribution. The coordinate-wise CV may benefit from using these norms as weights in a weighted regression.

Table 1. The empirical variance of different policy gradient estimators derived from different control variates. The smaller the better. The gradients are computed with a fixed policy trained for 300 steps in the Walker2d environment. Value CV refers to using the value function learned previously during RL training as baseline. The other CVs (Value CV (refit), Scalar, Layer-wise and Coord.-wise) are *refitted* with a *new sample* of 10^5 timesteps with the policy function fixed. Value CV (refit) refers to refitting a new value function as the baseline. Scalar, Layer-wise and Coord.wise refer to using single baseline function for all coordinates, one baseline per neural net layer, and one baseline per coordinate, respectively, as described in Sec. 3.

CV Method	Variance estimates
Without CV	33355 $[32844, 33878]$
Value CV	34.759 [34.226, 35.304]
Value CV (refit)	22.333 [21.990, 22.683]
Scalar CV	21.856 $[21.521, 22.199]$
Layer-wise CV	21.405 $[21.077, 21.741]$
Coordwise CV	21.259 [20.933, 21.593]

4. Experiment

We first conduct a case study to demonstrate the benefit of treating the coordinates differently and verify the variance reduction with more sophisticated CVs. We then demonstrate that PPO equipped with the proposed CVs has better sample efficiency in simulated control tasks.

4.1. Case study in Walker2d

We take the Walker2d-v2 environment in the OpenAI Gym (Brockman et al., 2016) benchmark suite as the testbed to study the variances of policy gradient estimators with different control variates. Specifically, we pull out a policy checkpoint saved during the training of the regular PPO algorithms, then fit different baseline functions according to Eq. 10 (with $\lambda = 0.1, \rho = 0$) for the fixed policy with a large sample (10^5 timesteps). After that, we report the empirical variance measured on another large roll-out sample $(10^5 \text{ timesteps}).$

We follow the standard approach to estimate the variance $\frac{7}{7}$

by $\widehat{\sigma^2} = \frac{1}{n-1} \sum_{i=1}^n (g_i - \bar{g})^2$ and the 95% confidence intervals by the Chi-Square distribution.

Tab. 1 shows that more variance reduction can be achieved with more sophisticated control variates for a fixed policy. In particular, the value function baseline is already able to offer a significant amount of variance reduction compared to the policy gradient without CV (Eq. 3). The layer-wise and coordinate-wise control variate can further reduce the variance by a decent amount. In the supplementary material, we also compare the Mean Squared Error (MSE) of different gradient estimators as they could be biased in practice. We find that more advanced CVs can also reduce the MSE of the gradients. These observations give us hope that the proposed control variates are *capable* of reducing variances and might lead to improved sample efficiency, which we study in the next subsection.

One main difference between coordinate-wise CV and value CV is that the former leverages a weighted regression objective. Therefore, we plot the histograms of the weights, i.e., the squared derivative norms of $\log \pi_{\theta}$ in Fig. 1. Intuitively, weighing the baseline fitting errors by these gradient/derivative norms focuses the training effort onto data points and coordinates that have the highest impact on the policy gradient variance.

4.2. Continuous control benchmarks

As described in Section 3.5, the PPO algorithm leverages an adaptive clipped objective function and usually more sophisticated optimizers such as ADAM (Kingma and Ba, 2015). Will the variance reduction with more complicated control variates we showed in the previous subsection translate into better sample efficiency in practice? We investigate this question on the popular MuJoCo-based (Todorov et al., 2012) continuous control benchmarks provided by OpenAI Gym (Brockman et al., 2016).

We covered 7 locomotion environments (Gym '-v2' versions): Ant, HalfCheetah, Hopper, Humanoid, Humanoid-Standup, Swimmer, Walker2d. The Humanoid experiments are run for 3 million timesteps due to its complexity, while the other experiments are run for 1 million timesteps. Besides the different control variates, other components of PPO remain the same across different methods within each subplot. We tune λ and ρ for *each* environment. We refer the readers to the supplementary material for the details, the time and space costs and the ablation study on the hyperparameters.

Fig. 2 and Tab. 2, 3 demonstrate the advantages of the more complex forms of control variates: They yield faster learning speed particularly in hard environments such as Ant and Humanoid, although the difference in Tab. 1 is seemingly small. Without much surprise, the fitted opti-

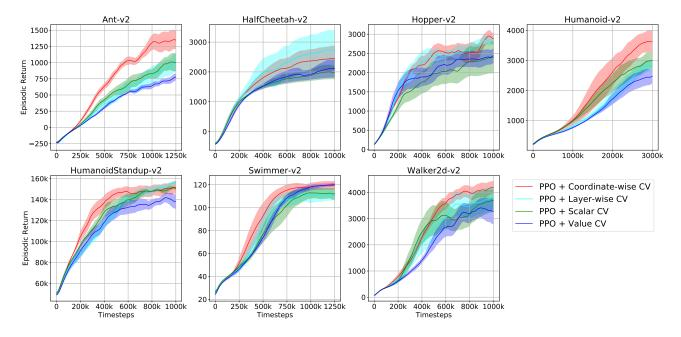


Figure 2. The episodic returns during training, averaged over 4 random seeds. The shades show ± 1 standard error. The horizontal axis represents the number of environment timesteps. We ran 1M timesteps in total except for Humanoid, which requires 3M timesteps. In each subplot, other than the control variates, the rest of the PPO algorithm was the same. The curves are resampled to 512 points and smoothed with a window size 15.

Table 2. The mean episodic returns of *all episodes* during training by different methods on the MuJoCo continuous control tasks. We compare (PPO plus) the value function CV (the original PPO), the fitted optimal scalar-valued CV, the proposed fitted layer-wise and coordinate-wise CVs. The results are averaged over 4 random seeds, and \pm denotes the 1 standard error. The last column 'Improve.' lists the normalized relative improvement over the first row (PPO+Value CV) averaged across the environments.

CV	Ant	HalfCheetah	Hopper	Humanoid	HumanoidStand	Swimmer	Walker2d	Improve.
Value Scalar	$\begin{vmatrix} 156.2 \pm 5.0 \\ 210.3 \pm 38.5 \end{vmatrix}$	$\begin{array}{c} 1418.3 \pm 128.3 \\ 1399.9 \pm 115.5 \end{array}$	$\begin{array}{c} 1297.9 \pm 115.9 \\ 1160.3 \pm 126.2 \end{array}$	$\begin{array}{c} 860.4 \pm 22.1 \\ 1034.9 \pm 48.0 \end{array}$	$\begin{array}{c} 115451.0 \pm 4934.5 \\ 122945.1 \pm 2464.2 \end{array}$	84.4 ± 1.7 82.2 ± 4.8	$\begin{array}{c} 1159.1 \pm 80.4 \\ 1337.6 \pm 165.2 \end{array}$	$ \begin{array}{c} +0\% \\ +8.9\% \end{array}$
Layer Coord	$\begin{vmatrix} 189.5 \pm 50.7 \\ 323.7 \pm 13.8 \end{vmatrix}$	$\begin{array}{c} 1833.4 \pm 473.6 \\ 1694.5 \pm 250.3 \end{array}$	$\begin{array}{c} 1395.8 \pm 97.3 \\ 1408.6 \pm 28.1 \end{array}$	$\begin{array}{c} 902.8 \pm 39.9 \\ 1056.1 \pm 97.4 \end{array}$	$\begin{array}{c} 120230.0 \pm 3109.1 \\ 128267.3 \pm 4620.5 \end{array}$	84.3 ± 5.5 91.0 ± 4.5	$\begin{array}{c} 1325.7 \pm 154.3 \\ 1455.9 \pm 73.7 \end{array}$	+11.6% +28.9%

CV	Table 3. The mean episodic returns of the last 100 episodes rather than all episodes. CV Ant HalfCheetah Hopper Humanoid HumanoidStand Swimmer Walker2d Improve								
	$ 755.3 \pm 58.9 $ 998.7 ± 144.5	$\begin{array}{c} 2110.1 \pm 341.2 \\ 1991.1 \pm 263.0 \end{array}$	$\begin{array}{c} 2420.0 \pm 216.0 \\ 2378.4 \pm 460.2 \end{array}$	$\begin{array}{c} 2569.2 \pm 184.8 \\ 3038.0 \pm 306.1 \end{array}$	$\begin{array}{c} 140955.1 \pm 6520 \\ 150306.6 \pm 2425 \end{array}$	$119.9 \pm 1.3 \\ 112.6 \pm 5.0$	$\begin{array}{c} 3286.5 \pm 532.7 \\ 3688.2 \pm 487.6 \end{array}$	+0% +8.0%	
Layer Coord	$\begin{vmatrix} 966.8 \pm 152.2 \\ 1337.3 \pm 169.3 \end{vmatrix}$	$\begin{array}{c} 2735.7 \pm 757.7 \\ 2449.7 \pm 460.6 \end{array}$	$\begin{array}{c} 2849.2 \pm 113.7 \\ 2956.7 \pm 158.5 \end{array}$	$\begin{array}{c} 2911.0 \pm 172.1 \\ 3599.9 \pm 451.9 \end{array}$	$\begin{array}{c} 153919.0 \pm 2329 \\ 151228.4 \pm 5796 \end{array}$	$\begin{array}{c} 111.1 \pm 5.3 \\ 119.5 \pm 4.1 \end{array}$	$\begin{array}{c} 3789.4 \pm 498.0 \\ 4148.7 \pm 282.1 \end{array}$	+15.1% +27.0%	

mal scalar-valued baseline outperforms the vanilla value function baseline variant. We observe that the most elaborated coordinate-wise control variate actually leads to the highest sample efficiency, and both the fitted layer-wise and coordinate-wise control variates outperform the value or scalar control variates. The relative improvement over the value function CV is $\geq 27\%$ for coordinate-wise CV and $\geq 11\%$ for layer-wise CV measured in the normalized episodic returns.

On the disadvantageous side, the more complex control variates need larger effort to train, in terms of memory and

computation cost. They are also prone to over-fitting the current trajectory sample at hand due to the higher degrees of freedom. However, we show it is possible to combat over-fitting and achieve good overall performance by utilizing the regularization introduced in Eq. 10. Overall, we think the best choice of control variates depends on the trade-off between sample efficiency, computation budget, and hyper-parameter tuning effort. It can be worthwhile to explore the family of coordinate-wise control variates in policy gradient methods.

5. Conclusion

We propose the coordinate-wise control variates for variance reduction in deep policy gradient methods. We demonstrate that more variance reduction can be obtained with such CVs compared to the conventional scalar CVs in a case study. We also show that this new family of CVs improves the sample efficiency of PPO in continuous control benchmarks. In the future, we hope to combine the technique with other CVs, choose the hyper-parameters automatically, understand the properties of coordinate CV better and benchmark in real-world robotic problems.

REFERENCES

- Oron Anschel, Nir Baram, and Nahum Shimkin. Averageddqn: Variance reduction and stabilization for deep reinforcement learning. In *International Conference on Machine Learning*, pages 176–185. PMLR, 2017.
- Greg Brockman, Vicki Cheung, Ludwig Pettersson, Jonas Schneider, John Schulman, Jie Tang, and Wojciech Zaremba. Openai gym. arXiv preprint arXiv:1606.01540, 2016.
- Ching-An Cheng, Xinyan Yan, and Byron Boots. Trajectory-wise control variates for variance reduction in policy gradient methods. In *Conference on Robot Learning*, pages 1379–1394, 2020.
- Richard Cheng, Abhinav Verma, Gabor Orosz, Swarat Chaudhuri, Yisong Yue, and Joel Burdick. Control regularization for reduced variance reinforcement learning. In *International Conference on Machine Learning*, pages 1141–1150, 2019.
- Wesley Chung, Valentin Thomas, Marlos C Machado, and Nicolas Le Roux. Beyond variance reduction: Understanding the true impact of baselines on policy optimization. arXiv preprint arXiv:2008.13773, 2020.
- Rasool Fakoor, Pratik Chaudhari, and Alexander J Smola. P3o: Policy-on policy-off policy optimization. In Uncertainty in Artificial Intelligence, pages 1017–1027. PMLR, 2020.
- Yannis Flet-Berliac, Reda Ouhamma, Odalric-Ambrym Maillard, and Philippe Preux. Learning value functions in deep policy gradients using residual variance. In *ICLR* 2021-International Conference on Learning Representations, 2021.
- Saeed Ghadimi, Guanghui Lan, and Hongchao Zhang. Mini-batch stochastic approximation methods for nonconvex stochastic composite optimization. *Mathematical Programming*, 155(1-2):267–305, 2016.

- Paul Glasserman. Monte carlo methods in financial engineering. 2003.
- Peter W Glynn and Roberto Szechtman. Some new perspectives on the method of control variates. In *Monte Carlo and Quasi-Monte Carlo Methods 2000*, pages 27– 49. Springer, 2002.
- Will Grathwohl, Dami Choi, Yuhuai Wu, Geoff Roeder, and David Duvenaud. Backpropagation through the void: Optimizing control variates for black-box gradient estimation. In *International Conference on Learning Representations*, 2018.
- Evan Greensmith, Peter L Bartlett, and Jonathan Baxter. Variance reduction techniques for gradient estimates in reinforcement learning. *Journal of Machine Learning Research*, 5(Nov):1471–1530, 2004.
- S Gu, T Lillicrap, Z Ghahramani, RE Turner, B Schölkopf, and S Levine. Interpolated policy gradient: Merging on-policy and off-policy gradient estimation for deep reinforcement learning. Advances in Neural Information Processing Systems, 2017:3847–3856, 2017a.
- Shixiang Gu, Timothy Lillicrap, Zoubin Ghahramani, Richard E Turner, and Sergey Levine. Q-prop: Sampleefficient policy gradient with an off-policy critic. In *International Conference on Learning Representations* (ICLR 2017). OpenReview. net, 2017b.
- Jiawei Huang and Nan Jiang. From importance sampling to doubly robust policy gradient. In *International Conference on Machine Learning*, pages 4434–4443. PMLR, 2020.
- Rie Johnson and Tong Zhang. Accelerating stochastic gradient descent using predictive variance reduction. In *Ad*vances in neural information processing systems, pages 315–323, 2013.
- Sham Kakade and John Langford. Approximately optimal approximate reinforcement learning. In *Proceedings of the Nineteenth International Conference on Machine Learning*, pages 267–274. Morgan Kaufmann Publishers Inc., 2002.
- Sham M Kakade. A natural policy gradient. In *Advances in neural information processing systems*, pages 1531– 1538, 2002.
- Diederik P Kingma and Jimmy Ba. Adam: A method for stochastic optimization. *The 3rd International Conference for Learning Representations*, 2015.
- Vijay R Konda and John N Tsitsiklis. Actor-critic algorithms. In Advances in neural information processing systems, pages 1008–1014, 2000.

9

- Hao Liu, Yihao Feng, Yi Mao, Dengyong Zhou, Jian Peng, and Qiang Liu. Action-dependent control variates for policy optimization via stein identity. In *International Conference on Learning Representations*, 2018.
- Runjing Liu, Jeffrey Regier, Nilesh Tripuraneni, Michael Jordan, and Jon Mcauliffe. Rao-blackwellized stochastic gradients for discrete distributions. In *International Conference on Machine Learning*, pages 4023–4031, 2019.
- Volodymyr Mnih, Adria Puigdomenech Badia, Mehdi Mirza, Alex Graves, Timothy Lillicrap, Tim Harley, David Silver, and Koray Kavukcuoglu. Asynchronous methods for deep reinforcement learning. In *International conference on machine learning*, pages 1928– 1937, 2016.
- Barry L Nelson. Control variate remedies. Operations Research, 38(6):974–992, 1990.
- Sergey Pankov. Reward-estimation variance elimination in sequential decision processes. arXiv preprint arXiv:1811.06225, 2018.
- Matteo Papini, Damiano Binaghi, Giuseppe Canonaco, Matteo Pirotta, and Marcello Restelli. Stochastic variance-reduced policy gradient. In *International Conference on Machine Learning*, volume 80, pages 4026– 4035. PMLR, 2018.
- Adam Paszke, Sam Gross, Francisco Massa, Adam Lerer, James Bradbury, Gregory Chanan, Trevor Killeen, Zeming Lin, Natalia Gimelshein, Luca Antiga, et al. Pytorch: An imperative style, high-performance deep learning library. In Advances in neural information processing systems, pages 8026–8037, 2019.
- Jan Peters and Stefan Schaal. Policy gradient methods for robotics. In 2006 IEEE/RSJ International Conference on Intelligent Robots and Systems, pages 2219–2225. IEEE, 2006.
- Sashank J Reddi, Ahmed Hefny, Suvrit Sra, Barnabas Poczos, and Alex Smola. Stochastic variance reduction for nonconvex optimization. In *International conference on machine learning*, pages 314–323, 2016.
- Reuven Y Rubinstein and Ruth Marcus. Efficiency of multivariate control variates in monte carlo simulation. *Operations Research*, 33(3):661–677, 1985.
- Mark Schmidt, Nicolas Le Roux, and Francis Bach. Minimizing finite sums with the stochastic average gradient. *Mathematical Programming*, 162(1-2):83–112, 2017.
- John Schulman, Sergey Levine, Pieter Abbeel, Michael Jordan, and Philipp Moritz. Trust region policy optimization. In *International conference on machine learning*, pages 1889–1897, 2015a.

- John Schulman, Philipp Moritz, Sergey Levine, Michael Jordan, and Pieter Abbeel. High-dimensional continuous control using generalized advantage estimation. *arXiv preprint arXiv:1506.02438*, 2015b.
- John Schulman, Filip Wolski, Prafulla Dhariwal, Alec Radford, and Oleg Klimov. Proximal policy optimization algorithms. *arXiv preprint arXiv:1707.06347*, 2017.
- Richard S Sutton and Andrew G Barto. *Reinforcement learning: An introduction.* MIT press, 2018.
- Richard S Sutton, David A McAllester, Satinder P Singh, and Yishay Mansour. Policy gradient methods for reinforcement learning with function approximation. In Advances in neural information processing systems, pages 1057–1063, 2000.
- Emanuel Todorov, Tom Erez, and Yuval Tassa. Mujoco: A physics engine for model-based control. In 2012 IEEE/RSJ International Conference on Intelligent Robots and Systems, pages 5026–5033. IEEE, 2012.
- George Tucker, Surya Bhupatiraju, Shixiang Gu, Richard Turner, Zoubin Ghahramani, and Sergey Levine. The mirage of action-dependent baselines in reinforcement learning. In *International Conference on Machine Learning*, pages 5015–5024, 2018.
- Lex Weaver and Nigel Tao. The optimal reward baseline for gradient-based reinforcement learning. In *Proceedings* of the Seventeenth conference on Uncertainty in artificial intelligence, pages 538–545, 2001.
- Ronald J Williams. Simple statistical gradient-following algorithms for connectionist reinforcement learning. *Machine learning*, 8(3-4):229–256, 1992.
- Cathy Wu, Aravind Rajeswaran, Yan Duan, Vikash Kumar, Alexandre M Bayen, Sham Kakade, Igor Mordatch, and Pieter Abbeel. Variance reduction for policy gradient with action-dependent factorized baselines. In *International Conference on Learning Representations*, 2018.
- Tingting Zhao, Hirotaka Hachiya, Gang Niu, and Masashi Sugiyama. Analysis and improvement of policy gradient estimation. In *Advances in Neural Information Processing Systems*, pages 262–270, 2011.

A. Supplementary experiment details

A.1. Hyper-parameters for Sec. 4.2

We list the hyper-parameters of the PPO algorithm that are shared across all methods in Tab. 4. Note that the Humanoidv2 is harder than other environments, hence we set a few hyper-parameters differently (number of time-steps, parallel processes, learning rate, and PPO optimization parameters). The choices of some hyper-params that are unrelated to our proposal, such as clipping, GAE, coefficient, follow the original PPO paper.

Table 4. Hyper-parameters that are shared across methods.					
Hyper-parameters	Other env.	Humanoid-v2			
Total num. env steps	1,000,000	3,000,000			
Num. env steps per update	2048	1024			
Num. parallel env	1	4			
Discount factor γ	0.99	0.99			
$GAE-\lambda$	0.95	0.95			
Entropy coefficient	0	0			
Value loss coefficient	0.5	0.5			
Max grad norm	0.5	0.5			
Optimizer	ADAM	ADAM			
Learning rate (linearly annealed)	$0.0003 \rightarrow 0$	0.0001 ightarrow 0			
Num. mini-batches per PPO epoch	32	64			
Num. PPO epochs per update	10	10			
PPO clip parameter	0.2	0.2			
Network architecture	Linear[64] -]	Linear[64] - Linear[out]			
Network activation	TanH	TanH			

Table 5. Details about each environment and regularization hyper-parameters for the Sec. 4.2 results regarding fitting Scalar, Layer-wise and Coordinate-wise CV with *L*_{baseline}.

	Ant	HalfCheetah	Hopper	Humanoid	HumanoidStand	Swimmer	Walker2d
Obs. space	111	17	11	376	376	8	17
Action space	8	6	3	17	17	2	6
#policy param	11856	5708	5126	29410	29410	4868	5708
λho	0.01	0.01	0.01	0.1	0.0	0.0	0.01
	0.1	0.1	0.05	0.01	0.0	0.01	0.0

B. Additional results

B.1. Mean squared error plot for Sec. 4.1

Sec. 4.1 contains a table showing the variance estimates. Here we also draw the Mean Squared Error (MSE) plots of the gradient estimates, varying the size of the sample. The true policy gradient is approximated by a separate large sample of 3×10^5 transitions and the learned value function baseline. Then the MSE is calculated against the approximated true gradient. As we can see, the MSE also becomes smaller with more advanced CVs, suggesting more accurate gradient estimation.

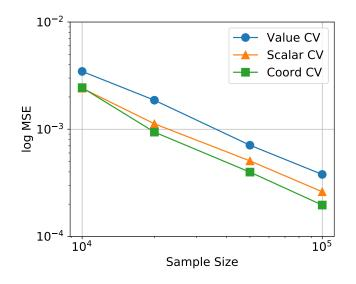


Figure 3. MSE of gradient estimators with different CVs.

B.2. Space and time comparison

We take Humanoid-v2 as an example to investigate the space and time overhead of coordinate-wise CVs. Compared with Value CV, the more sophisticated Scalar, Layer, Coord CVs involve storing and training an extra neural network. The number of output units of this neural net depends on the CV used. Layer CV baseline has 7 outputs because there are 7 parameter tensors in the policy network. The number of outputs of Coord CV equals the number of coordinates of the policy network, which is determined by the state and action dimensions. We observe that the time overhead of Coord CV is manageable thanks to the efficient per-example AutoGrad implementation - only 0.6h extra training time compared with the Value CV (relative 0.6/2.19=27% increase).

Table 6. Training space and time comparison of PPO with value, scalar, layer-wise and coordinate-wise CVs for the Humanoid-v2 environment, measured with an nVidia GTX 1080 GPU.

Humanoid	Value CV	Scalar CV	Layer CV	Coord CV
Num. baseline outputs	1	1	7	29410
Frames per second	380	309	305	299
Total training time	2.19 hours	2.67 hours	2.73 hours	2.78 hours

B.3. Effect of regularization parameter λ and ρ

We conduct ablation study on the regularization parameter λ and ρ in the baseline fitting loss. λ interpolates between the fitting the minimum empirical variance baseline and the value function baseline, while ρ tunes the proximal regularization strength.

Ant	(0.01, 0.1)	(0.01, 0.0)	(0.01, 0.05)	(0.0, 0.1)	(0.1, 0.1)
Scalar CV Layer-wise CV Coord-wise CV	210.25 189.53 323.67	179.88 134.69 235.23	189.66 106.40 253.60	194.40 156.53 284.54	146.54 87.90 222.92
HalfCheetah	(0.01, 0.1)	(0.01, 0.0)	(0.01, 0.01)	(0.0, 0.1)	(0.1, 0.1)
Scalar CV Layer-wise CV Coord-wise CV	1399.89 1833.37 1694.47	1554.35 1808.32 1337.72	1738.73 1499.38 1391.58	1308.23 1311.79 1332.84	1298.71 1591.76 1785.43
Hopper	(0.01, 0.05)	(0.01, 0.01)	(0.01, 0.1)	(0.0, 0.01)	(0.0, 0.1)
Scalar CV Layer-wise CV Coord-wise CV	1160.30 1395.81 1408.58	1412.54 1228.40 1481.50	1094.03 1290.87 1403.77	1146.21 1311.79 1379.06	1183.94 1365.25 1495.21
Humanoid	(0.1, 0.01)	(0.1, 0.05)	(0.05, 0.0)	(0.01, 0.01)	(0.01, 0.05)
Scalar CV Layer-wise CV Coord-wise CV	1034.93 902.80 1056.05	1034.47 824.81 991.96	1094.03 885.59 1007.88	1022.11 885.32 1119.19	991.22 848.48 1012.50
HumanoidStandup	(0.0, 0.0)	(0.0, 0.01)	(0.01, 0.0)	(0.01, 0.01)	(0.1, 0.01)
Scalar CV Layer-wise CV Coord-wise CV	122945 120230 128267	126393 107631 100111	110376 105924 115444	122647 111034 110293	128471 113181 108881
Swimmer	(0.0, 0.01)	(0.0, 0.0)	(0.01, 0.0)	(0.01, 0.01)	-
Scalar CV Layer-wise CV Coord-wise CV	82.24 84.31 91.04	74.31 72.94 81.63	76.99 60.84 83.40	77.57 73.79 69.50	- -
Walker2d	(0.01, 0.0)	(0.0, 0.0)	(0.0, 0.01)	(0.01, 0.01)	(0.01, 0.1)
Scalar CV Layer-wise CV Coord-wise CV	1337.64 1325.74 1455.91	1202.55 958.75 1440.88	1403.35 1406.74 1198.60	1373.67 1428.29 1301.73	1363.48 1330.60 1288.50

Table 7. The effect of baseline fitting hyper-parameters (λ, ρ) on performance. We report the mean episodic returns of *all episodes* during training. All results are the average of 4 random seeds.

C. Derivations

C.1. Derivation of Eq. 8

Here is a more detailed derivation of the optimal state-dependent baseline. First, we know that minimizing the variance $\mathbb{V}[\mathbf{g}^b]$ is equivalent to minimizing the expected gradient square term.

$$\arg\min_{b} \mathbb{V}[\mathbf{g}^{b}] = \arg\min_{b} \sum_{j=1}^{d} \mathbb{E}[\mathbf{g}_{j}^{b^{2}}] \quad \text{where}$$

$$\sum_{j=1}^{d} \mathbb{E}[\mathbf{g}_{j}^{b^{2}}] = \mathbb{E}[\sum_{j=1}^{d} \mathbf{g}_{j}^{b^{2}}] = \mathbb{E}\sum_{j=1}^{d} \left(\frac{\partial}{\partial \theta_{j}} \log \pi_{\theta}(\mathbf{a}|\mathbf{s})\right)^{2} \left(\hat{Q}_{\pi_{\theta}}(\mathbf{s}, \mathbf{a}) - b(\mathbf{s})\right)^{2} \quad \text{(Linearity of expectation)}$$

$$= \mathbb{E}_{\mathbf{s}} \mathbb{E}_{\mathbf{a}|\mathbf{s}} \left[\|\nabla_{\theta} \log \pi_{\theta}(\mathbf{a}|\mathbf{s})\|^{2} \left(\hat{Q}_{\pi_{\theta}}(\mathbf{s}, \mathbf{a}) - b(\mathbf{s})\right)^{2} \right]. \quad \text{(Iterated expectation & definition of } \nabla \text{)}$$

Consider the case where we can freely choose $b(\mathbf{s})_{13}$ for every state, which implies $\min_b \mathbb{E}_{\mathbf{s}} \mathbb{E}_{\mathbf{a}|\mathbf{s}}[\cdots] = 1$

 $\mathbb{E}_{\mathbf{s}}[\min_{b(\mathbf{s})} \mathbb{E}_{\mathbf{a}|\mathbf{s}}[\cdots]]$. Then the optimal solution should satisfy the first order necessary condition:

$$0 = \frac{\partial}{\partial b(\mathbf{s})} \mathbb{E}_{\mathbf{a}|\mathbf{s}} [\cdots] = 2\mathbb{E}_{\mathbf{a}|\mathbf{s}} \left[\|\nabla_{\theta} \log \pi_{\theta}(\mathbf{a}|\mathbf{s})\|^{2} (b(\mathbf{s}) - \hat{Q}_{\pi_{\theta}}(\mathbf{s}, \mathbf{a})) \right]$$

$$\implies \mathbb{E}_{\mathbf{a}|\mathbf{s}} \left[\|\nabla_{\theta} \log \pi_{\theta}(\mathbf{a}|\mathbf{s})\|^{2} b(\mathbf{s}) \right] = \mathbb{E}_{\mathbf{a}|\mathbf{s}} \left[\|\nabla_{\theta} \log \pi_{\theta}(\mathbf{a}|\mathbf{s})\|^{2} \hat{Q}_{\pi_{\theta}}(\mathbf{s}, \mathbf{a}) \right]$$

$$\implies b^{*}(\mathbf{s}) = \frac{\mathbb{E}_{\mathbf{a}|\mathbf{s}\sim\pi_{\theta}} \left[\|\nabla_{\theta} \log \pi_{\theta}(\mathbf{a}|\mathbf{s})\|^{2} \hat{Q}_{\pi_{\theta}}(\mathbf{s}, \mathbf{a}) \right]}{\mathbb{E}_{\mathbf{a}|\mathbf{s}\sim\pi_{\theta}} \|\nabla_{\theta} \log \pi_{\theta}(\mathbf{a}|\mathbf{s})\|^{2}}.$$

C.2. Derivation of Eq. 10

The loss function for the baseline fitting is derived as follows. Similarly, we start by minimizing the variance, then add the regularization to make it better suitable for neural net fitting in practice.

$$\underset{\phi}{\arg\min} \mathbb{V}[\mathbf{g}^{c_{\phi}}] = \underset{\phi}{\arg\min} \mathbb{E}[\sum_{j=1}^{d} \mathbf{g}_{j}^{c^{2}}] = \underset{\phi}{\arg\min} \mathbb{E}\sum_{j=1}^{d} \left(\frac{\partial}{\partial \theta_{j}} \log \pi_{\theta}(\mathbf{a}|\mathbf{s})\right)^{2} \left(\hat{Q}_{\pi_{\theta}}(\mathbf{s},\mathbf{a}) - c_{j}(\mathbf{s})\right)^{2}.$$

The objective can be approximated by a Monte Carlo sampling version with n state-action pairs,

$$\min_{\phi} \frac{1}{nd} \sum_{i=1}^{n} \sum_{j=1}^{a} \left(\frac{\partial}{\partial \theta_j} \log \pi_{\theta}(\mathbf{a}_i | \mathbf{s}_i) \right)^2 \left(\hat{Q}_{\pi_{\theta}}(\mathbf{s}_i, \mathbf{a}_i) - c_{j,\phi}(\mathbf{s}_i) \right)^2.$$

Notice that this is similar to the usual value function fitting except for the $\frac{\partial}{\partial \theta_j} \log \pi_{\theta}(\mathbf{a}_i | \mathbf{s}_i)$ weights. We therefore introduce the hyper-parameter λ to interpolate between fitting an optimal baseline and fitting a value function. To normalize the numerical scale to match the usual value function learning, we divide the $\left(\frac{\partial}{\partial \theta_j} \log \pi_{\theta}(\mathbf{a}_i | \mathbf{s}_i)\right)^2$ coefficient by its batch mean, such that

$$\frac{1}{nd}\sum_{i=1}^{n}\sum_{j=1}^{d}\left((1-\lambda)\overline{\left(\frac{\partial}{\partial\theta_{j}}\log\pi_{\theta}(\mathbf{a}_{i}|\mathbf{s}_{i})\right)^{2}}+\lambda\right)=1.$$

Furthermore, inspired by PPO and TRPO, we add a constraint to encourage conservative updates on the baseline:

$$\min_{\phi} \frac{1}{nd} \sum_{i=1}^{n} \sum_{j=1}^{d} \left((1-\lambda) \overline{\left(\frac{\partial}{\partial \theta_{j}} \log \pi_{\theta}(\mathbf{a}_{i}|\mathbf{s}_{i})\right)^{2}} + \lambda \right) \left(\hat{Q}_{\pi_{\theta}}(\mathbf{s}_{i}, \mathbf{a}_{i}) - c_{j,\phi}(\mathbf{s}_{i}) \right)^{2} \\
\text{s.t.} \quad \sum_{i,j} \left(c_{j,\phi}(\mathbf{s}_{i}) - c_{j,\phi_{\text{old}}}(\mathbf{s}_{i}) \right)^{2} \leq \delta.$$

The above problem can be turned into an unconstrained one with appropriate Lagrange multipliers (ρ). We pick a fixed ρ , resulting in the loss function Eq. 10 to be trained by a few steps of mini-batch gradient descent.