The Second Discovery from the COol Companions ON Ultrawide orbiTS (COCONUTS) Program:
A Cold Wide-Orbit Exoplanet around a Young Field M Dwarf at 10.9 pc

ZHOUJIAN ZHANG (张周健), MICHAEL C. LIU, ZACHARY R. CLAYTOR, WILLIAM M. J. BEST, TRENT J. DUPUY, AND ROBERT J. SIVERD

(Received May 8, 2021; Revised July 1, 2021; Accepted July 4, 2021)

Submitted to ApJ Letters

ABSTRACT

We present the identification of the COCONUTS-2 system, composed of the M3 dwarf L 34-26 and the T9 dwarf WISEPA J075108.79–763449.6. Given their common proper motions and parallaxes, these two field objects constitute a physically bound pair with a projected separation of 594" (6471 au). The primary star COCONUTS-2A has strong stellar activity (H α , X-ray, and UV emission) and is rapidly rotating ($P_{\text{rot}} = 2.83$ days), from which we estimate an age of 150 – 800 Myr. Comparing equatorial rotational velocity derived from the TESS light curve to spectroscopic $v \sin i$, we find COCONUTS-2A has a nearly edge-on inclination. The wide exoplanet COCONUTS-2b has an effective temperature of $T_{\text{eff}} = 434 \pm 9$ K, a surface gravity of $\log g = 4.11^{+0.11}_{-0.18}$ dex, and a mass of $M = 6.3^{+1.5}_{-1.9}$ M_{Jup} based on hot-start evolutionary models, leading to a mass ratio of $0.016^{+0.004}_{-0.005}$ for the COCONUTS-2 system. COCONUTS-2b is the second coldest (after WD 0806–661B) and the second widest (after TYC 9486-927-1 b) exoplanet imaged to date. Comparison of COCONUTS-2b's infrared photometry with ultracool model atmospheres suggests the presence of both condensate clouds and non-equilibrium chemistry in its photosphere. Similar to 51 Eri b, COCONUTS-2b has a sufficiently low luminosity ($\log (L_{\text{bol}}/L_{\odot}) = -6.384 \pm 0.028$ dex) to be consistent with the cold-start process that may form gas-giant (exo)planets, though its large separation means such formation would not have occurred in situ. Finally, at a distance of 10.9 pc, COCONUTS-2b is the nearest imaged exoplanet to Earth known to date.

1. INTRODUCTION

Direct imaging of exoplanets provides a valuable window into the atmospheres, formation, and evolution of gasgiant planets (e.g., Bowler 2016). In addition to photometry and spectroscopy of the exoplanets themselves, characterization of the host stars is also critical in such investigations, since system properties such as birth environment, stellar insolation, and host mass, age, and metallicity are central to understanding the past, present, and future of the exoplanets. Exoplanetary systems with wide-separation planets are particularly useful, given the relative ease with which both the host star and the exoplanets can be characterized, in comparison to smaller-separation exoplanets where the host's starlight can impede direct observations. As part of our ongoing COol Companions ON Ultrawide orbiTS (COCONUTS) program to find wide separations planetarymass and substellar companions to stars (e.g., Zhang et al.

2020a), we have established the physical association of the active M dwarf L 34-26 (PM J07492–7642, TYC 9381-1809-1; hereinafter COCONUTS-2A) with the T9 dwarf WISEPA J075108.79–763449.6 (hereinafter, COCONUTS-2b). This Letter presents characterization of this system, with astrometric, spectrophotometric, and physical properties summarized in Table 1.

2. THE COCONUTS-2 SYSTEM

As part of the COCONUTS program, we examined astrometry of 440 free-floating T5–Y1 dwarfs in the UltracoolSheet¹ to search for their co-moving primary stars from Gaia EDR3 (Gaia Collaboration et al. 2016, 2020). We identify co-moving pairs if: (1) the projected separation between the primary star and the companion is $< 10^4$ au; (2) the dif-

¹Institute for Astronomy, University of Hawaii at Manoa, Honolulu, HI 96822, USA

²The University of Texas at Austin, Department of Astronomy, 2515 Speedway, C1400, Austin, TX 78712, USA

³Institute for Astronomy, University of Edinburgh, Royal Observatory, Blackford Hill, Edinburgh, EH9 3HJ, UK

⁴Gemini Observatory/NSF's NOIRLab, 670 N. A'ohoku Place, Hilo, HI, 96720, USA

¹ http://bit.ly/UltracoolSheet

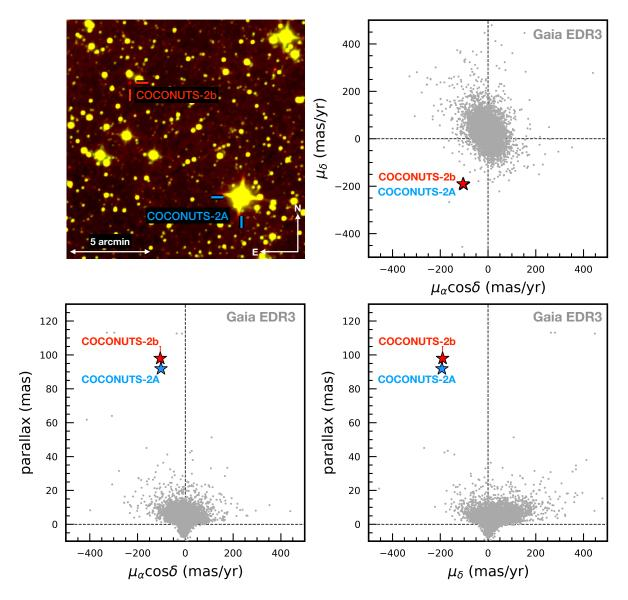


Figure 1. *Upper Left*: The COCONUTS-2 system in the bi-color AllWISE image (W1: green, W2: red). COCONUTS-2b stands out from the field with a very red W1 - W2 color. The A and b components are separated by 594", corresponding to 6471 au at the primary's distance. *Upper Right & Bottom*: Proper motion and parallax of COCONUTS-2A (blue; Gaia EDR3) and COCONUTS-2b (red; Kirkpatrick et al. 2019). Overlaid are the Gaia EDR3 sources within a radius of 5° (grey), with typical proper motion and parallax uncertainties of 0.3 mas yr⁻¹ and 0.2 mas, respectively. The physical association between the A and b components is clearly indicated by their common proper motions and parallaxes.

ference between the two components' parallaxes are within 30% of the primary star's parallax; and (3) the vector difference between the two components' proper motions are within 30% of the primary star's total proper motion (e.g., Dupuy & Liu 2012). The COCONUTS-2 system was identified in this process.

COCONUTS-2A has a parallax = 91.826 ± 0.019 mas (= 10.888 ± 0.002 pc; Bailer-Jones et al. 2021) and a proper motion of $(\mu_{\alpha}\cos\delta,\mu_{\delta})=(-102.15 \pm 0.02, -192.92 \pm 0.02)$ mas yr⁻¹ from Gaia EDR3, measured from 25 vis-

ibility periods with a Renormalised Unit Weight Error of 1.07. COCONUTS-2b has a parallax = 97.9 ± 6.7 mas (= 10.2 ± 0.7 pc) and a proper motion of $(\mu_{\alpha}\cos\delta,\mu_{\delta})$ = $(-104.8 \pm 2.8, -189.7 \pm 4.5)$ mas yr⁻¹ as measured by Kirkpatrick et al. (2019) using 18 epochs of ground-based astrometry spanning 5.3 years. The physical association between the A and b components is clearly indicated by their common distances and proper motions (Figure 1), with a consistency of 0.98σ and 1.07σ , respectively. The angular separation between these two components is 594'', corre-

sponding to a projected separation of 6471 au at the primary star's distance.

To estimate the chance alignment probability of the COCONUTS-2 system, we simulate the kinematics of field ultracool dwarfs and identify synthetic objects that would be identified as COCONUTS-2A's companions by our aforementioned criteria. We generate 10⁷ ensembles of ultracool dwarfs for this test. In each ensemble, we assume objects are uniformly distributed within a 20 pc-radius sphere centered on Earth with a space density of $1.33 \times 10^{-2} \text{ pc}^{-3}$ (measured for T5-Y1 dwarfs by Kirkpatrick et al. 2021), leading to random Galactic XYZ positions for a total of 446 synthetic objects. We generate random UVW space motions of these objects by assuming 3D normal distributions with the mean and standard deviation of $U = 2.7 \pm 31.6 \text{ km s}^{-1}$, $V = -5.1 \pm 27.0 \text{ km s}^{-1}, W = 1.1 \pm 16.5 \text{ km s}^{-1} \text{ as de-}$ termined by Burgasser et al. (2015) for M and L dwarfs within 20 pc. We then convert these synthetic XYZUVW into equatorial coordinates, proper motions, parallaxes, and radial velocities, finding that 24 synthetic objects would be identified as a companion of COCONUTS-2A among all 10⁷ ensembles. Given that our full search examined 440 T5-Y1 dwarfs, the probability that our search would result in a single chance alignment "discovery" like COCONUTS-2b is thus $24 \times 10^{-7} \times 440 = 10^{-3}$.

3. COCONUTS-2A: THE M DWARF PRIMARY STAR

3.1. Physical Properties

COCONUTS-2A is a strong H α , X-ray, and UV-emitting M3 dwarf. Hojjatpanah et al. (2019) measured [Fe/H]= 0.00 ± 0.08 dex from VLT/UVES spectra, which we find is consistent with the metallicity of -0.05 ± 0.17 dex we derive from the V-K color using the Neves et al. (2012) calibration. Gaidos et al. (2014) derived an effective temperature ($T_{\rm eff,\star}$) of 3406 ± 69 K, by comparing this star's optical spectrum with PHOENIX BT-Settl models. Using the empirical relations of Mann et al. (2015) and Mann et al. (2019), we compute $R_{\star}=0.388\pm0.011\,R_{\odot}$, $M_{\star}=0.37\pm0.02\,M_{\odot}$, and $\log(L_{\rm bol,\star}/L_{\odot})=-1.732\pm0.011$ dex for COCONUTS-2A, with calibration errors and measurement uncertainties propagated in an analytic fashion.

Hojjatpanah et al. (2019) reported the system is a possible spectroscopic binary based on initial examination of their UVES spectra, though they did not corroborate this in their quantitative analysis. High-resolution optical spectroscopy has also been obtained by Torres et al. (2006) and Schneider et al. (2019), neither of whom reported evidence for spectroscopic binarity and measured consistent radial velocities (0.9 \pm 0.3 km s⁻¹ from ESO 1.5m/FEROS and 1.2 \pm 0.6 km s⁻¹ from Magellan/MIKE, respectively). Thus we conclude that COCONUTS-2A is unlikely to be a spectroscopic binary.

Combining our estimated R_{\star} with the rotation period derived from the TESS light curve (see below), we compute an equatorial rotational velocity of $v_{\rm eq}=6.9\pm0.7~{\rm km\,s^{-1}}$ for COCONUTS-2A. This velocity is very close to the spectroscopic $v\sin i=8.1\pm1.2~{\rm km\,s^{-1}}$ by Torres et al. (2006) and $7.4\pm0.4~{\rm km\,s^{-1}}$ by Hojjatpanah et al. (2019), leading to $\sin i=1.17^{+0.23}_{-0.20}$ and $1.07^{+0.14}_{-0.12}$, respectively, by assuming $v_{\rm eq}$ and $v\sin i$ follow normal distributions with a truncation at 0. These suggest COCONUTS-2A has a nearly 90° (edge-on) inclination. The star does not host any known or candidate transiting planets based on ExoFOP.²

We estimate the star's age using spectroscopic, activity, rotation, kinematic, and photometric properties.

Lithium. Li λ 6708 absorption is absent in high-resolution spectra ($R \sim 35000-50000$) with an upper limit on the equivalent width (EW) <50 mÅ (Schneider et al. 2019). Assuming 99% of the object's initial Li abundance is depleted, the Chabrier & Baraffe (1997) models predict COCONUTS-2A is likely > 30 Myr, given its M3 spectral type and K_S -band absolute magnitude.

Alkali Lines. The Na I (λ 8183/8195) and K I (λ 7665/7699) doublets are sensitive to surface gravity and thus a possible youth indicator for M dwarfs. Riedel et al. (2014) measured an Na I index = 1.18 and EW_{K7699} = 1.0 Å for COCONUTS-2A, which suggest an age of \gtrsim 100 Myr given the star's $V - K_S = 4.70 \pm 0.07$ mag, though Reidel et al. advise caution in the interpretation of these lines at $V - K_S < 5$.

 $H\alpha$ Emission. COCONUTS-2A exhibits strong $H\alpha$ emission, with $EW_{H\alpha}=2.3-8.0$ Å from the literature (Table 1). Adopting $EW_{H\alpha}=4.1\pm1.2$ Å based on the median and 16th-to-84th percentiles, we compute $\log_{10}\left(L_{H\alpha}/L_{bol}\right)=\log_{10}\left(EW_{H\alpha}\times\chi\right)=-3.74\pm0.13$ dex, with $\chi=(4.4872\pm0.4967)\times10^{-5}$ from Douglas et al. (2014). To estimate the stellar age, we adapt the Kiman et al. (2021) $H\alpha$ activityage relation into a Bayesian framework. We use an MCMC process to derive the stellar age (t) posterior using a log-likelihood function:

$$\ln \mathcal{L}(t) = -\frac{\left[\log(L_{\text{H}\alpha}/L_{\text{bol}})_{\text{model}} - \log(L_{\text{H}\alpha}/L_{\text{bol}})_{\text{obs}}\right]^{2}}{2 \times (\sigma_{\text{obs}}^{2} + \sigma_{V}^{2})}, (1)$$

where $\log(L_{\rm H\alpha}/L_{\rm bol})_{\rm obs} = -3.74$ dex and $\sigma_{\rm obs} = 0.13$ dex. We use the best-fit model parameters from Kiman et al. (2021) to compute $\log(L_{\rm H\alpha}/L_{\rm bol})_{\rm model}$ as a function of t, with $\sigma_V = 0.22$ dex. Assuming a uniform prior of [1.5 Myr, 10 Gyr] in t, we run *emcee* (Foreman-Mackey et al. 2013) with 20 walkers and 5000 iterations (with the first 100 "burn-in" iterations excluded) and obtain $t = 750^{+800}_{-500}$ Myr. This age

https://exofop.ipac.caltech.edu/index.php

is consistent with the dynamical model-based activity lifetime of $< 2 \pm 0.5$ Gyr for M3 dwarfs (West et al. 2008).

X-ray and UV Emission. Schneider et al. (2019) measured an X-ray luminosity of $L_X = 28.92 \pm 0.02$ dex using the second ROSAT all-sky survey. This L_X is similar to those of ONC (≈ 1 Myr), Pleiades (≈ 112 Myr), and Hyades (≈ 750 Myr) members (e.g., Preibisch & Feigelson 2005) but much larger than field-age dwarfs. We derive $\log R_X = \log (L_X/L_{\rm bol}) = -2.93 \pm 0.02$ dex, which falls in the saturation regime of the X-ray activity-age relation. We also compute the ratio between X-ray and 2MASS Jband fluxes, $\log(f_X/f_J) = \log(f_X) + 0.4J + 6.3 = -1.97 \pm 0.00$ 0.02 dex, which is consistent with those of Pleiades members and higher than most Hyades members (e.g., Shkolnik et al. 2009). Schneider et al. (2019) also converted COCONUTS-2A's GALEX UV photometry to flux ratios of $\log(f_{\rm NUV}/f_J) = -3.94 \pm 0.02$ dex and $\log(f_{\rm FUV}/f_J) =$ -4.64 ± 0.06 dex, which we find are higher than field dwarfs with comparable stellar masses but similar to members of the Hyades and younger associations (see Figures 3-4 of Schneider & Shkolnik 2018). The X-ray and UV activity thus suggests an age of $\lesssim 750$ Myr.

Rotation. We used a Lomb-Scargle periodogram to estimate the star's rotation period, based on TESS data from sectors 3, 4, 6, 7, 10, 11, 12, 13, 27, 30, 33, 34, and 36, spanning a range of 920 days. We gueried the twominute cadence, SPOC PDCSAP light curves from MAST using lightkurve (Lightkurve Collaboration et al. 2018). We found a rotation period of $P_{\text{rot}} = 2.8299 \pm 0.0025$ (rand) ± 0.2830 (sys) days, where the random uncertainty was estimated by fitting a Gaussian to the main periodogram peak using least-squares minimization. We assumed a 10% systematic uncertainty to account for the possibility of surface differential rotation. The peak false alarm probability was vanishingly small, and the only other significant peak was the half-period alias, which we ruled out upon visual inspection of the light curve. The light curve amplitude was $2.2\% \pm 0.3\%$, which we obtained by finding the difference between the 95th and 5th percentiles of flux for each sector and computing the median over all sectors. Our TESS-based rotation period is also consistent with the periods of 2.827 and 2.829 days measured using the ASAS and ASAS-SN photometry by Kiraga (2012) and Jayasinghe et al. (2019), respectively. The primary star's P_{rot} lines up with members of Pleiades and younger associations (\lesssim 60 Myr) and lies at the short-period end of Praesepe members (~ 800 Myr; see Rebull et al. 2018). We therefore draw a rotation-based age estimate of ≤ 800 Myr.

Kinematics. Based on Gaia EDR3 astrometry and the radial velocity measured by Schneider et al. (2019), we find COCONUTS-2A is not associated with any young moving group using BANYAN Σ (Gagné et al. 2018). The low tan-

gential velocity $(11.276 \pm 0.002 \text{ km s}^{-1})$ of the star is consistent with being a young field object. However, the object's space motion $UVW = (+6.4 \pm 0.2, +4.5 \pm 0.5, -8.2 \pm 0.2) \text{ km s}^{-1}$ is outside the Zuckerman & Song (2004) "good box" of young stars, with $-15 \le U \le 0 \text{ km s}^{-1}$, $-34 \le V \le -10 \text{ km s}^{-1}$, and $-20 \le W \le +3 \text{ km s}^{-1}$, suggesting an age of $\gtrsim 150 \text{ Myr}$.

HR Diagram Position. Pre-main sequence M dwarfs with comparable masses as COCONUTS-2A are still in the process of contraction over their first ~ 100 Myr, and thus should have brighter absolute magnitudes than field-age objects. We find Gaia photometry of COCONUTS-2A lines up with the main sequence, as well as members of AB Doradus (≈ 149 Myr) and older groups (e.g., Kiman et al. 2021), suggesting an age of $\gtrsim 150$ Myr.

Altogether, we adopt an age estimate of 150 - 800 Myr for the COCONUTS-2 system.

4. COCONUTS-2b: THE COLD WIDE-ORBIT EXOPLANET

COCONUTS-2b was initially found as a field dwarf by Kirkpatrick et al. (2011), who assigned a T9 spectral type based on low-S/N near-infrared spectra. Leggett et al. (2017) suggested this object is likely a subdwarf by comparing its [3.6] - [4.5] and $J_{MKO} - [4.5]$ colors with trends in the multi-metallicity Tremblin et al. (2015) model atmospheres (though changes in these models' adiabatic indices can also affect these colors and the models do not accurately reproduce these colors for most late-T and Y field dwarfs — see Figure 8 of Leggett et al. 2017). Kirkpatrick et al. (2019) found this T9 dwarf has fainter absolute magnitudes in H, W1, and [3.6] bands than other field dwarfs with similar [3.6] – [4.5] colors but also noted such peculiarity is not a hallmark of subdwarfs. As shown here, COCONUTS-2b is in fact a bound companion to a young solar-metallicity star, eliminating the possibility of it being a subdwarf.

To infer the physical properties of COCONUTS-2b, we first derive its bolometric luminosity using the Dupuy & Kraus (2013) super-magnitude method as updated by W. Best et al. (in preparation). Using polynomials determined from the Sonora-Bobcat model atmospheres (Marley et al., submitted), we combine and convert the object's absolute magnitudes in J_{MKO} , H_{MKO} , [3.6], and [4.5] bands into $\log(L_{\rm bol}/L_{\odot}) = -6.384 \pm 0.028$ dex. To derive the companion's physical properties (e.g., effective temperature $T_{\rm eff}$, surface gravity log(g), radius R, and mass M), we then use our measured bolometric luminosity (assumed to follow a normal distribution) and its host star's age (assumed to follow a uniform distribution within 150-800 Myr) to interpolate both the Sonora-Bobcat (Marley et al., submitted) and the ATMO 2020 (Phillips et al. 2020) evolutionary models. Both these models adopt hot-start initial conditions and

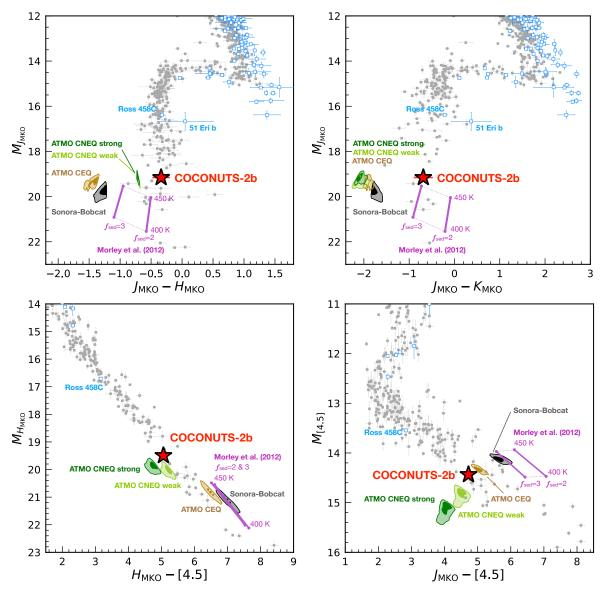


Figure 2. Photometry of COCONUTS-2b (red star), overlaid with low-gravity L and T dwarfs in the field or young moving groups (blue open squares) and (high-gravity) field dwarfs that have absolute magnitudes and colors with S/N>5 and are not resolved binaries or subdwarfs (grey squares). Photometric uncertainties of COCONUTS-2b (see Table 1) are shown if they exceed the size of the symbol. We use contours to show 1σ (darker shade) and 2σ (lighter shade) confidence intervals of the predicted photometry from four sets of evolutionary models given the bolometric luminosity and age of COCONUTS-2b: Sonora-Bobcat (dark grey), ATMO CEQ (brown), ATMO CNEQ weak (light green), and ATMO CNEQ strong (dark green). We also plot the Morley et al. (2012) cloudy models (purple) with $\log(g) = 4.0$, and $T_{\rm eff} = 400 - 450$ K, corresponding to COCONUTS-2b's properties (Section 4). Tracks with condensate sedimentation efficiencies of both $T_{\rm sed} = 2$ and 3 are shown. Model-predicted photometry for the same $T_{\rm sed}$ are connected by solid lines and photometry by dotted lines for the same $T_{\rm eff}$. COCONUTS-2b might have both clouds and non-equilibrium processes in its atmosphere, as expected given its cold effective temperature.

assume objects form with high initial entropy without any accretion. For ATMO 2020, we use all three available versions: chemical-equilibrium models (CEQ), and non-equilibrium models with two levels of eddy mixing (K_{zz} ; CNEQ weak, and CNEQ strong). All these models are for solar metallicity, cloud-free atmospheres. The Sonora-Bobcat and ATMO CEQ models assume rainout chemical equilibrium. We find the physical properties derived from all these evolu-

tionary models are consistent within 1σ , with the ATMO 2020 models giving $T_{\rm eff}=434\pm9~{\rm K}, \log(g)=4.11^{+0.11}_{-0.18}~{\rm dex},$ $R=1.11\pm0.03~R_{\rm Jup},$ and $M=6.3^{+1.5}_{-1.9}~M_{\rm Jup}.$ At such surface gravity, the ATMO CNEQ weak and strong models correspond to $\log K_{zz}\approx 5$ and 7, respectively (see Figure 1 of Phillips et al. 2020).

For COCONUTS-2b, hot-start initial conditions are vastly more likely than a cold-start via core accretion, as a finely-

tuned dynamical kick would be needed to remove it from its starting point in the protoplanetary disk of COCONUTS-2A to its present location but not eject it. Regardless, for a point of comparison, we use the cold-start version of the Sonora-Bobcat models (Marley et al., submitted; also see Section 5.5 of Nielsen et al. 2019) to characterize COCONUTS-2b and find the derived physical properties (e.g., $M = 6.5^{+1.7}_{-2.0} M_{\text{Jup}}$) are all consistent with hot-start model predictions within 1σ (Table 1). We also derive COCONUTS-2b's properties from the cold-start models of Spiegel & Burrows (2012) using the same method as Dupuy et al. (2021, submitted) did for 51 Eri b. The Spiegel & Burrows (2012) models cover the most tabulated masses $(1-15\,M_{\rm Jup})$ and ages $(1\,{\rm Myr}$ to 1 Gyr) of any cold-start models, and they also provide a wide range of initial specific entropy (S_{init}) values. The online Spiegel & Burrows (2012) model data³ include a model spectrum at each grid point, which we numerically integrate to compute L_{bol} at each mass and age. Using their cloud-free, solar-metallicity evolutionary models, we find $M = 11.6^{+1.9}_{-2.8} M_{\text{Jup}}$ from the coldest-start initial conditions $(S_{\text{init}} = 8.0 \, k_{\text{B}} \, \text{baryon}^{-1})$, which is significantly higher than from hot-start Sonora-Bobcat and ATMO 2020 models, as well as the cold-start Sonora models.

Compared to (older) field T9 dwarfs (e.g., Dupuy & Kraus 2013; Kirkpatrick et al. 2021), COCONUTS-2b has 0.5 – 1.5 mag fainter absolute magnitudes in Y/J/H/K/[4.5]bands, a similar $M_{[3.6]}$, ≈ 0.3 mag bluer [3.6] - [4.5] color, and ≈ 0.5 mag redder J - [4.5] and H - [4.5] colors. Also, COCONUTS-2b has 0.2 - 0.6 dex fainter L_{bol} , 100 - 250 K cooler $T_{\rm eff}$, and ≈ 1.0 dex lower $\log(g)$ than those of T9 field dwarfs as studied by Dupuy & Kraus (2013) using the Baraffe et al. (2003) evolutionary models with an assumed age of 5 Gyr. These might suggest a surface-gravity dependence of ultracool dwarf properties at T/Y transition, similar to the well-known phenomenon for the L/T transition (e.g., Metchev & Hillenbrand 2006; Liu et al. 2016). All these peculiarities of COCONUTS-2b are similar to those of the T6.5 imaged exoplanet 51 Eri b, but they are not seen for the T8 wide-orbit planetary-mass companion Ross 458C. Highquality spectroscopy and a more accurate spectral type of COCONUTS-2b would help investigate whether its properties are indeed abnormal compared to the field population, given that its current T9 spectral type is based on relatively low-S/N spectra (Kirkpatrick et al. 2011).

To investigate the atmospheric processes of COCONUTS-2b, we compare its infrared photometry with the predicted photometry by hot-start cloudless Sonora-Bobcat and ATMO 2020 models given this planet's bolometric luminosity and age (Figure 2). We also compare with the Morley

et al. (2012) equilibrium-chemistry models with optically thin sulfide and salt clouds, which might provide a better match to late-T dwarfs' spectrophotometry than cloudless models (e.g., Zhang et al. 2020b, 2021b). We find the near-infrared photometry of COCONUTS-2b can be best explained by cloudy models with condensate sedimentation efficiencies of $f_{\text{sed}} = 2$ or 3. All cloudless models predict too blue near-infrared colors, although the ATMO nonequilibrium models perform significantly better than equilibrium models in predicting both $M_{J_{MKO}}$ and $J_{MKO} - H_{MKO}$ of COCONUTS-2b. When mid-infrared magnitudes are considered, we find the photometry of COCONUTS-2b might be better explained by ATMO non-equilibrium models than cloudy models, with the latter models significantly off the field sequence of T/Y dwarfs (also see discussion in Leggett et al. 2017). COCONUTS-2b might have both clouds and non-equilibrium processes in its atmosphere, which is not surprising given its cold effective temperature. The coexistence of these atmospheric processes have also been suggested for Ross 458C based on spectroscopic analysis (e.g., Zhang et al. 2020b).

5. DISCUSSION

The COCONUTS-2 system has a mass ratio of $0.016^{+0.004}_{-0.005}$ based on the hot-start model-predicted mass of COCONUTS-2b (Figure 3). This ratio, combined with the companion's low mass of $6.3^{+1.5}_{-1.9}$ $M_{\rm Jup}$, satisfy the IAU working definition of an exoplanet (which suggests an upper limit of ≈ 0.04 in mass ratio).⁴ At 10.9 pc, COCONUTS-2b is the nearest imaged exoplanet to Earth to date. Given its projected separation of 6471 au and $T_{\rm eff} \approx 434$ K, COCONUTS-2b is the second widest (after TYC 9486-927-1 b at a projected separation of 6900 au; Deacon et al. 2016) and the second coldest (after WD 0806-661B with $T_{\rm eff} \approx 328$ K; Luhman et al. 2011) imaged exoplanet discovered so far.

To convert COCONUTS-2b's projected separation into a semi-major axis, we use the scaling factor of $1.16^{+0.81}_{-0.32}$ from Dupuy & Liu (2011). We assume this factor follows a distribution composed of two half-Gaussians joined at 1.16, with a standard deviation of 0.81 and 0.32 toward higher and lower values (truncated at 0), respectively, leading to a semi-major axis of 7506^{+5205}_{-2060} au. Combining this value with the primary star's mass, we derive a very long orbital period of $1.1^{+1.3}_{-0.4}$ Myr for COCONUTS-2b. We also compute the binding energy of the COCONUTS-2Ab system as $(4.7^{+2.9}_{-1.9}) \times 10^{39}$ erg by using COCONUTS-2b's hot-start model-derived mass, which is the lowest among all host systems of imaged exoplanets.

https://www.astro.princeton.edu/~burrows/
warmstart/index.html

⁴ https://www.iau.org/science/scientific_bodies/ commissions/F2/info/documents/

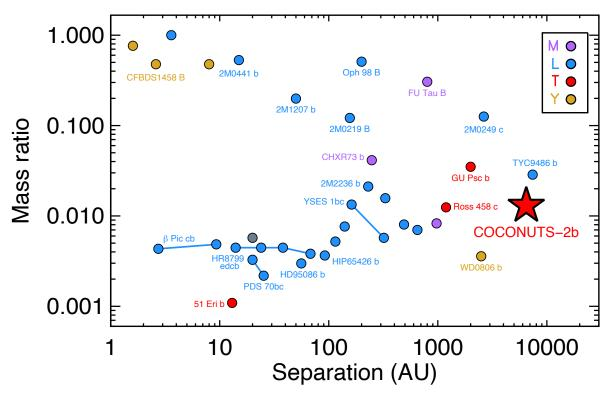


Figure 3. Mass ratios and projected separations of planetary-mass ($<15\,M_{\rm Jup}$) companions, based on the compilation by Bowler (2016) with additions from The UltracoolSheet (and references therein), Bohn et al. (2020), Nowak et al. (2020), Fontanive et al. (2020), Wang et al. (2020), and Bohn et al. (2021). Colors denote the spectral types of the companions (in some cases estimated from photometry). Lines denote multi-planet systems. COCONUTS-2b is the second widest (after TYC 9486-927-1 b; Deacon et al. 2016) and the second coldest (after WD 0806-661B; Luhman et al. 2011) exoplanet imaged to date.

In addition, we note that COCONUTS-2A is not the brightest star in the night sky of COCONUTS-2b, especially given the wide orbital separation and the low luminosity of the primary star. Over time, the brightest star in the sky likely varies as the system drifts relative to bright stars in the solar neighborhood from the perspective of COCONUTS-2b. The star Canopus matches the flux of the host star COCONUTS-2A at 500 nm and exceeds its output for wavelengths bluer than ~ 500 nm. A human observer, if present, would likely perceive Canopus as the brightest source in the sky.

Figure 4 compares the bolometric luminosity and age of COCONUTS-2b to previously known L6-Y1 planetary-mass and substellar benchmarks from Zhang et al. (2020a) and Zhang et al. (2021a), as well as the hot-start and cold-start Sonora-Bobcat (Marley et al. submitted) and the coldest-start Spiegel & Burrows (2012) evolutionary models. Similar to 51 Eri b (Macintosh et al. 2015), COCONUTS-2b has a sufficiently low luminosity to be consistent with the cold-start process that may form gas-giant (exo)planets. However, given its wide orbital separation, COCONUTS-2b probably formed in situ, like components in stellar binaries via the gravitational collapse of molecular cloud. In future work, high-quality spectroscopic follow-up and photometric

monitoring of COCONUTS-2b can probe its atmosphere's composition (e.g., C/O ratio) and thermal structure, with the benefit of metallicity and abundance constraints provided from analysis of the host star. This will allow us to investigate the formation mechanism of the COCONUTS-2Ab system and study the T/Y transition of self-luminous exoplanetary atmospheres at young ages for the first time.

We thank Jennifer van Saders for helpful discussions about stellar rotation and Eric Mamajek for helpful comments. This work has benefited from The UltracoolSheet at http://bit.ly/UltracoolSheet, maintained by Will Best, Trent Dupuy, Michael Liu, Rob Siverd, and Zhoujian Zhang, and developed from compilations by Dupuy & Liu (2012), Dupuy & Kraus (2013), Liu et al. (2016), Best et al. (2018), and Best et al. (2020a). This work has made use of data from the European Space Agency (ESA) mission Gaia (https://www.cosmos.esa.int/gaia), processed by the Gaia Data Processing and Analysis Consortium (DPAC, https://www.cosmos.esa.int/web/gaia/dpac/consortium). Funding for the DPAC has been provided by national institutions, in particular the institutions participating in the Gaia Multilateral Agreement.

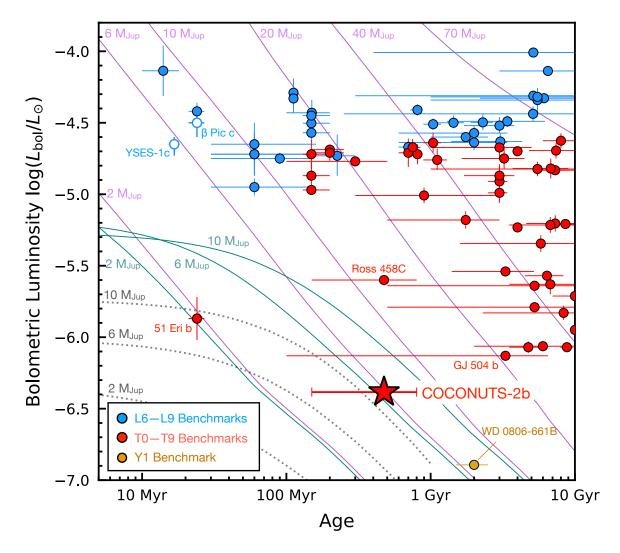


Figure 4. Bolometric luminosity and age of COCONUTS-2b (red star) and those of L6—Y1 benchmarks from Zhang et al. (2020a) and Zhang et al. (2021a). We also plot β Pic c (Nowak et al. 2020) and YSES-1c (Bohn et al. 2020), which have no spectral types but have bolometric luminosities consistent with late-L dwarfs. We overlay the hot-start cloudless, solar-metallicity Sonora-Bobcat evolutionary models (purple solid; Marley et al., submitted) and the cold-start variation of these models (teal solid). We also show the coldest-start cloud-free, solar-metallicity Spiegel & Burrows (2012) evolutionary models (grey dotted), which are significantly fainter than the cold-start Sonora models. Similar to 51 Eri b (Macintosh et al. 2015), COCONUTS-2b has a sufficiently low luminosity to be consistent with the cold-start process that may form gas-giant (exo)planets, though its large separation means such formation would not have occurred in situ.

This paper includes data collected by the TESS mission, which are publicly available from the Mikulski Archive for Space Telescopes (MAST). Funding for the TESS mission is provided by NASA's Science Mission directorate. This research has made use of the Exoplanet Follow-up Observation Program website, which is operated by the California Institute of Technology, under contract with the National Aeronautics and Space Administration under the Exoplanet Exploration Program. ZZ and MCL acknowledge support from the National Science Foundation through grant AST-151833. This work is funded in part by the Gordon and Betty Moore Foundation through grant GBMF8550 to MCL.

Software: emcee (Foreman-Mackey et al. 2013)

REFERENCES

- Bailer-Jones, C. A. L., Rybizki, J., Fouesneau, M., Demleitner, M., & Andrae, R. 2021, AJ, 161, 147,
 - doi: 10.3847/1538-3881/abd806
- Baraffe, I., Chabrier, G., Barman, T. S., Allard, F., & Hauschildt, P. H. 2003, A&A, 402, 701,
 - doi: 10.1051/0004-6361:20030252
- Best, W. M. J., Liu, M. C., Magnier, E. A., & Dupuy, T. J. 2020a, AJ, 159, 257, doi: 10.3847/1538-3881/ab84f4
- Best, W. M. J., Magnier, E. A., Liu, M. C., et al. 2018, ApJS, 234, 1, doi: 10.3847/1538-4365/aa9982
- Bohn, A. J., Kenworthy, M. A., Ginski, C., et al. 2020, ApJL, 898, L16, doi: 10.3847/2041-8213/aba27e
- Bohn, A. J., Ginski, C., Kenworthy, M. A., et al. 2021, A&A, 648, A73, doi: 10.1051/0004-6361/202140508
- Bowler, B. P. 2016, PASP, 128, 102001,
 - doi: 10.1088/1538-3873/128/968/102001
- Burgasser, A. J., Logsdon, S. E., Gagné, J., et al. 2015, ApJS, 220, 18, doi: 10.1088/0067-0049/220/1/18
- Chabrier, G., & Baraffe, I. 1997, A&A, 327, 1039. https://arxiv.org/abs/astro-ph/9704118
- Cutri, R. M., Skrutskie, M. F., van Dyk, S., et al. 2003, VizieR Online Data Catalog, II/246
- Cutri, R. M. e. 2014, VizieR Online Data Catalog, 2328
- Deacon, N. R., Schlieder, J. E., & Murphy, S. J. 2016, MNRAS, 457, 3191, doi: 10.1093/mnras/stw172
- Douglas, S. T., Agüeros, M. A., Covey, K. R., et al. 2014, ApJ, 795, 161, doi: 10.1088/0004-637X/795/2/161
- Dupuy, T. J., & Kraus, A. L. 2013, Science, 341, 1492, doi: 10.1126/science.1241917
- Dupuy, T. J., & Liu, M. C. 2011, ApJ, 733, 122, doi: 10.1088/0004-637X/733/2/122
- —. 2012, ApJS, 201, 19,
 - doi: 10.1088/0067-0049/201/2/19
- Fontanive, C., Allers, K. N., Pantoja, B., et al. 2020, ApJL, 905, L14, doi: 10.3847/2041-8213/abcaf8
- Foreman-Mackey, D., Hogg, D. W., Lang, D., & Goodman, J. 2013, PASP, 125, 306, doi: 10.1086/670067
- Gagné, J., Mamajek, E. E., Malo, L., et al. 2018, ApJ, 856, 23, doi: 10.3847/1538-4357/aaae09
- Gaia Collaboration, Brown, A. G. A., Vallenari, A., et al. 2020, arXiv e-prints, arXiv:2012.01533.
 - https://arxiv.org/abs/2012.01533
- Gaia Collaboration, Prusti, T., de Bruijne, J. H. J., et al. 2016, A&A, 595, A1, doi: 10.1051/0004-6361/201629272
- Gaia Collaboration, Brown, A. G. A., Vallenari, A., et al. 2018, A&A, 616, A1, doi: 10.1051/0004-6361/201833051
- Gaidos, E., Mann, A. W., Lépine, S., et al. 2014, MNRAS, 443, 2561, doi: 10.1093/mnras/stu1313

- Hojjatpanah, S., Figueira, P., Santos, N. C., et al. 2019, A&A, 629, A80, doi: 10.1051/0004-6361/201834729
- Jayasinghe, T., Stanek, K. Z., Kochanek, C. S., et al. 2019, MNRAS, 486, 1907, doi: 10.1093/mnras/stz844
- Kiman, R., Faherty, J. K., Cruz, K. L., et al. 2021, AJ, 161, 277, doi: 10.3847/1538-3881/abf561
- Kiraga, M. 2012, AcA, 62, 67.
 - https://arxiv.org/abs/1204.3825
- Kirkpatrick, J. D., Cushing, M. C., Gelino, C. R., et al. 2011, ApJS, 197, 19, doi: 10.1088/0067-0049/197/2/19
- Kirkpatrick, J. D., Martin, E. C., Smart, R. L., et al. 2019, ApJS, 240, 19, doi: 10.3847/1538-4365/aaf6af
- Kirkpatrick, J. D., Gelino, C. R., Faherty, J. K., et al. 2021, ApJS, 253, 7, doi: 10.3847/1538-4365/abd107
- Leggett, S. K., Morley, C. V., Marley, M. S., & Saumon, D. 2015, ApJ, 799, 37, doi: 10.1088/0004-637X/799/1/37
- Leggett, S. K., Tremblin, P., Esplin, T. L., Luhman, K. L., & Morley, C. V. 2017, ApJ, 842, 118,
- doi: 10.3847/1538-4357/aa6fb5
- Lightkurve Collaboration, Cardoso, J. V. d. M., Hedges, C., et al. 2018, Lightkurve: Kepler and TESS time series analysis in Python. http://ascl.net/1812.013
- Liu, M. C., Dupuy, T. J., & Allers, K. N. 2016, ApJ, 833, 96, doi: 10.3847/1538-4357/833/1/96
- Luhman, K. L., Burgasser, A. J., & Bochanski, J. J. 2011, ApJL, 730, L9, doi: 10.1088/2041-8205/730/1/L9
- Macintosh, B., Graham, J. R., Barman, T., et al. 2015, Science, 350, 64, doi: 10.1126/science.aac5891
- Mann, A. W., Feiden, G. A., Gaidos, E., Boyajian, T., & von Braun, K. 2015, ApJ, 804, 64,
 - doi: 10.1088/0004-637X/804/1/64
- Mann, A. W., Dupuy, T., Kraus, A. L., et al. 2019, ApJ, 871, 63, doi: 10.3847/1538-4357/aaf3bc
- Metchev, S. A., & Hillenbrand, L. A. 2006, ApJ, 651, 1166, doi: 10.1086/507836
- Morley, C. V., Fortney, J. J., Marley, M. S., et al. 2012, ApJ, 756, 172, doi: 10.1088/0004-637X/756/2/172
- Neves, V., Bonfils, X., Santos, N. C., et al. 2012, A&A, 538, A25, doi: 10.1051/0004-6361/201118115
- Nielsen, E. L., De Rosa, R. J., Macintosh, B., et al. 2019, AJ, 158, 13, doi: 10.3847/1538-3881/ab16e9
- Nowak, M., Lacour, S., Lagrange, A. M., et al. 2020, A&A, 642, L2, doi: 10.1051/0004-6361/202039039
- Phillips, M. W., Tremblin, P., Baraffe, I., et al. 2020, A&A, 637, A38, doi: 10.1051/0004-6361/201937381
- Preibisch, T., & Feigelson, E. D. 2005, ApJS, 160, 390, doi: 10.1086/432094
- Rebull, L. M., Stauffer, J. R., Cody, A. M., et al. 2018, AJ, 155, 196, doi: 10.3847/1538-3881/aab605

- Riedel, A. R., Finch, C. T., Henry, T. J., et al. 2014, AJ, 147, 85, doi: 10.1088/0004-6256/147/4/85
- Schneider, A. C., & Shkolnik, E. L. 2018, AJ, 155, 122, doi: 10.3847/1538-3881/aaaa24
- Schneider, A. C., Shkolnik, E. L., Allers, K. N., et al. 2019, AJ, 157, 234, doi: 10.3847/1538-3881/ab1a26
- Shkolnik, E., Liu, M. C., & Reid, I. N. 2009, ApJ, 699, 649, doi: 10.1088/0004-637X/699/1/649
- Spiegel, D. S., & Burrows, A. 2012, ApJ, 745, 174, doi: 10.1088/0004-637X/745/2/174
- Torres, C. A. O., Quast, G. R., da Silva, L., et al. 2006, A&A, 460, 695, doi: 10.1051/0004-6361:20065602
- Tremblin, P., Amundsen, D. S., Mourier, P., et al. 2015, ApJL, 804, L17, doi: 10.1088/2041-8205/804/1/L17

- Wang, J. J., Ginzburg, S., Ren, B., et al. 2020, AJ, 159, 263, doi: 10.3847/1538-3881/ab8aef
- West, A. A., Hawley, S. L., Bochanski, J. J., et al. 2008, AJ, 135, 785, doi: 10.1088/0004-6256/135/3/785
- Zhang, Z., Liu, M. C., Best, W. M. J., Dupuy, T. J., & Siverd, R. J. 2021a, ApJ, 911, 7, doi: 10.3847/1538-4357/abe3fa
- Zhang, Z., Liu, M. C., Marley, M. S., Line, M. R., & Best, W. M. J. 2020b, arXiv e-prints, arXiv:2011.12294.
 - https://arxiv.org/abs/2011.12294
- —. 2021b, arXiv e-prints, arXiv:2105.05256. https://arxiv.org/abs/2105.05256
- Zhang, Z., Liu, M. C., Hermes, J. J., et al. 2020a, ApJ, 891, 171, doi: 10.3847/1538-4357/ab765c
- Zuckerman, B., & Song, I. 2004, ARA&A, 42, 685, doi: 10.1146/annurev.astro.42.053102.134111

Table 1. Properties of COCONUTS-2

	COCONUTS-2A		COCONUTS-2b	
Properties	Value	Ref.	Value	Ref.
Spectral Type	M3	Torr06	Т9	Kirk11
Age (Myr)	150 - 800	This Work	-	
[Fe/H] (dex)	0.00 ± 0.08	Hojj19	-	
	Astrom	etry and Kinen	natics	
R.A., Decl. (epoch J2000; hms, dms)	07:49:12.68, -76:42:06.72	Gaia16,20	07:51:08.81, -76:34:49.43	Kirk19
$\mu_{\alpha}\cos\delta$, μ_{δ} (mas/yr)	$-102.15 \pm 0.02, -192.92 \pm 0.02$	Gaia16,20	$-104.8 \pm 2.8, -189.7 \pm 4.5$	Kirk19
Parallax (mas)	91.826 ± 0.019	Gaia16,20	97.9 ± 6.7	Kirk19
Tangential Velocity (km/s)	11.276 ± 0.002	This Work	10.5 ± 0.7	This Work
Radial Velocity (km/s)	1.19 ± 0.61	Schn19	-	
Position Angle (East of North; deg)	_		42.9	This Work
Projected Separation	-		594'' (6471 au)	This Work
	Spectrop	hotometric Pro	perties	
V (mag)	11.276 ± 0.065	Kira12	-	
Gaia DR2 G (mag)	10.146 ± 0.002	Gaia16,18	-	
Gaia DR2 BP (mag)	11.574 ± 0.005	Gaia16,18	-	
Gaia DR2 RP (mag)	9.009 ± 0.003	Gaia16,18	-	
2MASS J (mag)	7.406 ± 0.021	Cutr03	-	
2MASS H (mag)	6.860 ± 0.030	Cutr03	-	
2MASS K (mag)	6.579 ± 0.018	Cutr03	-	
MKO Y (mag)	_		20.020 ± 0.100	Legg15
MKO J (mag)	_		19.342 ± 0.048	Kirk11
MKO H (mag)	_		19.680 ± 0.130	Legg15
MKO K (mag)	_		20.030 ± 0.200	Legg15
W1 (mag)	6.490 ± 0.081^a	Cutr14	16.946 ± 0.066^{a}	Cutr14
W2 (mag)	6.244 ± 0.027	Cutr14	14.530 ± 0.036^{a}	Cutr14
Spitzer/IRAC [3.6] (mag)	-		14.416 ± 0.036	Kirk11
Spitzer/IRAC [4.5] (mag)	-		14.620 ± 0.020	Kirk11
EW _{Li\(\lambda\)6708} (\delta\)	< 0.05	Schn19	-	
$\mathrm{EW}_{\mathrm{H}lpha}$ (Å)	2.3 - 8.0	\star^{b}	-	
	Phy	sical Propertie	s	
$\log (L_{H\alpha}/L_{\text{bol}})$ (dex)	-3.74 ± 0.13	This Work	-	
$\log(L_X)$ (dex)	28.92 ± 0.02	Schn19	-	
$P_{\rm rot}$ (days)	2.83 ± 0.28	This Work	_	
$\log (L_{\rm bol}/L_{\odot})$ (dex)	-1.732 ± 0.011	This Work	-6.384 ± 0.028	This Work
$T_{\rm eff}$ (K)	3406 ± 69	Gaid14	hot-start: 434 ± 9 (ATMO), 429 ± 9 (Sonora-Bobcat)	This Work
			cold-start: 431 ± 9 (Sonora-Bobcat)	This Work
log(g) (dex)	4.83 ± 0.03	This Work	hot-start: $4.11^{+0.11}_{-0.18}$ (ATMO), $4.08^{+0.12}_{-0.18}$ (Sonora-Bobcat)	This Work
			cold-start: $4.11^{+0.12}_{-0.19}$ (Sonora-Bobcat)	This Work
R (A: R_{\odot} ; b: R_{Jup})	0.388 ± 0.011	This Work	hot-start: 1.11 ± 0.03 (ATMO), $1.13^{+0.04}_{-0.03}$ (Sonora-Bobcat)	This Work
			cold-start: $1.12^{+0.04}_{-0.03}$ (Sonora-Bobcat)	This Work
M (A: M_{\odot} ; b: M_{Jup})	0.37 ± 0.02	This Work	hot-start: $6.3_{-1.9}^{+1.5}$ (ATMO), $6.1_{-1.8}^{+1.5}$ (Sonora-Bobcat)	This Work
			cold-start: $6.5^{+1.7}_{-2.0}$ (Sonora-Bobcat), $11.6^{+1.9}_{-2.8}$ (Spie12)	This Work

 $^{^{\}it a}$ AllWISE photometry might be contaminated by the scattered light halo from a nearby bright source.

References—Bail21: Bailer-Jones et al. (2021), Cutr03: Cutri et al. (2003), Cutr14: Cutri (2014), Gaia16: Gaia Collaboration et al. (2016), Gaia18: Gaia Collaboration et al. (2018), Gaia20: Gaia Collaboration et al. (2020), Gaid14: Gaidos et al. (2014), Hojj19: Hojjatpanah et al. (2019), Kirk11: Kirkpatrick et al. (2011), Kira12: Kiraga (2012), Kirk19: Kirkpatrick et al. (2019), Legg15: Leggett et al. (2015), Spie12: Spiegel & Burrows (2012), Schn19: Schneider et al. (2019), Torr06: Torres et al. (2006)

 $b \text{ EW}_{H\alpha}$ was measured as 2.3-8.0 Å in literature (e.g., Torres et al. 2006; Gaidos et al. 2014; Schneider et al. 2019) with a median of 4.1 Å.