Android Malware Category and Family Detection and Identification using Machine Learning

Ahmed Hashem El Fiky^{1*}, Ayman El Shenawy^{1, 2}, Mohamed Ashraf Madkour¹

Systems and Computer Engineering Dept., Faculty of Engineering, Al-Azhar University, Cairo, Egypt.
 Systems and Computer Engineering Dept., Faculty of Engineering, Al-Azhar University, Cairo, Egypt.
 Software Engineering and Information Technology, Faculty of Engineering and Technology, Egyptian Chinese University, Cairo, Egypt.

0x4186@gmail.com Eaymanelshenawy@azhar.edu.eg mamadkour@gmail.com

Abstract:

Android malware is one of the most dangerous threats on the internet, and it's been on the rise for several years. Despite significant efforts in detecting and classifying android malware from innocuous android applications, there is still a long way to go. As a result, there is a need to provide a basic understanding of the behavior displayed by the most common Android malware categories and families. Each Android malware family and category has a distinct objective. As a result, it has impacted every corporate area, including healthcare, banking, transportation, government, and e-commerce. In this paper, we presented two machinelearning approaches for Dynamic Analysis of Android Malware: one for detecting and identifying Android Malware Categories and the other for detecting and identifying Android Malware Families, which was accomplished by analyzing a massive malware dataset with 14 prominent malware categories and 180 prominent malware families of CCCS-CIC-AndMal2020 dataset on Dynamic Layers. Our approach achieves in Android Malware Category detection more than 96 % accurate and achieves in Android Malware Family detection more than 99% accurate. Our approach provides a method for high-accuracy Dynamic Analysis of Android Malware while also shortening the time required to analyze smartphone malware.

Keywords: Android Malware, Malware Analysis, Malware Category Classification, Malware Family Classification, Dynamic Analysis

Introduction:

Android dominates the smartphone and operating system markets, with market shares at all levels. It grew from a minor player when it debuted in 2010, to powering 87 percent of smartphones globally in 2019, and it appears that Android's dominance will continue in the coming years, with its smartphone share expected to increase to 87.4 percent in 2023 [1]. Furthermore, it controls more than 41.42 percent of the global operating system market [2]. At the same time, the Android malware industry is being increased, with nearly 12,000 new cases of Android malware being reported every day [3]. The current evolutionary process will soon result in malware that uses adaptive and success-based learning to improve attack effectiveness. Unquestionably, better malware detection tools are required.

Android malware is malicious software that designed to target smartphone devices that run the Android operating system. It behaves similarly to other malware samples that run on desktop or laptops. Android malware is also known as mobile malware, and it is any malicious software that designed to harm the mobile device by performing illegal activities. Adware [4], backdoor, file infector, potentially unwanted application (PUA), ransomware [5], riskware, scareware [6], and Trojan [7] are some of the malware categories. Each malware category has distinguishing features that set it apart from the others. Android malware, like humans, evolves. There are Malware families are associated with each malware category.

The unrivalled threat of Android malware is the root cause of a slew of internet security issues, posing a new challenge to researchers and cybersecurity experts. The only way to

eliminate this threat is to detect and mitigate malware samples as soon as they detected. The key to accomplishing this is fundamental knowledge of Android malware categories and families. The purpose of this paper is to shed light on prominent Android malware categories as well as related families within each malware category. Furthermore, it familiarizes the reader with the abnormal activities carried out by each malware category. Finally, the paper presents two machine-learning models for detecting and classifying Android malware categories and families. The following contributions made in this paper:

- 1. Propose an effective systematic and functional approach to detect and identify Android malware category, and family on Dynamic layers to avoid the limitations of Static Analysis, such as the inability to detect the Android Malware app that used obfuscation techniques.
- 2. Evaluate the effectiveness of our model using machine-learning classifiers.
- Present Comparison between machine learning techniques: Decision tree (J48), Naive Bayesian (NB), Support Vector Machine (SVM), AdaBoost (AB), Logistic Regression (LR), K-Nearest Neighbor (KNN), Random Forest (RF), and Multilayer Perceptron (MLP).
- 4. Present Comparison between our work and that of others.

The remainder of the paper structured as follows. Section 2 provides a synopsis of the related work on Android malware detection. Section 3 contains a detailed discussion of the chosen dataset. Section 4 provides an overview of our proposed model for detecting and identifying Android malware categories and families. Section 5 contains the experimental setup and results. Section 6 contains a comparative analysis. Section 7 concludes with recommendations for future work.

Related Work

The emergence of sophisticated open source tools for disseminating persistent zero-day malware that evades security measures has paved the way for various types of malware analysis. Furthermore, security breaches in the Android framework mostly caused by the installation of third-party applications. More advanced methods for static and dynamic analyses have recently been proposed, attempting to incorporate the benefits of traditional methods while improving on their limitations. This section highlights some of the most recent work on android malware detection and classification.

The authors of [8] built three distinct types of datasets based on Machine Learning using a control flow graph and API information taken from Android Malware applications. To achieve 98.98 % detection precision, DNN, LSTM, and C4.5 algorithms used to run tests on 10,010 benign and 10,683 malicious applications. The authors of [9] employed static and code analysis approaches to identify the spare permissions sought by some apps to do suspicious actions, and they were able to detect Android Malicious apps with 91.95 % accuracy.

The accuracy of identifying ransomware with machine learning techniques was examined by the authors in [10] using the CICAndMal2017 dataset of 10 ransomware families. The CICAndMal2017 dataset [11] contains both benign and malicious applications. Adware, Ransomware, Scareware, and SMS Malware are the four types of malware found in CICAndMal2017. There are over 80 network traffic features in this dataset. The researchers used the CICAndMal2017 dataset in [12], and they chose one PCAP file for each malware family at random. Then, in two steps, they extracted features from PCAP files. The first step was to isolate network flows using a Java software that used a flow-level method. After that, 15 features retrieved and three supervised machine-learning classifiers utilized. Applications classified as malware, benign, adware, ransomware, or scareware using Random Forest, K-Nearest Neighbors, and Decision Tree.

The CICIDS2017 dataset was created using data collected between 3 and 7 July 2017 [13]. The authors proposed the CICID2017 dataset in [14] because it worked for web, Denial of Service (Dos), Distributed Denial of Service (DDoS), Infiltration, Brute Force Secure Shell (SSH), and File Transfer Protocol (FTP) assaults. CICFlowMeter examined the generated network traffic and collected 80 network flow features. The CICIDS2017 dataset retrieved the basic behavior of twenty-five users using FTP and Hypertext Transfer Protocol (HTTPS). Using the CICAndMal2017 dataset, the authors in [15] assessed the performance measures for several detectors.

TFDroid [17] utilized SVM to detect malware in android apps by looking at the source, sink, and description. Outliers identified by clustering applications into distinct domains depending on the description. Cross-validation performed on a small dataset, and only benign applications utilized to train the classifier, resulting in a 93.65% accuracy in recognizing the malicious program. To detect unfamiliar APKs, Suman et al. [18] used a combination of sensitive permissions and API attributes, as well as an ensemble-learning model based on decision tree and KNN classifiers. Zhang et al. [19] created behavioral semantics by calculating the confidence of association rules between abstracted API calls to define an application and then detecting them using different machine learning techniques (KNN, RF, SVM). The model outperformed MaMaDroid [20], which created with the same attributes and machine learning algorithms as the model.

Suleiman et al. [21] used static features (permissions, intents, API calls, and date of appearance) derived from date-labeled benign and malware datasets to evaluate the effectiveness of various machine learning classifiers (NB, J48, SVM, RF, SL). GefDroid [22] used unsupervised learning to do graph embedding based on android malware family analysis. The program semantics abstracted using a fine-grained behavioral model to create a set of sub-graphs. Intentions and permissions employed by AndroDialysis [23] to detect malware. It compared the efficacy of using permissions with intent. The Bayesian Network algorithm created in order to attain a greater detection rate and faster detection time.

To characterize the app's activities, Wang et al. [24] retrieved 11 types of static characteristics from each app, primarily from API calls, permissions, intents, and hardware information. To detect malware and categorize innocent apps, it used an ensemble of various classifiers including SVM, KNN, NB, CART, and RF. For static Android malware analysis, Atici et al. [25] suggested an approach based on control flow graphs and machine learning algorithms (CART, Probabilistic Neural Network (PNN), NB, and 1-NN).

After training with a set of benign and malicious apps, ICCDetector [26] uses a detection model to classify Android malware data into five established malware categories. It uses a trained malware detection model that tested using SVM on 5,264 malicious and 12,026 benign apps. A machine learning-based Android malware detection and family identification solution proposed by Garcia et al. [27]. Its features based on categorized Android API usage, reflection-based features, and features from native app binaries. Based on a bi-objective GAN, Li et al. [28] created a new adversarial example attack approach. Permissions, actions, and all API calls employed as features.

Dataset and Preliminaries

We used the recently released Android Malware Dataset, CCCS-CIC-AndMal-2020, [30], which comprises 400K android apps, to test and assess our suggested methodology (200K benign and 200K malware). Android Malware apps evaluated in a virtual environment. This dataset includes static elements such as Android malware families, permissions, and intents, as well as dynamic features like as API calls and all generated log files. Process logs, packages, log states, battery states, and other collected information are also included in the dataset. Table

2 provides a full description of the datasets adapted from [31] that are locally available and include published year data. Table 3 compares the properties of our dataset to those of other freely available datasets. Adware, backdoors, file infectors, no-category, Potentially Unwanted Apps (PUA), ransomware, riskware, scareware, Trojan, trojan-banker, trojan-dropper, trojan-sms, trojan-spy, and zero-day are the 14 Category of malware found in this dataset. We concentrated on the dataset's Dynamic Analysis section, which is broken into two parts: the first is Dynamic Analysis of Android Malware before rebooting an Android emulator, with 28,380 Android Malware apps as shown in Table 4. The second section is Dynamic Analysis of Android emulator, including 25,059 Android Malware apps. Because the number of applications in first part bigger than the second portion, we used the first part (before reboot) in our test.

This section goes over the functions that each of these malware categories does, as well as some of the most important malware families that fall under each of these malware categories [32]. We have illustrated the main Android Malware groups using graphics in Figure 1 and Table 1.

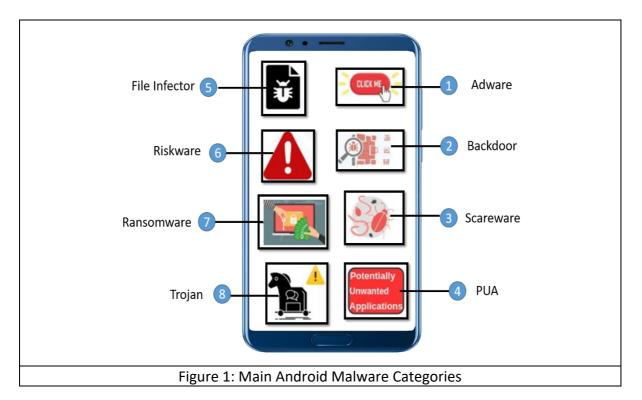


Table 1: Main Android Malware Categories Activities

Malware Category	Malware Definition	Malware Activities
Adware	It's a malicious program that displays intrusive adverts on the user's screen, particularly when using web services	Adware gathers personal information from the device in general, including phone numbers, email addresses, application accounts, the device's IMIE number, device ID, and status. Some adware families use the camera on the smartphone to capture images. Adware can attempt to encrypt data on devices and install other harmful programs, code, or files.
Backdoor	Backdoors are unnoticed entrances into a smartphone. Backdoors, in other words, are a means to circumvent a smartphone's authentication and elevate privileges, enabling an attacker to access the device at any time	Backdoor malware captures personal information from the phone, sends/receives messages, makes calls and records call history, collects lists of installed and running programs, and frees up memory on the device. The backdoor is rooted to the Android device on which it was installed in some extreme situations. Adware and backdoors are sometimes related. Advertisement malware is frequently used by attackers to entice victims. A backdoor is placed on the user's device once they click the advertising.

Scareware	Scareware is a fear inducer that encourages users to download or purchase harmful applications by instilling dread in their brains. For example, persuading people to install a phony software that claims to protect the device.	Scareware try to acquire information about the device, including its GPS position, and then install malicious malware on it.
PUA	PUAs are potentially unwanted applications that packaged with legitimate, free-to-download software. They're also known as possibly unwanted programs (PUPs). PUAs are not necessarily harmful. It all depends on how they're going to be used. Adware, spyware, and hijackers are examples of this type of malware.	PUAs exploit the device to gather personal information and user contacts. They can utilize the Global Positioning System (GPS) to track the device's position and show pop-up advertising, notifications and warnings, undesirable URLs, and shortcuts on the user's screen.
File Infector	file infector is a type of malware that infects APK files. Android Package Kit (APK) is a file that contains all of an application's data. With the help of APK files, the file infector is set up. After that, when APK files are installed, the virus is run.	file infector tries to slow down the device and use a lot of battery power. Device ID, IMEI number, and phone status are all collected by these families. They have the ability to ban, remove, and utilize phone applications. They have access to files and device settings and may alter, gather, and access them. In the worst-case scenario, file infector can get root access to the device.
Riskware	Riskware is a genuine software that poses a threat to the device's security vulnerabilities. Despite the fact that it is a legitimate software, it is used to collect data from the device and lead users to malicious websites.	Riskware families acquire personal and phone information, send and receive SMSs, steal network information, link to malicious websites, install harmful content on devices, display malicious advertising, and change system settings and files.
Ransomware	Ransomware is a type of malware that encrypts files and folders on the machine to prevent users from accessing them. It demands a hefty ransom in exchange for the decryption key that would allow the data to be unlocked.	Sending and receiving SMSs, locking SIM cards and cellphones, collecting network information such as Wi-Fi connection data, and interacting with the remote server managing the ransomware assault are all part of ransomware families.
Trojan	Trojans are sneaky impersonators that masquerade as genuine programs. They can remain undetected in the background while stealing data from the device.	Trojans frequently delete, alter, block, and copy data in order to impair operating system services.

Table 2: Details regarding currently available android malware datasets [31].

Dataset	Pub.	No. of	No. of	Captured s				static features			Capture	Captured dynamic features				Installed	
	Year	Benign	Malware	S	Р	1	С	Ce	SC	MD	APC	Net	Sys.C	IF	Log	Μ	On
[33]	2012	-	1,260	Ν	Y	Ν	Y	Ν	Y	Ν	Ν	Ν	Ν	Ν	Ν	Ν	-
[34]	2014	123,453	5,560	Ν	Υ	Y	Y	Ν	Y	N	N	N	Ν	Ν	Ν	Ν	-
[35]	2015	51,179	4,554	Ν	Y	Y	Ν	Y	Y	Ν	Ν	Ν	Ν	Ν	Ν	Ν	-
[36]	2016	1,776	906	Ν	Ν	Ν	Ν	Ν	Ν	Ν	Y	Ν	Ν	Ν	Ν	Ν	EM
[37]	2016	1,776	906	Ν	Υ	Y	Ν	Y	Y	N	Y	N	Ν	Ν	Ν	Ν	EM
[38]	2016	8,840	643	Ν	Ν	Ν	Ν	Ν	Ν	Ν	Ν	Ν	Y	Ν	Y	Ν	EM
[39]	2016	-	7	Ν	Ν	Ν	Ν	Ν	Ν	N	N	N	Ν	Y	Ν	Ν	RP
[40]	2017	1,500	400	Ν	Ν	Ν	Ν	Ν	Ν	N	N	Y	Ν	Ν	Ν	Ν	RP
[41]	2017	-	405	Ν	Ν	Ν	Y	Ν	Y	Ν	Ν	Ν	Ν	Ν	Ν	Ν	-
[42]	2018	38,000	33,000	Ν	Ν	Ν	Ν	Ν	Y	N	N	N	Ν	Ν	Ν	Ν	-
[43]	2018	1,2M	-	Ν	Ν	Ν	Y	Ν	Y	N	N	N	Ν	Ν	Ν	Ν	-
[11]	2018	1,700	426	Y	Y	Y	Ν	Ν	Ν	Ν	Y	Y	Ν	Ν	Ν	Ν	RP
[45]	2019	5,065	426	Y	Υ	Υ	Ν	Ν	Ν	Ν	Y	Y	Ν	Ν	Ν	Ν	RP
[30]	2020	200K	200K	Y	Υ	Υ	Υ	Ν	Ν	Y	Y	Y	Y	Ν	Y	Υ	EM

Legend:

S-States, P-Permissions, I-Intents, C-Components, Ce-Certificate, SC-Source Code, MD-Metadata, APC-API Call, Net-Network, Sys.C-System Call, IF-Infoflow, M-Memory, EM-Emulator, RP-Real Phone, N-No, Y-Yes

Table 3: Comparison	of publicly	v available android	malware datasets	[31].

Dataset	Pub. Year	A1	A2	A3	A4	A5	A6	A7	A8	A9	A10	A11	A12	A13	A14	A15
[33]	2012	S	-	-	Y	-	-	Y	Y	-	Y	Y	N	Y	Y	N
[34]	2014	S	-	-	Y	-	-	Y	Y	N	Y	Y	Y	Y	N	Ν
[35]	2015	S	-	-	Y	-	-	N	Y	N	Y	Y	Y	Y	N	Ν
[36]	2016	В	N	Y	Y	Ν	Ν	Y	Y	Y	Y	Ν	Ν	Y	Ν	N
[37]	2016	В	Ν	Y	Y	Ν	Ν	Y	Y	Y	Y	N	Y	Y	N	Ν
[38]	2016	В	Ν	Y	Y	Ν	Ν	Y	Ν	Y	Y	Y	Ν	Y	Ν	Ν
[39]	2016	В	Y	Ν	Y	Y	Ν	Y	N	-	Y	Ν	Ν	Y	Ν	Y
[40]	2017	D	Y	Y	Y	Y	N	Y	N	Y	Y	Y	N	Y	N	Y
[41]	2017	S	-	-	Y	-	-	Y	Y	-	Y	Y	Y	Y	Y	Y
[42]	2018	S	N	N	Y	N	N	Y	Y	Y	N	Y	Ν	Y	N	Y
[43]	2018	S	Ν	Ν	Y	N	Ν	Y	Y	Ν	Ν	Y	Ν	Ν	Ν	Y
[11]	2018	В	Y	Y	Y	Y	Y	Y	Y	Y	Y	Y	Y	Y	Y	Ν
[45]	2019	В	Y	Y	Y	Y	Y	Y	Y	Y	Y	Y	Y	Y	Y	Y
[30]	2020	В	Ν	Y	Y	Y	Y	Y	Y	Y	Y	Y	Y	Y	Y	Y

Legend:

A1: Type of data capturing, Static(S) or Dynamic(D) or both(B).

A2: Utilizing Real-Phone devices instead of emulators.

A3: Having network architecture for the experiment set up.

A4: Examining real-world malware samples.

A5: Having malware activation scenario.

A6: Defining multiple states of data capturing.

A7: Having trust-able fully-labeled malware samples.

A8: Including diverse malware categories and families.

A9: Keeping balance between malicious and benign samples.

A10: Avoiding anonymity and preserving all captured data.

A11: Containing a heterogeneous set of resources.

A12: Providing a variety of feature sets for other researchers.

A13: For meta-data, includes a proper documentation.

A14: Including malware taxonomy.

A15: Being up-to-date.

N-No, Y-Yes

Table 4: Dynamic Analysis (before reboot) Dataset details

Malware Category	No. of Malware Family	No. of Samples	Common Malware Family							
Adware	43	5838	gexin, batmobi, ewind, shedun, pandaad, appad, dianjin, gmobi, hummingbird, mobisec, loki, kyhub, and adcolony							
Backdoor	11	591	mobby, kapuser, hiddad, dendroid, levida, fobus, moavt, androrat, kmin, pyls, and droidkungfu							
File Infector	5	129	leech, tachi, commplat, gudex, and aqplay							
No_Category	1	1048	No_Category							
PUA	9	665	apptrack, secapk, wiyun, youmi, scamapp, utchi, cauly, and umpay							
Ransomware	8	1861	congur, masnu, fusob, jisut, koler, lockscreen, slocker, and smsspy							
Riskware	19	7261	badpac, mobilepay, wificrack, triada, skymobi, deng, jiagu, smspay, smsreg, and tordow							
Scareware	4	462	avpass, mobwin, and fakeapp							
Trojan	38	4412	gluper, lotoor, rootnik, guerrilla, gugi, hqwar, obtes, and hypay							
Trojan_Banker	11	118	minimob, marcher, faketoken, zitmo, bankbot							
Trojan_Dropper	9	837	Ramnit, cnzz, rooter, gorpo, xiny							
Trojan_SMS	10	1028	Opfake, plankton, boxer, vietsms							
Trojan_Spy	11	1801	Smsthief, qqspy, spyagent, smforw							
Zero_Day	1	2329	Zero_Day							
Sum	180	28,380								

Android Malware Category, Family detection and identification

This section outlines our suggested method for detecting malicious applications. Our method entails feature extraction and selection, as well as classification of Android Malware apps by Malware Category and Malware Family. Our suggested solution, which consists of Dynamic malware categorization for Android Malware category and family, is summarized in Figure 2. Where Android Malware applications are categorized into 14 categories (adware, backdoor, file infector, no-category, Potentially Unwanted Apps (PUA), ransomware, riskware, scareware, trojan, trojan-banker, trojan-dropper, trojan-sms, trojan-spy, and Zero-day) and 180 families simultaneously.

Pre-Processing

Pre-processing is a procedure taken before a machine learning model is used to achieve the best results. NaN removal, duplicate instances removal, and normalization/scaling are all

common pre-processing procedures. We chose MinMax scaling for feature normalization since the given dataset has minimal variance and ambiguity. The rescaling of real-valued numeric characteristics to a defined range is referred to as normalization (e.g., 0 and 1). When using a model that relies on the magnitude of values, scaling the input characteristics is critical. MixMax scaling normalizes data using the formula mentioned in (1).

$$X_{norm} = \frac{X_i - X_{min}}{X_{max} - X_{min}} \tag{1}$$

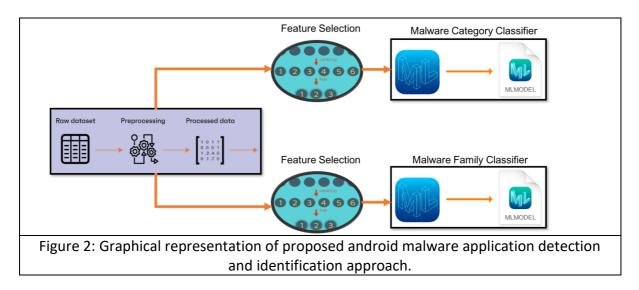
where X_i is the original value of the feature that is subtracted from minimum value of that feature and divided by subtracted result of maximum and minimum of the feature.

Feature Extraction and Selection

After executing the malware in an emulated environment, six types of characteristics extracted to better understand the behavioral changes of these malware categories and families. The following are the major characteristics that were extracted:

- Memory: Memory features define activities performed by malware by utilizing memory.
- API: Application Programming Interface (API) features delineate the communication between two applications.
- Network: Network features describe the data transmitted and received between other devices in the network. It indicates foreground and background network usage.
- Battery: Battery features describe the access to battery wakelock and services by malware.
- Logcat: Logcat features write log messages corresponding to a function performed by malware.
- Process: Process features count the interaction of malware with total number of process.

The number of extracted features is 141 features (Large number). So, we used feature selection methods like Chi2 and Mutual Information (MI) to select important features, remove redundancy and Irreverent features to enter in classification process whether for category classification or for family classification.



Machine Learning Models

In this study, we use the following machine learning algorithms to evaluate and compare the effectiveness of our proposed approach: Decision tree (J48), Naive Bayesian (NB), Support Vector Machine (SVM), AdaBoost (AB), Logistic Regression (LR), K-Nearest Neighbor (KNN), Random Forest (RF), and Multilayer Perceptron (MLP).

Evaluation and Results

Evaluation measure and experimental setup play a vital role to analyze the performance of a machine learning model. For the experiment, we used cross validation (K=10). We computed accuracy, recall, False Positive Ratio, and False Negative Ratio to evaluate the performance of the proposed method. Details can be seen in the Equations given below. Table 5 presents the computing environment used for experiments.

$$Accuracy = \frac{TP+TN}{TP+TN+FP+FN}$$
(2)

$$Recall = \frac{TP}{TP + FN}$$
(3)

$$FPR = \frac{FP}{FP+TN} \tag{4}$$

$$FNR = \frac{FN}{TP + FN}$$
(5)

Here

- True Positives (TP): Predicted case to be in YES and is actually in it.
- False Positives (FP): Predicted case to be in YES but is not actually in it.
- True Negative (TN): Predicted case not to be in YES and is not actually in it.
- False Negative (FN): Predicted case not to be in YES, but is actually in it.

Parameter	Value
Operating System	MacOS High Sierra v 10.13.4
CPU	2.8 GHz Intel Core i7
RAM	16 GB
Python Version	2.7

Table 5: Computing Environment

Malware Category Detection

1- Comparison between Feature selection methods Chi2 and MI as shown in Figure 3, 4 and Table 6,7 to determine the best feature selection method and determine the best threshold.

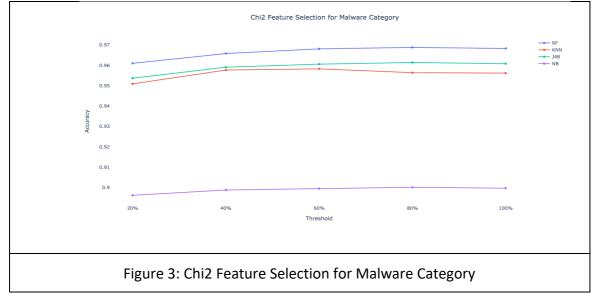


Table 6: Comparison between accuracy and Threshold percentage for Chi2 Feature Selection for Malware Category

Threshold	Accuracy								
	RF	KNN	J48	NB					
20%	0.961	0.9509	0.9537	0.8962					
40%	0.9658	0.9577	0.9591	0.8988					
60%	0.9681	0.9583	0.9606	0.8995					
80%	0.9688	0.9564	0.9614	0.9001					
100%	0.9683	0.9562	0.9608	0.8997					

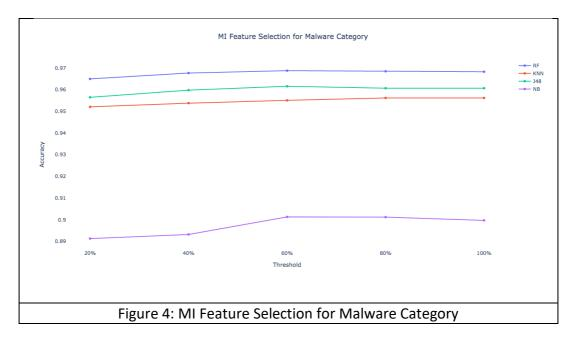


Table 7: Comparison between accuracy and Threshold percentage for MI Feature Selection for Malware Category

Threshold	Accuracy								
	RF	KNN	J48	NB					
20%	0.965	0.9521	0.9565	0.8913					
40%	0.9677	0.9538	0.9598	0.8932					
60%	0.9688	0.9551	0.9616	0.9013					
80%	0.9685	0.9562	0.9607	0.9012					
100%	0.9683	0.9562	0.9607	0.8997					

2- After the first step: we can see that the best feature selection method is MI at threshold 60% (60% means we will use 60% of Features not all features which be 85 features not 141 features) as shown in Table 8.

Table 8: Selected Features of Android Malware Category Detection

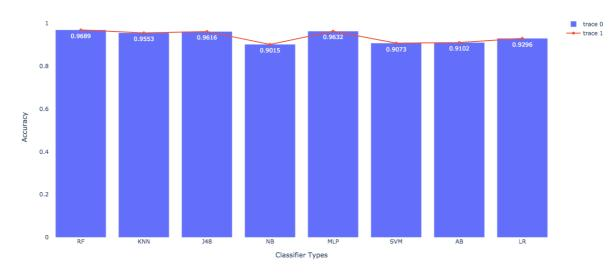
InfoGain	FeatureNumber	FeatureName
0.279381731	F76	API_Crypto-Hash_java.security.MessageDigest_digest
0.263039445	F78	API_DeviceInfo_android.telephony.TelephonyManager_getDeviceId
0.243956604	F97	API_Network_java.net.URL_openConnection
0.243153066	F77	API_Crypto-Hash_java.security.MessageDigest_update
0.222883591	F84	API_DeviceInfo_android.net.wifi.WifiInfo_getMacAddress
0.220628227	F79	API_DeviceInfo_android.telephony.TelephonyManager_getSubscriberId
0.21562443	F71	API_Binder_android.app.ContextImpl_registerReceiver
0.214375243	F130	Network_TotalReceivedPackets
0.213290071	F132	Network_TotalTransmittedPackets
0.21039932	F70	API_IPC_android.content.ContextWrapper_registerReceiver
0.206074667	F129	Network_TotalReceivedBytes
0.201332777	F131	Network_TotalTransmittedBytes
0.19787337	F103	API_DexClassLoader_dalvik.system.BaseDexClassLoader_findLibrary
0.194028256	F72	API_Binder_android.app.ActivityThread_handleReceiver
0.180870419	F27	API_Command_java.lang.Runtime_exec
0.180468905	F28	API_Command_java.lang.ProcessBuilder_start
0.177479527	F117	API_DeviceData_android.content.ContentResolver_registerContentObserver
0.173745799	F109	API_Base64_android.util.Base64_encodeToString
0.170957536	F108	API_Base64_android.util.Base64_encode
0.155062788	F49	API_Database_android.database.sqlite.SQLiteDatabase_execSQL

F00	ADI Naturak, com andraid allette internal hus littel IDI Connactionimal, gationutCtroom
	API_Network_com.android.okhttp.internal.huc.HttpURLConnectionImpl_getInputStream API_DeviceData_android.app.ApplicationPackageManager_getInstalledPackages
	Memory PrivateClean
	API_Database_android.database.sqlite.SQLiteDatabase_rawQueryWithFactory
	Battery wakelock
	API Database android.database.sqlite.SQLiteDatabase rawQuery
	API_Database_android.content.BroadcastReceiver_abortBroadcast
	API_Database_android.database.sqlite.SQLiteDatabase_getPath
	API_FileIO_android.content.ContextWrapper_deleteFile API_Base64_android.util.Base64_decode
	Memory_SharedDirty
	API_DexClassLoader_dalvik.system.DexClassLoader_\$init
	Memory_HeapAlloc
	Memory_PssClean
	API_Crypto_javax.crypto.spec.SecretKeySpec_\$init
	API_DeviceInfo_android.telephony.TelephonyManager_getNetworkOperatorName
	API_sessions
	Memory_HeapSize
	Battery_service
	API_IPC_android.content.ContextWrapper_startService
	API_Database_android.database.sqlite.SQLiteDatabase_openDatabase
	API_Database_android.database.sqlite.SQLiteDatabase_compileStatement
	API_SystemManager_android.app.ApplicationPackageManager_setComponentEnabledSetting
F1	Memory_PssTotal
F5	Memory_SharedClean
F65	API_IPC_android.content.ContextWrapper_sendBroadcast
F4	Memory_PrivateDirty
F75	API_Crypto_javax.crypto.Cipher_doFinal
F12	Memory_ViewRootImpl
F42	API_FileIO_libcore.io.IoBridge_open
F52	API_Database_android.database.sqlite.SQLiteDatabase_insert
F54	API_Database_android.database.sqlite.SQLiteDatabase_insertWithOnConflict
F13	Memory_AppContexts
F20	Memory_ParcelCount
F126	API_DeviceData_android.os.SystemProperties_get
F17	Memory_LocalBinders
F101	API_DexClassLoader_dalvik.system.BaseDexClassLoader_findResource
F15	Memory_Assets
F114	API_SMS_android.telephony.SmsManager_sendTextMessage
F61	API_Database_android.database.sqlite.SQLiteDatabase_update
F62	API Database android.database.sqlite.SQLiteDatabase updateWithOnConflict
F31	API WebView android.webkit.WebView loadUrl
	API DeviceInfo android.telephony.TelephonyManager getNetworkCountryIso
	API_IPC_android.content.ContextWrapper_stopService
	API DeviceData android.content.ContentResolver delete
	Memory_Views
	Memory Activities
	API_Binder_android.app.Activity_startActivity
	API_Database_android.database.sqlite.SQLiteDatabase_query
	API_Database_android.database.sqlite.SQLiteDatabase_queryWithFactory
	API DeviceData android.content.ContentResolver query
	Memory_ParcelMemory
	Memory_Patelinents
	Memory_ProxyBinders
	API_DeviceData_android.content.ContentResolver_insert
	Memory WebViews
F23 F43	API_FileIO_android.content.ContextWrapper_openFileInput
F89	API_DeviceInfo_android.telephony.TelephonyManager_getSimSerialNumber
	Mamany HaanFraa
F10	Memory_HeapFree
F10 F80	API_DeviceInfo_android.telephony.TelephonyManager_getLine1Number
F10 F80 F115	API_DeviceInfo_android.telephony.TelephonyManager_getLine1Number API_SMS_android.telephony.SmsManager_sendMultipartTextMessage
F10 F80 F115 F141	API_DeviceInfo_android.telephony.TelephonyManager_getLine1Number API_SMS_android.telephony.SmsManager_sendMultipartTextMessage Process_total
F10 F80 F115	API_DeviceInfo_android.telephony.TelephonyManager_getLine1Number API_SMS_android.telephony.SmsManager_sendMultipartTextMessage
	F5 F65 F4 F75 F12 F42 F52 F54 F13 F20 F126 F17 F101 F15 F114 F61 F62 F31 F90 F61 F19 F11 F16 F17 F58 F116 F19 F21 F18 F118 F123

3- Machine Learning Classifiers Results as shown in Table 9 and in Figure 5,6,7, and 8. Note, we run each experiment 10 time and get the average. Finally, we are note that the best Classifier is Random Forest (RF) in this case.

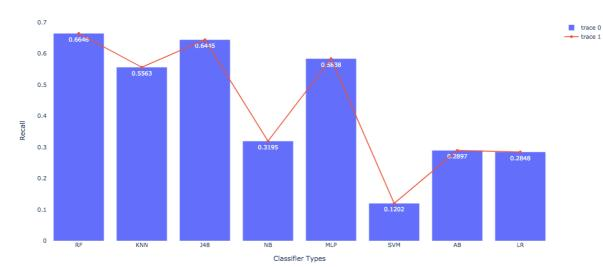
Table 5: ME Results for Malware eategory classification										
Classifier	Accuracy	Recall	FPR	FNR	Time (seconds)					
RF	0.9689	0.6646	0.0185	0.3354	987.16					
KNN	0.9553	0.5563	0.0263	0.4437	1810.58					
J48	0.9616	0.6445	0.0222	0.3555	1389.67					
NB	0.9015	0.3195	0.0512	0.6805	189.94					
MLP	0.9632	0.5838	0.0217	0.4162	40874.48					
SVM	0.9073	0.1202	0.0615	0.8798	23526.07					
AB	0.9102	0.2897	0.0514	0.7103	3178.18					
LR	0.9296	0.2848	0.0441	0.7152	1599.46					

Table 9: ML Results for Malware Category Classification



Accuracy of Malware Category

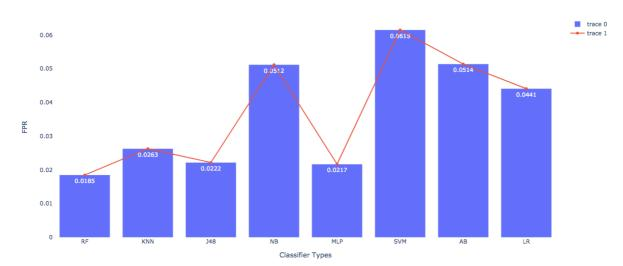




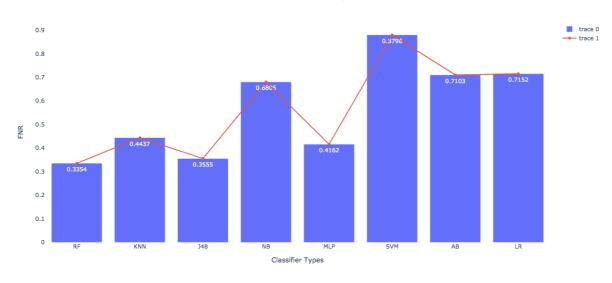
Recall of Malware Category

Figure 6: Recall of Android Malware Category

FPR of Malware Category







FNR of Malware Category

Figure 8: FNR of Android Malware Category

Malware Family Detection

1- Comparison between Feature selection methods Chi2 and MI as shown in Figure 9, 10 and Table 10, 11 to determine the best feature selection method and determine the best threshold.

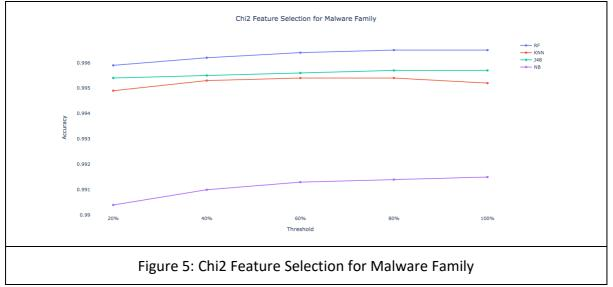


Table 10: Comparison between accuracy and Threshold percentage for Chi2 FeatureSelection for Malware Family

Threshold	Accuracy			
	RF	KNN	J48	NB
20%	0.9959	0.9949	0.9954	0.9904
40%	0.9962	0.9953	0.9955	0.991
60%	0.9964	0.9954	0.9956	0.9913
80%	0.9965	0.9954	0.9957	0.9914
100%	0.9965	0.9952	0.9957	0.9915

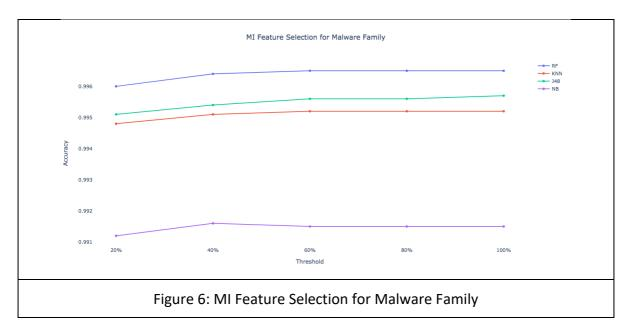


Table 11: Comparison between accuracy and Threshold percentage for MI Feature Selectionfor Malware Family

Threshold	Accuracy			
	RF	KNN	J48	NB
20%	0.996	0.9948	0.9951	0.9912
40%	0.9964	0.9951	0.9954	0.9916
60%	0.9965	0.9952	0.9956	0.9915
80%	0.9965	0.9952	0.9956	0.9915
100%	0.9965	0.9952	0.9957	0.9915

2- After the first step: we can see that the best feature selection method is Chi2 at threshold 80% (80% means we will use 80% of Features not all features which be 113 features not 141 features) as shown in Table 12.

Table 12: Selected Features of Android Malware Family

Chi2	FeatureNumber	Feature Name	
57708.05015	F69	API_IPC_android.content.ContextWrapper_stopService	
50472.50633	F119	API_DeviceData_android.content.ContentResolver_delete	
49217.34761	F105	API_DexClassLoader_dalvik.system.DexFile_loadClass	
47297	F30	API_JavaNativeInterface_java.lang.Runtime_load	
40970.83697	F106	API_DexClassLoader_dalvik.system.DexClassLoader_\$init	
40060.79831	F127	API_DeviceData_android.app.ApplicationPackageManager_getInstalledPackages	
39806.42233	F92	API_DeviceInfo_android.os.Debug_isDebuggerConnected	
39337.06531	F61	API_Database_android.database.sqlite.SQLiteDatabase_update	
39309.00524	F62	API_Database_android.database.sqlite.SQLiteDatabase_updateWithOnConflict	
38951.39112	F104	API_DexClassLoader_dalvik.system.DexFile_loadDex	
34166.25851	F107	API_Base64_android.util.Base64_decode	
33419.43364	F118	API_DeviceData_android.content.ContentResolver_insert	
32117.96106	F120	API_DeviceData_android.accounts.AccountManager_getAccountsByType	
31818.27323	F91	API_DeviceInfo_android.telephony.TelephonyManager_getDeviceSoftwareVersion	
29700.26853	F52	API_Database_android.database.sqlite.SQLiteDatabase_insert	
29554.35432	F114	API_SMS_android.telephony.SmsManager_sendTextMessage	
29051.22872	F27	API_Command_java.lang.Runtime_exec	
28791.34577	F66	API_IPC_android.content.ContextWrapper_sendStickyBroadcast	
28691.98367	F28	API_Command_java.lang.ProcessBuilder_start	
28507.92623	F67	API_IPC_android.content.ContextWrapper_startActivity	

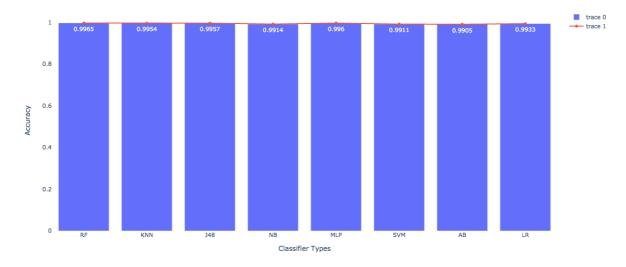
27270 72222	5446			
27378.73322	F116	API_DeviceData_android.content.ContentResolver_query		
26801.79426 26770.41162	F34 F45	API_WebView_android.webkit.WebView_addJavascriptInterface API_FileIO_android.content.ContextWrapper_deleteFile		
26767.27932	F54	API_Database_android.database.sqlite.SQLiteDatabase_insertWithOnConflict		
26465.55928	F44	API_FileIO_android.content.ContextWrapper_openFileOutput		
26371.54006	F89	API_DeviceInfo_android.telephony.TelephonyManager_getSimSerialNumber		
26274.90152	F84	API_DeviceInfo_android.net.wifi.WifiInfo_getMacAddress		
26030.67482	F31	API_WebView_android.webkit.WebView_loadUrl		
25740.52566	F110	$eq:API_SystemManager_android.app.Application PackageManager_setComponentEnabledSetting and the set of the set of$		
25665.61605	F79	API_DeviceInfo_android.telephony.TelephonyManager_getSubscriberId		
24388.40579	F125	API_DeviceData_android.media.MediaRecorder_start		
24307.34595	F82	API_DeviceInfo_android.telephony.TelephonyManager_getNetworkOperatorName		
24222.32568	F88	API_DeviceInfo_android.telephony.TelephonyManager_getSimCountryIso		
23965.88747 23357.24313	F115 F65	API_SMS_android.telephony.SmsManager_sendMultipartTextMessage API_IPC_android.content.ContextWrapper_sendBroadcast		
23113.49845	F60	API_Irc_andiou.content.contextwiapper_sendiodadcast		
23111.82794	F49	API_Database_android.database.sqlite.SQLiteDatabase_rawQderyWith actory		
22572.63353	F59	API_Database_android.database.sqlite.SQLiteDatabase_rawQuery		
21806.82936	F22	Memory OpenSSLSockets		
21529.57081	F57	API_Database_android.database.sqlite.SQLiteDatabase_query		
21500.33004	F108	API_Base64_android.util.Base64_encode		
21498.4177	F58	API_Database_android.database.sqlite.SQLiteDatabase_queryWithFactory		
21495.69101	F51	API_Database_android.database.sqlite.SQLiteDatabase_getPath		
21315.9672	F78	API_DeviceInfo_android.telephony.TelephonyManager_getDeviceId		
21141.05866	F109	API_Base64_android.util.Base64_encodeToString		
21105.83589	F43	API_FileIO_android.content.ContextWrapper_openFileInput		
20906.89187	F103	API_DexClassLoader_dalvik.system.BaseDexClassLoader_findLibrary		
20887.53121 20829.83125	F102	API_DexClassLoader_dalvik.system.BaseDexClassLoader_findResources API_Network_com.android.okhttp.internal.huc.HttpURLConnectionImpl_getInputStream		
20829.83125	F99 F83	API_Network_com.android.oknttp.internai.nuc.HttpURLConnectionimpi_getinputstream API_DeviceInfo_android.telephony.TelephonyManager_getSimOperatorName		
20249.65293	F46	API_Database_android.content.ContextWrapper_openOrCreateDatabase		
19684.70118	F63	API_Database_android.database.sqlite.SQLiteDatabase_compileStatement		
19440.11924	F68	API_IPC_android.content.ContextWrapper_startService		
19352.11794	F55	API_Database_android.database.sqlite.SQLiteDatabase_openDatabase		
19347.72313	F97	API_Network_java.net.URL_openConnection		
18919.95403	F25	API_Process_android.app.ActivityManager_killBackgroundProcesses		
18688.28626	F23	Memory_WebViews		
18619.30654	F48	API_Database_android.content.ContextWrapper_deleteDatabase		
18619.30654	F50	API_Database_android.database.sqlite.SQLiteDatabase_deleteDatabase		
18437.31535	F72	API_Binder_android.app.ActivityThread_handleReceiver		
18421.01308	F42	API_FileIO_libcore.io.loBridge_open		
18353.99334 18347.90232	F101 F121	API_DexClassLoader_dalvik.system.BaseDexClassLoader_findResource API DeviceData android.accounts.AccountManager getAccounts		
18244.98341	F81	API_DeviceData_android.accounts.Accountivianager_getAccounts API_DeviceInfo_android.telephony.TelephonyManager_getNetworkOperator		
17540.4426	F74	API Crypto javax.crypto.spec.SecretKeySpec \$init		
17337.77626	F90	API DeviceInfo android.telephony.TelephonyManager getNetworkCountryIso		
17283.27427	F80	API DeviceInfo android.telephony.TelephonyManager getLine1Number		
17234.77648	F75	API_Crypto_javax.crypto.Cipher_doFinal		
17224.47623	F77	API_Crypto-Hash_java.security.MessageDigest_update		
16986.64655	F33	API_WebView_android.webkit.WebView_loadDataWithBaseURL		
16740.4292	F73	API_Binder_android.app.Activity_startActivity		
16611.61814	F76	API_Crypto-Hash_java.security.MessageDigest_digest		
16308.59134	F117	API_DeviceData_android.content.ContentResolver_registerContentObserver		
16235.66316	F21	Memory_DeathRecipients		
15668.41536	F112	API_SystemManager_android.telephony.TelephonyManager_listen		
15419.6639 15302.24083	F71 F85	API_Binder_android.app.ContextImpl_registerReceiver API_DeviceInfo_android.net.wifi.WifiInfo_getBSSID		
15258.04617	F70	API_DeviceInfo_android.net.wifi.wifiInfo_getBSSID API_IPC_android.content.ContextWrapper_registerReceiver		
15250.91298	F134	Battery_service		
15002.86453	F111	API_SystemManager_android.app.NotificationManager_notify		
14954.43259	F113	API_SystemManager_android.content.BroadcastReceiver_abortBroadcast		
14703.12012	F128	APIsessions		
14589.56087	F35	API_WebView_android.webkit.WebView_evaluateJavascript		
14400.46125	F130	Network_TotalReceivedPackets		
14321.25737	F53	API_Database_android.database.sqlite.SQLiteDatabase_insertOrThrow		
14276.58698	F129	Network_TotalReceivedBytes		
13739.00758	F131	Network_TotalTransmittedBytes		
13292.21682	F132	Network_TotalTransmittedPackets		
12066.08593	F86	API_DeviceInfo_android.net.wifil.WifiInfo_getIpAddress		
11441.57593	F47	API_Database_android.content.ContextWrapper_databaseList		
11421.7097	F11 F8	Memory_Views		
11297.80636 11230.70778	F8 F20	Memory_HeapSize Memory ParcelCount		
11230.70778	F20 F17	Memory_ParcelCount Memory_LocalBinders		
10956.96574	F56	API Database android.database.sqlite.SQLiteDatabase openOrCreateDatabase		
10869.82689	F9	Memory HeapAlloc		

10569.45803	F12	Memory ViewRootImpl	
10440.21363	F126	API_DeviceData_android.os.SystemProperties_get	
10342.44211	F4	Memory_PrivateDirty	
10049.13891	F5	Memory_SharedClean	
10008.52773	F41	API_WebView_android.webkit.WebView_setWebContentsDebuggingEnabled	
9826.357244	F36	API_WebView_android.webkit.WebView_postUrl	
9772.164141	F32	API_WebView_android.webkit.WebView_loadData	
9748.940512	F6	Memory_PrivateClean	
9542.278545	F18	Memory_ProxyBinders	
9354.718589	F2	Memory_PssClean	
9257.16105	F1	Memory_PssTotal	
8910.559328	F10	Memory_HeapFree	
8798.604277	F13	Memory_AppContexts	
8038.354522	F14	Memory_Activities	
7727.771459	F3	Memory_SharedDirty	
6098.046416	F123	API_DeviceData_android.location.Location_getLongitude	

3- Machine Learning Classifiers Results as shown in Table 13 and Figure 9,10,11, and 12. Note, we run each experiment 10 time and get the average. Finally, we are note also that the best Classifier is Random Forest (RF) in this case.

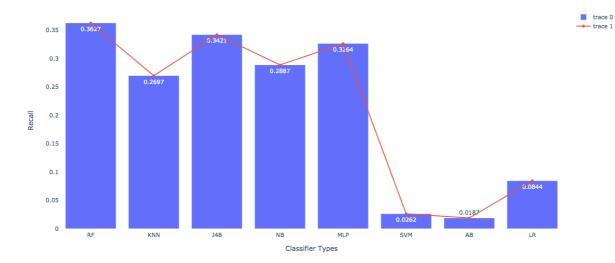
Classifier	Accuracy	Recall	FPR	FNR	Time (seconds)
RF	0.9965	0.3627	0.0018	0.6373	312.39
KNN	0.9954	0.2697	0.0024	0.7303	922.07
J48	0.9957	0.3421	0.0022	0.6579	470.99
NB	0.9914	0.2887	0.0043	0.7113	113.49
MLP	0.9960	0.3264	0.0021	0.6736	63165.61
SVM	0.9911	0.0262	0.0052	0.9738	23917.79
AB	0.9905	0.0187	0.0056	0.9813	6706.97
LR	0.9933	0.0844	0.0037	0.9156	6251.64

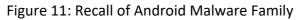
Table 13: ML Results for Malware Family Classification



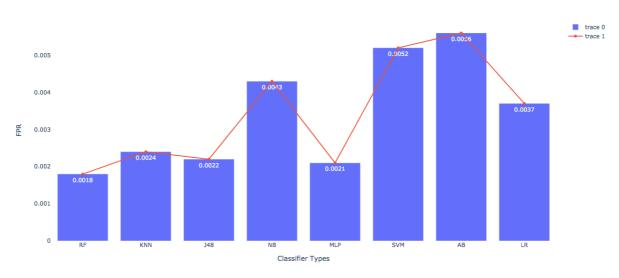
Accuracy of Malware Family

Figure 10: Accuracy of Android Family





FPR of Malware Family





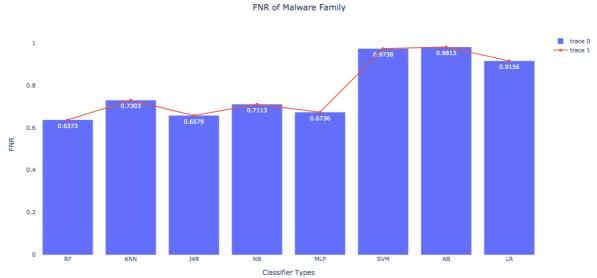


Figure 13: FNR of Android Malware Family

Comparative Analysis

We compare our experimental results with other works as in Table 14, and 15. We found that our proposed model is the best for many reason we use large dataset, latest version of dataset and we achieve high accuracy in case Malware category classification and Malware family classification.

Dataset	Accuracy	
[31]	83.3% (RF)	
[44]	49.5% (KNN)	
[45]	80.2% (RF)	
[46]	82.2% (Deep ANN)	
Our Model	96.89% (RF)	

Table 14: Result comparison of malware category classification

Table 15: Result comparison of malware family classification

Dataset	Accuracy
[31]	59.7% (RF)
[44]	27.24 % (KNN)
[46]	65% (NB)
Our Model	99.65% (RF)

Conclusion

Android malware is one of the most dangerous threats on the internet, and its prevalence has increased dramatically in recent years. Experts in cybersecurity face an open problem. There are a variety of machine learning-based approaches for detecting and classifying Android malware. This article offers a Machine Learning Model that uses feature selection and a Machine Learning Classifier to successfully perform malware classification and characterization techniques. Our model has shown encouraging results, with Malware Category Classification accuracy of over 96 % and Malware Family Classification accuracy of over 99 %. Furthermore, our algorithm accurately classifies the majority of the occurrences of all 180 malware families and 14 malware categories, demonstrating its efficacy. Because it can categorize a bigger dataset and malware families, our Machine Learning Model is scalable. It allows for multi-class characterization with high precision and a low rate of false negatives.

In the future, we plan to provide an online service that allows users to check if a program is malware or not before downloading it and determine its category and family. This measure would go a long way toward ensuring the security of an Android smartphone.

References:

[1] Share of global smartphone shipments by operating system from 2014 to 2023: https://www.statista.com/statistics/272307/market-share-forecast-for-smartphone-

operating-systems/

 [2] Operating System Market Share Worldwide: https://gs.statcounter.com/os-market-share
 [3] Cyber attacks on Android devices on the rise: https://www.gdatasoftware.com/blog/2018/11/31255-cyber-attacks-on-android-deviceson-the-rise

[4] I. Ideses, A. Neuberger, Adware detection and privacy control in mobile devices, in 2014 IEEE 28th Convention of Electrical & Electronics Engineers in Israel (IEEEI), IEEE, 2014, pp. 1–5.

[5] J.-S. Ko, J.-S. Jo, D.-H. Kim, S.-K. Choi, J. Kwak, Real time android ransomware detection by analyzed android applications, in: 2019 International Conference on Electronics, Information, and Communication (ICEIC), IEEE, 2019, pp. 1–5.

[6] M. Sikorski, A. Honig, Practical Malware Analysis: The Hands-On Guide to Dissecting Malicious Software, no starch press, 2012.

[7] F. Faghihi, M. Abadi, A. Tajoddin, Smsbothunter: A novel anomaly detection technique to detect sms botnets, in: 2018 15th International ISC (Iranian Society of Cryptology) Conference on Information Security and Cryptology (ISCISC), IEEE, 2018, pp. 1–6.

[8] Zhuo Ma, Haoran Ge, Yang Liu, Meng Zhao, and Jianfeng Ma. 2019. A Combination Method for Android Malware Detection Based on Control Flow Graphs and Machine Learning Algorithms. IEEE Access 7 (2019), 21235–21245.

https://doi.org/10.1109/ACCESS.2019.2896003

[9] Recep Sinan Arslan, İbrahim Alper Doğru, and Necaattin Barişçi . 2019. Permission Based Malware Detection System for Android Using Machine Learning Techniques. International

Journal of Software Engineering and Knowledge Engineering 29,1(2019),43 61.

https://doi.org/10.1142/S0218194019500037

[10] F. Noorbehbahani, F. Rasouli, M. Saberi, Analysis of machine learning techniques for ransomware detection, in: 2019 16th International ISC (Iranian Society of Cryptology)
 Conference on Information Security and Cryptology (ISCISC), IEEE, 2019, pp. 128–133.
 [11] Android malware dataset (cicandmal2017 - first part), 2020, https://www.

unb.ca/cic/datasets/andmal2017.html

[12] R. Chen, Y. Li, W. Fang, Android malware identification based on traffic analysis, in:
International Conference on Artificial Intelligence and Security, Springer, 2019, pp. 293–303.
[13] Intrusion detection evaluation dataset (cicids2017), 2020, https://www.
unb.ca/cic/datasets/ids-2017.html (Accessed: 2020-03-12). [SEP]

[14] I. Sharafaldin, A.H. Lashkari, A.A. Ghorbani, Toward generating a new intrusion detection dataset and intrusion traffic characterization, in: ICISSP, 2018, pp. 108–116.
[15] M. Samara, E.-S.M. El-Alfy, Benchmarking open-source android mal- ware detection tools, in: 2019 2nd IEEE Middle East and North Africa COMMunications Conference (MENACOMM), IEEE, 2019, pp. 1–6.

[16] D. Maiorca, F. Mercaldo, G. Giacinto, C.A. Visaggio, F. Martinelli, R- PackDroid: API package-based characterization and detection of mobile ransomware, in: Proceedings of the Symposium on Applied Computing, 2017, pp. 1718–1723.

[17] Songhao Lou, Shaoyin Cheng, Jingjing Huang, and Fan Jiang. 2019. TFDroid: Android Malware Detection by Topics and Sensitive Data Flows Using Machine Learning Techniques. IEEE 2nd International Conference on Information and Computer Technologies, Kahului, HI, USA(2019),30–36. https://doi.org/10.1109/INFOCT.2019.8711179

[18] Suman R. Tiwari and Ravi U. Shukla. 2018. An Android Malware Detection Technique Based on Optimized Permissions and API. International Conference on Inventive Research in ComputingApplications(2018),2611–2616. https://doi.org/ 10.1109/ICCONS.2018.8662939
[19] Hanqing Zhang, Senlin Luo, Yifei Zhang, and Limin Pan. 2019. An Efficient Android Malware Detection System Based on Method Level Behavioral Semantic Analysis.
IEEEAccess7(2019),69246–69256. https://doi.org/10.1109/ACCESS. 2019.2919796

[20] Enrico Mariconti, Lucky Onwuzurike, Panagiotis Andriotis, Emiliano De Cristofaro,
Gordon Ross, and Gianluca Stringhini. 2017. MAMADROID: Detecting Android Malware by
Building Markov Chains of Behavioral Models. (2017). https://arxiv.org/abs/1612.04433
[21] Suleiman Y. Yerima and Sarmadullah Khan. 2019. Longitudinal performance analysis of
machine learning based Android malware detectors. International Conference on Cyber
Security and Protection of Digital Services, Oxford, United Kingdom (2019),1–8.

https://doi.org/10.1109/CyberSecPODS.2019.8885384

[22] Ming Fan, Xiapu Luo, Jun Liu, Meng Wang, Chunyin Nong, Qinghua Zheng, and Ting Liu.2019. Graph Embedding based Familial Analysis of Android Malware using UnsupervisedLearning. Proceedings of the 41st International Conference on Software

Engineering(2019),771-782. https://doi.org/10.1109/ICSE.2019.00085

[23] Ali Feizollah, Nor Badrul Anuar, Rosli Salleh, Guillermo Suarez-Tangil, and Steven Furnell. 2017. AndroDialysis: Analysis of Android Intent Effectiveness in Malware Detection. Computers & Security 65 (2017), 121–134. https://doi.org/10.1109/ICSE.2019.00085
[24] Wei Wang, Yuanyuan Li, Xing Wang, Jiqiang Liu, and Xiangliang Zhang. 2018. Detecting Android malicious apps and categorizing benign apps with ensemble of classifiers. Future

Generation Computer Systems 78 (2018), 987–994.

https://doi.org/10.1109/ICSE.2019.00085

[25] Mehmet Ali Atici, Seref Sagiroglu, and Ibrahim Alper Dogru. 2016. Android malware

analysis approach based on control flow graphs and machine learning algorithms. 4th International Symposium on Digital Forensic and Security, LittleRock,AR(2016),26–31. https://doi.org/10.1109/ISDFS.2016.7473512

[26] KeXu,YingjiuLi,andRobertH.Deng.2016.ICCDetector:ICC-Based Malware Detectionon Android. IEEE Transactions on Information Forensics and Security11,6(2016),1252–1264. https://doi.org/10.1109/TIFS.2016.2523912

[27] Joshua Garcia, Mahmoud Hammad, and Sam Malek. 2016. Lightweight, Obfuscation-Resilient Detection and Family Identification of Android Malware. ACM Transactiosn on

Software Engineering Methodology 26, 3 (2016).

[28] Heng Li, ShiYao Zhou, Wei Yuan, and Jiahuan Liand Henry Leung. 2019. Adversarial-Example Attacks Toward Android Malware Detection System. IEEE Systems Journal 14,1(2019),653–656. https://doi.org/10.1109/JSYST.2019.2906120

[29] Canadian Centre for Cyber Security. https://cyber.gc.ca/en/

[30] Francois Gagnon and Frederic Massicotte. 2017. Revisiting Static Analysis of Android Malware. Proceedings of the 10th USENIX Conference on Cyber Security Experimentation

and Test, Vancouver, BC, Canada (2017).

[31] L. Taheri, A.F.A. Kadir, A.H. Lashkari, Extensible android malware detection and family classification using network-flows and api-calls, in: 2019 International Carnahan Conference

on Security Technology (ICCST), IEEE, 2019, pp. 1–8.

[32] Understanding Android Malware Families (UAMF) – The Foundations (Article 1) https://www.itworldcanada.com/blog/understanding-android-malware-families-uamf-the-foundations-article-1/441562

[33] M.K.A. Abuthawabeh, K.W. Mahmoud, Android malware detection and categorization based on conversation-level network traffic features, in: 2019 International Arab Conference on Information Technology (ACIT), IEEE, 2019, pp. 42–47.

[34] A. Rehman Javed, Z. Jalil, S. Atif Moqurrab, S. Abbas, X. Liu, Ensemble adaboost classifier for accurate and fast detection of botnet attacks in connected vehicles, Trans. Emerg. Telecommun. Technol. (2020) e4088.

[35] J.-S. Ko, J.-S. Jo, D.-H. Kim, S.-K. Choi, J. Kwak, Real time android ransomware detection by analyzed android applications, in: 2019 Interna- tional Conference on Electronics, Information, and Communication (ICEIC), IEEE, 2019, pp. 1–5.

[36] N.T. Cam, V.-H. Pham, T. Nguyen, Detecting sensitive data leakage via inter- applications on android using a hybrid analysis technique, Cluster Comput. 22 (1) (2019) 1055–1064.

[37] Z. Yuan, Y. Lu, Y. Xue, Droiddetector: android malware characterization and detection using deep learning, Tsinghua Sci. Technol. 21 (1) (2016) 114–123.

[38] I. Ideses, A. Neuberger, Adware detection and privacy control in mobile devices, in: 2014 IEEE 28th Convention of Electrical & Electronics Engineers in Israel (IEEEI), IEEE, 2014, pp. 1–5.

[39] K. Sharma, B. Gupta, Towards privacy risk analysis in android applications using machine learning approaches, Int. J. E-Serv. Mob. Appl. (IJESMA) 11 (2) (2019) 1–21.

[40] F. Faghihi, M. Abadi, A. Tajoddin, Smsbothunter: A novel anomaly detection technique to detect sms botnets, in: 2018 15th International ISC (Iranian Society of Cryptology) Conference

on Information Security and Cryptology (ISCISC), IEEE, 2018, pp. 1–6.

[41] F. Tchakounté, A.D. Wandala, Y. Tiguiane, Detection of android malware based on sequence alignment of permissions, Int. J. Comput. (IJC) 35 (1) (2019) 26–36.

[42] M. Sikorski, A. Honig, Practical Malware Analysis: The Hands-On Guide to Dissecting Malicious Software, no starch press, 2012.

[43] Y. Nishimoto, N. Kajiwara, S. Matsumoto, Y. Hori, K. Sakurai, Detection of android api call using logging mechanism within android framework, in: International Conference on Security and Privacy in Communication Systems, Springer, 2013, pp. 393–404.

[44] A.H. Lashkari, A.F.A. Kadir, L. Taheri, A.A. Ghorbani, Toward developing a systematic approach to generate benchmark android malware datasets and classification, in: 2018

International Carnahan Conference on Security Technology (ICCST), IEEE, 2018, pp. 1–7. [45] M.K.A. Abuthawabeh, K.W. Mahmoud, Android malware detection and

categorization based on conversation-level network traffic features, in: 2019 International

Arab Conference on Information Technology (ACIT), IEEE, 2019, pp. 42–47.

[46] Syed Ibrahim Imtiaz, Saif ur Rehman, Abdul Rehman Javed, Zunera Jalil, Xuan Liu, Waleed S. Alnumay, DeepAMD: Detection and identification of Android malware using highefficient Deep Artificial Neural Network, Future Generation Computer Systems, Volume 115, 2021, Pages 844-856, ISSN 0167-739X

SEP: