Continuous Latent Process Flows

Ruizhi Deng^{1,2*} **Marcus A. Brubaker**^{1,3,4} **Greg Mori**^{1,2} **Andreas M. Lehrmann**¹ ¹Borealis AI ²Simon Fraser University ³York University ⁴Vector Institute

Abstract

Partial observations of continuous time-series dynamics at arbitrary time stamps exist in many disciplines. Fitting this type of data using statistical models with continuous dynamics is not only promising at an intuitive level but also has practical benefits, including the ability to generate continuous trajectories and to perform inference on previously unseen time stamps. Despite exciting progress in this area, the existing models still face challenges in terms of their representation power and the quality of their variational approximations. We tackle these challenges with continuous latent process flows (CLPF), a principled architecture decoding continuous latent processes into continuous observable processes using a time-dependent normalizing flow driven by a stochastic differential equation. To optimize our model using maximum likelihood, we propose a novel piecewise construction of a variational posterior process and derive the corresponding variational lower bound using importance weighting of trajectories. An ablation study demonstrates the effectiveness of our contributions and comparisons to state-of-the-art baselines show our model's favourable performance on both synthetic and real-world data.

1 Introduction

Sparse and irregular observations of continuous dynamics are common in many areas of science, including finance [16, 38], healthcare [17], and physics [31]. Time-series models driven by stochastic differential equations (SDEs) provide an elegant framework for this challenging scenario and have recently gained popularity in the machine learning community [12, 19, 25]. The SDEs are typically implemented by neural networks with trainable parameters and the latent processes defined by the SDEs are then decoded into an observable space with complex structure. Due to the lack of closed-form transition densities for most SDEs, dedicated variational approximations have been developed to maximize the observational log-likelihoods [2, 19, 25].

Despite the progress of existing works, challenges still remain for SDE-based models to be applied to irregular time-series data. One major challenge is the model's representation power. The continuoustime flow process (CTFP; [12]) uses a series of invertible mappings continuously indexed by time to transform a simple Wiener process to a more complex stochastic process. The use of a simple latent process and invertible transformations permits CTFP models to evaluate the exact likelihood of observations on any time grid efficiently, but they also limit the set of stochastic processes that CTFP can express to some specific form which can be obtained using Ito's Lemma and excludes many commonly seen stochastic processes. Another constraint of representation power in practice is the Lipschitz property of transformations in the models. The latent SDE model proposed by Hasan et al. [19] and CTFP both transform a latent stochastic process with constant variance to an observable one using injective mappings. Due to the Lipschitz property existing in many invertible neural network architectures, some processes that can be written as a non-Lipschitz transformation of a simple process, like geometric Brownian motion, cannot be expressed by these models unless specific choices of non-Lipschitz decoders are used. Apart from the model's representation power, variational inference is another challenge in training SDE-based models. The latent SDE model in the work of Li et al. [25]

^{*}This work was done during an internship at Borealis AI. Correspondance to wsdmdeng@gmail.com.

³⁵th Conference on Neural Information Processing Systems (NeurIPS 2021), Sydney, Australia.

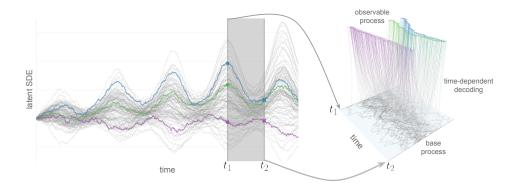


Figure 1: **Overview.** Our architecture uses a stochastic differential equation (SDE; left) to drive a timedependent normalizing flow (NF; right). At time t1, t2 (grey bars), the values of the SDE trajectories (colored trajectories on the left) serve as conditioning information for the decoding of a simple base process (grey trajectories on the right) into a complex observable process (colored trajectories on the right). The color gradient on the right shows the individual trajectories of this transformation, which is driven by an augmented neural ODE. Since all stochastic processes and mappings are time-continuous, we can model observed data as partial realizations of a continuous process, enabling modelling of continuous dynamics and inference on irregular time grids.

uses a principled method of variational approximation based on importance weighting of trajectories between a variational posterior and a prior process. The variational posterior process is constructed using a single SDE conditioned on all observations and is therefore restricted to be a Markov process. This approach may lack the flexibility to approximate the true posterior process well enough in complex inference tasks, e.g., in an online setting or with variable-length observation sequences.

In this work we propose Continuous Latent Process Flows (CLPFs)², a model that is governed by latent dynamics defined by an expressive generic stochastic differential equation. Inspired by [12], we then use dynamic normalizing flows to decode each latent trajectory into a continuous observable process. Driven by different trajectories of the latent stochastic process continuously evolving with time, the dynamic normalizing flow can map a simple base process to a diverse class of observable processes. We illustrate this process in Fig. 1. This decoding is critical for the model to generate continuous trajectories and be trained to fit observations on irregular time grids using a variational approximation. Good variational approximations and proper handling of complex inference tasks like online inference depend on a flexible variational posterior process. Therefore, we also propose a principled method of defining and sampling from a non-Markov variational posterior process that is based on a piecewise evaluation of SDEs and can adapt to new observations. The proposed model excels at fitting observations on irregular time grids, generalizing to observations on more dense time grids, and generating trajectories continuous in time.

Contributions. In summary, we make the following contributions: (1) We propose a flow-based decoding of a generic SDE as a principled framework for continuous dynamics modeling of irregular time-series data. (2) We improve the variational approximation of the observational likelihood through a flexible non-Markov posterior process based on a piecewise evaluation of the underlying SDE; (3) We validate the effectiveness of our contributions in a series of ablation studies and comparisons to state-of-the-art time-series models, both on synthetic and real-world datasets.

2 Preliminaries

2.1 Stochastic Differential Equations

SDEs can be viewed as a stochastic analogue of ordinary differential equations (ODEs) in the sense that $\frac{d\mathbf{Z}_t}{dt} = \boldsymbol{\mu}(\mathbf{Z}_t, t) + \text{random noise} \cdot \boldsymbol{\sigma}(\mathbf{Z}_t, t)$. Let \mathbf{Z}_t be a variable which continuously evolves with time. An *m*-dimensional SDE describing the stochastic dynamics of \mathbf{Z}_t usually takes the form

$$dZ_t = \mu(Z_t, t) dt + \sigma(Z_t, t) dW_t, \qquad (1)$$

where μ maps to an *m*-dimensional vector, σ is an $m \times k$ matrix, and W_t is a *k*-dimensional Wiener process. The solution of an SDE is a continuous-time stochastic process Z_t that satisfies the integral equation $Z_t = Z_0 + \int_0^t \mu(Z_s, s) \, ds + \int_0^t \sigma(Z_s, s) \, dW_s$ with initial condition Z_0 , where

²Code available at https://github.com/BorealisAI/continuous-latent-process-flows

the stochastic integral should be interpreted as a traditional Itô integral [28, Chapter 3.1]. For each sample trajectory $\omega \sim W_t$, the stochastic process Z_t maps ω to a different trajectory $Z_t(\omega)$.

Latent Dynamics and Variational Bound. SDEs have been used as models of latent dynamics in a variety of contexts [2, 19, 25]. As closed-form finite-dimensional solutions to SDEs are rare, variational approximations are often used in practice. Li et al. [25] propose a principled way of re-weighting latent SDE trajectories for variational approximations using Girsanov's theorem [28, Chapter 8.6]. Specifically, consider a prior process and a variational posterior process in the interval [0,T] defined by two stochastic differential equations $d\mathbf{Z}_t = \boldsymbol{\mu}_1(\mathbf{Z}_t, t) dt + \boldsymbol{\sigma}(\mathbf{Z}_t, t) dW_t$ and $d\hat{\mathbf{Z}}_t = \boldsymbol{\mu}_2(\hat{\mathbf{Z}}_t, t) dt + \boldsymbol{\sigma}(\hat{\mathbf{Z}}_t, t) dW_t$, respectively. Furthermore, let $p(\mathbf{x}|\mathbf{Z}_t)$ denote the probability of observing \mathbf{x} conditioned on the trajectory of the latent process \mathbf{Z}_t in the interval [0,T]. If there exists a mapping $\mathbf{u} : \mathbb{R}^m \times [0,T] \to \mathbb{R}^k$ such that $\boldsymbol{\sigma}(\mathbf{z},t)\mathbf{u}(\mathbf{z},t) = \boldsymbol{\mu}_2(\mathbf{z},t) - \boldsymbol{\mu}_1(\mathbf{z},t)$ and \mathbf{u} satisfies Novikov's condition [28, Chapter 8.6], we obtain the variational lower bound

$$\log p(\boldsymbol{x}) = \log \mathbb{E}[p(\boldsymbol{x}|\boldsymbol{Z}_t)] = \log \mathbb{E}[p(\boldsymbol{x}|\boldsymbol{Z}_t)\boldsymbol{M}_T] \ge \mathbb{E}[\log p(\boldsymbol{x}|\boldsymbol{Z}_t) + \log \boldsymbol{M}_T], \quad (2)$$

where $\boldsymbol{M}_T = \exp(-\int_0^T \frac{1}{2} \left| \boldsymbol{u}(\hat{\boldsymbol{Z}}_t, t) \right|^2 \, \mathrm{d}t - \int_0^T \boldsymbol{u}(\hat{\boldsymbol{Z}}_t, t)^T \, \mathrm{d}\boldsymbol{W}_t)$. See [25] for a formal proof.

2.2 Normalizing Flows

Normalizing flows [4, 9, 13, 14, 22, 23, 24, 29, 30, 32] employ a bijective mapping $f : \mathbb{R}^d \to \mathbb{R}^d$ to transform a random variable Y with a simple base distribution p_Y to a random variable X with a complex target distribution p_X . We can sample from a normalizing flow by first sampling $y \sim p_Y$ and then transforming it to x = f(y). As a result of invertibility, normalizing flows can also be used for density estimation. Using the change-of-variables formula, we have $\log p_X(x) = \log p_Y(g(x)) + \log \left| \det \left(\frac{\partial g}{\partial x} \right) \right|$, where g is the inverse of f.

Continuous Indexing. More recently, normalizing flows have been augmented with a continuous index [7, 11, 12]. For instance, the continuous-time flow process (CTFP; [12]) models irregular observations of a continuous-time stochastic process. Specifically, CTFP transforms a simple *d*-dimensional Wiener process W_t to another continuous stochastic process X_t using the transformation $X_t = f(W_t, t)$, where f(w, t) is an invertible mapping for each *t*. Despite its benefits of exact log-likelihood computation of arbitrary finite-dimensional distributions, the expressive power of CTFP to model stochastic processes is limited in the following two aspects: (1) An application of Itô's lemma [28, Chapter 4.2] shows that CTFP can only represent stochastic processes of the form

$$df(\boldsymbol{W}_t, t) = \left\{\frac{df}{dt}(\boldsymbol{W}_t, t) + \frac{1}{2}\operatorname{Tr}(\mathbf{H}_{\boldsymbol{w}}f(\boldsymbol{W}_t, t))\right\} dt + (\nabla_{\boldsymbol{w}}f^T(\boldsymbol{W}_t, t))^T d\boldsymbol{W}_t,$$
(3)

where $\mathbf{H}_{w}f$ is the Hessian matrix of f with respect to w and $\nabla_{w}f$ is the derivative. A variety of stochastic processes, from simple processes like the Ornstein-Uhlenbeck (OU) process to more complex non-Markov processes, fall outside of this limited class and cannot be learned using CTFP (see Appendix A for formal proofs); (2) Many normalizing flow architectures are compositions of Lipschitz-continuous transformations [8, 9, 18]. It is therefore challenging to model certain stochastic processes that are non-Lipschitz transformations of simple processes using CTFP without prior knowledge about the functional form of the observable processes and custom-tailored normalizing flows with non-Lipschitz transformations (see Appendix B for an example).

A latent variant of CTFP is further augmented with a static latent variable to introduce non-Markovian behavior. It models continuous stochastic processes as $X_t = f(W_t, t; Z)$, where Z is a latent variable with standard Gaussian distribution and $f(\cdot, \cdot; z)$ is a CTFP model that decodes each sample z of Z into a stochastic process with continuous trajectories. Latent CTFP can be used to estimate finite-dimensional distributions using a variational approximation. However, it is unclear how much a latent variable Z with finite dimensions can improve CTFPs representation power.

3 Model

Equipped with these tools, we can now describe our problem setting and model architecture. Let $\{(x_{t_i}, t_i)\}_{i=1}^n$ denote a sequence of *d*-dimensional observations sampled at arbitrary points in time,

where x_{t_i} and t_i denote the value and time stamp of the observation, respectively. The observations are assumed to be partial realizations of a continuous-time stochastic process X_t . Our training objective is the maximization of the observational log-likelihood induced by X_t on a given time grid,

$$\mathcal{L} = \log p_{\boldsymbol{X}_{t_1}, \dots, \boldsymbol{X}_{t_n}}(\boldsymbol{x}_{t_1}, \dots, \boldsymbol{x}_{t_n}), \tag{4}$$

for an inhomogeneous collection of sequences with varying lengths and time stamps. At test-time, in addition to the maximization of log-likelihoods, we are also interested in sampling sparse, dense, or irregular trajectories with finite-dimensional distributions that conform with these log-likelihoods. We model this challenging scenario with Continuous Latent Process Flows (CLPF). In Section 3.1, we present our model in more detail. Training and inference methods will be discussed in Section 3.2.

3.1 Continuous Latent Process Flows

A Continuous Latent Process Flow consists of two major components: an SDE describing the continuous latent dynamics of an observable stochastic process and a continuously indexed normalizing flow serving as a time-dependent decoder. The architecture of the normalizing flow itself can be specified in multiple ways, e.g., as an augmented neural ODE [15] or as a series of affine transformations [11]. The following paragraphs discuss the relationship between these components in more detail.

Continuous Latent Dynamics. Analogous to our overview in Section 2.1, we model the evolution of an *m*-dimensional time-continuous latent state Z_t in the time interval [0, T] using a flexible stochastic differential equation driven by an *m*-dimensional Wiener Process W_t ,

$$\mathbf{I}\mathbf{Z}_t = \boldsymbol{\mu}_{\gamma}(\mathbf{Z}_t, t) \, \mathrm{d}t + \boldsymbol{\sigma}_{\gamma}(\mathbf{Z}_t, t) \, \mathrm{d}\mathbf{W}_t, \tag{5}$$

where γ denotes the (shared) learnable parameters of the drift function μ and variance function σ . In our experiments, we implement μ and σ using deep neural networks (see Appendix E for details). Importantly, the latent state Z_t exists for each $t \in [0, T]$ and can be sampled on any given time grid, which can be irregular and different for each sequence.

Time-Dependent Decoding. Latent variable models decode a latent state into an observable variable with complex distribution. As an observed sequence $\{(x_{t_i}, t_i)\}_{i=1}^n$ is assumed to be a partial realization of a continuous-time stochastic process, continuous trajectories of the latent process Z_t should be decoded into continuous trajectories of the observable process X_t , and not discrete distributions. Following recent advances in dynamic normalizing flows [7, 11, 12], we model X_t as

$$\boldsymbol{X}_t = F_{\theta}(\boldsymbol{O}_t; \boldsymbol{Z}_t, t), \tag{6}$$

where O_t is a d-dimensional stochastic process with closed-form transition density³ and $F_{\theta}(\cdot; z_t, t)$ is a normalizing flow parameterized by θ for any z_t, t . The transformation F_{θ} decodes each sample path of Z_t into a complex distribution over continuous trajectories X_t if F_{θ} is a continuous mapping and the sampled trajectories of the base process O_t are continuous with respect to time t. Unlike [12], who use a Wiener process as base process, we use the Ornstein–Uhlenbeck (OU) process, which has a stationary marginal distribution and bounded variance. As a result, the variance of the observation process does not increase due to the increase of variance in the base process and is primarily determined by the latent process Z_t and flow transformation F_{θ} .

Flow Architecture. The continuously indexed normalizing flow $F_{\theta}(\cdot; z_t, t)$ can be implemented in multiple ways. Deng et al. [12] use ANODE [15], defined as the solution to the initial value problem

$$\frac{\mathrm{d}}{\mathrm{d}\tau} \begin{pmatrix} \boldsymbol{h}(\tau) \\ \boldsymbol{a}(\tau) \end{pmatrix} = \begin{pmatrix} f_{\theta}(\boldsymbol{h}(\tau), \boldsymbol{a}(\tau), \tau) \\ g_{\theta}(\boldsymbol{a}(\tau), \tau) \end{pmatrix}, \quad \begin{pmatrix} \boldsymbol{h}(\tau_0) \\ \boldsymbol{a}(\tau_0) \end{pmatrix} = \begin{pmatrix} \boldsymbol{o}_t \\ (\boldsymbol{z}_t, t)^T \end{pmatrix}, \tag{7}$$

where $\tau \in [\tau_0, \tau_1]$, $h(\tau) \in \mathbb{R}^d$, $a(\tau) \in \mathbb{R}^{m+1}$, $f_\theta : \mathbb{R}^d \times \mathbb{R}^{m+1} \times [\tau_0, \tau_1] \to \mathbb{R}^d$, $g_\theta : \mathbb{R}^{m+1} \times [t_0, t_1] \to \mathbb{R}$, and F_θ is defined as the solution of $h(\tau)$ at $\tau = \tau_1$. Note the difference between t and τ : while $t \in [0, T]$ describes the continuous process dynamics, $\tau \in [\tau_0, \tau_1]$ describes the continuous time-dependent decoding at each time step t. Alternatively, Cornish et al. [11] propose a variant of continuously indexed normalizing flows based on a series of N affine transformations f_i ,

$$\mathbf{h}_{t}^{(i+1)} = f_{i}(\mathbf{h}_{t}^{(i)}; \mathbf{z}_{t}, t) = k(\mathbf{h}_{t}^{(i)} \cdot \exp(-u^{(i)}(\mathbf{z}_{t}, t)) - v^{(i)}(\mathbf{z}_{t}, t)),$$
(8)

³More precisely, the conditional distribution $p_{\mathbf{O}_{t_i}|\mathbf{O}_{t_j}}(\mathbf{o}_{t_i}|\mathbf{o}_{t_j})$ must exist in closed form for any $t_j < t_i$.

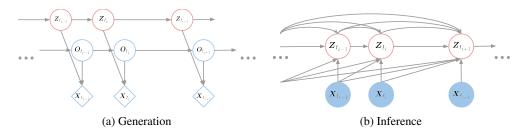


Figure 2: Graphical Model of Generation and Inference. Red circles represent latent variables Z_{t_i} . Unfilled blue circles represent samples from the OU process at discrete time points O_{t_i} . Blue diamonds in Fig. 2a indicate each X_{t_i} is the result of a deterministic mapping of Z_{t_i} and O_{t_i} . Filled blue circles in Fig. 2b represent observed variables X_{t_i} .

where $h_t^{(0)} = o_t$, $h_t^{(N)} = x_t$, $u^{(i)}$ and $v^{(i)}$ are unconstrained transformations, and k is an invertible mapping like a residual flow [9]. The temporal relationships among Z_t , O_t , and X_t from a graphical model point of view are shown in Fig. 2a.

3.2 Training and Inference

With the model fully specified, we can now focus our attention on training and inference. Computing the observational log-likelihood (Eq.(4)) induced by a time-dependent decoding of an SDE (Eq.(6)) on an arbitrary time grid is challenging, because only few SDEs have closed-form transition densities. Consequently, variational approximations are needed for flexible SDEs such as Eq.(5). We propose a principled way of approximating the observational log-likelihood with a variational lower bound based on a novel piecewise construction of the posterior distribution of the latent process. In summary, we first express the observational log-likelihood as a marginalization over piecewise factors conditioned on a latent trajectory, then approximate this intractable computation with a piecewise variational posterior process, and finally derive a variational lower bound for it.

Observational Log-Likelihood. The observational log-likelihood can be written as an expectation over latent trajectories of the conditional likelihood, which can be evaluated in closed form,

$$\mathcal{L} = \log p_{\boldsymbol{X}_{t_1},\dots,\boldsymbol{X}_{t_n}}(\boldsymbol{x}_{t_1},\dots,\boldsymbol{x}_{t_n})$$

= $\log \mathbb{E}_{\omega \sim \boldsymbol{W}_t} \left[p_{\boldsymbol{X}_{t_1},\dots,\boldsymbol{X}_{t_n} \mid \boldsymbol{Z}_t}(\boldsymbol{x}_{t_1},\dots,\boldsymbol{x}_{t_n} \mid \boldsymbol{Z}_t(\omega)) \right]$
= $\log \mathbb{E}_{\omega \sim \boldsymbol{W}_t} \left[\prod_{i=1}^n p_{\boldsymbol{X}_{t_i} \mid \boldsymbol{X}_{t_{i-1}},\boldsymbol{Z}_{t_i},\boldsymbol{Z}_{t_{i-1}}}(\boldsymbol{x}_{t_i} \mid \boldsymbol{x}_{t_{i-1}},\boldsymbol{Z}_{t_i}(\omega),\boldsymbol{Z}_{t_{i-1}}(\omega)) \right],$ (9)

where $Z_t(\omega)$ denotes a sample trajectory of Z_t driven by $\omega \sim W_t$. For simplicity, we assume w.l.o.g. and in this section only Z_0, X_0 to be given. As a result of invertibility, the conditional likelihood terms $p_{X_{t_i}|X_{t_{i-1}}, Z_{t_i}, Z_{t_i-1}}$ can be computed using the change-of-variables formula,

$$\log p_{\boldsymbol{X}_{t_i}|\boldsymbol{X}_{t_{i-1}},\boldsymbol{Z}_{t_i},\boldsymbol{Z}_{t_{i-1}}}(\boldsymbol{x}_{t_i}|\boldsymbol{x}_{t_{i-1}},\boldsymbol{Z}_{t_i}(\omega),\boldsymbol{Z}_{t_{i-1}}(\omega)) = \log p_{\boldsymbol{O}_{t_i}|\boldsymbol{O}_{t_{i-1}}}(\boldsymbol{o}_{t_i}|\boldsymbol{o}_{t_{i-1}}) - \log \left| \det \frac{\partial F_{\theta}(\boldsymbol{o}_{t_i};\boldsymbol{Z}_{t_i}(\omega),t_i)}{\partial \boldsymbol{o}_{t_i}} \right|,$$
(10)

where $\boldsymbol{o}_{t_i} = F_{\theta}^{-1}(\boldsymbol{x}_{t_i}; \boldsymbol{Z}_{t_i}(\omega), t_i).$

Piecewise Construction of Variational Posterior. Directly computing the observational loglikelihood is intractable and we use a variational approximation during both training and inference. Good variational approximations rely on variational posteriors that are close enough to the true posterior of the latent trajectory conditioned on observations. Previous methods [25] use a single SDE to propose the variational posterior conditioned on all observations. Instead, we develop a more flexible method that can update the posterior process parameters when a new observation is seen and naturally adapts to different time grids. Our posterior process is not constrained by the Markov property of SDE solutions. Moreover, the proposed method serves as the basis for a principled approach to online inference tasks using variational posterior processes. Our construction makes use of a further decomposition of the observational log-likelihood based on the following facts: $\{W_{s+t} - W_s\}_{t \ge 0}$ is also a Wiener process $\forall s \ge 0$ and the solution to Eq.(5) is a Markov process. Specifically, let $\{(\Omega^{(i)}, \mathcal{F}_{t_i-t_{i-1}}^{(i)}, P^{(i)})\}_{i=1}^n$ be a series of probability spaces on which n independent m-dimensional Wiener processes $W_t^{(i)}$ are defined. We can sample a complete trajectory of the Wiener process W_t in the interval [0, T] by sampling independent trajectories of length $t_i - t_{i-1}$ from $\Omega^{(i)}$ and adding them, i.e., $\omega_t = \sum_{\{i:t_i < t\}} \omega_{t_i-t_{i-1}}^{(i)} + \omega_{t-t_{i^*-1}}^{(i^*)}$, where $i^* = \max\{i: t_i < t\} + 1$. As a result, we can solve the latent stochastic differential equations in a piecewise manner. Samples of Z_{t_i} can be obtained by solving the stochastic differential equation

$$\mathrm{d}\widehat{Z}_t = \boldsymbol{\mu}_{\gamma}(\widehat{Z}_t, t+t_{i-1})\,\mathrm{d}t + \boldsymbol{\sigma}_{\gamma}(\widehat{Z}_t, t+t_{i-1})\,\mathrm{d}\boldsymbol{W}_t^{(i)} \tag{11}$$

in the interval $[0, t_i - t_{i-1}]$, with $Z_{t_{i-1}}$ as the initial condition. The log-likelihood of the observations can thus be rewritten as

$$\mathcal{L} = \log \mathbb{E}_{\omega^{(1)}, \dots, \omega^{(n)} \sim \boldsymbol{W}_{t}^{(1)} \times \dots \times \boldsymbol{W}_{t}^{(n)}} \left[\prod_{i=1}^{n} p(\boldsymbol{x}_{t_{i}} | \boldsymbol{x}_{t_{i-1}}, \boldsymbol{z}_{t_{i}}, \boldsymbol{z}_{t_{i-1}}, \omega^{(i)}) \right]$$

$$= \log \mathbb{E}_{\omega^{(1)} \sim \boldsymbol{W}_{t}^{(1)}} \left[p(\boldsymbol{x}_{t_{1}} | \boldsymbol{x}_{t_{0}}, \boldsymbol{z}_{t_{1}}, \boldsymbol{z}_{t_{0}}, \omega^{(1)}) \dots \right]$$

$$\mathbb{E}_{\omega^{(i)} \sim \boldsymbol{W}_{t}^{(i)}} \left[p(\boldsymbol{x}_{t_{i}} | \boldsymbol{x}_{t_{i-1}}, \boldsymbol{z}_{t_{i}}, \boldsymbol{z}_{t_{i-1}}, \omega^{(i)}) \mathbb{E}_{\omega^{(i+1)} \sim \boldsymbol{W}_{t}^{(i+1)}} [\dots] \dots \right].$$
(12)

It is worth noting that the value of x_{t_i} is determined by z_{t_i} and o_{t_i} . With the distribution of O_{t_i} depending on the value of $o_{t_{i-1}}$, and thus on $z_{t_{i-1}}$ and $x_{t_{i-1}}$, after marginalizing over o_{t_i} each conditional likelihood term in Eq.(12) is conditioned on $x_{t_{i-1}}$, z_{t_i} , and $z_{t_{i-1}}$. For simplicity we also omit conditioning of each term on Wiener process trajectories up to t_{i-1} , i.e., $\omega^{(1)}, \omega^{(2)}, \ldots, \omega^{(i)}$. In preparation of our variational approximation we can now introduce one posterior SDE

$$\mathrm{d}\tilde{Z}_t = \boldsymbol{\mu}_{\phi_i}(\tilde{Z}_t, t+t_{i-1})\,\mathrm{d}t + \boldsymbol{\sigma}_{\gamma}(\tilde{Z}_t, t+t_{i-1})\,\mathrm{d}\boldsymbol{W}_t^{(i)} \tag{13}$$

for each expectation $\mathbb{E}_{\omega^{(i)} \sim \boldsymbol{W}_{t}^{(i)}} \left[p(\boldsymbol{x}_{t_{i}} | \boldsymbol{x}_{t_{i-1}}, \boldsymbol{z}_{t_{i}}, \boldsymbol{z}_{t_{i-1}}, \omega^{(i)}) \mathbb{E}_{\omega^{(i+1)} \sim \boldsymbol{W}_{t}^{(i+1)}} [\dots] \dots \right]$ in Eq.(12).

Variational Lower Bound with Piecewise Importance Weighting. The posterior SDEs in Eq.(13) form the basis for a variational approximation of the expectations in Eq.(12). Specifically, sampling \tilde{z} from the posterior SDE, the expectation can be rewritten as

$$\mathbb{E}_{\omega^{(i)} \sim \boldsymbol{W}_{t}^{(i)}}\left[p(\boldsymbol{x}_{t_{i}} | \boldsymbol{x}_{t_{i-1}}, \tilde{\boldsymbol{z}}_{t_{i}}, \boldsymbol{z}_{t_{i-1}}, \omega^{(i)})\boldsymbol{M}^{(i)}(\omega^{(i)})\mathbb{E}_{\omega^{(i+1)} \sim \boldsymbol{W}_{t}^{(i+1)}}[\dots]\dots\right], \quad (14)$$

where $M^{(i)} = \exp(-\int_0^{t_i-t_{i-1}} \frac{1}{2} |\boldsymbol{u}(\tilde{\boldsymbol{Z}}_s,s)|^2 ds - \int_0^{t_i-t_{i-1}} \boldsymbol{u}(\tilde{\boldsymbol{Z}}_s,s)^T d\boldsymbol{W}_s^{(i)})$ serves as importance weight for the sampled trajectory between the prior latent SDE (Eq.(11)) and posterior latent SDE (Eq.(13)), with \boldsymbol{u} satisfying $\boldsymbol{\sigma}_{\gamma}(\boldsymbol{z},s+t_{i-1})\boldsymbol{u}(\boldsymbol{z},s) = \boldsymbol{\mu}_{\phi_i}(\boldsymbol{z},s+t_{i-1}) - \boldsymbol{\mu}_{\gamma}(\boldsymbol{z},s+t_{i-1})$. We can define such a posterior latent SDE for each interval. As a result, a sample \tilde{z}_{t_i} can be obtained by solving the posterior SDEs defined on the intervals up to t_i given the initial value \tilde{z}_{t_0} and sample paths of Wiener processes up to t_i , i.e., $\omega^{(1)}, \omega^{(2)}, \ldots, \omega^{(i)}$. After applying the importance weight to each interval and Jensen's inequality, we can derive the following evidence lower bound (ELBO) of the log-likelihood:

$$\mathcal{L} = \log \mathbb{E}_{\omega^{(1)} \sim \boldsymbol{W}_{t}^{(1)}} \left[p(\boldsymbol{x}_{t_{1}} | \boldsymbol{x}_{t_{0}}, \tilde{\boldsymbol{z}}_{t_{1}}, \tilde{\boldsymbol{z}}_{t_{0}}, \omega^{(1)}) \boldsymbol{M}^{(1)} \dots \mathbb{E}_{\omega^{(i)} \sim \boldsymbol{W}_{t}^{(i)}} \left[p(\boldsymbol{x}_{t_{i}} | \boldsymbol{x}_{t_{i-1}}, \tilde{\boldsymbol{z}}_{t_{i}}, \tilde{\boldsymbol{z}}_{t_{i-1}}, \omega^{(i)}) \boldsymbol{M}^{(i)} \dots \right] \\ = \log \mathbb{E}_{\omega^{(1)}, \dots, \omega^{(n)} \sim \boldsymbol{W}_{t}^{(1)} \times \dots \times \boldsymbol{W}_{t}^{(n)}} \left[\prod_{i=1}^{n} p(\boldsymbol{x}_{t_{i}} | \boldsymbol{x}_{t_{i-1}}, \tilde{\boldsymbol{z}}_{t_{i}}, \tilde{\boldsymbol{z}}_{t_{i-1}}, \omega^{(i)}) \boldsymbol{M}^{(i)}(\omega^{(i)}) \right] \\ \ge \mathbb{E}_{\omega^{(1)}, \dots, \omega^{(n)} \sim \boldsymbol{W}_{t}^{(1)} \times \dots \times \boldsymbol{W}_{t}^{(n)}} \left[\sum_{i=1}^{n} \log p(\boldsymbol{x}_{t_{i}} | \boldsymbol{x}_{t_{i-1}}, \tilde{\boldsymbol{z}}_{t_{i}}, \tilde{\boldsymbol{z}}_{t_{i-1}}, \omega^{(i)}) + \sum_{i=1}^{n} \log \boldsymbol{M}^{(i)}(\omega^{(i)}) \right].$$
(15)

The bound above can be further extended into a tighter bound in IWAE [6] form by drawing multiple independent samples from each $W_t^{(i)}$. The variational parameter ϕ_i is the output of an encoder RNN that takes as inputs the sequence of observations up to t_i , $\{x_{t_1}, \ldots, x_{t_i}\}$, and the sequence

of previously sampled latent states, $\{z_{t_1}, \ldots, z_{t_{i-1}}\}$. The parameter ϕ_i is thus updated based on both the latest observation and past history. As a result, the variational posterior distributions of the latent states Z_{t_i} are no longer constrained to be Markov and the parameterization of the variational posterior can flexibly adapt to different time grids. The dependency structure between latent and observed variables during inference is depicted in Fig. 2b.

4 Related Work

The introduction of neural ODEs [8] unified modeling approaches based on differential equations and modern machine learning. Explorations of time-series modeling leveraging this class of approach have been conducted, which we review here.

The latent ODE model [8, 33] propagates a latent state across time using ordinary differential equations. As a result, the entire latent trajectory is solely determined by its initial value. Even though latent ODE models have continuous latent trajectories, the latent state is decoded into observations at each time step independently. Neural controlled differential equations (CDEs) [21] and rough differential equations (RDEs) [26] propagate a hidden state across time continuously using controlled differential equations driven by functions of time interpolated from observations on irregular time grids. Neural ODE Processes (NDPs) [27] construct a distribution over neural ODEs in order to effectively manage uncertainty over the underlying process that generates the data.

Among existing time-series works with continuous dynamics, the latent SDE model [25] is most similar to ours. The SDE model includes an adjoint sensitivity method for training SDEs; the derivation of the variational lower bound in our proposed model is based on the same principle of trajectory importance weighting between two stochastic differential equations. The posterior process there is defined as a global stochastic differential equation. Our model further exploits the given observation time grid of each sequence to induce a piecewise posterior process with richer structure.

The continuous-time flow process [12] (CTFP) models irregular time-series data as an incomplete realization of continuous-time stochastic processes obtained by applying normalizing flows to the Wiener process. We have discussed the limits of CTFP in Sec. 2.2. Because CTFP is a generative model that is guaranteed to generate continuous trajectories, we use it as the decoder of a latent process for better inductive bias in modeling continuous dynamics. Apart from CTFP, there are also works outside the deep learning literature that apply invertible transformations to stochastic processes [34, 36]. Warped Gaussian Processes [34] transform Gaussian processes to non-Gaussian processes in observation space using monotonic functions. Copula Processes [36] extend the concept of copulas from multivariate random variables to stochastic processes. They transform a stochastic process via a series of marginal cumulative distribution functions to obtain another process while preserving the underlying dependency structure.

Alternative training frameworks have also been explored for neural SDEs [19, 20]. Stochastic differential equations can be learned as latent dynamics with a variational approximation [19]. Connections between generative adversarial network (GAN) objectives and neural SDEs have been drawn [20]. Brownian motion inputs can be mapped to time-series outputs. Alongside a CDE-based discriminator GAN-based training can be conducted to obtain continuous-time generative models.

5 Experiments

We compare our proposed architecture against several baseline models with continuous dynamics that can be used to fit irregular time-series data, including CTFP, latent CTFP, latent SDE, and latent ODE. We also run experiments with Variational RNN (VRNN) [10], a model that can be used to fit sequential data. However, VRNN does not define a continuous dynamical model and cannot generate trajectories with finite-dimensional distributions that are consistent with its log-likelihood estimation. All implementation and training details can be found in the supplementary material.

5.1 Synthetic Data

We evaluate our model on synthetic data sampled from known stochastic processes to verify its ability to capture a variety of continuous dynamics. We use the following processes:

Table 1: Quantitative Evaluation (Synthetic Data). We show test negative log-likelihoods (NLLs) of four synthetic stochastic processes across different models. Below each process, we indicate the intensity of the Poisson process from which the time stamps for the test sequences were sampled for testing. [GBM: geometric Brownian motion (ground truth NLLs: $[\lambda = 2, \lambda = 20] = [0.388, -0.788]$); LSDE: linear SDE; CAR: continuous auto-regressive process; SLC: stochastic Lorenz curve]

| GBM | | LSDE | | CAR | | SLC | |
|----------------------------------|--|--|---|--|--|--|--|
| $\lambda = 2$ | $\lambda = 20$ | $\lambda = 2$ | $\lambda = 20$ | $\lambda = 2$ | $\lambda = 20$ | $\lambda = 20$ | $\lambda = 40$ |
| 0.425 | -0.650 | -0.634 | -1.665 | 1.832 | 2.675 | 2.237 | 1.753 |
| 1.916 2.940 1.472 1.243 | 1.796 0.678 -0.158 1.778 | 0.900 -0.471 -0.468 0.082 | 0.847 -1.778 -1.784 0.217 | 4.872 383.593 249.839 3.594 | 4.765 51.950 43.007 3.603 | 9.117 0.489 1.419 7.740 | 9.115 -0.586 -0.077 8.256 2.062 |
| 0.444 | -0.698 | -0.831 | -1.939 | 1.322 | -0.077 | -2.620 | -3.963 |
| | $\lambda = 2 0.425 1.916 2.940 1.472 $ | $\begin{array}{c c} \lambda = 2 & \lambda = 20 \\ \hline 0.425 & -0.650 \\ \hline 1.916 & 1.796 \\ 2.940 & 0.678 \\ 1.472 & -0.158 \\ 1.243 & 1.778 \end{array}$ | $\begin{array}{c ccccccccccccccccccccccccccccccccccc$ | $\begin{array}{c c c c c c c c c c c c c c c c c c c $ | $\begin{array}{c c c c c c c c c c c c c c c c c c c $ | $\begin{array}{c c c c c c c c c c c c c c c c c c c $ | $\begin{array}{c c c c c c c c c c c c c c c c c c c $ |

Geometric Brownian Motion $dX_t = \mu X_t dt + \sigma X_t dW_t$. Even though geometric Brownian motion can theoretically be captured by the CTFP model, it would require the normalizing flow to be non-Lipschitz; there is no such constraint for the proposed CLPF model.

Linear SDE $dX_t = (a(t)X_t + b(t)) dt + \sigma(t) dW_t$. The drift term of the SDE is a linear transformation of X_t and the variance term is a deterministic function of time t. An application of Itô's lemma shows that the solution is a stochastic process that cannot be captured by CTFP.

Continuous AR(4) Process. This process tests our model's ability to capture non-Markov processes (see Appendix C for implementation details):

$$\mathbf{X}_{t} = [d, 0, 0, 0] \mathbf{Y}_{t}, \\
\mathbf{d}\mathbf{Y}_{t} = A\mathbf{Y}_{t} \, \mathbf{d}t + e \, \mathbf{d}\mathbf{W}_{t}, \quad \text{where } A = \begin{bmatrix} 0 & 1 & 0 & 0 \\ 0 & 0 & 1 & 0 \\ 0 & 0 & 0 & 1 \\ a_{1} & a_{2} & a_{3} & a_{4} \end{bmatrix}.$$
(16)

Stochastic Lorenz Curve. We evaluate our model's performance on multi-dimensional (3D) data:

$$dX_t = \sigma(Y_t - X_t) dt + \alpha_x dW_t,$$

$$dY_t = (X_t(\rho - Z_t) - Y_t) dt + \alpha_y dW_t,$$

$$dZ_t = (X_tY_t - \beta Z_t) dt + \alpha_z dW_t.$$
(17)

In all cases, we sample the observation time stamps from a homogeneous Poisson process with intensity λ . To demonstrate our model's ability to generalize to different time grids, we evaluate it using different intensities λ . An approximate numerical solution to the SDEs is obtained using the Euler-Maruyama scheme for the Itô integral.

Our results on synthetic data are displayed in Table 1. We train and evaluate all models on observations of sample trajectories in the interval [0, 30] with observation time stamps sampled from a Poisson process with intensity $\lambda = 2$, except for the stochastic Lorenz curve which is sampled in the interval [0, 2]. The results demonstrate the proposed CLPF model's favourable performance across the board. In particular, our model outperforms both CTFP variants on all four synthetic datasets. We attribute this competitive edge to the expressive power of a generic SDE over a static latent variable. The CTFP models also perform relatively poorly on the Continuous AR(4) process, which is non-Markov. As the Continuous AR(4) process has an underlying 4-dim. stochastic process Y_t and is generated by projecting Y_t to a 1-dim. observation space X_t , models driven by a high-dimensional latent process like latent SDE and CLPF show better performance in this case.

To evaluate our model's performance in capturing continuous dynamics, we increase the (average) density of observations and generate observation time stamps from a Poisson process with intensity $\lambda = 20$ ($\lambda = 40$ for SLC). The results show that models that can generate continuous trajectories, including CTFP, latent CTFP and CLPF, generalize better to dense observations than the other models. In the first row of Fig. 3, we visualize sample sequences from CLPF and VRNN models trained on LSDE data and compare them with samples from an LSDE ground truth process. We run both CLPF and VRNN on a time grid between 0 and 30, with a gap of 0.01 between steps. Samples from the CLPF models share important visual properties with samples from the ground truth process. On the other hand, VRNN fails to generate sequences visually similar to the ground truth, despite its competitive density estimation results on sparse time grids.

Table 2: Likelihood Estimation (Real-World Data). We show test negative log-likelihoods (NLLs; lower is better). For CTFP, the reported values are exact; for the other models, we report IWAE bounds using K = 125 samples. CLPF-ANODE stands for a CLPF model implemented with augmented neural ODEs. CLPF-iRes stands for a CLPF model implemented with indexed residual flows.

| Model | Mujoco [33] | BAQD [37] | PTBDB [5] |
|-------------------|-------------|-----------|-----------|
| VRNN [10] | -15.876 | -1.204 | -2.035 |
| Latent ODE [33] | 23.551 | 2.540 | -0.533 |
| Latent SDE [25] | 3.071 | 1.512 | -1.358 |
| CTFP [12] | -7.598 | -0.170 | -1.281 |
| Latent CTFP [12] | -12.693 | -0.480 | -1.659 |
| CLPF-ANODE (ours) | -14.694 | -0.619 | -1.575 |
| CLPF-iRes (ours) | -10.873 | -0.486 | -1.519 |

Table 3: Ablation Study (Synthetic Data). We show test negative log-likelihoods across different variants of the proposed model. We report IWAE bounds using K = 125 samples with observation time stamps sampled from a Poisson point process with $\lambda = 2$. [CLPF-Global: single global posterior SDE in latent SDE style [25]; CLPF-Independent: independent decoder instead of CTFP-decoder; CLPF-Wiener: Wiener base process instead of OU-process]

| | 1 | | | 1 |
|------------------|-------|--------|-------|--------|
| Model | GBM | LSDE | CAR | SLC |
| CLPF-Global | 0.447 | -0.821 | 1.552 | -3.304 |
| CLPF-Independent | 0.800 | -0.326 | 4.970 | 7.924 |
| CLPF-Wiener | 0.390 | -0.790 | 1.041 | -1.885 |
| Latent SDE | 1.243 | 0.082 | 3.594 | 7.740 |
| CLPF | 0.444 | -0.831 | 1.322 | -2.620 |

Table 4: Sequential Prediction (Real-World Data). We report the average L2 distance between prediction results and ground truth observations in a sequential prediction setting. The prediction is based on the average of 125 samples. Results are reported in the format *mean*, [25th percentile, 75th percentile].

| ins die reported in the format mean, [25th percentue, 75th percentue]. | | | | |
|--|--|--|--|--|
| Model | Mujoco [33] | BAQD [37] | PTBDB [5] | |
| VRNN [10] | 1.599, [0.196, 1.221] | 0.519, [0.168, 0.681] | 0.037, [0.005, 0.032] | |
| Latent ODE [33] Latent SDE [25] CTFP [12] Latent CTFP [12] | 13.959, [9.857, 15.673] 7.627, [2.384, 8.381] 1.969, [0.173, 1.826] 1.983, [0.167, 1.744] | 1.416, [0.936, 1.731] 0.848, [0.454, 1.042] 0.694, [0.202, 0.966] 0.680, [0.189, 0.943] | 0.224, [0.114, 0.322] 0.092, [0.032, 0.111] 0.055, [0.006, 0.046] 0.065, [0.007, 0.059] | |
| CLPF-ANODE (ours) CLPF-iRes (ours) | 1.629, [0.149, 1.575] 1.846, [0.177, 1.685] | 0.542, [0.150, 0.726] 0.582, [0.183, 0.805] | 0.048, [0.005, 0.041] 0.055, [0.006, 0.049] | |

5.2 Real-world Data

Many real-world systems, despite having continuous dynamics, are recorded via observations at a fixed sampling rate. Mujoco-Hopper [33], Beijing Air-Quality Dataset (BAQD) [37] and PTB Diagnostic Database (PTBDB) [5, 17] are examples of such datasets. We create training/testing data at irregular times by drawing time stamps from a Poisson process and mapping them to the nearest observed sample points (see Appendix D for details).

We demonstrate our model's ability to fit this type of observation as a surrogate for its ability to capture real-world continuous dynamics. Additionally, we also evaluate CLPF on a sequential prediction task to illustrate its benefits in an online inference setting. The results for these experiments are reported in Table 2 and Table 4. In the likelihood estimation task our model achieves competitive performance with respect to other methods that generate continuous dynamics. We do observe low negative log-likelihoods (NLLs) by VRNN on these data, though note that VRNN does not generate true continuous dynamics. In the sequential prediction task CLPF outperforms the other baselines with continuous dynamics; the performance gap between CLPF and VRNN is significantly reduced compared to likelihood estimation.

In the second row of Fig. 3, we also visualize one dimension of sample sequences generated from CLPF and VRNN models trained on a dense time grid of BAQD data (gap between steps: 0.01) and compare with ground truth samples from the dataset. We can see that VRNN fails to generate trajectories visually similar to samples from the ground truth data on a dense time grid, despite its favourable NLL on a sparse and irregular time grid. The sampled trajectories tend to converge and show little variance after running VRNN for a large number of iterations (1500 for t = 1.5). We also observe that VRNN fails to generate trajectories with consistent visual properties when we sample observations on different time grids (see supplementary material for more qualitative samples).

5.3 Ablation Study

We compare the proposed CLPF models against three variants that are obtained by making changes to key components of CLPF. The results with these models are shown in Table 3. **CLPF-Global** is a variant created by replacing our piecewise construction with a global posterior process similar to latent SDE [25]. **CLPF-Independent** is a variant where the continuously indexed normalizing flows

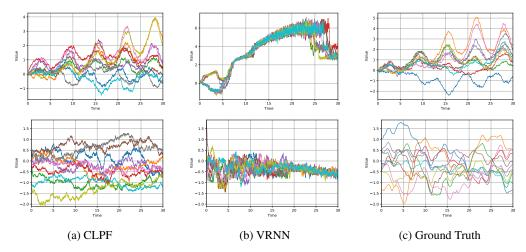


Figure 3: Qualitative Samples on Dense Time Grid of CLPF and VRNN Models. We generate the sample sequences from CLPF and VRNN trained with LSDE (first row) and BAQD (second row) data and compare the samples generated from the model to samples from the ground truth process (LSDE) or training set (BAQD).

and CTFP-decoding are replaced with static distributions and independent decoders. **CLPF-Wiener** is a variant that uses a Wiener process as the base process for the CTFP decoder.

CLPF-Global differs from CLPF in a manner similar to the difference between latent SDE and CLPF-Independent. In both comparisons we can see modest improvements of performance when we replace the posterior process defined by a single SDE with a piecewise constructed posterior. Both the comparisons between CLPF and CLPF-Independent and between CLPF-Global and latent SDE show that a CTFP-style decoding into continuous trajectories is indeed a better inductive bias when modeling data with continuous dynamics. Although the comparison with CLPF-Wiener does not show a clear trend, CLPF still delivers an overall better performance on the synthetic datasets. Therefore we use the OU process as our base process in all CLPF experiments.

6 Discussion and Conclusion

Limits. While being more expressive than the CTFP model, the proposed CLPF model is not capable of exact likelihood evaluation and relies on variational approximations for estimation and optimization. The CLPF model can also comprise up to two differential equations that need to be numerically solved, potentially incurring higher computational cost. Fortunately, this computational cost can be controlled via additional parameters: (1) The approximation error of numerical ODE/SDE solutions can be controlled through the tolerance parameters of numerical solvers and the inversion error of residual flows can be controlled through the number of fixed-point iterations. [4]; (2) The tightness of the IWAE bound for likelihood estimation can be controlled through the number of latent samples.

Broader Impact. As an expressive generative model for continuous time-series, we believe CLPF can be used to model continuous dynamics from partial observations in a wide range of areas, including physics, healthcare, and finance. Furthermore, it can potentially be leveraged in a variety of downstream tasks, including data generation, forecasting, and interpolation. However, care must be taken that CLPF models are not used for adverse inference on restricted data. Protection of critical unobserved information is an active area of research [1] that can be explored as an orthogonal component in future versions of our model.

Conclusion. We have presented Continuous Latent Process Flows (CLPF), a generative model of continuous dynamics that enables inference on arbitrary real time grids, a complex operation for which we have also introduced a powerful piecewise variational approximation. Our architecture is built around the representation power of a flexible stochastic differential equation driving a continuously indexed normalizing flow. An ablation study as well as a comparison to state-of-the-art baselines for continuous dynamics have demonstrated the effectiveness of our contributions on both synthetic and real-world datasets. A set of qualitative results support our findings. In the future, we plan to explore the theoretical properties of our model in more detail, including an analysis of its universal approximation properties and its ability to capture non-stationary dynamics.

References

- Martin Abadi, Andy Chu, Ian Goodfellow, H Brendan McMahan, Ilya Mironov, Kunal Talwar, and Li Zhang. Deep Learning with Differential Privacy. Proceedings of the 2016 ACM SIGSAC Conference on Computer and Communications Security, 2016.
- [2] Cedric Archambeau, Dan Cornford, Manfred Opper, and John Shawe-Taylor. Gaussian Process Approximations of Stochastic Differential Equations. *Proceedings of Machine Learning Research (PMLR)*, 2007.
- [3] Mustafa Bayram, Tugcem Partal, and Gulsen Orucova Buyukoz. Numerical Methods for Simulation of Stochastic Differential Equations. *Advances in Difference Equations*, 2018.
- [4] Jens Behrmann, Will Grathwohl, Ricky T. Q. Chen, David Duvenaud, and Joern-Henrik Jacobsen. Invertible Residual Networks. *International Conference on Machine Learning (ICML)*, 2019.
- [5] R Bousseljot, D Kreiseler, and A Schnabel. Nutzung der EKG-Signaldatenbank CARDIODAT der PTB über das Internet. Biomedizinische Technik/Biomedical Engineering, 1995.
- [6] Yuri Burda, Roger Grosse, and Ruslan Salakhutdinov. Importance Weighted Autoencoders. *International Conference on Learning Representations (ICLR)*, 2016.
- [7] Anthony Caterini, Rob Cornish, Dino Sejdinovic, and Arnaud Doucet. Variational Inference with Continuously-Indexed Normalizing Flows. arXiv:2007.05426, 2020.
- [8] Ricky T. Q. Chen, Yulia Rubanova, Jesse Bettencourt, and David Duvenaud. Neural Ordinary Differential Equations. *Advances in Neural Information Processing Systems (NeurIPS)*, 2018.
- [9] Ricky T. Q. Chen, Jens Behrmann, David Duvenaud, and Jörn-Henrik Jacobsen. Residual Flows for Invertible Generative Modeling. Advances in Neural Information Processing Systems (NeurIPS), 2019.
- [10] Junyoung Chung, Kyle Kastner, Laurent Dinh, Kratarth Goel, Aaron C Courville, and Yoshua Bengio. A Recurrent Latent Variable Model for Sequential Data. Advances in Neural Information Processing Systems (NeurIPS), 2015.
- [11] Rob Cornish, Anthony Caterini, George Deligiannidis, and Arnaud Doucet. Relaxing Bijectivity Constraints with Continuously Indexed Normalising Flows. *International Conference on Machine Learning (ICML)*, 2020.
- [12] Ruizhi Deng, Bo Chang, Marcus A Brubaker, Greg Mori, and Andreas Lehrmann. Modeling Continuous Stochastic Processes with Dynamic Normalizing Flows. Advances in Neural Information Processing Systems (NeurIPS), 2020.
- [13] Laurent Dinh, David Krueger, and Yoshua Bengio. NICE: Non-linear Independent Components Estimation. International Conference on Learning Representations (ICLR), 2015.
- [14] Laurent Dinh, Jascha Sohl-Dickstein, and Samy Bengio. Density Estimation using Real NVP. *International Conference on Learning Representations (ICLR)*, 2017.
- [15] Emilien Dupont, Arnaud Doucet, and Yee Whye Teh. Augmented Neural ODEs. Advances in Neural Information Processing Systems (NeurIPS), 2019.
- [16] Ramazan Gençay, Michel Dacorogna, Ulrich A Muller, Olivier Pictet, and Richard Olsen. *An Introduction to High-frequency Finance*. Elsevier, 2001.
- [17] Ary L Goldberger, Luis AN Amaral, Leon Glass, Jeffrey M Hausdorff, Plamen Ch Ivanov, Roger G Mark, Joseph E Mietus, George B Moody, Chung-Kang Peng, and H Eugene Stanley. PhysioBank, PhysioToolkit, and PhysioNet: Components of a New Research Resource for Complex Physiologic Signals. *Circulation*, 2000.
- [18] Will Grathwohl, Ricky T. Q. Chen, Jesse Bettencourt, and David Duvenaud. Scalable Reversible Generative Models with Free-form Continuous Dynamics. *International Conference on Learning Representations* (*ICLR*), 2019.
- [19] Ali Hasan, João M Pereira, Sina Farsiu, and Vahid Tarokh. Identifying Latent Stochastic Differential Equations with Variational Auto-Encoders. *arXiv:2007.06075*, 2020.
- [20] Patrick Kidger, James Foster, Xuechen Li, Harald Oberhauser, and Terry Lyons. Neural SDEs as Infinitedimensional GANs. *International Conference on Machine Learning (ICML)*, 2021.
- [21] Patrick Kidger, James Morrill, James Foster, and Terry Lyons. Neural Controlled Differential Equations for Irregular Time Series. *Advances in Neural Information Processing Systems (NeurIPS)*, 2021.
- [22] Durk P Kingma and Prafulla Dhariwal. Glow: Generative Flow with Invertible 1x1 convolutions. Advances in Neural Information Processing Systems (NeurIPS), 2018.
- [23] Durk P Kingma, Tim Salimans, Rafal Jozefowicz, Xi Chen, Ilya Sutskever, and Max Welling. Improved Variational Inference with Inverse Autoregressive Flow. Advances in Neural Information Processing Systems (NeurIPS), 2016.

- [24] Ivan Kobyzev, Simon Prince, and Marcus A Brubaker. Normalizing Flows: Introduction and Ideas. arXiv:1908.09257, 2019.
- [25] Xuechen Li, Ting-Kam Leonard Wong, Ricky T. Q. Chen, and David Duvenaud. Scalable Gradients for Stochastic Differential Equations. *International Conference on Artificial Intelligence and Statistics* (AISTATS), 2020.
- [26] James Morrill, Cristopher Salvi, Patrick Kidger, James Foster, and Terry Lyons. Neural Rough Differential Equations for Long Time Series. *International Conference on Machine Learning (ICML)*, 2021.
- [27] Alexander Norcliffe, Cristian Bodnar, Ben Day, Jacob Moss, and Pietro Lio. Neural ODE Processes. International Conference on Learning Representations (ICLR), 2021.
- [28] Bernt Oksendal. Stochastic Differential Equations: An Introduction with Applications. Springer Science & Business Media, 2013.
- [29] George Papamakarios, Theo Pavlakou, and Iain Murray. Masked Autoregressive Flow for Density Estimation. Advances in Neural Information Processing Systems (NeurIPS), 2017.
- [30] George Papamakarios, Eric Nalisnick, Danilo Jimenez Rezende, Shakir Mohamed, and Balaji Lakshminarayanan. Normalizing Flows for Probabilistic Modeling and Inference. *Journal of Machine Learning Research (JMLR)*, 2021.
- [31] Kira Rehfeld, Norbert Marwan, Jobst Heitzig, and Jürgen Kurths. Comparison of Correlation Analysis Techniques for Irregularly Sampled Time Series. *Nonlinear Processes in Geophysics*, 2011.
- [32] Danilo Rezende and Shakir Mohamed. Variational Inference with Normalizing Flows. *International Conference on Machine Learning (ICML)*, 2015.
- [33] Yulia Rubanova, Ricky T. Q. Chen, and David Duvenaud. Latent Ordinary Differential Equations for Irregularly-Sampled Time Series. Advances in Neural Information Processing Systems (NeurIPS), 2019.
- [34] Edward Snelson, Carl Edward Rasmussen, and Zoubin Ghahramani. Warped Gaussian Processes. Advances in Neural Information Processing Systems (NeurIPS), 2004.
- [35] Alexandre Verine, Benjamin Negrevergne, Fabrice Rossi, and Yann Chevaleyre. On the expressivity of bi-lipschitz normalizing flows. arXiv preprint arXiv:2107.07232, 2021.
- [36] Andrew G Wilson and Zoubin Ghahramani. Copula Processes. Advances in Neural Information Processing Systems (NeurIPS), 2010.
- [37] Shuyi Zhang, Bin Guo, Anlan Dong, Jing He, Ziping Xu, and Song Xi Chen. Cautionary Tales on Air Quality Improvement in Beijing. *Proceedings of the Royal Society A: Mathematical, Physical and Engineering Sciences*, 2017.
- [38] Gilles Zumbach and Ulrich Müller. Operators on Inhomogeneous Time Series. *International Journal of Theoretical and Applied Finance*, 2001.

A Stochastic Processes Representable by Continuous Time Flow Processes

We characterize the class of stochastic processes that CTFP [12] can model and show that it does not include the widely used Ornstein-Uhlenbeck (OU) process. To this end, we first express the CTFP deformation of a Wiener as the solution of a stochastic differential equation (Lemma 1) and then demonstrate that this representation cannot match the drift term of an OU process (Theorem 1).

Lemma 1. Let W_t be a Wiener process defined on a filtered probability space $(\Omega, \mathcal{F}_t, P)$ for $0 \leq t \leq T$ and f(w, t) be a function satisfying the following conditions:

- $f(\boldsymbol{w},t)$ is twice continuously differentiable on $\mathbb{R} \times [0,T]$;
- for each $t, f(w, t) : \mathbb{R} \to \mathbb{R}$ is bijective and Lipschitz-continuous w.r.t. w.

Let $f^{-1}(\cdot, t)$ denote the inverse of $f(\cdot, t)$. The stochastic process $X_t = f(W_t, t)$ is a solution to the stochastic differential equation (SDE)

$$d\mathbf{X}_{t} = \{\frac{df}{dt}(f^{-1}(\mathbf{X}_{t}, t), t) + \frac{1}{2}\operatorname{Tr}(\mathbf{H}_{\boldsymbol{w}}f(f^{-1}(\mathbf{X}_{t}, t), t))\} dt + (\nabla_{\boldsymbol{w}}f^{T}(f^{-1}(\mathbf{X}_{t}, t), t)) d\mathbf{W}_{t},$$
(18)

with initial value $X_0 = f(0, 0)$.

Proof. Applying Itô's Lemma to $X_t = f(W_t, t)$, we obtain

$$df(\boldsymbol{W}_t, t) = \left\{\frac{df}{dt}(\boldsymbol{W}_t, t) + \frac{1}{2}\operatorname{Tr}(\mathbf{H}_{\boldsymbol{w}}f(\boldsymbol{W}_t, t))\right\} dt + (\nabla_{\boldsymbol{w}}f^T(\boldsymbol{W}_t, t))^T d\boldsymbol{W}_t, \quad (19)$$

where $\mathbf{H}_{\boldsymbol{w}} f(\boldsymbol{W}_t, t)$ is the Hessian matrix of f with respect to \boldsymbol{w} and $\frac{d_f}{dt}(\boldsymbol{W}_t, t)$ and $\nabla_{\boldsymbol{w}} f(\boldsymbol{W}_t, t)$ are derivatives with respect to t and \boldsymbol{w} , all evaluated at \boldsymbol{W}_t, t . Since $f(\boldsymbol{w}, t)$ is invertible in \boldsymbol{w} for each t, we have $\boldsymbol{W}_t = f^{-1}(\boldsymbol{X}_t, t)$ and can rewrite Eq.(19) as

$$d\mathbf{X}_{t} = \{\frac{df}{dt}(f^{-1}(\mathbf{X}_{t},t),t) + \frac{1}{2}\operatorname{Tr}(\mathbf{H}_{w}f(f^{-1}(\mathbf{X}_{t},t),t))\} dt + (\nabla_{w}f^{T}(f^{-1}(\mathbf{X}_{t},t),t)) d\mathbf{W}_{t}.$$
(20)

Theorem 1. Given a one-dimensional Wiener process W_t on a filtered probability space $(\Omega, \mathcal{F}_t, P)$ for $0 \leq t \leq T$, a stochastic process $X_t = f(W_t, t)$ with f satisfying the conditions of Lemma 1 cannot be the (strong) solution to the SDE of a one-dimensional Ornstein–Uhlenbeck (OU) process $dX_t = -\theta X_t dt + \sigma dW_t$ with the initial condition $X_0 = f(0, 0)$ for any constants $\theta > 0$ and $\sigma > 0$.

Proof. We can obtain the stochastic differential equation of $X_t = f(W_t, t)$ using Lemma 1. For $X_t = f(W_t, t)$ to be the strong solution of an *OU process*, it must satisfy

$$\begin{aligned} \mathbf{X}_{t} = & \mathbf{X}_{0} + \int_{0}^{t} -\theta \mathbf{X}_{s} \, \mathrm{d}s + \int_{0}^{t} \sigma \, \mathrm{d}\mathbf{W}_{s} \\ = & \mathbf{X}_{0} + \int_{0}^{t} \frac{\mathrm{d}f}{\mathrm{d}t} (f^{-1}(\mathbf{X}_{s}, s), s) + \frac{1}{2} \frac{\mathrm{d}^{2}f}{\mathrm{d}\boldsymbol{w}^{2}} (f^{-1}(\mathbf{X}_{s}, s), s) \, \mathrm{d}s + \int_{0}^{t} \frac{\mathrm{d}f}{\mathrm{d}\boldsymbol{w}} (f^{-1}(\mathbf{X}_{s}, s), s)) \, \mathrm{d}\mathbf{W}_{s} \end{aligned}$$
(21)

almost surely. In particular, this implies that the drift and variance terms of X_t must match the drift and variance terms of the OU process. We have $\forall (\boldsymbol{w},t) \in \mathbb{R} \times [0,T] : \frac{\mathrm{d}f}{\mathrm{d}\boldsymbol{w}}(\boldsymbol{w},t) = \sigma$. As a result, $f(\boldsymbol{w},t)$ must take the form $\sigma \cdot \boldsymbol{w} + g(t)$ for some function g(t) of t. However, this form of $f(\boldsymbol{w},t)$ implies the value of $\frac{\mathrm{d}f}{\mathrm{d}t}(\boldsymbol{w},t) + \frac{1}{2}\frac{\mathrm{d}^2f}{\mathrm{d}\boldsymbol{w}^2}(\boldsymbol{w},t)$ is independent of \boldsymbol{w} as $\frac{\mathrm{d}f}{\mathrm{d}t}$ is a function of t and $\frac{1}{2}\frac{\mathrm{d}^2f}{\mathrm{d}\boldsymbol{w}^2}$ is a constant. Therefore the drift term of the SDE of \boldsymbol{X}_t cannot match the drift term of the OU process.

B Lipschitz Constraints in CTFP

We use the following example to qualitatively illustrate the challenges implied by the Lipschitz constraints of some popular normalizing flow models if we attempt to directly use them in CTFP [12] to transform a Wiener process W_t to a geometric Brownian motion. Let W_{t_i} be the marginal random variable induced by the base process W_t at time point t_i which follows a Gaussian distributions with parameters μ and σ and X_{t_i} be the random variable induced by the target GBM at time point t_i which follows a log-normal distribution with parameters μ' and σ' . Without loss of generality we assume $\mu = \mu' = 0$ and $\sigma = \sigma' = 1$. Consider a bi-lipschitz invertible mapping $f : \mathbb{R} \to \mathbb{R}$. By the change of variable formula we have $\log p(f(W_{t_i})) = \log p(W_{t_i}) - \log \left|\frac{\partial f(W_{t_i})}{\partial W_{t_i}}\right| = -\frac{W_{t_i}^2}{2} - \log \left|\frac{\partial f(W_{t_i})}{\partial W_{t_i}}\right| + \text{constant.} \log p(f(W_{t_i})) \text{ decreases at a rate of } \mathcal{O}(W_{t_i}^2) \text{ when } W_{t_i} \to \infty \text{ as } \log \left|\frac{\partial f(W_{t_i})}{\partial W_{t_i}}\right|$ is bounded from both above and below. Directly evaluating $f(W_{t_i})$ using the density function of of log-normal distribution \tilde{p} , we get $\log \tilde{p}(f(W_{t_i})) = -f(W_{t_i}) - \frac{(\log W_{t_i})^2}{2} + \text{constant which decreases at the rate of } \mathcal{O}(W_{t_i} + (\log W_{t_i})^2)$. This comparison indicates the tail behaviour of $f(W_{t_i})$ can not match that of a log normal random variable as W_{t_i} tends to infinity.

Many popular normalizing flow implementations that can be used as basic building blocks of CTFP including residual flows [9, 4] and neural ODE [8] are bi-lipschitz mappings by design [35].

C Synthetic Dataset Specifications

We compare our models against the baseline models using data simulated from four continuous stochastic processes: geometric Brownian motion (GBM), linear SDE (LSDE), continuous autoregressive process (CAR), and stochastic Lorenz curve (SLC). We simulate the observations of GBM, LSDE, and CAR in the time interval [0, 30] and the observations of SLC in the time interval [0, 2]. For each trajectory, we sample the observation time stamps from an independent homogeneous Poisson process with intensity 2 (i.e., the average inter-arrival time of observations is 0.5) for GBM, LSDE, and CAR and an intensity of 20 (i.e., the average inter-arrival time of observations is 0.05) for SLC. The observation values for geometric Brownian motion are sampled according to the exact transition density. The observation values of the LSDE, CAR, and SLC processes are simulated using the Euler-Maruyama method [3] with a step size of 1e - 5. For each process, we simulate 10000 sequences, of which 7000 are used for training, 1000 are used for validation and 2000 are used for evaluation. We further simulated 2000 sequences with denser observations using an intensity of 20 for GBM, LSDE, and CAR and an intensity of 40 for SLC.

In the remainder of this section we provide details about the parameters of the stochastic processes:

Geometric Brownian Motion. The stochastic process can be represented by the stochastic differential equation $dX_t = 0.2X_t dt + 0.1X_t dW_t$, with an initial value $X_0 = 1$.

Linear SDE. The linear SDE we simulated has the form $dX_t = (0.5 \sin(t)X_t + 0.5 \cos(t)) dt + \frac{0.2}{1 + \exp(-t)} dW_t$. The initial value was set to 0.

Continuous AR(4) Process. A CAR process X_t can be obtained by projecting a high-dimensional process to a low dimension. This process tests our model's ability to capture non-Markov processes:

$$\mathbf{X}_{t} = [1, 0, 0, 0] \mathbf{Y}_{t}, \\
\mathbf{d}\mathbf{Y}_{t} = A \mathbf{Y}_{t} \, dt + e \, \mathbf{d}\mathbf{W}_{t}, \quad \text{where } A = \begin{bmatrix} 0 & 1 & 0 & 0 \\ 0 & 0 & 1 & 0 \\ 0 & 0 & 0 & 1 \\ a_{1} & a_{2} & a_{3} & a_{4} \end{bmatrix}, \quad (22)$$

$$e = [0, 0, 0, 1], \ [a_{1}, a_{2}, a_{3}, a_{4}] = [+0.002, +0.005, -0.003, -0.002].$$

- 0

-

Stochastic Lorenz Curve. A stochastic Lorenz curve is a three-dimensional stochastic process that can be obtained by solving the stochastic differential equations

$$dX_t = \sigma(Y_t - X_t) dt + \alpha_x dW_t,$$

$$dY_t = (X_t(\rho - Z_t) - Y_t) dt + \alpha_y dW_t,$$

$$dZ_t = (X_tY_t - \beta Z_t) dt + \alpha_z dW_t.$$
(23)

In our experiments we use $\sigma = 10$, $\rho = 28$, $\beta = 8/3$, $\alpha_x = 0.1$, $\alpha_y = 0.28$, and $\alpha_z = 0.3$.

D Real-World Dataset Specifications

We use three real-world datasets to evaluate our model and the baseline models. We follow a similar data preprocessing protocol as [12], which creates step functions of observation values in a continuous time interval from synchronous time series data. The sequences in each dataset are padded to the same length: 200 for Mujoco-Hopper, 168 for Beijing Air Quality Dataset (BAQD), and 650 for PTB Diagnostic Database (PTBDB). The indices of observations are treated as real numbers and rescaled to a continuous time interval: for Mujoco-Hopper and BAQD we use the time interval [0, 30], for PTBDB we use the time interval [0, 120]. We sample irregular observation time stamps from a homogeneous Poisson process of intensity 2. For each sampled time stamp, we use the observation value of the closest available time stamp (rescaled from indices). As the baseline CTFP model [12] makes a deterministic prediction at t = 0, we follow their steps and shift the sampled observation time stamps by 0.2 after obtaining their corresponding observation values.

E Model Architectures and Experiment Settings

We keep the key hyperparameters of our model and the baseline models in a similar range, including the dimensions of the recurrent neural networks' hidden states, the dimensions of latent states, and the hidden dimensions of decoders. We set the latent dimension to 2 for geometric Brownian motion and linear SDE, 4 for the continuous auto-regressive process, 3 for the stochastic Lorenz curve, and 64 for all real-world datasets. For all models that use a recurrent neural network, we use gated recurrent units with a hidden state of size 16 for the synthetic datasets and 128 for the real-world datasets.

Continuous Latent Process Flows (CLPF). We use a fully-connected network with two hidden layers to implement the drift μ both for the prior and posterior SDE. To implement the variance function σ , We use additive noise for experiments on synthetic datasets and a network with the same architecture as the drift μ for real-world data experiments. The hidden layer dimensions for (prior SDE, posterior SDE) are (32, 32) for the synthetic datasets and (128, 64) for the real-world datasets. We use a Gated Recurrent Unit (GRU) as the encoder of observation x_{t_i} s and latent states z_{t_i} s to produce ϕ_i at each step *i* in Eq.(13) in the main paper. The GRU takes the observation X_{t_i} , the latent state Z_{t_i} , the current and previous time stamps t_i and t_{i-1} , and the difference between the two time stamps as inputs. The updated hidden state is projected to a context vector of size 16 for the synthetic datasets and 20 for the real-world datasets. The projected vector is concatenated with X_{t_i} and t_i as part of the input to the drift function μ_{ϕ_i} of the posterior process in the interval $[t_{i-1}, t_i]$.

We use five blocks of the generative variant of augmented neural ODE (ANODE) [12] or indexed residual flows [11] to implement the indexed normalizing flows in all synthetic and real-world experiments. In each ANODE block, the function h in Eq.(7) in the main paper is implemented as a neural network with 4 hidden layers of dimension [8, 32, 32, 8] for the synthetic datasets and [16, 32, 32, 16] for the real-world datasets; the function g is implemented as a zero mapping. Indexed residual flows are only used in experiments on real-world data. Each residual flow block f_i in Eq.(8) in the main paper is implemented using networks with the same hidden dimensions as ANODE for the real-world experiments. $u^{(i)}$ and $v^{(i)}$ for each block are obtained by projection of the latent state vector using a fully-connected network with 2 hidden layers of dimension [32, 32]. Please refer to the code base for more details.

Continuous Time Flow Process (CTFP) and Latent CTFP. For CTFP [12] and the decoder of its latent variant, we also use 5 ANODE blocks with the same number of hidden dimensions as CLPF. The encoder of the latent CTFP model is an ODE-RNN [33]. The ODE-RNN model consists of a recurrent neural network and a neural ODE module implemented by a network with one hidden layer of dimension 100. The default values in the official implementation⁴ of latent CTFP are adopted for other hyperparameters of the model architecture.

Latent ODE. For the latent ODE model [33], we use the same encoder as latent CTFP. The latent ODE decoder uses a neural ODE with one hidden layer of dimension 100 to propagate the latent state across a time interval deterministically. The latent state propagated to each observation time stamp is mapped to the mean and variance of a Gaussian observational distribution by a fully-connected

⁴https://github.com/BorealisAI/continuous-time-flow-process

network with 4 hidden layers of dimension [16, 64, 64, 16] for synthetic datasets and [32, 64, 64, 32] for the real-world datasets. We use the default values in the official implementation⁵ of latent ODE for other hyperparameters of the model architecture.

Latent SDE. In our implementation of latent SDE [25], we use the same architectures for the drift function μ and variance function σ as CLPF. A GRU with the same hidden dimension is used to encode observation sequence x_{t_i} s and only outputs a single set of parameter ϕ for the drift function of the variational posterior process. We use the same architecture for the decoder from latent states to observational distributions as latent ODE.

Variational RNN (VRNN). The backbone of VRNN [10] is a recurrent neural network. A onelayer GRU is used to implement the recurrent neural network. During inference, the hidden state is projected to the mean and variance of a Gaussian distribution of the latent state by a fully-connected network. During generation, the hidden state is directly mapped to the parameters of the latent distribution. The sample of the latent state is decoded to the parameters of an observational Gaussian distribution by a fully-connected network with 4 hidden layers of dimension [16, 64, 64, 16] for the synthetic datasets and [32, 64, 64, 32] for the real-world datasets. In the recurrence operation, the GRU takes the latest latent sample and observation as inputs. We also concatenate the time stamp of the current observation as well as the difference between the time stamps of the current and previous observation to the input.

Experiment Settings. For each dataset, we use 70% of the sequences for training, 10% of the sequences for validation, and 20% of the sequences for testing. For the real-word datasets, we add Gaussian noise with standard deviation 1e - 3 to the training data to stabilize the training. We use a batch size of 100 for training on synthetic data and a batch size of 25 for the real-world datasets. For models optimized with an IWAE bound, we use 3 samples of the latent state (trajectory) for training on synthetic datasets, 5 samples for training on real-world datasets, 25 samples for validation, and 125 samples for evaluation. To solve the latent stochastic process in the continuous latent process flow model, we use the Euler-Maruyama scheme with adaptive step size. The automatic differentiation engine of PyTorch is used for backpropagation. We train our models using one GPU (P100 / GTX 1080ti) on all datasets except PTBDB which uses 2 GPUs for training. The training takes approximately 80 hours for each synthetic dataset, except for CAR process which requires twice the time for training. The training time for real-world datasets is approximately 170 hours.

Qualitative Samples We presents more qualitative samples generated by latent ODE [33], latent SDE [25], CTFP [12], and latent CTFP on a dense time grids with step gap of 0.01 as well as samples from VRNN models generated on time grids with step gaps of 0.2 and 0.5 in Fig. 4. The models are trained on BAQD [37] datasets.

⁵https://github.com/YuliaRubanova/latent_ode

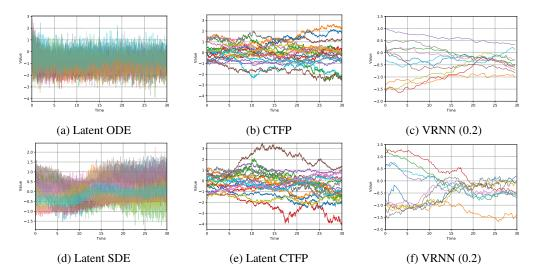


Figure 4: Qualitative samples from latent ODE, latent SDE, CTFP and latent CTFP on dense time grids with gap of 0.01 and VRNN Models on time grids with different gaps. The numbers in the parentheses in the captions of Fig. 4c and Fig. 4f indicate the gap of the time grids on which we sample observations from VRNN models.