Brax - A Differentiable Physics Engine for Large Scale Rigid Body Simulation

C. Daniel Freeman Google Research Erik Frey Google Research

Anton Raichuk Google Research Sertan Girgin Google Research Igor Mordatch Google Research **Olivier Bachem** Google Research

Abstract

We present Brax, an open source library for **r**igid **b**ody simulation with a focus on performance and parallelism on accelerators, written in JAX. We present results on a suite of tasks inspired by the existing reinforcement learning literature, but remade in our engine. Additionally, we provide reimplementations of PPO, SAC, ES, and direct policy optimization in JAX that compile alongside our environments, allowing the learning algorithm and the environment processing to occur on the same device, and to scale seamlessly on accelerators. Finally, we include notebooks that facilitate training of performant policies on common OpenAI Gym MuJoCo-like tasks in minutes.




Figure 1: The suite of examples environments included in the initial release of Brax. From left to right: ant, fetch, grasp, halfcheetah, and humanoid.

1 Summary of Contributions

Brax trains locomotion and dexterous manipulation policies in seconds to minutes using just one modern accelerator. Brax achieves this by making extensive use of auto-vectorization, device-parallelism, just-in-time compilation, and auto-differentiation primitives of the JAX[1] library. In doing so, it unlocks simulation of simple rigidbody physics systems in thousands of independent environments across hundreds of connected accelerators. For an individual accelerator, Brax reaches millions of simulation steps per second on environments like OpenAI Gym's MuJoCo Ant[2]. See Sec. 6 for more details, or our Colab[3] to train a policy interactively.

The structure of the paper is as follows: we first provide motivation for our engine in Sec. 2. In Sec. 3, we describe the architecture of Brax, starting from the low level physics primitives, how they interact, and how they can be extended for practitioners interested in physics based simulation. In Sec. 4, we review our ProtoBuf environment specification, and detail how it can be used to construct rich physically simulated tasks, including the suite of tasks bundled in this initial release. In Sec. 5, we tour some of the reinforcement learning algorithms bundled with Brax. In Sec. 6, we catalog scaling behavior of Brax on accelerators as well as performance comparisons between Brax and MuJoCo

Preprint. Under review.

on OpenAI Gym-style learning problems. Finally, in Sec. 7, we discuss the limitations and possible extensions of our engine.

2 Motivation

The reinforcement learning community has made significant progress on the study and control of physically simulated environments over the past several years. This progress stems from the confluence of strong algorithmic techniques [4–9] with accessible simulation software [10–14]. On the algorithmic side, model-free optimization techniques like proximal policy optimization (PPO)[6] and soft actor critic methods (SAC)[5] have exploded in popularity and can easily solve many of the "hard" control problems of the previous decade. On the simulation side, practitioners have the choice of a variety of engine backends to power their study of simulated environments, including MuJoCo[10], pybullet[15], and physX, among many others, many of which are differentiable[16–22, 14].

While these engines and algorithms are quite powerful, and have provided the firmament of algorithmic innovation for many years, they do not come without drawbacks. Reinforcement learning, as it is practiced, remains prohibitively expensive and slow for many use cases due to its high sample complexity: environments with only hundreds of dimensions of state space require millions to billions of simulation steps during RL exploration. As environments increasingly require interactive physics calculations as part of the environment step, this problem will only grow worse[23–25].

While some progress has been made to lower this sample complexity using off-policy algorithms[8, 26–28], RL systems instead frequently address sample complexity by scaling out the environment simulation to massive distributed systems. These distributed simulation platforms yield impressive RL results at nearly interactive timescales[29–32], but their hardware and power costs make them inaccessible to most researchers.

The design of the simulation engine contributes to this inaccessibility problem in three ways:

First, most simulation engines in use today run on CPU, while the RL algorithm runs on GPU or TPU, in another process or another machine. Latency due to data marshalling and network traffic across machines becomes the dominant factor in the time it takes to run an RL experiment.

Second, most simulation engines are black boxes: they do not offer a gradient for the sampled environment state, which makes them suitable only for model-free RL approaches. This lack of differentiability forces the researcher to use slower, less efficient optimization methods.

Finally, most simulation engines are black boxes in another way: they are either closed source, or built on an entirely different technical stack than the reinforcement learning algorithms. This lack of introspectability not only harms productivity by limiting rapid iteration and debugging, but it prevents researchers from understanding the relationship between the environment's state and action space, which is often critical to guiding new RL research.

We submit Brax as a proposed solution to all three problems at once. Brax puts a physics engine and RL optimizer together on the same GPU/TPU chip, improving the speed/cost of RL training by 100-1000x. It is differentiable, opening the door to new optimization techniques. And it's an open source library that is packaged to run in Colabs, so that anyone can do RL research for free.

3 Using Brax: The core physics loop

Brax simulates physical interactions in maximal coordinates[33], where every independent entity in a scene that can freely move is tracked separately. This data—position, rotational orientation, velocity, and angular velocity—is typically the *only* data that changes dynamically in the course of a simulation. All other dynamical relationships, like joints, actuators, collisions, and integration steps are then built as transformations on this fundamental state data. This is codified in the data primitive QP, implemented as a flax[34] dataclass, and named whimsically after the canonical coordinates qand p that it tracks. To make vectorization easy, QPs have leading batch dimensions for the number of parallel scenes as well as the number of bodies in a scene. For example the shape of QP.pos for 4 parallel scenes with 10 bodies per scene would be [4, 10, 3].

```
def pseudo_physics_step(qp, action, dt):
    qp = kinematic_integrator.apply(qp, dt)
    for jo in joints:
        dp<sub>j</sub> += jo.apply(qp)
    for ac in actuators:
        dp<sub>a</sub> += ac.apply(qp, action)
    for co in colliders:
        dp<sub>c</sub> += co.apply(qp)
    qp = potential_integrator.apply(qp, dp<sub>j</sub> + dp<sub>a</sub>, dt)
    qp = collision_integrator.apply(qp, dp<sub>c</sub>)
```

Algorithm 1: Pseudocode for the structure of a physics step in Brax. Impulsive updates (dp_i) are collected in parallel for each type of joint, actuator, and collider. Integrator transformations then apply these updates to the qp.

A physically simulated object generally includes extra data, thus we bundle other information masses, inertias, dimensions of objects, etc.—in abstractions associated with particular QPs. These abstractions are *bodies*, *joints*, *actuators*, and *colliders*. As an example, a *joint.revolute* class bundles together all of the relevant metadata that governs a 1-degree-of-freedom constraint for a pair of parent and child *bodies*. The *apply* function for this class then calculates forces and torques—i.e., changes in velocity, angular velocity, position, and rotation—necessary to constrain the two bodies into a 1-degree-of-freedom joint configuration. These two bodies are associated with particular indices in the *QP* object. Thus, calling *joint.revolute.apply(qp)* gathers the relevant physical data from the full QP object—i.e., the two qp entities that are being constrained—and returns a vectorized, differential update to the full QP state. All Brax transformations follow this pattern where an apply function transforms a *QP* in this way.

To complete the physics step, Brax then sums up all of the differential updates to QP data in the course of a single short timestep, and transform the system state via a second order symplectic Euler update (extensions to higher order integrators are straightforward, but see 7 for more details). Throughout, we parallelize wherever possible, across actuators, joints, colliders, and even entire simulation scenes. See Alg. 1 for pseudocode for the structure of this loop, or [35] for the code of the loop.

An overarching *system* class handles the coordination and bookkeeping of all of these updates and physical metadata. This class also provides a way to perform a single simulation step via the *step* function.

 $qp_{t+\delta t} = \text{Brax_system.step}(qp_t, actions)$

where actions are any torques or target angles needed by any actuators in the system.

Modifying or extending this control flow is as simple as implementing a new Brax_transformation that conforms to this structure, and then appropriately inserting this transformation in the physics step function.

In order to better visualize and explore Brax's core physics loop, please see our basics Colab [36].

4 Using Brax: Creating and evaluating environments

Brax provides an additional abstraction layer for interacting with physically simulated scenes. In Sec. 4.1, we describe the ProtoBuf specification for defining Brax systems—i.e., the lowest level data that describes any physics constraints in a system. Next, In Sec. 4.2, we motivate the *env* class, which allows practitioners to construct gym-like decision problems on top of Brax *systems*. Finally, we discuss the environments that have been prepackaged with Brax.

4.1 System specification

Our ProtoBuf text specification allows a user to define all of the *bodies* in a scene, how they are connected to each other via *joints*, as well as any *actuators* or *colliders* between objects, pairwise.

For any tree of *bodies* connected by *joints*, Brax's *system* class will automatically determine the position and rotation of the *qp* that places each body in a valid joint configuration through the system.default_qp method.

Reminiscent of, e.g., MuJoCo's xml-based system definition, users can define systems in text, or they can define systems programmatically. We provide an example configuration that defines a joint between a parent and child body in Appendix A, both in the pure text form, and the programmatic form. Similar configuration files define every system in the Brax repo within each respective environment file, e.g. [37]. See our introductory Colab notebooks for an interactive tour of both of these apis.

4.2 Gym-like environments

For sequential decision problems, we must track extra metadata beyond what is necessary for a physics update. We provide an *env* class for handling book-keeping of any initializing, resetting, observing, acting, or reward function defining required to fully specify a sequential decision problem. We also provide a wrapper around this class to interface directly with it as an OpenAI gym-style interface.

To illustrate the versatility of Brax as an engine, we include and solve several example environments in our initial release: MuJoCo-likes (Ant, Humanoid, Halfcheetah), Grasp (a dexterous manipulation environment), and Fetch (a goal-based locomotion environment). See Table 1 for the dimension data for these environments.

Env Name	Obs Dim	Act Dim	Туре
Halfcheetah	25	7	continuous
Ant	87	8	continuous
Humanoid	299	17	continuous
Grasp	139	19	continuous
Fetch	101	10	continuous

Table 1: Observation and action space data for the environments included in Brax.

4.2.1 MuJoCo Gym-Likes

The reinforcement learning and control communities have used the OpenAI Gym MuJoCo tasks as benchmarks for developing algorithms for the past several years. While these tasks are wellunderstood, and essentially solved, we provide our own fairly faithful reconstructions of three of these environments as a baseline point of comparison to help ground practitioner expectations. Owing to subtle engine differences, these environments are not perfectly identical to the MuJoCo scenes on which they are based, and we call out major differences in Appendix E.

4.2.2 Grasp

Dexterous manipulation tasks have exploded in popularity as algorithmic and hardware advances have enabled robots to solve more complicated problems. *Grasp* is a simple pick-and-place environment, where a 4-fingered claw hand must pick up and move a ball to a target location. We include this environment primarily as a proof-of-concept to demonstrate that the contact physics of our engine are sufficient to support nontrivial manipulation tasks. For a representative sample trajectoy of a successful policy, see Fig. 6 in Appendix B.

4.2.3 Fetch

We performed extensive experimentation on a variety of goal-directed locomotion tasks. *Fetch* represents a generally stable environment definition that is able to train a variety of morphologies to locomote within 50 million environment frames. For this release, we include a toy, boxy dog-like quadruped morphology as the base body, but it is straightforward to modify this scene for new body morphologies.

5 Using Brax: Solving locomotion and manipulation problems

To train performant policies on the environments included in this release and interactively evaluate them, see our training Colab[3].

5.1 Learning Algorithms Bundled with Brax

Brax includes several common reinforcement learning algorithms that have been implemented to leverage the parallelism and just-in-time-compilation capabilities of JAX. These algorithms are:

- Proximal Policy Optimization (PPO) [6]
- Soft Actor Critic (SAC) [4]
- Evolution Strategy (ES) [32]
- Analytic Policy Gradient (APG)

Each algorithm is unique in some respects. PPO is an on-policy RL algorithm, SAC is off-policy, ES is a black-box optimization algorithm, and APG exploits differentiability of the rewards provided by the environment. This breadth of algorithmic coverage demonstrates the flexibility of Brax, as well as its potential to accelerate research and reduce costs. For this work, we focus our experimental analysis on PPO and SAC (see, e.g., Sec 6), and defer analysis of ES and APG to future work.

5.1.1 Proximal Policy Optimization (PPO)

In order to capture all benefits of a JAX based batched environment that could run on an accelerator(s) we built a custom implementation of PPO. In particular the environment data (rollouts) are generated on an accelerator and subsequently processed there by an SGD optimizer. There's no need for this data to ever leave the accelerator nor is there any need for context switches between various processes. The whole training loop (env rollouts + SGD updates) happens within a single non-interrupted jitted function.

The training proceeds as follows:

- the batch is split evenly between every available accelerator core and environment rollouts are collected
- normalization statistics are computed based on this batch, stats are synced between all cores and then observations are normalized
- each accelerator core splits the batch into an appropriate number of mini batches for which gradient updates are computed, synced between all cores, and then applied synchronously

The performance/throughput of the algorithm heavily depends on the hyperparameters (e.g. batch size, number of minibatches, number of optimization epochs). We noticed that for the best hyperparameters, our implementation of PPO is efficient enough that the primary bottleneck comes from the environment(e.g., 75% time goes to running the env for Ant), even though the environment itself is quite fast.

5.1.2 Soft Actor Critic (SAC)

Unlike PPO, SAC uses a replay buffer to sample batches from. In order to use the whole potential of Brax we implemented a custom SAC with a replay buffer living completely on an accelerator. This allowed the whole training procedure to be compiled into a single jitted function and run without any interruptions. The training roughly proceeds as follows:

- each available accelerator core runs the environment for a few steps and adds this data to an individual per-core replay buffer
- normalization statistics are computed based on the newly generated data, stats are synced between all cores
- several SGD updates are performed, where each accelerator core samples its part of a batch from its own replay buffer, computes gradient updates, and synchronizes the final update with other cores

SAC is much more sample efficient than PPO, thus we observed that the training throughput now becomes bottlenecked by SGD updates (12% for running the env, 10% for working with replay buffer, 78% for SGD updates). Because of the poor scaling of SGD updates to multiple cores, using more than 1 accelerator core was providing marginal benefit, so the most cost efficient setup was achieved with a single accelerator core.

5.1.3 Evolution Strategy (ES)

To implement ES we followed the same paradigm as for PPO/SAC: we ran everything on an accelerator without any interruptions, keeping all processing contained within the accelerator.

The training proceeds as follows:

- a lead accelerator generates policy parameters perturbations
- policy parameters perturbations are split evenly between all available accelerator cores for evaluation
- the lead computes gradients based on evaluation scores and updates the policy

The algorithm spends > 99% of running time evaluating environment steps.

5.1.4 Analytic Policy Gradient (APG)

As a proof of concept of how to leverage the differentiablity of our engine, we provide a APG implementation. Training is significantly simpler than the previous algorithms:

- compile a function that takes a gradient of the loss through a short trajectory
- perform gradient descent with this function

After compiling the gradient update, this algorithm spends the majority of the remaining time evaluating the gradient function. This algorithm is less mature than the previous three, and does not currently produce locomotive gaits, and instead seems prone to being trapped in local minima on the environments we provide. Differentiating through long trajectories is an active area of research[38, 21, 18] and is known to be difficult to optimize[39, 40], thus we defer more advanced differentiable algorithms to future releases.

5.2 Training Performance

As part of our release, we include performant hyperparameters for all of our environments. These hyperparameters typically solve their environment with a standard accelerator in seconds to minutes. For exhaustive listings of our hyperparameter experiments see our **repo**[41]. For plots of performance of the best 20 hyperparameter settings for each environment for exhaustive hyperparameter sweeps over SAC and PPO, see Appendix D.

6 Performance Benchmarking

6.1 Parallelizing over Accelerators

By leveraging JAX's vectorization and device parallelism primitives, we can easily scale Brax up to hundreds of millions of steps per second of performance by distributing environment computation within and across accelerators. Fig. 2 depicts these scaling curves for the suite of environments included in this release on a particular fast, modern accelerator cluster (4x2 topology of TPUv3), as well as the performance scaling on the Ant environment for a variety of accelerators and TPU topologies. For reference, Colab TPU instances currently provide limited free usage of 2x2 TPUv2 accelerators.

6.2 Engine Comparisons

A perfectly apples to apples comparison between engines is difficult, primarily because the main way to parallelize the most widely used engines is either by custom multithreading harnesses over CPU, or

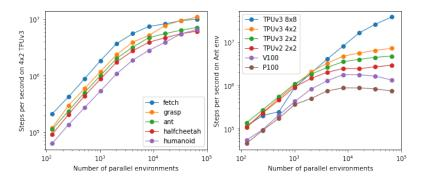


Figure 2: (left) Scaling of the effective environment steps per second for each environment in this release on a 4x2 TPU v3. (right) Scaling of the effective environment steps per second for several accelerators on the Ant environment. Error bars are not visible at this scale.

by distributed aggregation of headless workers with attached accelerators—typically bespoke setups not available to most practitioners. Thus, it probably isn't fair to compare Brax's Ant environment compiled to and running on a TPUv3 8x8 accelerator (~hundreds of millions of steps per second) to the typical use case of a practitioner running the OpenAI gym MuJoCo-ant on a single threaded machine (~thousands of steps per second). While we include Brax results from deployment on large clusters of TPUs, we emphasize that Brax performance on a single 1x1 TPUv2 is significantly better than what the vast majority of practitioners have, until now, been able to achieve at dramatically reduced cost.

To make this performance gap clear, we first consider a qualitative comparison of training speed for the Ant environment with Brax's PPO implementation over a variety of architectures. We compare this to a traditional setup, with a standard implementation of PPO[28]—i.e., not compiled nor optimized for parallelism, visualized in Fig. 3. Note that Brax reaches performant locomotion in ten seconds or so, whereas the standard PPO implementation takes close to half an hour.

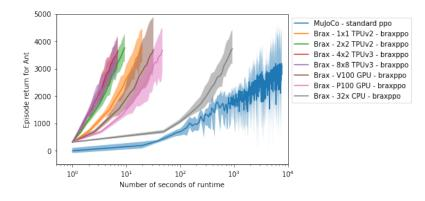


Figure 3: Qualitative comparisons of training curves for Brax's compiled and optimized PPO implementation versus a standard PPO implementation[28]. Note the x-axis is log-wallclock-time in seconds. All curves with "brax" labels are Brax's version of Ant, whereas the MuJoCo curve is MuJoCo-Ant-v2. Both implementations of ppo were evaluated for 10 million environment steps. Shaded region indicates lowest and highest performing seeds over 5 replicas, and solid line indicates mean. See App. C for hyperparameters used.

Next, to verify that Brax's versions of MuJoCo's environments are qualitatively similar to MuJoCo's environments, we depict training curves for a standard implementation of SAC on our environments side-by-side with training curves for MuJoCo's versions. Qualitatively, for a fixed set of SAC hyperparameters, Brax environments achieve similar reward in a similar number of environment steps compared to their MuJoCo counterparts. Note that this is not meant to be a claim that we facilitate "higher reward", because comparing different reward functions is somewhat theoretically fraught (though Brax's reward functions are very close to the MuJoCo gym definitions, see Appendix E for

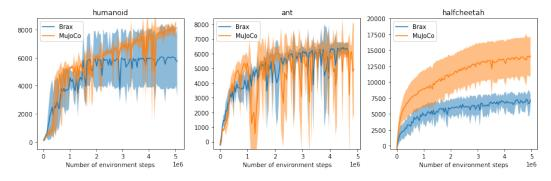


Figure 4: Qualitative comparisons of training curve trajectories in MuJoCo and Brax. (left) Training curves for MuJoCo-Humanoid-v2 and brax-humanoid, (middle) MuJoCo-Ant-v2 and brax-ant, and (right) MuJoCo-HalfCheetah-v2 and brax-halfCheetah. All environments were evaluated with the same standard implementation of SAC[28] with environments evaluated on CPU and learning on a 2x2 TPUv2—i.e., *not* Brax's accelerator-optimized implementation. Solid lines indicate average performance, envelopes are variance over random seeds. See App. C for hyperparameters used. See Appendix E for a short discussion of the gap in performance for halfcheetah.

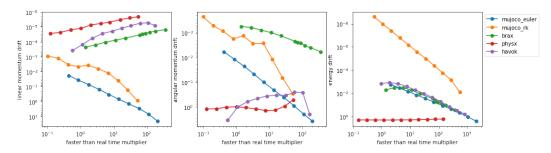


Figure 5: Linear momentum (left), angular momentum (middle), and energy (right) non-conservation scaling for Brax as well as several other engines. Non-Brax data was adapted with permission from the authors of [42] and plotted here for comparison. Following Erez et al., in the momentum conservation scene we disabled damping, collisions, and gravity, and randomly actuated the limbs for 1 second with approximately .5 Nm of torque per actuator per step. For energy, we additionally disabled actuators, gave every body part a random 1m/s kick, and measured the energy drift after 1 second of simulation. All measurements averaged over 128 random seeds with single precision floats.

more details). We intend only to demonstrate that the progression of reward gain is similar, and that Brax environments achieve qualitatively similar performance over a similar number of learning steps.

Finally, we consider the simulation quality of our engine by how it performs in the "astronaut" diagnostic introduced by [42]—a modified version of the humanoid scene which measures momentum and energy nonconservation as a function of simulation fidelity, depicted in Fig. 5. Qualitatively, Brax achieves competitive linear momentum conservation scaling owing to its maximal cartesian coordinate representation of positions and symplectic integration scheme. Energy conservation performance is in line with Havok and MuJoCo's euler integrator. Brax does exceptionally well at angular momentum conservation, comparatively.

7 Limitations and Future Work

In this section, we detail several important limitations and frailties of our engine.

7.1 Spring Joints

It is well known that physics engines that rely on spring constraints instead of more sophisticated Featherstone-style methods can be brittle and can require careful tuning of damping forces. Practi-

cally, these instabilities arise as a small radius of convergence in the integrator, necessitating small integration step sizes. Worse, these instabilities grow as a function of the difference in mass scale present in a problem. While relying on spring constraints has greatly simplified the core primitives of our engine, it does mean that ensuring stability in a new physics scene can require a fair amount of tuning of damping forces, mass and inertia scale, and integration step size.

Additionally, because our systems are essentially large coupled spring-mass configurations, there is more "jitter" in our simulation traces than in a hypothetical corresponding Featherstone simulation. This can be mitigated by increasing the strength of joint spring constraints, but this comes at the cost of a reduced maximum stable integration step size. For the environments in this release, we chose these spring constants so as to maximize simulation speed while still retaining qualitatively smooth simulation, and we will investigate Featherstone methods in future work.

7.2 Collisions

Inspired by the Tiny Differentiable Simulator[16], we use velocity-level collision updates with Baumgarte stabilization for all of our collision primitives. We did experiment with fully springy, impulsive collisions, but found the motion quality and stability to suffer. Because of this choice, we inherit the known tuning requirements and intrinsic non-physicality of these methods[43]. We experimented with time-of-impact based collision detection, but, similar to the authors of DiffTaichi[17], we found it provided little accuracy advantage for the complexity penalty it added to the codebase.

Additionally, we currently only use the quadratically-scaling, naive collision detection for any colliders included in a scene. Typical physics-based sequential decision problems don't involve enough colliders for this to be a significant bottleneck, given that we can still easily parallelize over all collision primitives in a scene without straining modern accelerator memory buffers, but we imagine this will become more strained over time as tasks grow in complexity. We leave more advanced collision physics, e.g. LCP-based solvers, and more efficient collision pruning to a future release.

7.3 Jitting, JAX, and XLA

While we tout our ability to compile pythonic physics environments and learning algorithms side-byside to XLA as a strong comparative advantage that our library inherits from JAX, this does not come without any development friction. Of most salience for end-users of Brax, JIT compilation times can sometimes approach or exceed the training time for complicated environments (i.e., compilation can take minutes). We iterated extensively on the core design patterns of Brax to ameliorate this, and in some cases, collaborated directly with the JAX development team to adjust XLA compilation heuristics on TPU to improve compilation speed and performance. Ultimately, compilation time remains a small bottleneck, particularly for learning algorithms that leverage differentiability.

7.4 Algorithms

This work presents results for our PPO and SAC implementations. While we include APG and ES in this release, they have not been as thoroughly tested, nor have we performed as many hyperparameter explorations with them. We leave it to future work to fully leverage the differentiability of our engine.

7.5 Social Impacts

Producing another version of what practitioners commonly use almost definitionally further complicates the landscape of existing benchmarks, but we hope that the development velocity unlocked by our library more than makes up for this extra friction. At the same time, the democratizing effect of releasing an engine that can solve control problems quickly can be double edged: the difference between a piece of democratizing technology and a weapon depends entirely on who is wielding it. Mastery over the control of robots represents a society-transforming opportunity, thus we hope our engine only helps to improve and accelerate the equitable automation of our future.

There remains a chance, however, that by releasing a significantly faster engine, we inadvertently dramatically increase the compute spent on reinforcement learning problems, in much the same way building a new highway in a city can counter-intuitively *increase* traffic[44]. At least for our own energy expenditure, the experiments we performed were done in datacenters that are on track to be fully renewably sourced by 2030[45].

Acknowledgments and Disclosure of Funding

The authors thank Erwin Coumans for invaluable advice on the subtle implementation details of physics engines, Blake Hechtman and James Bradbury for answering the authors numerous questions and providing optimization help with JAX and XLA, Luke Metz and Shane Gu for stimulating feedback and helpful discussions throughout the development of this project, and Yuval Tassa for exceptional feedback on an early draft of this manuscript. The authors further thank Vijay Sundaram, Wright Bagwell, Matthew Leffler, Gavin Dodd, Brad Mckee, and Logan Olson for helping to incubate this project.

References

- [1] James Bradbury, Roy Frostig, Peter Hawkins, Matthew James Johnson, Chris Leary, Dougal Maclaurin, George Necula, Adam Paszke, Jake VanderPlas, Skye Wanderman-Milne, and Qiao Zhang. JAX: composable transformations of Python+NumPy programs, 2018. URL http://github.com/google/jax.
- [2] John Schulman, Philipp Moritz, Sergey Levine, Michael Jordan, and Pieter Abbeel. High-dimensional continuous control using generalized advantage estimation. *arXiv preprint arXiv:1506.02438*, 2015.
- [3] URL https://github.com/google/brax/blob/main/notebooks/training.ipynb.
- [4] Tuomas Haarnoja, Aurick Zhou, Kristian Hartikainen, George Tucker, Sehoon Ha, Jie Tan, Vikash Kumar, Henry Zhu, Abhishek Gupta, Pieter Abbeel, et al. Soft actor-critic algorithms and applications. arXiv preprint arXiv:1812.05905, 2018.
- [5] Tuomas Haarnoja, Aurick Zhou, Pieter Abbeel, and Sergey Levine. Soft actor-critic: Off-policy maximum entropy deep reinforcement learning with a stochastic actor. In *International Conference on Machine Learning*, pages 1861–1870. PMLR, 2018.
- [6] John Schulman, Filip Wolski, Prafulla Dhariwal, Alec Radford, and Oleg Klimov. Proximal policy optimization algorithms. arXiv preprint arXiv:1707.06347, 2017.
- [7] Ilge Akkaya, Marcin Andrychowicz, Maciek Chociej, Mateusz Litwin, Bob McGrew, Arthur Petron, Alex Paino, Matthias Plappert, Glenn Powell, Raphael Ribas, et al. Solving rubik's cube with a robot hand. arXiv preprint arXiv:1910.07113, 2019.
- [8] Sergey Levine, Aviral Kumar, George Tucker, and Justin Fu. Offline reinforcement learning: Tutorial, review, and perspectives on open problems. arXiv preprint arXiv:2005.01643, 2020.
- [9] Horia Mania, Aurelia Guy, and Benjamin Recht. Simple random search of static linear policies is competitive for reinforcement learning. In *Proceedings of the 32nd International Conference on Neural Information Processing Systems*, pages 1805–1814, 2018.
- [10] Emanuel Todorov, Tom Erez, and Yuval Tassa. Mujoco: A physics engine for model-based control. In 2012 IEEE/RSJ International Conference on Intelligent Robots and Systems, pages 5026–5033. IEEE, 2012.
- [11] Yuval Tassa, Yotam Doron, Alistair Muldal, Tom Erez, Yazhe Li, Diego de Las Casas, David Budden, Abbas Abdolmaleki, Josh Merel, Andrew Lefrancq, et al. Deepmind control suite. *arXiv preprint arXiv:1801.00690*, 2018.
- [12] Colin Summers, Kendall Lowrey, Aravind Rajeswaran, Siddhartha Srinivasa, and Emanuel Todorov. Lyceum: An efficient and scalable ecosystem for robot learning. In *Learning for Dynamics and Control*, pages 793–803. PMLR, 2020.
- [13] Linxi Fan, Yuke Zhu, Jiren Zhu, Zihua Liu, Orien Zeng, Anchit Gupta, Joan Creus-Costa, Silvio Savarese, and Li Fei-Fei. Surreal: Open-source reinforcement learning framework and robot manipulation benchmark. In *Conference on Robot Learning*, pages 767–782. PMLR, 2018.
- [14] Arthur Juliani, Vincent-Pierre Berges, Ervin Teng, Andrew Cohen, Jonathan Harper, Chris Elion, Chris Goy, Yuan Gao, Hunter Henry, Marwan Mattar, et al. Unity: A general platform for intelligent agents. arXiv preprint arXiv:1809.02627, 2018.
- [15] Erwin Coumans and Yunfei Bai. Pybullet, a python module for physics simulation for games, robotics and machine learning. http://pybullet.org, 2016–2021.
- [16] Eric Heiden, David Millard, Erwin Coumans, Yizhou Sheng, and Gaurav S Sukhatme. NeuralSim: Augmenting differentiable simulators with neural networks. In *Proceedings of the IEEE International Conference on Robotics and Automation (ICRA)*, 2021. URL https://github.com/google-research/ tiny-differentiable-simulator.
- [17] Yuanming Hu, Tzu-Mao Li, Luke Anderson, Jonathan Ragan-Kelley, and Frédo Durand. Taichi: a language for high-performance computation on spatially sparse data structures. ACM Transactions on Graphics (TOG), 38(6):201, 2019.
- [18] Yuanming Hu, Luke Anderson, Tzu-Mao Li, Qi Sun, Nathan Carr, Jonathan Ragan-Kelley, and Frédo Durand. Diffraichi: Differentiable programming for physical simulation. arXiv preprint arXiv:1910.00935, 2019.

- [19] Keenon Werling, Dalton Omens, Jeongseok Lee, Ioannis Exarchos, and C Karen Liu. Fast and featurecomplete differentiable physics for articulated rigid bodies with contact. arXiv preprint arXiv:2103.16021, 2021.
- [20] Jonas Degrave, Michiel Hermans, Joni Dambre, et al. A differentiable physics engine for deep learning in robotics. *Frontiers in neurorobotics*, 13:6, 2019.
- [21] Filipe de Avila Belbute-Peres, Kevin Smith, Kelsey Allen, Josh Tenenbaum, and J Zico Kolter. End-to-end differentiable physics for learning and control. *Advances in neural information processing systems*, 31: 7178–7189, 2018.
- [22] Paula Gradu, John Hallman, Daniel Suo, Alex Yu, Naman Agarwal, Udaya Ghai, Karan Singh, Cyril Zhang, Anirudha Majumdar, and Elad Hazan. Deluca–a differentiable control library: Environments, methods, and benchmarking. arXiv preprint arXiv:2102.09968, 2021.
- [23] Oriol Vinyals, Igor Babuschkin, Wojciech M Czarnecki, Michaël Mathieu, Andrew Dudzik, Junyoung Chung, David H Choi, Richard Powell, Timo Ewalds, Petko Georgiev, et al. Grandmaster level in starcraft ii using multi-agent reinforcement learning. *Nature*, 575(7782):350–354, 2019.
- [24] Max Jaderberg, Wojciech M Czarnecki, Iain Dunning, Luke Marris, Guy Lever, Antonio Garcia Castaneda, Charles Beattie, Neil C Rabinowitz, Ari S Morcos, Avraham Ruderman, et al. Human-level performance in 3d multiplayer games with population-based reinforcement learning. *Science*, 364(6443):859–865, 2019.
- [25] Christopher Berner, Greg Brockman, Brooke Chan, Vicki Cheung, Przemysław Dębiak, Christy Dennison, David Farhi, Quirin Fischer, Shariq Hashme, Chris Hesse, et al. Dota 2 with large scale deep reinforcement learning. arXiv preprint arXiv:1912.06680, 2019.
- [26] Justin Fu, Aviral Kumar, Ofir Nachum, George Tucker, and Sergey Levine. D4rl: Datasets for deep data-driven reinforcement learning. arXiv preprint arXiv:2004.07219, 2020.
- [27] Rishabh Agarwal, Dale Schuurmans, and Mohammad Norouzi. An optimistic perspective on offline reinforcement learning. In *International Conference on Machine Learning*, pages 104–114. PMLR, 2020.
- [28] Matt Hoffman, Bobak Shahriari, John Aslanides, Gabriel Barth-Maron, Feryal Behbahani, Tamara Norman, Abbas Abdolmaleki, Albin Cassirer, Fan Yang, Kate Baumli, et al. Acme: A research framework for distributed reinforcement learning. arXiv preprint arXiv:2006.00979, 2020.
- [29] Lasse Espeholt, Hubert Soyer, Remi Munos, Karen Simonyan, Vlad Mnih, Tom Ward, Yotam Doron, Vlad Firoiu, Tim Harley, Iain Dunning, et al. Impala: Scalable distributed deep-rl with importance weighted actor-learner architectures. In *International Conference on Machine Learning*, pages 1407–1416. PMLR, 2018.
- [30] Lasse Espeholt, Raphaël Marinier, Piotr Stanczyk, Ke Wang, and Marcin Michalski. Seed rl: Scalable and efficient deep-rl with accelerated central inference. *arXiv preprint arXiv:1910.06591*, 2019.
- [31] Michael Petrov, Szymon Sidor, Susan Zhang, Jakub Pachocki, PrzemysÅCaw DÄ ´ Zbiak, Filip Wol-´ ski, Christy Dennison, Henrique PondÃl', Greg Brockman, Jie Tang, David Farhi, Brooke Chan, and Jonathan Raiman. Openai rapid. URL https://openai.com/blog/openai-five/.
- [32] Tim Salimans, Jonathan Ho, Xi Chen, Szymon Sidor, and Ilya Sutskever. Evolution strategies as a scalable alternative to reinforcement learning. *arXiv preprint arXiv:1703.03864*, 2017.
- [33] Roy Featherstone. Rigid body dynamics algorithms. Springer, 2014.
- [34] Jonathan Heek, Anselm Levskaya, Avital Oliver, Marvin Ritter, Bertrand Rondepierre, Andreas Steiner, and Marc van Zee. Flax: A neural network library and ecosystem for JAX, 2020. URL http://github. com/google/flax.
- [35] URL https://github.com/google/brax/blob/main/brax/physics/system.py#L120.
- [36] URL https://github.com/google/brax/blob/main/notebooks/basics.ipynb.
- [37] URL https://github.com/google/brax/blob/main/brax/envs/ant.py#L94.
- [38] Marc A Toussaint, Kelsey Rebecca Allen, Kevin A Smith, and Joshua B Tenenbaum. Differentiable physics and stable modes for tool-use and manipulation planning. 2018.
- [39] Ronald J Williams and Jing Peng. An efficient gradient-based algorithm for on-line training of recurrent network trajectories. *Neural computation*, 2(4):490–501, 1990.

- [40] Luke Metz, Niru Maheswaranathan, Jeremy Nixon, Daniel Freeman, and Jascha Sohl-Dickstein. Understanding and correcting pathologies in the training of learned optimizers. In *International Conference on Machine Learning*, pages 4556–4565. PMLR, 2019.
- [41] URL https://github.com/google/brax/tree/main/datasets.
- [42] Tom Erez, Yuval Tassa, and Emanuel Todorov. Simulation tools for model-based robotics: Comparison of bullet, havok, mujoco, ode and physx. In 2015 IEEE international conference on robotics and automation (ICRA), pages 4397–4404. IEEE, 2015.
- [43] Joachim Baumgarte. Stabilization of constraints and integrals of motion in dynamical systems. Computer methods in applied mechanics and engineering, 1(1):1–16, 1972.
- [44] Todd Litman. Generated traffic and induced travel. Victoria Transport Policy Institute Canada, 2017.
- [45] URL https://cloud.google.com/blog/topics/inside-google-cloud/ announcing-round-the-clock-clean-energy-for-cloud.
- [46] Baohe Zhang, Raghu Rajan, Luis Pineda, Nathan Lambert, André Biedenkapp, Kurtland Chua, Frank Hutter, and Roberto Calandra. On the importance of hyperparameter optimization for model-based reinforcement learning. In *International Conference on Artificial Intelligence and Statistics*, pages 4015– 4023. PMLR, 2021.
- [47] URL https://github.com/openai/gym/issues/1541.
- [48] URL https://github.com/google/brax/blob/main/brax/physics/joints.py#L282.

A Appendix - Brax System Specification

In this section, we demonstrate how to construct a Brax scene using the ProtoBuf specification, as well as a short snippet constructing the same scene pythonically.

```
substeps: 1
dt: .01
gravity { z: -9.8 }
bodies {
 name: "Parent"
 frozen { position { x: 1 y: 1 z: 1 } rotation { x: 1 y: 1 z: 1 } }
 mass: 1
 inertia { x: 1 y: 1 z: 1 }
}
bodies {
 name: "Child"
 mass: 1
 inertia { x: 1 y: 1 z: 1 }
}
joints {
 name: "Joint"
 parent: "Parent"
 child: "Child"
 stiffness: 10000
 child_offset { z: 1 }
 angle_limit { min: -180 max: 180 }
}
```

```
import brax.physics.config_pb2 as config_pb2
simple_system = config_pb2.Config()
simple_system.dt = .01
simple_system.gravity.z = -9.8
parent_body = simple_system.bodies.add()
parent_body.name = "Parent"
parent_body.frozen.position.x, parent_body.frozen.position.y,
    parent_body.frozen.position.z = 1, 1, 1
parent_body.frozen.rotation.x, parent_body.frozen.rotation.y,
    parent_body.frozen.rotation.z = 1, 1, 1
parent_body.mass = 1
parent_body.inertia.x, parent_body.inertia.y, parent_body.inertia.z = 1, 1, 1
child_body = simple_system.bodies.add()
child_body.name="Child"
child_body.mass = 1
child_body.inertia.x, child_body.inertia.y, child_body.inertia.z = 1, 1, 1
joint = simple_system.joints.add()
joint.name="Joint"
joint.parent="Parent"
joint.child="Child"
joint.stiffness = 10000
joint.child_offset.z = 1
joint_limit = joint.angle_limit.add()
joint_limit.min = 180
joint_limit.max = 180
```

B Appendix - Grasp Trajectory

In this appendix we provide a figure depicting a performant policy for grasp.




Figure 6: Snapshots from the first 300 steps of a performant grasping policy, simulated and trained within Brax. The hand is able to pick up the ball and carry it to a series of red targets. Once the ball gets close to the red target, the red target is respawned at a different random location.

C Appendix - Hyperparameters for Figures

In this appendix, we detail hardware and hyperparameters used for all training curves in all figures.

Fig. 3: Hardware: 128 Core Intel Xeon Processor at 2.2 Ghz for running MuJoCo environment. 32 Core Intel Xeon Processor at 2.0 GhZ for running 32x-CPU curve. Standard PPO uses[28] and braxppo uses our repo.

Hyperparameters for "standard ppo": numsteps: 1000000 eval_every_steps: 10000 ppo_learning_rate: 3e-4 ppo_unroll_length: 16 batch_size: 2048 // 16 ppo_num_minibatches: 32 ppo_entropy_cost: 0.0 ppo_value_loss_coef: 0.25 ppo_num_epochs: 10 obs_normalization: True ppo_clip_value: False

Hyperparameters for braxppo: total_env_steps: 10000000 eval_frequency: 20 reward_scaling: 10 episode_length: 1000 normalize_observations: True action_repeat: 1 entropy_cost: 1e-3 learning_rate: 3e-4 discounting: 0.95 num_envs: 2048 unroll_length: 5 batch_size: 1024 num_minibatches: 16 num_update_epochs: 4

Fig. 4: Hardware: 32 Core Intel Xeon Processor at 2.2 Ghz for running environments. 2x2 TPUv2 for learning algorithm, using[28] SAC Hyperparameters for humanoid and ant: sac_learning_rate: 3e-4 sac_reward_scale: 0.1 min_replay_size: 10000 num_steps: 5000000 eval_every_steps: 10000 grad_updates_per_batch: 64

SAC Hyperparameters for halfcheetah: sac_learning_rate: 6e-4 sac_reward_scale: 10.0 min_replay_size: 10000 num_steps: 5000000 eval_every_steps: 10000 grad_updates_per_batch: 32 discount: .97

D Appendix - Hyperparameter Sweeps

In this appendix, we plot the top 20 performing training curves found in our exhaustive hyperparameter sweeps. The precise values of hyperparameters can be found in zipped, sorted json files **here**.

All plots were generated on a 1x1 TPUv2-i.e., the hardware available on Colab's free TPU tier.

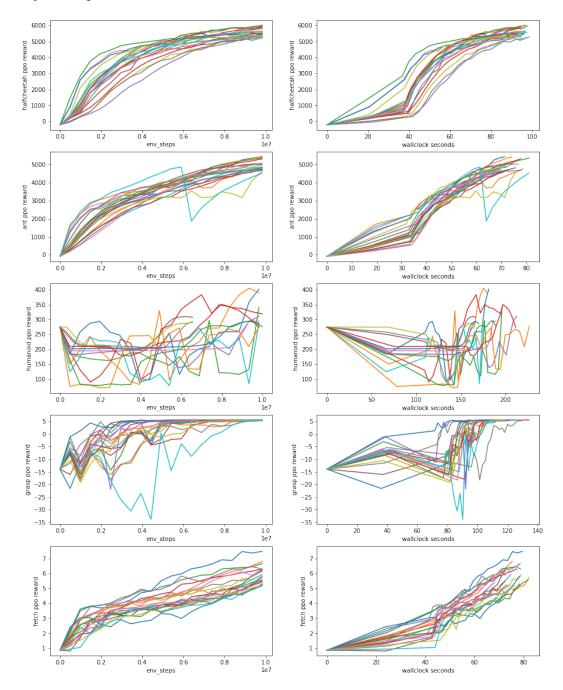


Figure 7: Reward curves for the 5 environments in this release over 10 million steps of braxppo training. Left column indicate reward versus number of steps, right column is the same data duplicated with wallclock time in seconds instead of steps. Note that grasp and humanoid do not find successful policies within 10 million steps.

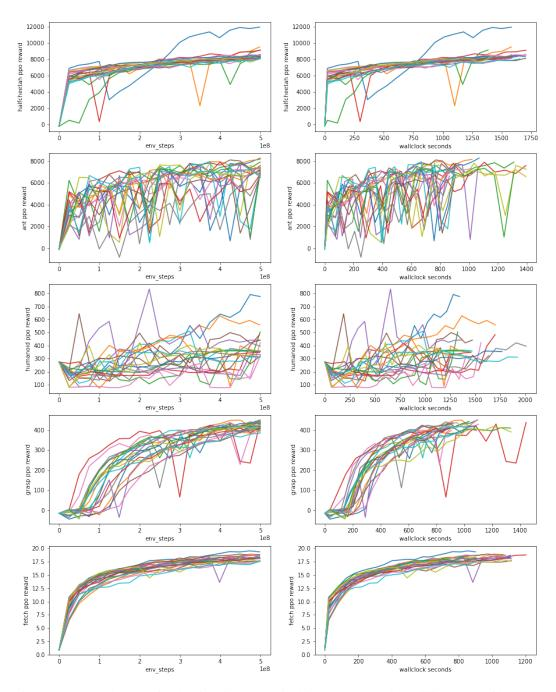


Figure 8: Reward curves for the 5 environments in this release over 500 million steps of braxppo training. Left column indicate reward versus number of steps, right column is the same data duplicated with wallclock time in seconds instead of steps. All policies but humanoid are solvable over this timescale with ppo.

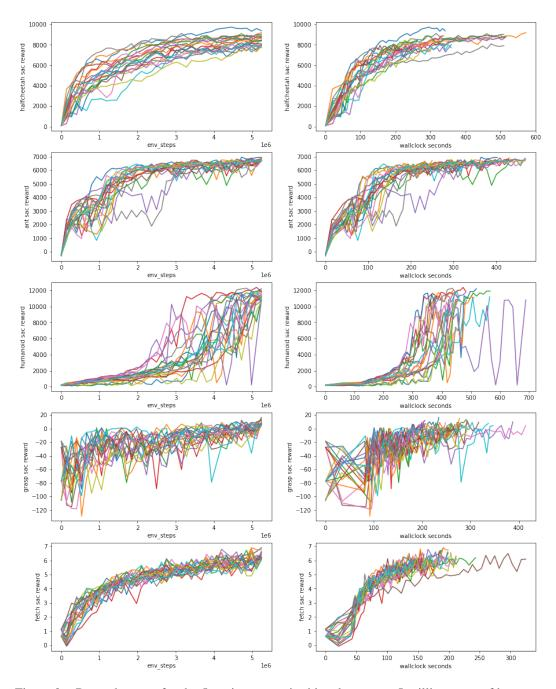


Figure 9: Reward curves for the 5 environments in this release over 5 million steps of brax-sac training. Left column indicate reward versus number of steps, right column is the same data duplicated with wallclock time in seconds instead of steps. Note that humanoid *is* solved via SAC, but here grasp is *not*.

E Appendix - Major Differences from Mujoco

In this appendix, we call out major differences between our implementations of halfcheetah, ant, and humanoid compared to the original MuJoCo-*-v2 envs. Over time, we will work to bring closer parity between our implementation and MuJoCo's, but we defer exhaustive analysis (e.g., trying to transfer policies between Brax and MuJoCo, sim2real style) to future work.

E.1 Halfcheetah

MuJoCo uses joints with the world to achieves 2d-planar motion. In contrast, Brax directly masks integration updates to rotational and translational motion so that the halfcheetah can only move in a plane, and only rotate around one axis. Mass, inertia, and actuator scales were chosen to be as close to MuJoCo's halfcheetah as possible. We speculate that the remaining performance difference in Fig. 4 come down to engine-specific differences of how we implement contact physics, as well as our specific actuation model. This environment is also known to be somewhat pathological[46], where the highest performing policies found in mujoco halfcheetah are physics-breaking, thus comparing extremely high performing policies (e.g., >10,000 score) between the two implementations is theoretically fraught, because it amounts to comparing ways in which the two engines break down.

Because the standard SAC hyperparameters we used in our ACME implementation have been aggressively optimized for the existing MuJoCo environments, it's also possible that we're simply in a poor hypervolume in hyperparameter space for our Brax search, though we did search fairly aggressively for performant hyperparameters. Regardless of the absolute magnitudes of the reward difference between the two implementations, both braxppo and braxsac find quite performant locomotive gaits. We will continue to reduce the performance disparity in future releases.

E.2 Ant

Brax's Ant has tuned mass, inertia, and actuator strengths. Brax's reward function ignores the contact cost (see[47]). Otherwise, this environment achieves the most qualitatively similar gaits between the two engines.

E.3 Humanoid

Besides the usual tuning of mass, inertia, and actuator strengths, humanoid's reward function is slightly modified. The regularization penalty for torquing joints is lower in our environment (.01 compared to MuJoCo's .1), and the reset condition for where the torso triggers a done is from .6 to 2.1 in Brax, compared with MuJoCos 1.0 and 2.0.

Additionally, we implement three-degree-of-freedom actuators slightly differently than MuJoCo. For more details, see our joints implementation[48].

F Appendix - License

Brax is released under an Apache License 2.0, and does not, to our knowledge, violate any copyrights. It will be hosted on github at https://github.com/google/brax.