Coronal Properties of Low-mass Population III Stars and the Radiative Feedback in the Early Universe

Haruka Washinoue^{1*} and Takeru K. Suzuki¹

¹ School of Arts and Sciences, University of Tokyo, 3-8-1, Komaba, Meguro, Tokyo 153-8902, Japan

Accepted XXX. Received YYY; in original form ZZZ

ABSTRACT

We systematically investigated the heating of coronal loops on metal-free stars with various stellar masses and magnetic fields by magnetohydrodynamic simulations. It is found that the coronal property is dependent on the coronal magnetic field strength B_c because it affects the difference of the nonlinearity of the Alfvénic waves. Weaker B_c leads to cooler and less dense coronae because most of the input waves dissipate in the lower atmosphere on account of the larger nonlinearity. Accordingly EUV and X-ray luminosities also correlate with B_c , while they are emitted in a wide range of the field strength. Finally we extend our results to evaluating the contribution from low-mass Population III coronae to the cosmic reionization. Within the limited range of our parameters on magnetic fields and loop lengths, the EUV and X-ray radiations give a weak impact on the ionization and heating of the gas at high redshifts. However, there still remains a possibility of the contribution to the reionization from energetic flares involving long magnetic loops.

Key words: (magnetohydrodynamics) MHD - cosmology: dark ages, reionization, first stars - stars: coronae - stars: low-mass

1 INTRODUCTION

Radiation from Population III (Pop III) stars are believed to play an important role in the cosmic reionization (Loeb & Barkana 2001; Wyithe & Loeb 2003; Sokasian et al. 2004; Wise & Abel 2008). When we discuss their radiative feedback, the stellar mass is a critical parameter that determines the radiation energy and spectrum. However, their initial mass function (IMF) has not been well understood yet.

Although the mass of Pop III stars was considered to be weighted on the more massive side with $\gtrsim 100 M_{\odot}$ (Abel et al. 2002; Omukai & Palla 2003; Yoshida et al. 2006; O'Shea & Norman 2007), it has been lately suggested to have a wide range of stellar masses (e.g., Hirano et al. 2014). In addition, recent numerical studies revealed that primordial protostellar disks often fragment into multiple small pieces by the gravitational instability (Clark et al. 2011; Greif et al. 2011; Machida & Doi 2013; Stacy et al. 2016; Susa 2019; Chiaki & Yoshida 2020), while the fate of these fragments are still under debate; on one hand, a fraction of them seem that they migrate inward by the efficient transport of the angular momentum and finally infall to the central protostar. On the other hand, other small fragments ejected out of the halo via many-body gravitational interactions and left as isolated low-mass stars. The formation and the existence of low-mass Pop III stars have not been concluded because the sufficient numerical resolutions are not achieved and there is no observational evidence.

There is also an indirect approach to obtain the constraints on the existence and abundance of low-mass Pop III stars through the search for them in the current universe (Hartwig et al. 2015; Ishiyama et al. 2016; Magg et al. 2019). These studies indicate that nondetection of low-mass Pop III stars so far means that the formation of such stars were highly suppressed in the early universe or they have been polluted by heavy elements during their lifetime. The effect of the metal pollution by the interstellar medium has been one of the important topics for the observation of Pop III survivors; some studies suggest that the metal accretion can be efficient (Komiya et al. 2015; Shen et al. 2017), while others claim that the stellar winds may prevent it except for large interstellar objects (Tanikawa et al. 2018) and the effect is almost negligible (Tanaka et al. 2017; Suzuki 2018).

In addition to the uncertainty of their existence and formation processes, there is little focus on the property of low-mass Pop III stars themselves. In particular the radiative properties are greatly different from those of the massive Pop III stars.

According to the stellar evolution calculations, zero-metal stars with $M_{\star} < 0.9 M_{\odot}$ have a convective envelope (Richard et al. 2002), where M_{\star} is the mass of a star. The different internal structure from massive stars gives different thermodynamical properties of the stellar atmosphere. It is widely discussed that the surface convective motions excite magnetohydrodynamic (MHD) waves and they transport the energy to the upper atmosphere to form the corona (Hollweg et al. 1982; Kudoh & Shibata 1999; Verdini et al. 2010; Matsumoto 2016; Sakaue & Shibata 2020; Van Doorsselaere et al. 2020). The hot plasma in the corona emits the ultraviolet and soft X-ray radiations mainly from the closed magnetic loops. In fact, coronal activities have been detected by the X-ray radiation from metal-poor stars as well as from the Sun (Fleming & Tagliaferri 1996; Ottmann et al. 1997).

The coronae of low-mass Pop III stars possibly give a significant contribution to the early cosmic reionization because they emit ionizing photons continuously for a sufficiently long duration due to the

^{*} E-mail: washi@ea.c.u-tokyo.ac.jp

long lifetime. Recently, the dependence of coronal property on stellar metallicity has been investigated by MHD simulations for the coronal heating in open magnetic flux tubes (Suzuki 2018) and closed magnetic loops (Washinoue & Suzuki 2019); both studies show that lower-metallicity stars give hotter and denser coronae because the radiative cooling is suppressed. It is also reported that zero-metal coronae emit strong UV and X-rays compared with the solar-metal coronae, which implies the importance of their radiative feedback at high-redshift.

However, it is still insufficient to understand the nature of metalfree coronae because no systematic survey has been conducted in a wide range of the parameters on magnetic flux tubes. The numerical studies of the solar coronal loops have in fact reported that the geometric and physical parameters such as loop length, expansion factor and magnetic field strength have a crucial effect on the coronal properties (Antolin et al. 2010; Dahlburg et al. 2018). In particular, modeling the low-mass metal-free stars have large uncertainties in their magnetic properties.

The coronal activity is strongly connected with the stellar magnetic environment which is generated by the dynamo action in the surface convective layer. The dynamo activity is positively correlated with stellar rotation (Brandenburg & Subramanian 2005; See et al. 2017). Although metallicity has a certain effect on the stellar dynamo (Karoff et al. 2018), there has been no robust relation established to describe the magnetic properties in zero/low-metal stars. Therefore we need to investigate the response of the coronal activities to various strengths and configurations of the magnetic field. We aim to understand systematic trends of low-mass Pop III stars with the magnetic properties and validate their radiative feedback in the early universe.

This paper has the following structure. In Section 2, we describe the models and settings of our simulations. In Section 3, we show the results about the dependence of the coronal properties on the magnetic field strengths and stellar masses. We discuss the results and the radiative feedback of low-mass Pop III stars in Section 4 and summarise the paper in Section 5.

2 SIMULATIONS

2.1 Settings

We carried out one-dimensional magnetohydrodynamic (MHD) simulations of the heating of coronal loops in metal-free stars. To find the systematic properties, we perform the simulations with stellar mass $M = 0.8, 0.7, 0.6, 0.5M_{\odot}$ and a wide range of the magnetic field strength.

The loop model and simulations are basically similar to those in Washinoue & Suzuki (2019); we consider a single magnetic flux tube that is anchored at the photosphere and take the coordinate *s* along the loop. We inject velocity perturbations δv in three directions from the footpoints to excite MHD waves.

It is assumed that the loop expands towards a higher altitude with an expansion factor, f(s):

$$f(s) = f_{\max} \times \frac{1}{2} [\tanh\{a(\frac{-|s|/R_{\star} + b}{h/R_{\star}} + \frac{\pi}{4})\} + 1], \tag{1}$$

where f_{max} is the value of f(s) at the loop top. R_{\star} is the stellar radius and *h* is the loop height. *a* is a constant for each flux tube and we assume a functional form of $a = -0.54h/10^4 + 0.6 \times \log_2(f_{\text{max}}/100) +$ 5.3, where we set b = 0.02. The magnetic field along the loop is described as $B_s = B_{\text{ph}}/f(s)$, where B_{ph} is the photospheric magnetic field strength.

We adopt the loop length $l = 8 \times 10^4$ km, which gives $h \simeq 2.5 \times 10^4$

km, for $M = 0.8M_{\odot}$. We note that these are roughly comparable to moderate-sized solar coronal loops. The loop lengths for different stellar masses are set to be proportional to the scale height $\propto a_{\rm ph}^2/g$ where $a_{\rm ph}$ and g are the sound speed and the gravitational acceleration at the photosphere, respectively (See Table 1).

We solved the ideal MHD equations including thermal conduction and radiative cooling as follows;

$$\frac{\partial \rho}{\partial t} + \nabla \cdot \rho \mathbf{v} = 0, \tag{2}$$

$$\rho \frac{\partial \boldsymbol{v}}{\partial t} = -\nabla \left(P + \frac{B^2}{8\pi} \right) + \frac{1}{4\pi} \left(\boldsymbol{B} \cdot \nabla \right) \boldsymbol{B} - \rho \left(\boldsymbol{v} \cdot \nabla \right) \boldsymbol{v} - \frac{\rho G M}{R^2} \hat{R}, \quad (3)$$

$$\frac{\partial \boldsymbol{B}}{\partial t} = \nabla \times (\boldsymbol{v} \times \boldsymbol{B}), \qquad (4)$$

$$\rho \frac{d}{dt} \left(e + \frac{v^2}{2} + \frac{B^2}{8\pi\rho} - \frac{GM}{R^2} \right) + \nabla \cdot \left[\left(P + \frac{B^2}{8\pi} \right) v - \frac{B}{4\pi} \left(B \cdot v \right) \right]$$
(5)
+ $\nabla \cdot F_c + q_R = 0$

and

$$P = \frac{\rho k_B T}{\mu m_u},\tag{6}$$

where G is the gravitational constant and R is the distance from the center of a star. e is the internal energy, which has the relation $e = \frac{P}{(\gamma-1)/\rho}$ where $\gamma = 5/3$. F_c is the thermal conductive flux which has the form $F_c = \kappa T^{5/2} \frac{\partial T}{\partial s}$, where κ is the Spitzer conductivity. μ is the mean molecular weight that we adopt $\mu = 0.6$ for fully ionized plasma, m_u is the atomic mass unit and k_B is the Boltzmann constant. Note that when we solve Equations (2)-(6), it is taken into account the following curvature effects using Equation (1);

$$\nabla \cdot \boldsymbol{X} = \frac{1}{f} \frac{\partial}{\partial s} f \boldsymbol{X}_s,\tag{7}$$

$$\nabla \times X = \frac{1}{\sqrt{f}} \frac{\partial}{\partial s} \sqrt{f} X_s, \tag{8}$$

where X and X_s are any vector and its s component.

 q_R is radiative cooling rate per volume. Since our simulations treat the wide range of atmospheric layers from the photosphere to the corona, we adopt different prescriptions for the chromosphere and the upper regions. In the chromosphere, we utilized the formulation by Suzuki (2018) which is extended from the empirical model for the solar atmosphere (Anderson & Athay 1989);

$$q_R = 4.5 \times 10^9 \rho (0.2 + 0.8 \frac{Z}{Z_{\odot}}) \text{ erg cm}^{-3} \text{s}^{-1}$$
 (9)

Equation (9) is derived based on the observation of the solar chromosphere; 80 % of the chromospheric emission is contributed from heavy elements.

In the optically thin region,

$$q_R = \Lambda n n_e \ \text{erg cm}^{-3} \text{s}^{-1}. \tag{10}$$

A is the cooling function, for which we adopt from Sutherland & Dopita (1993) for Z = 0. *n* and n_e are ion and electron number densities.

In addition, we define the cutoff temperature of radiative cooling,

$M[M_{\odot}]$	$R_{\star}[10^5 \text{km}]$	$T_{\rm eff}[K]$	$ ho_{\rm ph}[10^{-7}{\rm g/cm^3}]$	$B_{\rm ph*}[\rm kG]$	δv [km/s]	ω_{\max}^{-1} [s]	$\omega_{\min}^{-1}[s]$	<i>l</i> [10 ⁴ km]
0.8	5.33	6356	4.88	2.32	1.14	24	2100	8.00
0.7	4.29	5836	10.39	3.24	0.787	17	1600	5.42
0.6	3.51	5336	23.20	4.63	0.535	13	1200	3.87
0.5	2.92	4793	57.46	6.91	0.343	10	900	2.88

Table 1. Input parameters for our simulations. Each column presents stellar mass, stellar radius, effective temperature, photospheric density, standard magnetic field strength at the photosphere, magnitude of velocity perturbations, minimum and maximum periods for the δv injection and loop length.

 $T_{\rm off}$, such that $q_R = 0$ when $T < T_{\rm off}$. It controls a minimum temperature of the low atmosphere, $T_{\rm min}$. Although $T_{\rm min}$ is often lower than $T_{\rm off}$ because the adiabatic cooling works even when $q_{\rm R}$ is turned off, $T_{\rm min}$ is generally comparable to $T_{\rm off}$. A classical model of the solar chromosphere gives $T_{\rm min} \approx 4000$ K $\approx 0.7T_{\rm eff}$ (Vernazza et al. 1981). Because $T_{\rm min}$ for low-metallicity stars has not been specified in observations, we simply refer to this classical solar value to set $T_{\rm off} = 0.7T_{\rm eff}$.

We adopt the 2nd order Godunov method for compressible waves and the method of characteristics for incompressible waves (Stone & Norman 1992; Suzuki & Inutsuka 2005).

2.2 Input Parameters

2.2.1 Basic Stellar Parameters

The stellar parameters for metal-free stars with different masses are shown in Table 1. Stellar radius R_{\star} and effective temperature $T_{\rm eff}$ are adopted from stellar evolution calculations for Z = 0 and stellar age t = 5Gyr by Yi et al. (2001, 2003). The photospheric density, $\rho_{\rm ph}$, is derived by interpolating ATLAS model in Kurucz (1979) using M, R_{\star} and $T_{\rm eff}$.

The magnitude of velocity perturbation, δv , is determined by the surface convective flux; $\delta v \propto \rho_{\rm ph}^{-1/3} T_{\rm eff}^{4/3}$ (Stepien 1988). We injected δv with the power spectrum $P(\omega) \propto \omega^{-1}$, where ω is the frequency that has the range with $\omega_{\rm min} \leq \omega \leq \omega_{\rm max}$. $\omega_{\rm min,max}$ has different values for the stars with different masses that are proportional to $g/a_{\rm ph}$.

2.2.2 Magnetic Field

The magnetic activities in low-metallicity stars, not to mention metalfree stars, have large uncertainties because we have little information from observations. We therefore ran the simulations with various magnetic field strengths and investigate how the magnetic fields affect the coronal properties.

The photospheric magnetic field, B_{ph} , is generally determined by magnetic amplification in the convective envelope, which is more effective for faster rotators. It is difficult to specify B_{ph} for zero-metal stars, then we first set B_{ph*} as the standard value which satisfies the condition of equipartition at the photosphere $\frac{8\pi B_{ph*}^2}{P_0} = 1$, where P_0 is gas pressure at the photosphere. B_{ph*} for stars with different masses is shown in Table 1. To study the coronal properties under various magnetic environments, we carried out the simulations with the range of $B_{ph} = [\frac{1}{64}, \frac{1}{32}, \frac{1}{16}, \frac{1}{8}, \frac{1}{4}, \frac{1}{2}, 1, 2, 4, 8] \times B_{ph*}$.

The expansion factor of magnetic flux tubes is also an important parameter because it determines the magnetic field strength in the upper atmosphere. We vary f_{max} in the range of $100 \le f_{\text{max}} \le 3200$, where we increase the value by a factor of two up to $f_{\text{max}} = 400$, and then every 400 thereafter.

Once $B_{\rm ph}$ and $f_{\rm max}$ are fixed, magnetic field in the corona, $B_{\rm c} = B_{\rm ph}/f_{\rm max}$, is determined, which corresponds to the average strength of the open magnetic field regions. In this study, we mainly focus on the dependence of coronal properties on $B_{\rm c}$. The value of $B_{\rm c}$ is fixed by the combination of $B_{\rm ph}$ and $f_{\rm max}$. The range of $B_{\rm c}$ for each stellar mass is $4.5 \times 10^{-2} {\rm G} \le B_{\rm c} \le 23.2 {\rm ~G}$ for $M = 0.8 M_{\odot}$, $6.3 \times 10^{-2} {\rm G} \le B_{\rm c} \le 64.8 {\rm ~G}$ for $M = 0.7 M_{\odot}$, $6.0 \times 10^{-2} {\rm G} \le B_{\rm c} \le 55.8 {\rm ~G}$ for $M = 0.6 M_{\odot}$ and $9.0 \times 10^{-2} {\rm G} \le B_{\rm c} \le 69.1 {\rm ~G}$ for $M = 0.5 M_{\odot}$.

The grid length is set to resolve the shortest wavelength of the input waves by at least 10 grid points; the minimum grid length, Δs_{\min} , and the maximum grid length, Δs_{\max} , depend on B_{ph} , and the scale height and f_{\max} , respectively. They follow the relations below;

$$\Delta s_{\min} = \mathscr{A}R_* \left(\frac{B_{\rm ph}}{B_{\rm ph*}}\right),\tag{11}$$

$$\Delta s_{\max} = \mathscr{B}R_* \left(\frac{g}{a_{\rm ph}^2}\right) f_{\max}^{-1},\tag{12}$$

where $\mathcal{A} = 2.23 \times 10^{-5}$ and $\mathcal{B} = 8.0$ are constants. For instance, $\Delta s_{\min} \approx 12$ km and $\Delta s_{\max} \approx 180$ km for the case with $M = 0.8M_{\odot}$, $B_{\rm ph} = B_{\rm ph*}$ and $f_{\rm max} = 200$.

3 RESULTS

3.1 Time Evolution of the Loop Profiles

In our model, the initial cool gas with $T = T_{\text{eff}}$ is heated via the dissipation of Alfvén waves. In our simulations, the main channel of the wave dissipation is the nonlinear mode conversion from incompressible Alfvénic waves to compressible waves (Suzuki & Inutsuka 2005, 2006)). In addition, fast-mode MHD shocks, which is formed by the direct steepening of transverse (Alfvénic) waves (Hollweg 1982; Suzuki 2004), is another channel of the wave dissipation.

Figure 1 shows the time evolution of the loop profiles for the cases of $M = 0.8M_{\odot}$ and $B_c = 0.18, 2.9$ and 11.6 G. As can be seen from the figure, most of our simulations indicate that the simulated coronal loops undergo the dynamical evolution with intermittent rises and drops of the temperature (top panels). Such thermally non-equilibrium behaviors have been actually seen in observations (Auchère et al. 2014; Froment et al. 2015) as well as simulations (Müller et al. 2003, 2004; Antolin et al. 2010; Froment et al. 2018). However, the dynamical behavior in our simulations may be partially because of our limited treatment of the wave heating in 1D flux tubes (see Section 4.2).

The left panels in Figure 1 correspond to the case with weak $B_c = 0.18$ G. In this case, the corona in excess of $T = 10^6$ K is not

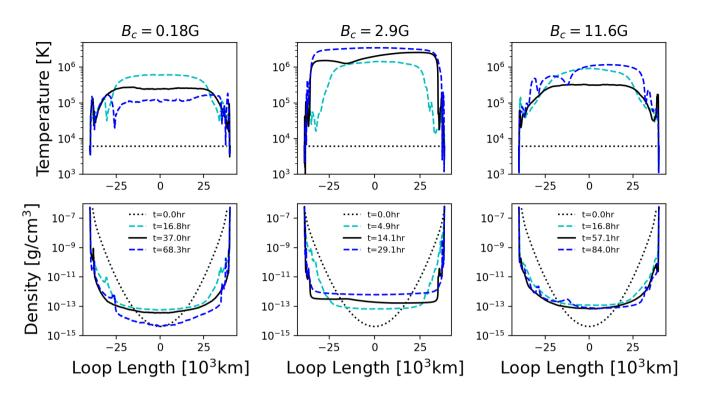


Figure 1. Dynamical evolution of the loop structures for the cases of $M = 0.8M_{\odot}$ and $B_c = 0.18$ G (left), 2.90 G (middle), and 11.6 G (right). The top and bottom panels show the temperature and density profiles. Line types correspond to different times that are shown in the bottom panels.

formed. It is only heated up to $T \sim (3-5) \times 10^5$ K and fluctuates below 10^6 K. Smaller B_c leads to the larger nonlinearity of Alfvénic waves $\propto \delta B/B_s$, which enhances the wave dissipation. Therefore, a larger fraction of the Alfvénic waves dissipate at the lower altitude where the density is higher and most input energy is lost through radiative cooling. In contrast, only a smaller fraction of the initial wave energy remains at higher altitudes, and therefore, the upper atmosphere is not heated up to the coronal temperature.

It is also useful to evaluate characteristic timescales. We define the heating timescale τ_{heat} as the travel time required for the Alfvén wave to damp the Poynting flux F_A by a factor of e:

$$\tau_{\text{heat}} = \frac{1}{v_{\text{A}}} \frac{ds}{d\ln F_{\text{A}}},\tag{13}$$

where we evaluate v_A and F_A at the loop top, which yields $\tau_{heat} = 250$ s for this case. The radiative cooling timescale is given by

$$\tau_{\rm cool} = \frac{\rho e}{n^2 \Lambda}.\tag{14}$$

We note that the dependence of τ_{cool} on *T* is different for different temperature ranges; for $T > 10^6$ K, $\Lambda \propto T^{1/2}$ so that $\tau_{cool} \propto T^{1/2}\rho^{-1}$. On the other hand, for $T < 10^6$ K, $\Lambda \propto T^{-1}$ in the case of zero metallicity (Sutherland & Dopita 1993; Washinoue & Suzuki 2019) and thus $\tau_{cool} \propto T^2\rho^{-1}$. For both temperature ranges, τ_{cool} increases with temperature so that the gas should be thermally unstable (Balbus 1995). However, for $T > 10^6$ K, the gas is not so unstable because the dependence on *T* is relatively weak and the thermal conduction $\propto T^{5/2}$ works to stabilize it. In contrast, for $T < 10^6$ K, the gas is quite unstable owing to the inefficient thermal conduction and strong dependence of τ_{cool} on *T*.

If we estimate τ_{cool} for the time-averaged values of $T = 2.5 \times 10^5 \text{K}$ and $\rho = 4 \times 10^{-14} \text{ g cm}^{-3}$ at the loop top, we obtain $\tau_{cool} = 180 \text{ s}$. The comparison between τ_{heat} and τ_{cool} indicates that the heating is dominated by the radiative cooling in the weak B_{c} case. Therefore, high-temperature corona is not formed in this case.

In the case of intermediate $B_c = 2.9$ G (the middle panels), the corona is rapidly heated up to $T = 10^6$ K and reaches $T \sim 3 \times 10^6$ K at t = 29.1hr. In this case, the wave nonlinearity, $\delta B/B_s$, is moderately smaller and a larger fraction of the input Alfvénic waves reach the corona to heat the gas. The heating timescale is $\tau_{heat} = 310$ s, which is consistent with the slower dissipation compared with the weak B_c case. The cooling timescale is $\tau_{cool} = 480$ s, where we use the time-averaged loop top values of $T = 2.2 \times 10^6$ K and $\rho = 2.0 \times 10^{-13}$ g cm⁻³. $\tau_{cool} \propto T^{1/2}$ is long enough owing to the high temperature, and consequently the cooling is dominated by the heating, $\tau_{cool} > \tau_{heat}$. Therefore, the loop profile is kept almost steady with time once the temperature is in the thermally stable region of $T > 10^6$ K.

The right panels show the case with strong $B_c = 11.6$ G. The corona is heated up to $T \sim 10^6$ K, however, it does not settle into the stable state. In this case, $\tau_{heat} = 440$ s and $\tau_{cool} = 310$ s using $T = 7 \times 10^5$ K and $\rho = 1.0 \times 10^{-13}$ g cm⁻³ for the time-averaged values. However, it is found that τ_{cool} fluctuates widely over time; the gas is efficiently heated at early time and it leads more chromospheric evaporation to increase the coronal density. Then, the cooling time drops to $\tau_{cool} \sim 1$ s and the denser gas suffers more effective radiative cooling so that the temperature drops to the thermally unstable range of $T \leq 5 \times 10^5$ K. As the loop structure collapses and the density also decreases, τ_{cool} increases to $\sim 10^3$ s and the corona is reheated to $T \sim 10^6$ K. The loop structure evolves dynamically with time in the temperature range 10^5 K $< T < 10^6$ K in a quasi-periodic manner.

The more dynamic nature of stronger B_c cases is also interpreted in terms of the intermittency of the wave heating. The heating in

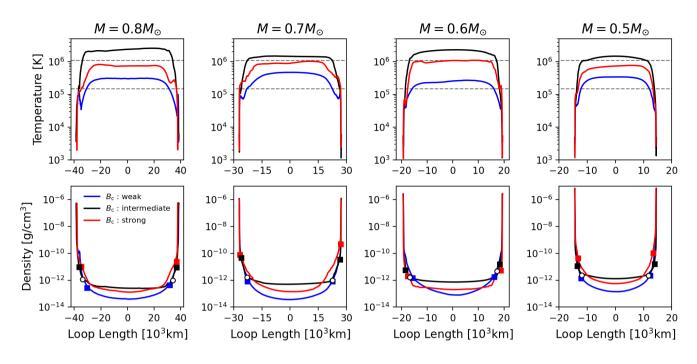


Figure 2. Comparison of the time-averaged temperature and density structures for different M and B_c . The line color indicates the different B_c ; weak (blue), intermediate (black) and strong (red) cases. The gray dashed lines in the upper panels denote $T = 1.5 \times 10^5$ K and $T = 1.1 \times 10^6$ K. The filled squares and open circles in the bottom panels correspond to the locations where $T = 1.5 \times 10^5$ K and 1.1×10^6 K, respectively.

Table 2. Parameter sets for the cases in Figure 2.

$M[M_\odot]$	$(B_{\rm ph}/B_{\rm ph*},B_{\rm c})$					
	weak	intermediate	strong			
0.8	(1/64, 0.18)	(1, 2.90)	(2, 11.6)			
0.7	(1/64, 0.25)	(1, 4.05)	(4, 32.4)			
0.6	(1/64, 0.36)	(2, 4.63)	(4, 23.2)			
0.5	(1/64, 0.54)	(2, 5.76)	(4, 23.0)			

the loops are done by shock waves that are nonlinearly excited from Alfvénic waves. The wavelength of the Alfvénic waves is longer for larger B_c owing to the faster Alfvén velocity, which also gives a longer spatial interval between neighboring shocks. The shock heating does not occur in a continuous manner but at localized regions in a stochastic manner in stronger B_c cases. Therefore the stable hot corona is hardly kept but the temperature goes up and down in a cyclic manner.

3.2 Dependence of Coronal Properties on B_c and M

To compare the average properties of loops with different B_c and M, we show the time-averaged distributions of temperature and density in Figure 2. The profiles for different B_c are displayed by different line colors in each panel; the blue, black and red lines correspond to weak (< 1 G), intermediate (\geq 1 G and \leq 10 G) and large (> 10 G) B_c , respectively. The parameter sets ($B_{\rm ph}/B_{\rm ph*}$, B_c) for the different cases are shown in Table 2.

The dependence on B_c show a similar tendency for different masses: the hottest and densest corona is obtained in the cases with the intermediate B_c . For the smaller B_c , the fast dissipation in the

lower atmosphere makes it difficult to form the hot corona. For the larger B_c , the higher density enhances the radiative cooling and the coronal temperature of $T > 10^6$ K is hard to be maintained for a long time. Thus, the loop dynamically evolves with time and the time-averaged temperature and density are lower than those of the intermediate cases. However, we note that the behavior of the cases with strong coronal field, $B_c > 10$ G may be modified if we consider additional heating processes, such as the turbulent cascade of Alfvénic waves, which is not taken into account in our simulations. We will discuss this issue in Section 4.2.

When we focus on the same line colors in each panel, it can be seen that the density is higher for lower-mass stars. The gas pressure at the photosphere is larger for lower-mass stars. In addition, the loop height, which is proportional to the pressure scale height (Section 2), is shorter for lower-mass stars. Therefore, the coronal density of lower-mass stars is higher even though the difference between the photospheric density and the coronal density is higher.

3.3 EUV and X-ray Luminosities

We estimated the radiative fluxes in extreme ultraviolet (EUV) and X-ray wavelengths to understand the correlation between the coronal magnetic field and the high-energy radiation. We here assume that the star is covered by the same simulated loops and calculate the luminosity L as follows;

$$L = \frac{1}{f_{\text{max}}} \times 4\pi R_{\star}^2 \int q_R f(s) ds.$$
⁽¹⁵⁾

We label $L_{\rm EUV}$ and $L_{\rm X}$ for L in the temperature ranges of $1.5 \times 10^5 \text{K} \le T \le 1.1 \times 10^6 \text{K}$ and $T > 1.1 \times 10^6 \text{K}$, respectively. We note that $T = 1.5 \times 10^5 \text{K}$ and $= 1.1 \times 10^6 \text{K}$ respectively correspond to 13.6 eV and 0.1 keV.

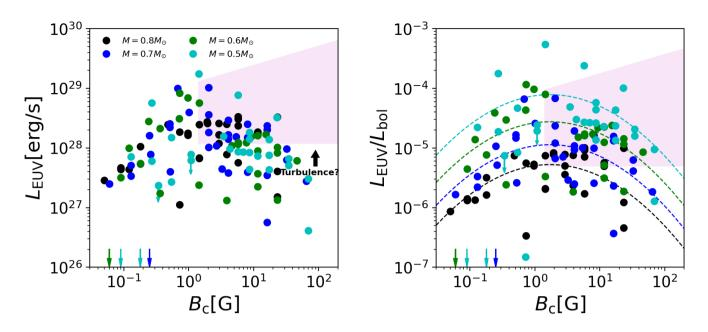


Figure 3. Left panel: EUV luminosity L_{EUV} with B_c . Colors of the points show the different stellar masses. The points with arrow are the upper limits. The cases that give low L_{EUV} outside the vertical range are indicated by single arrows at the bottom side of the panel. The pink shaded region is a speculated tendency if the turbulent heating process is active (see text). Right panel: L_{EUV}/L_{bol} with B_c . The points are plotted in the same manner as in the left panel. The dashed lines are the fitted curves of Equation (16).

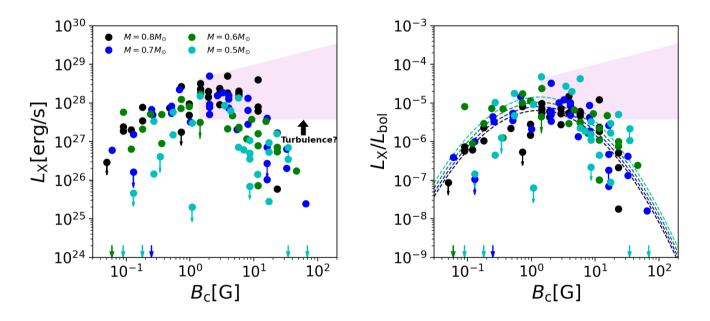
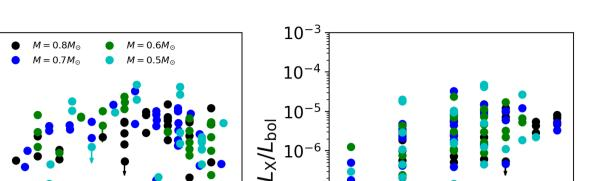


Figure 4. Same as Figure 3, but for L_X . The dashed lines in the right panel are the fitted curves of Equation (17)

The left panel of Figure 3 shows the time-averaged EUV luminosities $L_{\rm EUV}$ of all the simulated data against $B_{\rm c}$. We note that multiple cases with different sets of the input parameters of $B_{\rm ph}$ and $f_{\rm max}$ (Section 2.2.2) give the same $B_{\rm c}$ for each M. $L_{\rm EUV}$ is peaked around $B \approx$ a few G, which is consistent with Figure 2 and the discussion in Section 3.2; the cases with intermediate $B_{\rm c} = 2 - 6$ G give the hot and dense coronae. Toward weaker $B_{\rm c} < 1$ G and stronger $B_{\rm c} > 10$ G, $L_{\rm EUV}$ gradually decreases. In the top panels of Figure 2, the horizontal dashed lines indicate $T = 1.5 \times 10^5$ K and $T = 1.1 \times 10^6$ K, and we define that the EUV radiations are from the plasma between these temperatures. The filled boxes and the open circles in the bottom panels point the location of these temperatures. Figure 2 illustrates that, although the hot corona is not formed in small and large B_c cases, EUV radiations are emitted from broad regions of the loops in these cases.

Some cases occasionally emit quite strong radiation although the average temperature around the loop top is low $\leq 5 \times 10^5$ K. We show the upper limits of these cases in the circles with arrows in Figure 3.



10

 10^{-7}

 10^{-8}

 10^{-9}

200

Figure 5. L_X/L_{bol} with B_{ph} (left panel) and f_{max} (right panel).

Some simulated cases with weak B_c give quite small L_{EUV} , which is below the displayed range of $L_{\rm EUV} \ge 10^{26} {\rm erg s}^{-1}$. These cases, which are indicated by the single arrows in the bottom left side of the panel, imply that there is a condition for the coronal magnetic field strength to emit sufficiently large $L_{\rm EUV}$.

0.1

1.0

B_{ph}[kG]

10.0

 10^{-}

 10^{-4}

 10^{-5}

 10^{-6}

 10^{-7}

 10^{-8}

 10^{-9}

Lx/Lbol

The right panel of Figure 3 shows the EUV luminosity normalised by the bolometric luminosity, L_{EUV}/L_{bol} , with B_c . We derived L_{bol} from $L_{\rm bol} = 4\pi R_{\star}^2 \sigma T_{\rm eff}^4$, where σ is the Stefan-Boltzmann constant and we use the values of R_{\star} and $T_{\rm eff}$ from Table 1. In this panel, the dependence on stellar mass is clearly visible; lower-mass stars give higher $L_{\rm EUV}/L_{\rm bol}$ because the gas density in the loops are higher. The peak value, $L_{\rm EUV}/L_{\rm bol} > 10^{-4}$ for $M = 0.5 M_{\odot}$, while $L_{\rm EUV}/L_{\rm bol} \sim 8 \times 10^{-6}$ for $M = 0.8 M_{\odot}$.

Figure 4 shows the time-averaged X-ray luminosities L_X and $L_{\rm X}/L_{\rm bol}$ with $B_{\rm c}$. The trend is almost similar to that of $L_{\rm EUV}$, while it has a strong dependence on B_c compared with L_{EUV} . L_X decreases toward both weaker and stronger sides of B_c . In the weak B_c , the X-ray corona with $T \ge 1.1 \times 10^6$ K is hardly heated up (Figures 1 & 2). In the strong B_c , on the other hand, although the X-ray corona is formed transiently, the temperature drops in a quasi-periodic manner. Therefore, the time-averaged L_X is lower than those of intermediate $B_{\rm c}$ cases.

 $L_{\rm X}/L_{\rm bol}$ is higher for lower mass as with $L_{\rm EUV}/L_{\rm bol}$. At the peak, $L_{\rm X}/L_{\rm bol} \sim 5 \times 10^{-5}$ for $M = 0.5 M_{\odot}$, while $L_{\rm X}/L_{\rm bol} \sim 10^{-5}$ for $M = 0.8 M_{\odot}$. Some cases with $M \ge 0.7 M_{\odot}$ emit strong X-rays, $L_{\rm X}/L_{\rm bol} \gtrsim L_{\rm EUV}/L$ bol.

We additionally show the dependence of L_X/L_{bol} on the other magnetic parameters of B_{ph} and f_{max} , in Figure 5. It can be seen that both are related to L_X/L_{bol} ; the value of L_X/L_{bol} tends to decrease at smaller and larger sides of B_{ph} and f_{max} . However, the scatters on the same $B_{\rm ph}$ or $f_{\rm max}$ are larger than those on the same $B_{\rm c}$ (Figure 4). Therefore, the dependence on $B_{\rm ph}$ and $f_{\rm max}$ is relatively weak, which indicates that B_c is a critical parameter that determines the radiative property of metal-free coronae.

Finally, we fitted the dependence of $L_{\rm EUV}/L_{\rm bol}$ and $L_{\rm X}/L_{\rm bol}$ on

 $B_{\rm c};$

$$\log\left(\frac{L_{\rm EUV}}{L_{\rm bol}}\right) = -5.85 - 5.75\log\left(\frac{M}{M_{\odot}}\right) -0.33(\log B_{\rm c})^2 + 0.16\log B_{\rm c},$$
(16)

800

*f*_{max}

1600 3200

400

$$\log\left(\frac{L_{\rm X}}{L_{\rm bol}}\right) = -5.37 - 1.72\log\left(\frac{M}{M_{\odot}}\right) -0.82(\log B_{\rm c})^2 + 0.20\log B_{\rm c},$$
(17)

where M is the stellar mass. The dashed lines in the right panels of Figures 3 and 4 indicate the fitted curves for the different masses. L is scattered on the same B_c because of the difference of the field strength, B_{ph} , at the photosphere, however, the fitting formulae using only B_c roughly explain the tendency. Again, we mention that the coronal properties at $B_c > 10$ G may be modified when other heating processes are taken into account. Therefore, the trends of L in the strong B_c are not definite, which will be discussed in the next section.

4 DISCUSSION

4.1 Active Young Stars

Low-mass main sequence stars with surface convection show a large variety of magnetic activity involving coronae and flares. Young solar-type stars generally exhibit brighter and hotter X-ray emissions (Güdel et al. 1997; Ribas et al. 2005). For example, EK Dra (HD129333) is a young solar analogue with age ≤ 0.1 Gyr and gives the X-ray luminocity, $L_{\rm X} \simeq 10^{30} {\rm erg \ s^{-1}}$, or $\log(L_{\rm X}/L_{\rm bol}) \simeq -3.6$, which are about 10³ times more luminous than those of the Sun (Güdel et al. 1995; Telleschi et al. 2005).

The X-ray luminosity is correlated with stellar rotation period (Pallavicini et al. 1981; Pizzolato et al. 2003; Wright et al. 2011), which generally decreases with the stellar age (e.g., Skumanich 1972). The solar-type stars follow the relation, $L_X \approx (3 \pm 1) \times$

 $10^{28}t^{-1.5\pm0.3}$ erg/s, where *t* is the stellar age in Gyr with a saturated luminosity $L_X \leq 4 \times 10^{30}$ erg/s (Güdel 2007). The strong X-rays from these (near) saturated stars probably originate from explosive flares that involve large loops (Shibata & Yokoyama 1999), in addition to the steady quiet corona as modeled in the present paper. Indeed, a large flaring loop whose height is approximately the stellar diameter has been directly observed in the Algol system (Peterson et al. 2010).

In our calculations, we fix the loop length for each stellar mass (Table 1) by extrapolating that of typical solar coronal loops. Also, our model cannot treat magnetic reconnection that is believed to trigger flares (Tsuneta 1996; Shibata 1999; Takasao et al. 2012). In more realistic treatments, L_X from low-mass Pop III stars is expected to show a larger variety. In addition, observational analysis with the large number of samples reports that the stellar spin evolution depends on metallicity and lower-metallicity stars rotate faster on average than higher-metallicity stars (Amard et al. 2020). It supports that young low-mass Pop III stars have a potential to emit much brighter X-rays for a long duration than the simulated values shown in the previous section.

4.2 Process of Wave Dissipation

In our simulations Alfvénic waves dissipate only by the excitation of compressible-mode waves, which is one of the limitations of our one dimensional treatment. In reality, however, other processes of the wave dissipation are also expected to play a role in the heating of the plasma, such as Alfvénic turbulence (Matthaeus et al. 1999; Cranmer et al. 2007; Shoda et al. 2019), phase mixing (Heyvaerts & Priest 1983; Ofman & Aschwanden 2002; Matsumoto & Suzuki 2012), and resonant absorption (Ionson 1978; Antolin et al. 2015). In order to incorporate these processes we have to handle 2D/3D simulations or adopt additional models, which we plan to study in our future work.

We here discuss Alfvén wave turbulence, which is one of the reliable mechanisms that heat up the corona. Upgoing Alfvénic waves interact with reflected backward propagating waves, which triggers cascading Alfvén wave turbulence. This is an efficient mechanism of the dissipation of Alfvénic waves. Recent studies report that both the shock and turbulent heating processes are essential in driving the solar wind (Cranmer et al. 2007; Matsumoto & Suzuki 2014; Shoda et al. 2018; Matsumoto 2020) and coronal loops (Matsumoto 2016); the shock heating is dominant in the lower atmosphere, while the turbulent heating is dominant above the transition region.

In our simulation with $B_c > 10$ G, a larger fraction of the input energy of the Alfvénic waves travels into the upper atmosphere owing to the smaller nonlinearity $\delta B/B_s$. Therefore, the hot and dense corona is expected to be maintained in the cases with larger $B_c > 10$ G by the contribution from the turbulent cascade of the Alfvénic waves; we might underestimate L_{EUV} and L_X at $B_c > 10$ G. In contrast, the trend in the regime of $B_c < 1$ G would not be affected, even if the turbulent heating was active, because most of the input Alfvénic waves are damped before reaching the upper atmosphere. To summarise, we speculate that L does not decrease at $B_c < 10G$ and it may be flat or possibly increases as presented by the pink shaded regions in Figure 3 and 4. It is required to incorporate the turbulent heating process to verify the tendency for our future work.

4.3 Treatment of Chromosphere

The chromosphere is an interface that transfers the energy from the photosphere to the corona. The temperature in the chromosphere de-

termines the distribution of the density, which controls the propagation and dissipation of waves. The thermal properties of the chromosphere affects the heating of the upper layers. We adopt the simplified treatment for the radiative cooling in the chromosphere of metal-free stars (Equation (9)). The cooling rate is a simple extension from the solar value (Anderson & Athay 1989), which is modeled by the empirical temperature profile of the VAL model C under the assumption of the static chromosphere with spatially uniform radiative emissions (Vernazza et al. 1981). However, the solar chromosphere has been known to be quite dynamic (Katsukawa et al. 2007; De Pontieu et al. 2014; Skogsrud et al. 2015) and the local thermodynamic equilibrium (LTE) is not satisfied in general. In such circumstances, it is required to solve radiative transfer and detailed rate equations in time-dependently to determine the radiative cooling rate.

The dynamic chromosphere has been studied by theoretical models and numerical simulations (Carlsson & Stein 2002; Rammacher & Ulmschneider 2003) and it is claimed that dynamic models show quite different radiative properties from a static model (Carlsson & Stein 2002). Carlsson & Leenaarts (2012) introduced an approximated recipe to estimate the chromospheric emission from their radiative transfer calculation. A future direction for our study is to extend their recipe to chromosphers with different metallicities.

The cutoff temperature of the radiative cooling, $T_{\rm off} = 0.7 \times T_{\rm eff}$, is also an important parameter because it controls the minimum temperature of the atmosphere. Smaller $T_{\rm min}$ leads to the more rapid decrease of the density, which enhances the reflection of Alfvénic waves. The modified treatment may give better understandings of $T_{\rm min}$.

We additionally mention the effect of the magnetic diffusion. The chromosphre is partially ionized and the collision between neutrals and charged particles causes the ambipolar diffusion. It facilitates damping the Alfvénic waves and heating the gas particularly in the upper chromosphere (Singh et al. 2011; Khomenko & Collados 2012; Martínez-Sykora et al. 2017). The ambipolar diffusivity is described as $\eta_{\text{ambi}} = (|B|\rho_n/\rho)^2/\rho_i v_{in}$, where ρ_n, ρ_i, ρ and v_{in} are neutral density, ion density, total density and ion-neutral collision frequency (Martínez-Sykora et al. 2015). Although recent numerical simulations of the solar atmosphere indicate that ambipolar diffusion has a small effect on the chromospheric heating compared with the shock heating which is resulted from the nonlinear mode coupling (Arber et al. 2016; Brady & Arber 2016), it may be important under the metal-deficient environment; the metal-free condition lowers ρ_i because of the lack of the ionization sources and raises η_{ambi} . Therefore, the effect of amibipolar diffusion would be large and needs to be added in the induction equation for proper modeling of metal-free chromospheres.

4.4 Radiative Feedback by Low-mass Pop III Coronae

The role of low-mass Pop III stars has not been investigated in detail in the context of the cosmic reionization to date, partly because the existence of low-mass Pop III stars is unclear and the high-energy radiation from them is quite uncertain. In this subsection, we discuss the effect of the EUV and X-ray radiations from low-mass Pop III stars on the cosmic reionization in comparison to other ionizing sources.

One of the unique characteristics of low-mass Pop III stars is that they also emit soft X-rays, in addition to the EUV radiation. Our simulations show that their X-ray luminosity is roughly comparable to the EUV luminosity (Section 3.3), which is in distinctive contrast to massive metal-free stars. The X-ray photons also play a role in partially ionizing the neutral gas. Previous studies report that the X- ray sources can contribute a few per cent of the ionization (Oh 2001; Mirabel et al. 2011). Furthermore they can heat up intergalactic medium (IGM hereafter) in a more spatially uniform manner due to their long mean path (Madau et al. 2004; Ricotti & Ostriker 2004; McQuinn 2012). X-ray binaries (XRBs) and mini quasars have been considered to be likely sources of the X-ray reionization. In addition to these candidates, we consider whether the X-rays from low-mass Pop III stars can contribute to the process of the reionization.

We estimate the X-ray luminosity per unit star-formation rate (SFR) to directly compare to previous works that discuss other X-ray sources. We define the total X-ray emission from low-mass Pop III stars per galaxy as follows;

$$L_{\rm X,gal} = N \times L_{\rm X},\tag{18}$$

where *N* is the number of low-mass Pop III stars in a galaxy and L_X is the typical X-ray luminosity of a single star. We adopt $L_X = 1.0 \times 10^{28}$ erg/s as the typical luminosity for $B_c \sim (2-6)$ G that gives the peak in Figure 4.

For estimating N in Equation (18), we have to put extra assumptions about the formation of the Pop III stars, which are quite uncertain. Assuming the mass fraction f_{cor} of the stars with corona whose luminosity is $\approx L_X$, we obtain

$$N = 2.5 \times 10^8 \left(\frac{\text{SFR}}{1M_{\odot} \text{yr}^{-1}}\right) \left(\frac{f_{\text{cor}}}{0.3}\right) \times \left(\frac{M}{0.6M_{\odot}}\right)^{-1} \left(\frac{\tau}{0.5 \text{Gyr}}\right), \quad (19)$$

where $\tau = 0.5$ Gyr is the typical duration of the cosmic reionization (Fan et al. 2006); we adopt a possible upper limit for the choice of τ as the duration of Pop III star formation throughout the reionization. In the later time of the duration of $\tau = 0.5$ Gyr, second-generation lowmass Pop II stars contribute to the reionization in addition to the Pop III component. Our previous works show that the X-ray luminosity from coronae with $Z \le 10^{-3} Z_{\odot}$ is comparable to that with Z = 0(Suzuki 2018; Washinoue & Suzuki 2019). Therefore, $\tau = 0.5$ Gyr is a reasonable estimate. We assume that all the Pop III stars with $0.3M_{\odot} < M < 0.9M_{\odot}$ emit $L_{\rm X} = 1.0 \times 10^{28} {\rm erg s}^{-1}$. We adopt the normalization, $f_{cor} = 0.3$, from the Kroupa IMF (Kroupa 2001; Weidner & Kroupa 2004). $0.6M_{\odot}$ in Equation (19) is chosen as the median stellar mass in this range. In addition, SFR is here assumed to be $1M_{\odot}$ yr⁻¹ per galaxy during τ . We note that SFR and the mass fraction we used are those in the local universe for simplicity because there are little constraints on the formation of low-mass Pop III stars. Therefore, f_{cor} should be smaller if the Pop III IMF has a top-heavy shape (e.g., Bromm & Larson 2004), and accordingly the value of SFR would be suppressed.

We then obtain the ratio of X-ray emission to the SFR,

$$\frac{L_{\rm X,gal}}{\rm SFR} = 2.5 \times 10^{36} \left(\frac{L_{\rm X}}{10^{28} \rm erg \ s^{-1}} \right) \rm erg/s \left(M_{\odot} \rm yr^{-1} \right).$$
(20)

Referred to previous studies, the expected ratio for the HMXBs is ~ $10^{40} f_X \text{erg/s}(M_{\odot} \text{yr}^{-1})$ (Furlanetto 2006; Fragos et al. 2013), where f_X is the X-ray efficiency and its standard value is $f_X = 1$. This relation is based on the observation of nearby galaxies and we here assume that it can be extrapolated to higher redshifts. However, f_X in higher redshifts is still under investigation and it is sometimes considered to be higher values (Mesinger et al. 2013; Xu et al. 2014). In addition, the average contribution from mini-quasars is about 10% of that from XRBs, ~ $10^{39} f_X \text{ erg s}^{-1}$ (Fialkov et al. 2014). If we adopt the normalized value, $L_X = 10^{28} \text{erg s}^{-1}$, based on our results, the contribution from the low-mass Pop III stars is negligible in comparison to those from XRBs and mini-quasars.

Next, we evaluate the effect on IGM heating by the soft X-rays.

We first consider the energy conservation in the expanding universe;

$$\frac{dT_{\rm K}}{dt} = -2H(z)T_{\rm K} + \sum_{i} \frac{2}{3} \frac{\epsilon_i}{k_{\rm B}n_{\rm H}},\tag{21}$$

where $T_{\rm K}$ is the kinetic temperature of the gas and $n_{\rm H}$ is the number density of neutral hydrogen. H(z) is the Hubble parameter and ϵ_i is the energy injected to the IGM through process *i*. We here focus on X-ray heating by low-mass stars and describe the energy as follows;

$$\epsilon_X = 2.5 \times 10^{36} f_{\text{heat}} \dot{\rho}_{\text{SFR}} \text{ erg cm}^{-3} s^{-1},$$
 (22)

where we adopt the L_X -SFR relation from Equation (20). f_{heat} is the fraction of the X-ray energy that is used to heat the IGM. The value of f_{heat} depends on the ionized fraction of the gas and the X-ray photon energy and we adopt $f_{heat} = 0.25$, which is slightly higher than that of other X-ray sources owing to the softer spectra of low-mass stars (Ricotti et al. 2002; Furlanetto & Stoever 2010). $\dot{\rho}_{SFR}$ is the star formation rate density and we use $\dot{\rho}_{SFR} = 10^{-2} M_{\odot} \text{yr}^{-1} \text{Mpc}^{-3}$ at z = 9 from the parameterized model of the evolving $\dot{\rho}_{SFR}$ in Robertson et al. (2015). Then, the contribution to the gas temperature due to X-ray heating is

$$\Delta T_{\rm K} = \frac{2}{3} \frac{\epsilon_{\rm X}}{k_{\rm B} n_{\rm H} H(z)}$$

$$\approx 1.4 \times 10^{-1} \left(\frac{f_{\rm heat}}{0.25}\right) \left(\frac{\dot{\rho}_{\rm SFR}}{10^{-2} M_{\odot} {\rm yr}^{-1} {\rm Mpc}^{-3}}\right) \left(\frac{1+z}{10}\right) {\rm K},$$
(23)

which is below the cosmic microwave background temperature $T_{\text{CMB}} = 2.73(1 + z)$ K.

Therefore, if we take our simulations at face value, the low-mass Pop III stars do not make a critical contribution to the IGM heating. However, we mention a possibility that they produce stronger radiation which is not considered in our simulations. As we noted in Section 4.1, young solar-type stars are magnetically active and emit strong X-rays. The low-mass Pop III stars that could contribute to the reionization should be inevitably young ones so that it is important to take their property into account. While the saturated X-ray luminosity, $L_X \approx 4 \times 10^{30}$ erg/s, of solar-type stars is 400 times larger than our results $L_X \approx 10^{28}$ erg/s, such strong emission would be also possible for Pop III stars with long loops and strong magnetic environment. If L_X of young Pop III stars is comparable to the saturated luminosity of solar-type stars, Equation (20) then yields $L_{X,gal}/SFR \approx 1.0 \times 10^{39}$ erg/s ($M_{\odot}yr^{-1}$).

In addition, we showed that the X-ray radiation from moderatesized loops are stronger for smaller metallicity (Washinoue & Suzuki 2019). Therefore, the saturated luminosity of low-mass Pop III stars is possible to exceed $L_X \ge 4 \times 10^{30}$ erg/s. Accordingly, $L_{X,gal}/SFR$ would be even larger than the above value and it could be comparable to that of other X-ray objects. It also provides a larger effect on the IGM heating; the gas temperature from the X-ray heating could be more than $\Delta T_{\rm K} \approx 50$ K, which exceeds the CMB temperature at high redshifts. While the heating by other sources such as HMXBs is still more effective (e.g., ~ $10^3 f_X \frac{1+z}{10}$ K in Furlanetto (2006)), lowmass stars may have a role to promote the preheating due to their softer energy spectra and bring forward the moment of the heating transition at which $T_{gas} = T_{CMB}$ to appear in the 21cm signals. Given the strong X-ray activities which we have not considered in this study, low-mass Pop III stars could be a reasonable contributor to the cosmic reionization. To examine the coronal properties of young Pop III stars, we plan to perform the simulations with strong magnetic fields and long loops for our future work.

The low-mass Pop III stars with the simulated masses emit the EUV (≥ 13.6 eV) radiation with $L_{EUV} \sim 10^{28}$ erg/s in a wide range of B_c (Figure 3). On the other hand, the massive metal-free stars have

the effective temperature $T_{\rm eff} \sim 10^5$ K which has a weak dependence on stellar mass (Schaerer 2002; Bromm et al. 2001) and emit a large amount of ionizing radiation. For instance, the stars with $M_{\star} =$ $120M_{\odot}$ emit 1.4×10^{50} hydrogen ionizing photons per second during their lifetime $\tau_{\rm life} = 2.5$ Myr (Schaerer 2002). Assuming that all the photons have an energy of $hv \sim 13.6$ eV, the emission from a massive Pop III star roughly corresponds to $L_{\rm EUV} \approx 10^{39}$ erg/s which is much larger than the typical $L_{\rm EUV}$ from a low-mass star; we here note that, since the EUV radiation from low-mass stars is weighted on the higher-energy side than that from massive stars, the efficiency of the ionization is higher owing to multiple times of ionization by an ionizing photon.

We next estimate how much gas the emitted EUV photons from low-mass Pop III stars can ionize. We determine the Strömgren radius with the expected number of EUV photons N_{EUV} as follows;

$$R_{\rm s} = \left(\frac{3N_{\rm EUV}}{4\pi\alpha}\right)^{1/3} n_e^{-2/3},$$
(24)

where $\alpha = 2.6 \times 10^{-13} \text{ cm}^3 \text{s}^{-1}$ is the hydrogen recombination coefficient at $T = 10^4$ K. Using our typical results of $L_{\text{EUV}} \sim 10^{28}$ erg/s and assuming that all the photons have the same energy of $h\nu = 13.6$ eV,

$$R_{\rm s} = 7.5 \times 10^{16} {\rm cm} \left(\frac{N_{\rm EUV}}{4.6 \times 10^{38} s^{-1}} \right)^{1/3} \left(\frac{n_e}{1 {\rm cm}^{-3}} \right)^{-2/3}.$$
 (25)

Incidentally, a similar calculation with a massive star ($N_{\rm EUV} = 1.4 \times 10^{59}$ /s) gives $R_{\rm s} \approx 5.0 \times 10^{20}$ cm. Because the radiation from a low-mass Pop III star is much smaller than that from a higher-mass counterpart, the ionized region produced by a single stars is also small.

Finally, we estimate the total contribution of low-mass Pop III stars to the cosmic reionization. We can determine the total mass of the ionized region in a galaxy using Equation (19) and (25);

$$M_{\rm ion} = \frac{4}{3} \pi R_{\rm s}^3 n_{\rm p} m_{\rm p} N$$

= $3.75 \times 10^2 M_{\odot} \left(\frac{n_{\rm p}}{1 \,{\rm cm}^{-3}} \right) \left(\frac{N}{2.5 \times 10^8} \right),$ (26)

where n_p and m_p are the proton number density and mass. If we consider the ionized fraction inside a Milky Way-like galaxy, the ionized mass by low-mass stars accounts for only ~ $10^{-9}-10^{-8}$ of the total baryon mass of a galaxy ~ $(0.8-1)\times10^{11} M_{\odot}$ (Bland-Hawthorn & Gerhard 2016), while for massive stars $M_{\rm ion} = 1.1\times10^7 M_{\odot}$ which accounts for ~ 10^{-4} of the total mass.

5 SUMMARY

We performed the simulations for the heating of coronal loops on metal-free stars with various stellar masses and magnetic environments. We found that the physical condition of the corona and its radiative property are certainly affected by the coronal magnetic field strengths in relation to the nonlinearity of the Alfvénic waves, $\delta B/B_s$. For weak B_c cases that give large $\delta B/B_s$, most of the Alfvénic waves dissipate in the low atmosphere and cannot heat the corona to $> 10^6$ K. These cases with low-temperature coronae give only weak X-ray radiation, while the moderate level of the EUV radiation is still emitted from the broad regions of the loop.

On the other hand, for strong B_c cases, a large fraction of the waves can propagate upward owing to the small $\delta B/B_s$ and efficiently heat the corona. In the regime of $B_c < 10$ G, the coronal

temperature and density increase with B_c and the hot corona is kept stable. Accordingly the loop emits larger EUV and X-rays.

However, when $B_c > 10$ G, the radiative cooling is enhanced as the coronal density increases by the chromospheric evaporation, which triggers thermally unstable cyclic evolution of the temperature. The time-averaged coronal temperature and density decrease with increasing $B_c > 10$ G; both L_{EUV} and L_X also drop.

We note that the behavior at $B_c > 10$ G may be because of the limitation of our treatment; our simulations only consider the shock heating without incorporating other heating processes. It may change the trend at $B_c > 10$ G; if the turbulent heating is considered, L_{EUV} and L_X would not be reduced for large B_c , while the trends for weak B_c would not be affected because most of the input waves are damped in the low atmosphere.

Based on our results, we evaluated the contribution from the lowmass Pop III coronae to ionizing and heating the IGM at high-redshift. Although they can continuously emit the radiations owing to their long lifetime, L_{EUV} and L_X from each star are much weaker than those of massive Pop III stars and other X-ray objects. Therefore it seems to have a small effect on the cosmic reionization.

However, we would like to emphasize that there is still a possibility for the contribution of low-mass Pop III coronae to the reionization. The magnetic activity level is correlated with stellar age. The age- L_X relation of solar-type stars indicates that L_{EUV} and L_X from young low-mass Pop III stars can be by an order of magnitude larger than those of our results. If low-mass Pop III stars emit strong X-rays that are inferred from the saturated level of solar-type stars, their contribution is not negligible but could be comparable to that from other sources.

ACKNOWLEDGEMENTS

We thank Anastasia Fialkov and Naoki Yoshida for useful discussions and comments. This work was supported by Grants-in-Aid for Scientific Research from the MEXT of Japan, 17H01105. Numerical computations were in part carried out on PC cluster at Center for Computational Astrophysics, National Astronomical Observatory of Japan.

DATA AVAILABILITY

The data underlying this article will be shared on reasonable request to the corresponding author.

REFERENCES

- Abel T., Bryan G. L., Norman M. L., 2002, Science, 295, 93
- Amard L., Roquette J., Matt S. P., 2020, MNRAS, 499, 3481
- Anderson L. S., Athay R. G., 1989, ApJ, 346, 1010
- Antolin P., Shibata K., Vissers G., 2010, ApJ, 716, 154
- Antolin P., Okamoto T. J., De Pontieu B., Uitenbroek H., Van Doorsselaere T., Yokoyama T., 2015, ApJ, 809, 72
- Arber T. D., Brady C. S., Shelyag S., 2016, ApJ, 817, 94
- Auchère F., Bocchialini K., Solomon J., Tison E., 2014, A&A, 563, A8
- Balbus S. A., 1995, in Ferrara A., McKee C. F., Heiles C., Shapiro P. R., eds, Astronomical Society of the Pacific Conference Series Vol. 80, The Physics of the Interstellar Medium and Intergalactic Medium. p. 328
- Bland-Hawthorn J., Gerhard O., 2016, ARA&A, 54, 529
- Brady C. S., Arber T. D., 2016, ApJ, 829, 80
- Brandenburg A., Subramanian K., 2005, Phys. Rep., 417, 1

Bromm V., Larson R. B., 2004, ARA&A, 42, 79

- Bromm V., Kudritzki R. P., Loeb A., 2001, ApJ, 552, 464
- Carlsson M., Leenaarts J., 2012, A&A, 539, A39
- Carlsson M., Stein R. F., 2002, ApJ, 572, 626
- Chiaki G., Yoshida N., 2020, arXiv e-prints, p. arXiv:2008.06107
- Clark P. C., Glover S. C. O., Smith R. J., Greif T. H., Klessen R. S., Bromm V., 2011, Science, 331, 1040
- Cranmer S. R., van Ballegooijen A. A., Edgar R. J., 2007, ApJS, 171, 520
- Dahlburg R. B., Einaudi G., Ugarte-Urra I., Rappazzo A. F., Velli M., 2018, ApJ, 868, 116
- De Pontieu B., et al., 2014, Science, 346, 1255732
- Fan X., Carilli C. L., Keating B., 2006, ARA&A, 44, 415
- Fialkov A., Barkana R., Visbal E., 2014, Nature, 506, 197
- Fleming T. A., Tagliaferri G., 1996, ApJ, 472, L101
- Fragos T., Lehmer B. D., Naoz S., Zezas A., Basu-Zych A., 2013, ApJ, 776, L31
- Froment C., Auchère F., Bocchialini K., Buchlin E., Guennou C., Solomon J., 2015, ApJ, 807, 158
- Froment C., Auchère F., Mikić Z., Aulanier G., Bocchialini K., Buchlin E., Solomon J., Soubrié E., 2018, ApJ, 855, 52
- Furlanetto S. R., 2006, MNRAS, 371, 867
- Furlanetto S. R., Stoever S. J., 2010, MNRAS, 404, 1869
- Greif T. H., Springel V., White S. D. M., Glover S. C. O., Clark P. C., Smith R. J., Klessen R. S., Bromm V., 2011, ApJ, 737, 75
- Güdel M., 2007, Living Reviews in Solar Physics, 4, 3
- Güdel M., Schmitt J. H. M. M., Benz A. O., Elias N. M. I., 1995, A&A, 301, 201
- Güdel M., Guinan E. F., Skinner S. L., 1997, ApJ, 483, 947
- Hartwig T., Bromm V., Klessen R. S., Glover S. C. O., 2015, MNRAS, 447, 3892
- Heyvaerts J., Priest E. R., 1983, A&A, 117, 220
- Hirano S., Hosokawa T., Yoshida N., Umeda H., Omukai K., Chiaki G., Yorke H. W., 2014, ApJ, 781, 60
- Hollweg J. V., 1982, ApJ, 254, 806
- Hollweg J. V., Jackson S., Galloway D., 1982, Sol. Phys., 75, 35
- Ionson J. A., 1978, ApJ, 226, 650
- Ishiyama T., Sudo K., Yokoi S., Hasegawa K., Tominaga N., Susa H., 2016, ApJ, 826, 9
- Karoff C., et al., 2018, ApJ, 852, 46
- Katsukawa Y., et al., 2007, Science, 318, 1594
- Khomenko E., Collados M., 2012, ApJ, 747, 87
- Komiya Y., Suda T., Fujimoto M. Y., 2015, ApJ, 808, L47
- Kroupa P., 2001, MNRAS, 322, 231
- Kudoh T., Shibata K., 1999, ApJ, 514, 493
- Kurucz R. L., 1979, ApJS, 40, 1
- Loeb A., Barkana R., 2001, ARA&A, 39, 19
- Machida M. N., Doi K., 2013, MNRAS, 435, 3283
- Madau P., Rees M. J., Volonteri M., Haardt F., Oh S. P., 2004, ApJ, 604, 484
- Magg M., Klessen R. S., Glover S. C. O., Li H., 2019, MNRAS, 487, 486
- Martínez-Sykora J., De Pontieu B., Hansteen V., Carlsson M., 2015, Philosophical Transactions of the Royal Society of London Series A, 373, 20140268
- Martínez-Sykora J., De Pontieu B., Carlsson M., Hansteen V. H., Nóbrega-Siverio D., Gudiksen B. V., 2017, ApJ, 847, 36
- Matsumoto T., 2016, MNRAS, 463, 502
- Matsumoto T., 2020, MNRAS,
- Matsumoto T., Suzuki T. K., 2012, ApJ, 749, 8
- Matsumoto T., Suzuki T. K., 2014, MNRAS, 440, 971
- Matthaeus W. H., Zank G. P., Oughton S., Mullan D. J., Dmitruk P., 1999, The Astrophysical Journal, 523, L93
- McQuinn M., 2012, MNRAS, 426, 1349
- Mesinger A., Ferrara A., Spiegel D. S., 2013, MNRAS, 431, 621
- Mirabel I. F., Dijkstra M., Laurent P., Loeb A., Pritchard J. R., 2011, A&A, 528, A149
- Müller D. A. N., Hansteen V. H., Peter H., 2003, A&A, 411, 605
- Müller D. A. N., Peter H., Hansteen V. H., 2004, A&A, 424, 289
- O'Shea B. W., Norman M. L., 2007, ApJ, 654, 66
- Ofman L., Aschwanden M. J., 2002, ApJ, 576, L153
- Oh S. P., 2001, ApJ, 553, 499

- Omukai K., Palla F., 2003, ApJ, 589, 677
- Ottmann R., Fleming T. A., Pasquini L., 1997, A&A, 322, 785
- Pallavicini R., Golub L., Rosner R., Vaiana G. S., Ayres T., Linsky J. L., 1981, ApJ, 248, 279
- Peterson W. M., Mutel R. L., Güdel M., Goss W. M., 2010, Nature, 463, 207
- Pizzolato N., Maggio A., Micela G., Sciortino S., Ventura P., 2003, A&A, 397, 147
- Rammacher W., Ulmschneider P., 2003, ApJ, 589, 988
- Ribas I., Guinan E. F., Güdel M., Audard M., 2005, ApJ, 622, 680
- Richard O., Michaud G., Richer J., Turcotte S., Turck-Chièze S., VandenBerg D. A., 2002, ApJ, 568, 979
- Ricotti M., Ostriker J. P., 2004, MNRAS, 352, 547
- Ricotti M., Gnedin N. Y., Shull J. M., 2002, ApJ, 575, 49
- Robertson B. E., Ellis R. S., Furlanetto S. R., Dunlop J. S., 2015, ApJ, 802, L19
- Sakaue T., Shibata K., 2020, ApJ, 900, 120
- Schaerer D., 2002, A&A, 382, 28
- See V., et al., 2017, MNRAS, 466, 1542
- Shen S., Kulkarni G., Madau P., Mayer L., 2017, MNRAS, 469, 4012
- Shibata K., 1999, Ap&SS, 264, 129
- Shibata K., Yokoyama T., 1999, ApJ, 526, L49
- Shoda M., Yokoyama T., Suzuki T. K., 2018, ApJ, 853, 190
- Shoda M., Suzuki T. K., Asgari-Targhi M., Yokoyama T., 2019, ApJ, 880, L2
- Singh K. A. P., Shibata K., Nishizuka N., Isobe H., 2011, Physics of Plasmas, 18, 111210
- Skogsrud H., Rouppe van der Voort L., De Pontieu B., Pereira T. M. D., 2015, ApJ, 806, 170
- Skumanich A., 1972, ApJ, 171, 565
- Sokasian A., Yoshida N., Abel T., Hernquist L., Springel V., 2004, MNRAS, 350, 47
- Stacy A., Bromm V., Lee A. T., 2016, MNRAS, 462, 1307
- Stepien K., 1988, ApJ, 335, 892
- Stone J. M., Norman M. L., 1992, ApJS, 80, 791
- Susa H., 2019, ApJ, 877, 99
- Sutherland R. S., Dopita M. A., 1993, ApJS, 88, 253
- Suzuki T. K., 2004, MNRAS, 349, 1227
- Suzuki T. K., 2018, PASJ, 70, 34
- Suzuki T. K., Inutsuka S.-i., 2005, ApJ, 632, L49
- Suzuki T. K., Inutsuka S.-I., 2006, Journal of Geophysical Research (Space Physics), 111, A06101
- Takasao S., Asai A., Isobe H., Shibata K., 2012, ApJ, 745, L6
- Tanaka S. J., Chiaki G., Tominaga N., Susa H., 2017, ApJ, 844, 137
- Tanikawa A., Suzuki T. K., Doi Y., 2018, PASJ, 70, 80
- Telleschi A., G\u00fcdel M., Briggs K., Audard M., Ness J.-U., Skinner S. L., 2005, ApJ, 622, 653
- Tsuneta S., 1996, ApJ, 456, 840
- Van Doorsselaere T., et al., 2020, Space Sci. Rev., 216, 140
- Verdini A., Velli M., Matthaeus W. H., Oughton S., Dmitruk P., 2010, ApJ, 708, L116
- Vernazza J. E., Avrett E. H., Loeser R., 1981, ApJS, 45, 635

Yi S. K., Kim Y.-C., Demarque P., 2003, ApJS, 144, 259

Yoshida N., Omukai K., Hernquist L., Abel T., 2006, ApJ, 652, 6

This paper has been typeset from a TEX/LATEX file prepared by the author.

MNRAS 000, 1-11 (2015)

- Washinoue H., Suzuki T. K., 2019, ApJ, 885, 164
- Weidner C., Kroupa P., 2004, MNRAS, 348, 187
- Wise J. H., Abel T., 2008, ApJ, 684, 1

2001, ApJS, 136, 417

- Wright N. J., Drake J. J., Mamajek E. E., Henry G. W., 2011, ApJ, 743, 48
- Wyithe J. S. B., Loeb A., 2003, ApJ, 586, 693
- Xu H., Ahn K., Wise J. H., Norman M. L., O'Shea B. W., 2014, ApJ, 791, 110
 Yi S., Demarque P., Kim Y.-C., Lee Y.-W., Ree C. H., Lejeune T., Barnes S.,