# All-flavor constraints on nonstandard neutrino interactions and generalized matter potential with three years of IceCube DeepCore data

R. Abbasi, <sup>17</sup> M. Ackermann, <sup>59</sup> J. Adams, <sup>18</sup> J. A. Aguilar, <sup>12</sup> M. Ahlers, <sup>22</sup> M. Ahrens, <sup>50</sup> C. Alispach, <sup>28</sup> A. A. Alves Jr., <sup>31</sup> N. M. Amin, <sup>42</sup> R. An, <sup>14</sup> K. Andeen, <sup>40</sup> T. Anderson, <sup>56</sup> I. Ansseau, <sup>12</sup> G. Anton, <sup>26</sup> C. Argüelles, <sup>14</sup> Y. Ashida, <sup>38</sup> S. Axani, <sup>15</sup> X. Bai, <sup>46</sup> A. Balagopal V., <sup>38</sup> A. Barbano, <sup>28</sup> S. W. Barwick, <sup>30</sup> B. Bastian, <sup>59</sup> V. Basu, <sup>38</sup> S. Baur, <sup>12</sup> R. Bay, <sup>8</sup> J. J. Beatty, <sup>20,21</sup> K.-H. Becker, <sup>58</sup> J. Becker Tjus, <sup>11</sup> C. Bellenghi, <sup>27</sup> S. BenZvi, <sup>48</sup> D. Berley, <sup>19</sup> E. Bernardini, <sup>59,\*</sup> D. Z. Besson, <sup>33</sup>, † G. Binder, <sup>8</sup>, <sup>9</sup> D. Bindig, <sup>58</sup> E. Blaufuss, <sup>19</sup> S. Blot, <sup>59</sup> F. Bontempo, <sup>31</sup> J. Borowka, <sup>1</sup> S. Böser, <sup>39</sup> O. Botner,<sup>57</sup> J. Böttcher,<sup>1</sup> E. Bourbeau,<sup>22</sup> F. Bradascio,<sup>59</sup> J. Braun,<sup>38</sup> S. Bron,<sup>28</sup> J. Brostean-Kaiser,<sup>59</sup> S. Browne,<sup>32</sup> A. Burgman, <sup>57</sup> R. S. Busse, <sup>41</sup> M. A. Campana, <sup>45</sup> C. Chen, <sup>6</sup> D. Chirkin, <sup>38</sup> K. Choi, <sup>52</sup> B. A. Clark, <sup>24</sup> K. Clark, <sup>34</sup> L. Classen, <sup>41</sup> A. Coleman, <sup>42</sup> G. H. Collin, <sup>15</sup> J. M. Conrad, <sup>15</sup> P. Coppin, <sup>13</sup> P. Correa, <sup>13</sup> D. F. Cowen, <sup>55,56</sup> R. Cross, <sup>48</sup> P. Dave, <sup>6</sup> C. De Clercq, <sup>13</sup> J. J. DeLaunay, <sup>56</sup> H. Dembinski, <sup>42</sup> K. Deoskar, <sup>50</sup> S. De Ridder, <sup>29</sup> A. Desai, <sup>38</sup> P. Desiati, <sup>38</sup> K. D. de Vries, <sup>13</sup> G. de Wasseige, <sup>13</sup> M. de With, <sup>10</sup> T. DeYoung, <sup>24</sup> S. Dharani, <sup>1</sup> A. Diaz, <sup>15</sup> J. C. Díaz-Vélez, <sup>38</sup> H.  $\text{Dujmovic}, ^{31} \text{ M. Dunkman}, ^{56} \text{ M. A. DuVernois}, ^{38} \text{ E. Dvorak}, ^{46} \text{ T. Ehrhardt}, ^{39} \text{ P. Eller}, ^{27} \text{ R. Engel}, ^{31,32} \text{ H.}$ Erpenbeck, J. Evans, P. A. Evenson, A. R. Fazely, S. Fiedlschuster, A.T. Fienberg, K. Filimonov, C. Finley, <sup>50</sup> L. Fischer, <sup>59</sup> D. Fox, <sup>55</sup> A. Franckowiak, <sup>11,59</sup> E. Friedman, <sup>19</sup> A. Fritz, <sup>39</sup> P. Fürst, <sup>1</sup> T. K. Gaisser, <sup>42</sup> J. Gallagher, <sup>37</sup> E. Ganster, <sup>1</sup> A. Garcia, <sup>14</sup> S. Garrappa, <sup>59</sup> L. Gerhardt, <sup>9</sup> A. Ghadimi, <sup>54</sup> C. Glaser, <sup>57</sup> T. Glauch, <sup>27</sup> T. Glüsenkamp, <sup>26</sup> A. Goldschmidt, <sup>9</sup> J. G. Gonzalez, <sup>42</sup> S. Goswami, <sup>54</sup> D. Grant, <sup>24</sup> T. Grégoire, <sup>56</sup> S. Griswold, <sup>48</sup> M. Gündüz, <sup>11</sup> C. Günther, <sup>1</sup> C. Haack, <sup>27</sup> A. Hallgren, <sup>57</sup> R. Halliday, <sup>24</sup> L. Halve, <sup>1</sup> F. Halzen, <sup>38</sup> M. Ha Minh, <sup>27</sup> K. Hanson,<sup>38</sup> J. Hardin,<sup>38</sup> A. A. Harnisch,<sup>24</sup> A. Haungs,<sup>31</sup> S. Hauser,<sup>1</sup> D. Hebecker,<sup>10</sup> K. Helbing,<sup>58</sup> F. Henningsen,<sup>27</sup> E. C. Hettinger,<sup>24</sup> S. Hickford,<sup>58</sup> J. Hignight,<sup>25</sup> C. Hill,<sup>16</sup> G. C. Hill,<sup>2</sup> K. D. Hoffman,<sup>19</sup> R. Hoffmann,<sup>58</sup> T. Hoinka,<sup>23</sup> B. Hokanson-Fasig, <sup>38</sup> K. Hoshina, <sup>38,‡</sup> F. Huang, <sup>56</sup> M. Huber, <sup>27</sup> T. Huber, <sup>31</sup> K. Hultqvist, <sup>50</sup> M. Hünnefeld, <sup>23</sup> R. Hussain, <sup>38</sup> S. In, <sup>52</sup> N. Iovine, <sup>12</sup> A. Ishihara, <sup>16</sup> M. Jansson, <sup>50</sup> G. S. Japaridze, <sup>5</sup> M. Jeong, <sup>52</sup> B. J. P. Jones, <sup>4</sup> R. Joppe, <sup>1</sup> D. Kang, <sup>31</sup> W. Kang, <sup>52</sup> X. Kang, <sup>45</sup> A. Kappes, <sup>41</sup> D. Kappesser, <sup>39</sup> T. Karg, <sup>59</sup> M. Karl, <sup>27</sup> A. Karle, <sup>38</sup> U. Katz, <sup>26</sup> M. Kauer, <sup>38</sup> M. Kellermann, <sup>1</sup> J. L. Kelley, <sup>38</sup> A. Kheirandish, <sup>56</sup> K. Kin, <sup>16</sup> T. Kintscher, <sup>59</sup> J. Kiryluk, <sup>51</sup> S. R. Klein, <sup>8,9</sup> R. Koirala, <sup>42</sup> H. Kolanoski, <sup>10</sup> T. Kontrimas, <sup>27</sup> L. Köpke, <sup>39</sup> C. Kopper, <sup>24</sup> S. Kopper, <sup>54</sup> D. J. Koskinen, <sup>22</sup> P. Koundal, <sup>31</sup> M. Kovacevich, <sup>45</sup> M. Kowalski, <sup>10,59</sup> N. Kurahashi, <sup>45</sup> A. Kyriacou, <sup>2</sup> N. Lad, <sup>59</sup> C. Lagunas Gualda, <sup>59</sup> J. L. Lanfranchi, <sup>56</sup> M. J. Larson, <sup>19</sup> F. Lauber, <sup>58</sup> J. P. Lazar, <sup>14, 38</sup> J. W. Lee, <sup>52</sup> K. Leonard, <sup>38</sup> A. Leszczyńska, <sup>32</sup> Y. Li, <sup>56</sup> M. Lincetto, <sup>11</sup> Q. R. Liu, <sup>38</sup> M. Liubarska, <sup>25</sup> E. Lohfink, <sup>39</sup> C. J. Lozano Mariscal, <sup>41</sup> L. Lu, <sup>38</sup> F. Lucarelli, <sup>28</sup> A. Ludwig, <sup>24, 35</sup> W. Luszczak, <sup>38</sup> Y. Lyu, <sup>8,9</sup> W. Y. Ma, <sup>59</sup> J. Madsen, <sup>38</sup> K. B. M. Mahn, <sup>24</sup> Y. Makino, <sup>38</sup> S. Mancina, <sup>38</sup> I. C. Mariş, <sup>12</sup> R. Maruyama, <sup>43</sup> K. Mase, <sup>16</sup> T. McElroy, <sup>25</sup> F. McNally, <sup>36</sup> K. Meagher, <sup>38</sup> A. Medina, <sup>21</sup> M. Meier, <sup>16</sup> S. Meighen-Berger, <sup>27</sup> J. Merz, <sup>1</sup> J. Micallef, <sup>24</sup> D. Mockler, <sup>12</sup> T. Montaruli, <sup>28</sup> R. W. Moore, <sup>25</sup> R. Morse, <sup>38</sup> M. Moulai, <sup>15</sup> R. Naab, <sup>59</sup> R. Nagai, <sup>16</sup> U. Naumann, <sup>58</sup> J. Necker, <sup>59</sup> L. V. Nguyễn, <sup>24</sup> H. Niederhausen, <sup>27</sup> M. U. Nisa, <sup>24</sup> S. C. Nowicki,<sup>24</sup> D. R. Nygren,<sup>9</sup> A. Obertacke Pollmann,<sup>58</sup> M. Oehler,<sup>31</sup> A. Olivas,<sup>19</sup> E. O'Sullivan,<sup>57</sup> H. Pandya,<sup>42</sup> D. V. Pankova, <sup>56</sup> N. Park, <sup>38</sup> G. K. Parker, <sup>4</sup> E. N. Paudel, <sup>42</sup> L. Paul, <sup>40</sup> C. Pérez de los Heros, <sup>57</sup> S. Philippen, <sup>1</sup> D. Pieloth, <sup>23</sup> S. Pieper, <sup>58</sup> M. Pittermann, <sup>32</sup> A. Pizzuto, <sup>38</sup> M. Plum, <sup>40</sup> Y. Popovych, <sup>39</sup> A. Porcelli, <sup>29</sup> M. Prado Rodriguez, <sup>38</sup> P. B. Price, <sup>8</sup> B. Pries, <sup>24</sup> G. T. Przybylski, <sup>9</sup> C. Raab, <sup>12</sup> J. Rack-Helleis, <sup>39</sup> A. Raissi, <sup>18</sup> M. Rameez, <sup>22</sup> K. Rawlins,<sup>3</sup> I. C. Rea,<sup>27</sup> A. Rehman,<sup>42</sup> R. Reimann,<sup>1</sup> G. Renzi,<sup>12</sup> E. Resconi,<sup>27</sup> S. Reusch,<sup>59</sup> W. Rhode,<sup>23</sup> M. Richman,<sup>45</sup> B. Riedel,<sup>38</sup> S. Robertson,<sup>8,9</sup> G. Roellinghoff,<sup>52</sup> M. Rongen,<sup>39</sup> C. Rott,<sup>49,52</sup> T. Ruhe,<sup>23</sup> D. Ryckbosch,<sup>29</sup> D. Rysewyk Cantu, <sup>24</sup> I. Safa, <sup>14, 38</sup> J. Saffer, <sup>32</sup> S. E. Sanchez Herrera, <sup>24</sup> A. Sandrock, <sup>23</sup> J. Sandroos, <sup>39</sup> M. Santander, <sup>54</sup> S. Sarkar, <sup>44</sup> S. Sarkar, <sup>25</sup> K. Satalecka, <sup>59</sup> M. Scharf, <sup>1</sup> M. Schaufel, <sup>1</sup> H. Schieler, <sup>31</sup> P. Schlunder, <sup>23</sup> T. Schmidt,<sup>19</sup> A. Schneider,<sup>38</sup> J. Schneider,<sup>26</sup> F. G. Schröder,<sup>31,42</sup> L. Schumacher,<sup>27</sup> S. Sclafani,<sup>45</sup> D. Seckel,<sup>42</sup> S. Seunarine, <sup>47</sup> A. Sharma, <sup>57</sup> S. Shefali, <sup>32</sup> M. Silva, <sup>38</sup> B. Skrzypek, <sup>14</sup> B. Smithers, <sup>4</sup> R. Snihur, <sup>38</sup> J. Soedingrekso, <sup>23</sup> D. Soldin, <sup>42</sup> C. Spannfellner, <sup>27</sup> G. M. Spiczak, <sup>47</sup> C. Spiering, <sup>59</sup>, <sup>†</sup> J. Stachurska, <sup>59</sup> M. Stamatikos, <sup>21</sup> T. Stanev, <sup>42</sup> R. Stein, <sup>59</sup> J. Stettner, <sup>1</sup> A. Steuer, <sup>39</sup> T. Stezelberger, <sup>9</sup> T. Stürwald, <sup>58</sup> T. Stuttard, <sup>22</sup> G. W. Sullivan, <sup>19</sup> I. Taboada, <sup>6</sup> F. Tenholt, <sup>11</sup> S. Ter-Antonyan, <sup>7</sup> A. Terliuk, <sup>59</sup> S. Tilav, <sup>42</sup> F. Tischbein, <sup>1</sup> K. Tollefson, <sup>24</sup> L. Tomankova, <sup>11</sup> C. Tönnis, <sup>53</sup> S. Toscano, <sup>12</sup> D. Tosi, <sup>38</sup> A. Trettin, <sup>59</sup> M. Tselengidou, <sup>26</sup> C. F. Tung, <sup>6</sup> A. Turcati, <sup>27</sup> R. Turcotte, <sup>31</sup> C. F. Turley, <sup>56</sup> J. P. Twagirayezu, <sup>24</sup> B. Ty, <sup>38</sup> M. A. Unland Elorrieta, <sup>41</sup> N. Valtonen-Mattila, <sup>57</sup> J. Vandenbroucke, <sup>38</sup> N. van Eijndhoven, <sup>13</sup> D. Vannerom, <sup>15</sup> J. van Santen, <sup>59</sup> S. Verpoest, <sup>29</sup> M. Vraeghe, <sup>29</sup> C. Walck, <sup>50</sup> A. Wallace, <sup>2</sup> T. B. Watson, <sup>4</sup> C. Weaver, <sup>24</sup> P. Weigel, <sup>15</sup> A. Weindl, <sup>31</sup> M. J. Weiss, <sup>56</sup> J. Weldert, <sup>39</sup> C. Wendt, <sup>38</sup> J. Werthebach, <sup>23</sup> M. Weyrauch, <sup>32</sup> B. J. Whelan, <sup>2</sup> N. Whitehorn, <sup>24,35</sup> C. H. Wiebusch, <sup>1</sup> D. R. Williams, <sup>54</sup> M. Wolf, <sup>27</sup> K. Woschnagg, <sup>8</sup> G. Wrede, <sup>26</sup> J. Wulff, <sup>11</sup> X. W. Xu, <sup>7</sup> Y. Xu, <sup>51</sup> J. P. Yanez, <sup>25</sup> S. Yoshida, <sup>16</sup> S. Yu, <sup>24</sup> T. Yuan, <sup>38</sup> and Z. Zhang <sup>51</sup> (IceCube Collaboration)§

```
<sup>1</sup> III. Physikalisches Institut, RWTH Aachen University, D-52056 Aachen, Germany
                          <sup>2</sup>Department of Physics, University of Adelaide, Adelaide, 5005, Australia
                             <sup>3</sup>Dept. of Physics and Astronomy, University of Alaska Anchorage,
                                      3211 Providence Dr., Anchorage, AK 99508, USA
                             <sup>4</sup>Dept. of Physics, University of Texas at Arlington, 502 Yates St.,
                                Science Hall Rm 108, Box 19059, Arlington, TX 76019, USA
                                 <sup>5</sup>CTSPS, Clark-Atlanta University, Atlanta, GA 30314, USA
                                 <sup>6</sup>School of Physics and Center for Relativistic Astrophysics,
                                  Georgia Institute of Technology, Atlanta, GA 30332, USA
                           <sup>7</sup>Dept. of Physics, Southern University, Baton Rouge, LA 70813, USA
                           <sup>8</sup>Dept. of Physics, University of California, Berkeley, CA 94720, USA
                             <sup>9</sup>Lawrence Berkeley National Laboratory, Berkeley, CA 94720, USA
                       <sup>10</sup>Institut für Physik, Humboldt-Universität zu Berlin, D-12489 Berlin, Germany
                <sup>11</sup>Fakultät für Physik & Astronomie, Ruhr-Universität Bochum, D-44780 Bochum, Germany
                      <sup>12</sup> Université Libre de Bruxelles, Science Faculty CP230, B-1050 Brussels, Belgium
                        <sup>13</sup> Vrije Universiteit Brussel (VUB), Dienst ELEM, B-1050 Brussels, Belgium
                        <sup>14</sup>Department of Physics and Laboratory for Particle Physics and Cosmology,
                                       Harvard University, Cambridge, MA 02138, USA
                  <sup>15</sup>Dept. of Physics, Massachusetts Institute of Technology, Cambridge, MA 02139, USA
         <sup>16</sup>Dept. of Physics and Institute for Global Prominent Research, Chiba University, Chiba 263-8522, Japan
                        <sup>17</sup>Department of Physics, Loyola University Chicago, Chicago, IL 60660, USA
        <sup>18</sup>Dept. of Physics and Astronomy, University of Canterbury, Private Bag 4800, Christchurch, New Zealand
                         <sup>19</sup>Dept. of Physics, University of Maryland, College Park, MD 20742, USA
                         <sup>20</sup>Dept. of Astronomy, Ohio State University, Columbus, OH 43210, USA
                          <sup>21</sup>Dept. of Physics and Center for Cosmology and Astro-Particle Physics,
                                      Ohio State University, Columbus, OH 43210, USA
                     <sup>22</sup>Niels Bohr Institute, University of Copenhagen, DK-2100 Copenhagen, Denmark
                        <sup>23</sup>Dept. of Physics, TU Dortmund University, D-44221 Dortmund, Germany
               <sup>24</sup>Dept. of Physics and Astronomy, Michigan State University, East Lansing, MI 48824, USA
                      <sup>25</sup>Dept. of Physics, University of Alberta, Edmonton, Alberta, Canada T6G 2E1
<sup>26</sup> Erlangen Centre for Astroparticle Physics, Friedrich-Alexander-Universität Erlangen-Nürnberg, D-91058 Erlangen, Germany
                    <sup>27</sup> Physik-department, Technische Universität München, D-85748 Garching, Germany
                                     <sup>28</sup>Département de physique nucléaire et corpusculaire,
                                     Université de Genève, CH-1211 Genève, Switzerland
                       <sup>29</sup>Dept. of Physics and Astronomy, University of Gent, B-9000 Gent, Belgium
                    <sup>30</sup>Dept. of Physics and Astronomy, University of California, Irvine, CA 92697, USA
            <sup>31</sup>Karlsruhe Institute of Technology, Institute for Astroparticle Physics, D-76021 Karlsruhe, Germany
        <sup>32</sup>Karlsruhe Institute of Technology, Institute of Experimental Particle Physics, D-76021 Karlsruhe, Germany
                    <sup>33</sup>Dept. of Physics and Astronomy, University of Kansas, Lawrence, KS 66045, USA
                   <sup>34</sup>SNOLAB, 1039 Regional Road 24, Creighton Mine 9, Lively, ON, Canada P3Y 1N2
                       <sup>35</sup>Department of Physics and Astronomy, UCLA, Los Angeles, CA 90095, USA
                         <sup>36</sup>Department of Physics, Mercer University, Macon, GA 31207-0001, USA
                    <sup>37</sup>Dept. of Astronomy, University of Wisconsin-Madison, Madison, WI 53706, USA
                           <sup>38</sup>Dept. of Physics and Wisconsin IceCube Particle Astrophysics Center,
                                 University of Wisconsin-Madison, Madison, WI 53706, USA
                  <sup>39</sup>Institute of Physics, University of Mainz, Staudinger Weg 7, D-55099 Mainz, Germany
                        <sup>40</sup>Department of Physics, Marquette University, Milwaukee, WI, 53201, USA
             <sup>41</sup>Institut für Kernphysik, Westfälische Wilhelms-Universität Münster, D-48149 Münster, Germany
                              <sup>42</sup>Bartol Research Institute and Dept. of Physics and Astronomy,
                                       University of Delaware, Newark, DE 19716, USA
                              <sup>43</sup>Dept. of Physics, Yale University, New Haven, CT 06520, USA
                        <sup>44</sup>Dept. of Physics, University of Oxford, Parks Road, Oxford OX1 3PU, UK
                 <sup>45</sup>Dept. of Physics, Drexel University, 3141 Chestnut Street, Philadelphia, PA 19104, USA
             <sup>46</sup>Physics Department, South Dakota School of Mines and Technology, Rapid City, SD 57701, USA
                          <sup>47</sup>Dept. of Physics, University of Wisconsin, River Falls, WI 54022, USA
                  <sup>48</sup>Dept. of Physics and Astronomy, University of Rochester, Rochester, NY 14627, USA
               <sup>49</sup>Department of Physics and Astronomy, University of Utah, Salt Lake City, UT 84112, USA
              <sup>50</sup>Oskar Klein Centre and Dept. of Physics, Stockholm University, SE-10691 Stockholm, Sweden
              <sup>51</sup>Dept. of Physics and Astronomy, Stony Brook University, Stony Brook, NY 11794-3800, USA
                             <sup>52</sup>Dept. of Physics, Sungkyunkwan University, Suwon 16419, Korea
                         <sup>53</sup>Institute of Basic Science, Sungkyunkwan University, Suwon 16419, Korea
                  <sup>54</sup>Dept. of Physics and Astronomy, University of Alabama, Tuscaloosa, AL 35487, USA
         <sup>55</sup>Dept. of Astronomy and Astrophysics, Pennsylvania State University, University Park, PA 16802, USA
                    <sup>56</sup>Dept. of Physics, Pennsylvania State University, University Park, PA 16802, USA
```

18

19

19

19

20

<sup>57</sup>Dept. of Physics and Astronomy, Uppsala University, Box 516, S-75120 Uppsala, Sweden <sup>58</sup>Dept. of Physics, University of Wuppertal, D-42119 Wuppertal, Germany <sup>59</sup>DESY, D-15738 Zeuthen, Germany (Dated: October 19, 2021)

We report constraints on nonstandard neutrino interactions (NSI) from the observation of atmospheric neutrinos with IceCube, limiting all individual coupling strengths from a single dataset. Furthermore, IceCube is the first experiment to constrain flavor-violating and nonuniversal couplings simultaneously. Hypothetical NSI are generically expected to arise due to the exchange of a new heavy mediator particle. Neutrinos propagating in matter scatter off fermions in the forward direction with negligible momentum transfer. Hence the study of the matter effect on neutrinos propagating in the Earth is sensitive to NSI independently of the energy scale of new physics. We present constraints on NSI obtained with an all-flavor event sample of atmospheric neutrinos based on three years of IceCube DeepCore data. The analysis uses neutrinos arriving from all directions, with reconstructed energies between 5.6 GeV and 100 GeV. We report constraints on the individual NSI coupling strengths considered singly, allowing for complex phases in the case of flavor-violating couplings. This demonstrates that IceCube is sensitive to the full NSI flavor structure at a level competitive with limits from the global analysis of all other experiments. In addition, we investigate a generalized matter potential, whose overall scale and flavor structure are also constrained.

	CONTENTS	
I.	Introduction	3
II.	Neutrino flavor transitions in Earth matter with nonstandard interactions A. Evolution equation B. Generalized matter potential C. NSI effects on the oscillation probability	4 4 5 5
III.	Event Selection with IceCube DeepCore	6
IV.	Analysis A. NSI hypotheses B. Statistical approach C. Nuisance parameters	7 7 7 8
V.	Results A. One-by-one fits 1. Flavor-nonuniversal NSI 2. Flavor-violating NSI 3. Summary and experiment comparison B. Generalized matter potential	8 9 9 10 12 13
VI.	Conclusion	13
	Acknowledgments	15
A.	GMP parametrization	15
В.	NSI phenomenology at the probability level 1. Nonzero single NSI parameters	16 16

2. Arbitrary NSI flavor structure

E. Observations in e- $\mu$  nonuniversality

dard Model (SM) have been proposed [7].

C. Modified Pearson's  $\chi^2$ 

References

D. Nuisance parameter pulls

Neutrino mass can be parametrized by viewing the SM as an effective theory [8], resulting from new physics beyond the SM (BSM) at some characteristic energy scale Λ (typically above the energy scale of electroweak symmetry breaking; see reviews in Refs. [9, 10]). The SM Lagrangian is then extended by nonrenormalizable operators of increasing energy dimension [11], with BSM neutrino interactions expected to arise at dimension six [12, 13] in a variety of models [14–18]. Nonstandard neutrino interactions (NSI) are commonly understood to constitute the subset of neutral current (NC) and charged current (CC) operators that involve left-chiral neutrinos and both left- and right-chiral charged fermions (for a recent review, see [19]), with the following effective Lagrangians [20–24]:

<sup>\*</sup> also at Università di Padova, I-35131 Padova, Italy

 $<sup>^\</sup>dagger$ also at National Research Nuclear University, Moscow Engineering Physics Institute (MEPhI), Moscow 115409, Russia

<sup>&</sup>lt;sup>‡</sup> also at Earthquake Research Institute, University of Tokyo, Bunkyo, Tokyo 113-0032, Japan

<sup>§</sup> analysis@icecube.wisc.ed

$$\mathcal{L}_{\text{NSI}}^{\text{NC}} = -2\sqrt{2}G_F \epsilon_{\alpha\beta}^{fC} \left(\overline{\nu_{\alpha}}\gamma_{\mu}P_L\nu_{\beta}\right) \left(\overline{f}\gamma^{\mu}P_C f\right) , \qquad (1)$$

$$\mathcal{L}_{\mathrm{NSI}}^{\mathrm{CC}} = -2\sqrt{2}G_{F}\epsilon_{\alpha\beta}^{ff'C} \left(\overline{\ell_{\alpha}}\gamma_{\mu}P_{L}\nu_{\beta}\right) \left(\overline{f'}\gamma^{\mu}P_{C}f\right) . \quad (2)$$

Here, sums over the leptonic flavor indices  $\alpha, \beta = e, \mu, \tau$  as well as the charged fermion type  $f \neq f'$  and chirality C = L, R are implied, with P denoting the chiral projector. In ordinary matter, f, f' = e, u, d indicate charged leptons and quarks of the first generation. The coefficients  $\epsilon_{\alpha\beta}^{fC}$  and  $\epsilon_{\alpha\beta}^{ff'C}$  are the effective NC and CC NSI coupling strengths, respectively, normalized to Fermi's coupling constant  $G_F$  [25]. Hence, the SM is recovered in the limit  $\epsilon_{\alpha\beta} \to 0$ . The only NSI coupling strengths relevant to neutrinos propagating in matter with negligible incoherent interactions are given by

$$\epsilon_{\alpha\beta}^f \equiv \epsilon_{\alpha\beta}^{fL} + \epsilon_{\alpha\beta}^{fR} \ . \tag{3}$$

NSI couplings with  $\alpha \neq \beta$  represent new sources of flavor violation (FV), whereas those with  $\alpha = \beta$  accommodate new flavor-diagonal interactions, which could give rise to flavor nonuniversality (NU).

What sets neutrino oscillation experiments apart from other experiments is their unique capability to probe BSM scenarios responsible for NSI independently of the new physics energy scale  $\Lambda$  [19]. Detailed global analyses of available neutrino oscillation data (e.g. [26–29]) allowing for NSI have so far shown no statistically significant evidence for BSM interactions and have thus been used to place limits on NSI in a model-independent manner [30]. Coupling strengths up to  $\epsilon \sim \mathcal{O}(0.1)$  at a 90 % confidence level continue to be allowed.

In this paper, we present a new search for NC NSI using atmospheric neutrinos<sup>1</sup> interacting in the IceCube Deep-Core detector. Matter effects are expected for these neutrino trajectories, since their oscillation baselines range up to the order of the diameter of the Earth. Compared to our previous study [31], the present analysis is based on an extended event selection that includes neutrinos of all flavors, with reconstructed energies reaching up to 100 GeV. To obtain a high purity sample, the overwhelming background of atmospheric muons is reduced by approximately eight orders of magnitude through a series of containment and quality selection criteria [32]. Furthermore, whereas our earlier analysis constrained real-valued flavor-violating NSI in the  $\mu$ - $\tau$  sector via the disappearance of atmospheric muon neutrinos, we now constrain multiple, potentially complex-valued, NSI couplings, each through its simultaneous effects in all oscillation channels. In addition, we test a more general NSI flavor structure within a CP-conserving framework, proceeding in close analogy to the analysis of atmospheric

and long-baseline accelerator neutrino experiments in recent global NSI fits [30, 33, 34]. In a rigorous statistical approach, NSI hypotheses are tested by comparing Monte Carlo (MC) expectation to observation.

# II. NEUTRINO FLAVOR TRANSITIONS IN EARTH MATTER WITH NONSTANDARD INTERACTIONS

# A. Evolution equation

While the flavor evolution of ultrarelativistic neutrinos in vacuum depends solely on neutrino energy, mass-squared differences and the leptonic mixing matrix [5, 6, 35, 36], evolution in matter introduces a potential position dependence [37, 38]. The energy-independent interaction Hamiltonian<sup>2</sup> is identified with the matrix of effective neutrino potentials for coherent forward scattering in the flavor basis. For SM interactions in an unpolarized medium, the interaction Hamiltonian is

$$H_{\text{mat}}(x) = V(x) = V_{\text{CC}}(x) \begin{pmatrix} 1 & 0 & 0 \\ 0 & 0 & 0 \\ 0 & 0 & 0 \end{pmatrix} ,$$
 (4)

with the standard matter potential  $V_{\rm CC}(x) = \sqrt{2}G_F N_e(x)$  [39, 40], where  $N_e(x)$  is the local electron number density.<sup>3</sup> This potential is responsible for the matter effects on neutrino propagation in the Sun and the Earth: the Mikheyev-Smirnov-Wolfenstein (MSW) effect and resonance [20, 42] and, in the case of the Earth, parametric enhancement [43–45]. See, e.g., [46] for a review.

NSI contributions lead to a straightforward generalization of Eq. (4). Accounting for the hermiticity of the Hamiltonian,  $H_{\rm mat}$  can be well approximated by

$$H_{\text{mat}}(x) = V_{\text{CC}}(x) \begin{pmatrix} 1 + \epsilon_{ee}^{\oplus} - \epsilon_{\mu\mu}^{\oplus} & \epsilon_{e\mu}^{\oplus} & \epsilon_{e\tau}^{\oplus} \\ \epsilon_{e\mu}^{\oplus *} & 0 & \epsilon_{\mu\tau}^{\oplus} \\ \epsilon_{e\tau}^{\oplus *} & \epsilon_{\mu\tau}^{\oplus *} & \epsilon_{\tau\tau}^{\oplus} - \epsilon_{\mu\mu}^{\oplus} \end{pmatrix} ,$$

$$(5)$$

where a term proportional to  $\epsilon_{\mu\mu}^{\oplus} \cdot \mathbb{1}$  was subtracted to reduce the dimensionality without observable consequences. This interaction Hamiltonian makes use of the constant effective NSI couplings,

$$\epsilon_{\alpha\beta}^{\oplus} \approx \epsilon_{\alpha\beta}^{e} + \epsilon_{\alpha\beta}^{p} + Y_{n}^{\oplus} \epsilon_{\alpha\beta}^{n} ,$$
 (6)

to electrons, protons and neutrons (e, p, n) in Earth matter, the latter including the nearly constant relative neutron-to-electron number density of the Earth,

 $<sup>^{\</sup>rm 1}$  We denote both neutrinos and antineutrinos as "neutrinos," unless a distinction is necessary.

<sup>&</sup>lt;sup>2</sup> While for neutrinos, the overall evolution is governed by the sum of the vacuum and matter Hamiltonian  $H_{\nu}(x) = [H_{\text{vac}} + H_{\text{mat}}(x)]$ , the evolution of antineutrinos follows  $H_{\bar{\nu}}(x) = [H_{\text{vac}} - H_{\text{mat}}(x)]^*$  [33].

<sup>&</sup>lt;sup>3</sup> The corresponding Hamiltonian can be cast into the necessary NC form by means of a Fierz transformation [41].

 $Y_n^{\oplus} \equiv \langle N_n(x)/N_e(x)\rangle \approx 1.051$  [30]. The Hamiltonian is described by eight real NSI parameters (five amplitudes and three phases):

$$\epsilon_{\alpha\alpha}^{\oplus} - \epsilon_{\mu\mu}^{\oplus} = \text{Re}\left\{\epsilon_{\alpha\alpha}^{\oplus} - \epsilon_{\mu\mu}^{\oplus}\right\} \qquad (\alpha \in e, \tau) , \qquad (7)$$

$$\left|\epsilon_{\alpha\beta}^{\oplus}\right|e^{i\delta_{\alpha\beta}} = \epsilon_{\alpha\beta}^{\oplus} \qquad (\alpha \neq \beta) . \tag{8}$$

This will in the following be referred to as "standard parametrization".

### B. Generalized matter potential

In addition to the above description of NSI, our analysis is carried out in the alternative parametrization [33, 47]

$$H_{\text{mat}}(x) = Q_{\text{rel}} U_{\text{mat}} D_{\text{mat}}(x) U_{\text{mat}}^{\dagger} Q_{\text{rel}}^{\dagger} , \qquad (9)$$

with the three matrices on the right side defined as [30]

$$D_{\text{mat}}(x) = V_{\text{CC}}(x) \operatorname{diag}(\epsilon_{\oplus}, \epsilon'_{\oplus}, 0) , \qquad (10)$$

$$U_{\text{mat}} = R_{12}(\varphi_{12})R_{13}(\varphi_{13})\tilde{R}_{23}(\varphi_{23}, \delta_{\text{NS}}) , \qquad (11)$$

$$Q_{\rm rel} = \operatorname{diag}\left(e^{i\alpha_1}, e^{i\alpha_2}, e^{-i(\alpha_1 + \alpha_2)}\right) \ . \tag{12}$$

Here  $R_{12}(\varphi_{12})$  and  $R_{13}(\varphi_{13})$  correspond to real rotations through the angles  $\varphi_{12}$  and  $\varphi_{13}$  in the 1-2 and 1-3 planes, respectively, whereas  $\tilde{R}_{23}(\varphi_{23}, \delta_{\rm NS})$  denotes a complex rotation through the angle  $\varphi_{23}$  and the phase  $\delta_{\rm NS}$ .

Since IceCube DeepCore is sensitive mainly to muon neutrino disappearance and existing data from atmospheric neutrino experiments has little sensitivity to CP-violating effects [30], the dimensionality of this parametrization can be reduced while approximately retaining model independence. We set  $\epsilon'_{\oplus}=0$  [48, 49], set the phases  $\alpha_{1,2}=0$ , and disregard  $\varphi_{23}$  and  $\delta_{\rm NS}$  as unphysical [33, 34] (see Appendix A for a complete justification). As a result,  $H_{\rm mat}$  is real-valued and has three free parameters:

$$\epsilon_{\bigoplus}, \varphi_{12}, \varphi_{13}$$
 (13)

Any given point in the three-dimensional parameter space of this "generalized matter potential" (GMP) uniquely corresponds to a point in the standard parametrization described in Sec. IIA. When the vacuum Hamiltonian  $H_{\text{vac}}$  is included in the CP-conserving framework by setting  $\delta_{\rm CP} = 0$ , we can retain the usual minimal parameter ranges for the standard Pontecorvo-Maki-Nakagawa-Sakata (PMNS) [5, 35] mixing parameters and neutrino mass-squared differences [50] by choosing the ranges of the matter potential rotation angles as  $-\pi/2 \le \varphi_{ij} \le \pi/2$ . Due to the generalized mass ordering degeneracy explained in detail in Appendix A, when  $H_{\rm mat}$  is only described by  $(\epsilon_{\oplus}, \varphi_{12}, \varphi_{13})$ , it is sufficient to restrict  $\Delta m_{31(32)}^2 > 0$  and test both signs of  $\epsilon_{\oplus}$ . The two choices  $(\epsilon_{\oplus} = \pm 1, \varphi_{12} = 0, \varphi_{13} = 0)$  correspond to neutrino propagation with SM interactions given the normal neutrino mass ordering ("+") and the inverted neutrino mass ordering ("-"), respectively.

#### C. NSI effects on the oscillation probability

In our calculation we assume an atmospheric neutrino production height of  $h=20\,\mathrm{km}$  above the surface [51]. The zenith angle  $\vartheta$  then geometrically fixes the oscillation baseline [52] ranging from "upgoing," Earth-crossing ( $\cos\vartheta=-1,\ d\approx1.3\times10^4\,\mathrm{km}$ ) trajectories to "downgoing" ( $\cos\vartheta=1,\ d\approx20\,\mathrm{km}$ ) trajectories.

We approximate the Earth's matter density profile using twelve concentric uniform-density layers adopted from the preliminary reference Earth model (PREM) [53], with matter densities between about  $3\,\mathrm{g/cm^3}$  and  $13\,\mathrm{g/cm^3}$ . We take the relative electron-tonucleon number density  $Y_e^c = 0.466$  for the Earth's inner and outer core; for the mantle we choose  $Y_e^m = 0.496$ . The (nominal) values for the PMNS mixing parameters and the neutrino mass-squared differences are taken from a global fit to neutrino oscillation data [54, 55], except for  $\delta_{CP} = 0$ , to which the analysis is insensitive.

In Fig. 1 the oscillation probability  $P_{\mu\tau}$  is shown for three different NSI parameters as a function of the neutrino energy  $2 \,\text{GeV} \leq E_{\nu} \leq 1000 \,\text{GeV}$  for an inclined trajectory that only crosses the Earth's mantle. The chosen zenith angle of  $\cos(\vartheta) = -0.75$  corresponds to a baseline  $L \approx 9.6 \times 10^3 \,\text{km}$ . We show the corresponding standard interactions (SI) oscillation probability as a reference in each figure. Approximations employed in the discussions below are just for illustrative purposes. All oscillation probabilities underlying the analysis in this paper are obtained by solving the full three-neutrino evolution equation [56].

The top panel of Fig. 1 shows the oscillation probability  $P_{\mu\tau}$  that results from varying the GMP parameter  $\epsilon_{\oplus}$  while restricting the matter potential to the ee matrix element, i.e.,  $\varphi_{ij}=0$ . All of the cases correspond to a rescaling of the SM matter potential by the factor  $V_{\rm CC}(x) \to V'(x) = \epsilon_{\oplus} V_{\rm CC}(x) = \left(1 + \epsilon_{ee}^{\oplus} - \epsilon_{\mu\mu}^{\oplus}\right) V_{\rm CC}(x)$ .

The center and bottom panels of Fig. 1 show  $P_{\mu\tau}$  when the only source of NSI is  $\epsilon_{\tau\tau}^{\oplus} - \epsilon_{\mu\mu}^{\oplus}$  and  $\epsilon_{\mu\tau}^{\oplus}$ , respectively, in the latter assuming a real-valued NSI coupling for simplicity. For the more general case of complex-valued  $\epsilon_{\mu\tau}^{\oplus}$ , cf. Eq. (8), the value of the complex phase  $\delta_{\mu\tau}$  affects the impact of the magnitude  $|\epsilon_{\mu\tau}^{\oplus}|$  on the oscillation probabilities in the  $\mu$ - $\tau$  sector. For example, their leading-order perturbative expansions [57] reveal that a purely imaginary coupling  $\epsilon_{\mu\tau}^{\oplus} = i |\epsilon_{\mu\tau}^{\oplus}|$  (corresponding to  $\delta_{\mu\tau} = 90^{\circ}, 270^{\circ}$ ) is expected to result in less sensitivity at the probability level.

All oscillation probabilities  $P_{\alpha\beta}$  that are not given in Fig. 1 show similar or subdominant effects and can be found in Appendix B alongside a more detailed phenomenological discussion.

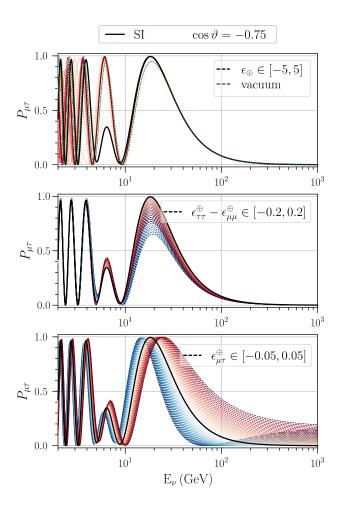


FIG. 1.  $P_{\mu\tau}$  oscillation probability of atmospheric neutrinos crossing the Earth at a zenith angle of  $\cos(\theta) = -0.75$ vs. the neutrino energy  $E_{\nu}$ . Shown are different realizations of three NSI parameters, each varied separately. These exhibit the most prominent features and discrepancies from the SM interactions (SI) case, taking into account the different importance of individual channels. In each panel, the SI case is represented by the black line. Blue dashed lines show the probabilities obtained for negative parameter values, while the red dashed lines are for positive values. Darker colors represent larger absolute values of the respective NSI parameter. Top panel: The effective matter potential  $\epsilon_{\oplus}$  of the GMP parametrization (cf. Sec. IIB) with  $-5 \le \epsilon_{\oplus} \le 5$ , restricting the matter potential to the ee matrix element, yielding  $\epsilon_{\oplus} = 1 + \epsilon_{ee}^{\oplus} - \epsilon_{\mu\mu}^{\oplus}$ . Apart from the SI case  $(\epsilon_{\oplus} = 1)$ , the no interactions case (vacuum,  $\epsilon_{\oplus} = 0$ ) is highlighted as a dashed green line. The blue lines denoting negative values are mostly covered by the dark red lines. Center panel: The NSI nonuniversality strength  $\epsilon_{\tau\tau}^{\oplus} - \epsilon_{\mu\mu}^{\oplus}$ , with  $-0.20 \le \epsilon_{\tau\tau}^{\oplus} - \epsilon_{\mu\mu}^{\oplus} \le 0.20$ . Bottom panel: The NSI coupling strength  $\epsilon_{\mu\tau}^{\oplus}$ , with  $-0.05 \le \epsilon_{\mu\tau}^{\oplus} \le 0.05$  and  $\delta_{\mu\tau} = 0^{\circ}$ .

# III. EVENT SELECTION WITH ICECUBE DEEPCORE

The in-ice array of the IceCube Neutrino Observatory, located at the Geographic South Pole, consists of 5160

individual photosensors. These form a cubic-kilometer-volume detector for Cherenkov emission of charged particles propagating through the Antarctic ice shield [58], allowing for the detection of neutrino interactions. The subarray at the center of IceCube, DeepCore, has an effective mass of approximately 10 Mton and is instrumented approximately five times more densely with respect to the standard IceCube array in order to lower IceCube's neutrino detection energy threshold to a few GeV [59]. In event topologies, we differentiate between "tracklike" extended light depositions along muon trajectories caused by  $\nu_{\mu}$  CC events and other, "cascadelike" events that predominantly consist of electromagnetic and hadronic showers.

The sample of events used in this work was collected in IceCube-DeepCore between April 2012 and May 2015. The event selection criteria only differ at the final selection level from those previously presented in [60] and [32] (sample " $\mathcal{B}$ " therein). Starting from triggered events passing the DeepCore online filter [59], the selection applies coincidence and containment criteria, using the surrounding IceCube modules as active veto. This reduces both the rates of atmospheric  $\mu^{\pm}$  and noise events by approximately eight orders of magnitude, leading to a sample with a purity of approximately 95% in atmospheric neutrinos and antineutrinos. To enhance sensitivity to NSI effects, we do not impose containment of the reconstructed stopping position of the event, and we keep all events whose reconstructed energy lies below 100 GeV while adopting the same lower bound of 5.6 GeV as previous analyses. All reconstructed zenith angles are accepted. We observe 47855 events in the sample, corresponding to an increase of  $\sim 15\%$  compared to sample "B." We employ identical methods as therein for obtaining the expected event distribution in all observable parameters from simulation, including detailed models of photon generation and propagation. The expected sample composition according to reaction channels at the best fit point within one of our NSI hypotheses is shown in Table I, split up into the "cascadelike" and "tracklike" morphological categories that also constitute a binning dimension of the event histograms (cf. Sec. IVB). For each event type, neutrinos dominate in the sample by a factor of about two to three times over antineutrinos, predominantly due to their larger cross sections [51]. Furthermore, muon neutrinos contribute a significantly higher fraction of events (CC:  $\sim 60\%$ ) than do electron neutrinos (CC:  $\sim 23\%$ ) or, in particular, tau neutrinos (CC:  $\sim 3\%$ ). Separation into "tracklike" and "cascadelike" events is based on the likelihood ratio obtained by reconstructing each event under two hypotheses: That of a cascade and track, expected for  $\nu_{\mu}$  CC interactions, and that of a single cascade, expected for all other interactions. The distribution of selected events in energy, direction and morphological category is shown in Fig. 2 (Sec. V).

TABLE I. Expected number of events for the best fit to data within the hypothesis of the generalized matter potential. The simulated events are broken down into all event types, including atmospheric  $\mu^{\pm}$ s. The numbers are split up into the "cascadelike" and "tracklike" event classification categories. The statistical uncertainties originate from limited simulation statistics.

Event type	Cascadelike	Tracklike
$\nu_e$ CC	$5756 \pm 20$	$1799 \pm 11$
$\bar{\nu}_e$ CC	$2481 \pm 13$	$765 \pm 7$
$\nu_{\mu}$ CC	$9811 \pm 27$	$9429 \pm 27$
$\bar{\nu}_{\mu}$ CC	$4328 \pm 18$	$4935 \pm 20$
$\nu_{\tau}$ CC	$835 \pm 7$	$317 \pm 4$
$\bar{\nu}_{\tau}$ CC	$374 \pm 5$	$144 \pm \ 3$
$\nu_e  { m NC}$	$465 \pm 6$	$141 \pm \ 3$
$\bar{\nu}_e  \mathrm{NC}$	$135 \pm 3$	$43 \pm 2$
$\nu_{\mu}  { m NC}$	$1731 \pm 11$	$569 \pm 7$
$\bar{\nu}_{\mu}  \mathrm{NC}$	$584 \pm 7$	$193 \pm 4$
$\nu_{\tau}   \mathrm{NC}$	$342 \pm 4$	$104 \pm 3$
$\bar{\nu}_{\tau}  \mathrm{NC}$	$93 \pm 2$	$31 \pm 1$
Background $(\mu^{\pm})$	$1187 \pm 37$	$1353 \pm 38$
Total predicted	$28123\pm57$	$19823\pm53$
Total observed	28202	19653

#### IV. ANALYSIS

## A. NSI hypotheses

The IceCube DeepCore event sample introduced in Sec. III is interpreted assuming Schrödinger-like evolution of three active neutrinos and six different matter Hamiltonians. Each represents a distinct NSI hypothesis, as summarized in Table II.

TABLE II. NSI hypotheses studied in this analysis of the Ice-Cube DeepCore event sample detailed in Sec. III. While the first two hypotheses allow only for lepton flavor nonuniversality, the following three allow only for lepton flavor violation. The last one, based on the generalized matter potential parametrization of the matter Hamiltonian in Eq. (9), places less restrictions on the NSI flavor structure.

Hypothesis	Parameters	Sampling grid
e-μ NU	$\epsilon_{ee}^{\oplus} - \epsilon_{\mu\mu}^{\oplus}$	[-5, 5]
$\mu$ - $\tau$ NU $e$ - $\mu$ FV	$egin{aligned} \epsilon_{ au au}^{\oplus} - \epsilon_{\mu\mu}^{\oplus} \ ig  \epsilon_{e\mu}^{\oplus} ig ,  \delta_{e\mu} \end{aligned}$	[-0.10, 0.10] $[0, 0.30] \times [0^{\circ}, 360^{\circ}]$
$e^{-\mu}$ FV $e^{-\tau}$ FV	$ \epsilon_{e\tau}^{\oplus} ,  \delta_{e\tau}$	$[0, 0.35] \times [0, 360^{\circ}]$
$\mu$ - $\tau$ FV	$\left \epsilon_{\mu au}^{\oplus}\right ,\delta_{\mu au}$	$[0, 0.07] \times [0^{\circ}, 360^{\circ}]$
GMP	$\epsilon_{\oplus},\varphi_{12},\varphi_{13}$	$[-10, 10] \times [-90^{\circ}, 90^{\circ}]^{2}$

The five phenomenological NSI parameters defined in Eqs. (7) and (8) are assumed to be nonzero "one-by-one" with the four remaining parameters fixed to zero in each case. Here we follow the convention in the literature of constraining NSI coupling strengths by allowing only one to be nonzero at a time [19]. This method is necessar-

ily model dependent; the most generally applicable constraints result from accounting for the correlations between all couplings. These correlations can lead to partial cancellations and thereby to weakened constraints compared to those resulting from assuming one coupling at a time [48]. Nevertheless, we take this approach in the first part of this NSI search, not least because there are several theoretical NSI models that accommodate the possibility of the existence of only a single or a small number of sizable coupling strengths relevant to neutrino propagation [17, 61, 62]. Unlike this work, none of the previous analyses using IceCube data [31, 63–65] have performed measurements of e- $\mu$  nonuniversality or of complex couplings.

Testing the generalized matter potential in Eq. (9) with three nonzero parameters  $\epsilon_{\oplus}$ ,  $\varphi_{12}$ , and  $\varphi_{13}$  has a reduced model dependence compared to the one-by-one fits. Moreover, probing all dimensions of this parameter space simultaneously is computationally feasible within our frequentist statistical framework due to the reduced dimensionality with respect to the parametrization in Eqs. (7) and (8).

# B. Statistical approach

We perform a  $\chi^2$  fit to a histogram of the observed events, binned in the reconstructed  $\tilde{\nu}$  energy  $E_{\rm reco}$ , cosine-zenith  $\cos(\vartheta_{\rm reco})$ , and event type. For  $E_{\rm reco}$ , we employ eight bins covering the range from  $10^{0.75} = 5.6 \, {\rm GeV}$  to  $10^{1.75} = 56.2 \, {\rm GeV}$  that are uniformly spaced in  $\log_{10}{(E_{\rm reco}/{\rm GeV})}$ , extended by one bin reaching up to  $100 \, {\rm GeV}$ . For  $\cos(\vartheta_{\rm reco})$ , we divide the range from -1 to 1 into eight uniformly spaced bins. The third histogram dimension is divided into the two flavor classification categories introduced in Sec. III, namely cascadelike and tracklike events. In total, there are  $N_{\rm bins} = 9 \times 8 \times 2 = 144 \, {\rm bins}$ .

Each hypothesis from Sec. IV A is fit to the three-dimensional event histogram through the minimization of a modified Pearson's  $\chi^2$  function defined as in [32, 60] (see App C for more detail). All fits are performed by finding the global  $\chi^2$  minimum  $\chi^2_{\min} \equiv \min \chi^2$  in the multidimensional space of NSI and nuisance parameters. The d=1,2,3-dimensional space defined by the respective NSI parameters<sup>4</sup> is furthermore mapped-out using a dense grid of the same dimension, consisting of  $N_g$  points  $\{g\}_{i=1,\dots,N_g} \in \mathcal{C}^d$ . From the difference between the  $\chi^2$  values resulting from minimizing with NSI parameter values fixed to the single grid points,  $\{\chi^2_{\min}\,(g_i)\}_{i=1,\dots,N_g}$ , and the global  $\chi^2_{\min}$ ,  $\Delta\chi^2$  profiles are obtained.

The sampling grids for all six hypotheses are specified

 $<sup>^4</sup>$  With d=1 for flavor-diagonal parameters, d=2 for flavor-violating complex parameters, and d=3 for the GMP parametrization.

in Table II. In each case, the number of points  $N_g$  is of the order of  $10^{2d}$ .

Due to the computational infeasibility of a Feldman-Cousins approach [66], we derive d-dimensional frequentist confidence regions by applying Wilks' theorem to a given  $\Delta \chi^2$  profile, i.e., by assuming that it behaves as a  $\chi^2$  distribution with d degrees of freedom [67]. In the case d=1, these confidence regions correspond to confidence intervals on the sampled NSI parameters. When d=2 or d=3, we determine the confidence regions and intervals in all d=1 and d=2 parameter subsets from the projections of the original, higher-dimensional  $\Delta \chi^2$  profile.

In order to prevent the lower-dimensional projections from getting biased due to the discrete nature of the samples in the NSI parameters to be optimized, the following routine is employed. For each point in the NSI parameters onto which the high-dimensional  $\Delta\chi^2$  profile is to be projected, we search for local minima on the (one- or two-dimensional) grid spanning the space of NSI parameters that have to be optimized. Each local minimum that is detected is used as a seed for an additional local minimization process. The best fit among the set of minimization outcomes is recorded and employed in the projection.

#### C. Nuisance parameters

A total of 15 nuisance parameters are optimized in addition to each considered set of NSI parameters. This implies that the  $\chi^2$  is a function of between 16 and 18 fit parameters, depending on the fit hypothesis. Table III gives a list of the nuisance parameters found to be relevant throughout MC studies, grouped according to their origin. Each parameter is specified together with its prior constraints, where applicable, as well as its allowed fit range. Both the choice of prior and fit range include our understanding of the behavior of the respective parameter. In addition, the fit ranges are restricted to avoid unphysical parameter space. We account for seven uncertainties related to the intrinsic flux of atmospheric neutrinos and their detection cross sections, where the unconstrained effective livetime represents several uncertainties related to the overall normalization of the observed event count.

Of the six vacuum Hamiltonian parameters, we only let  $\theta_{23}$  and  $\Delta m^2_{32}$  vary, without imposing any prior constraints. The remaining parameters have small impact on the event sample under study and are fixed to  $\theta_{12}=33.62^\circ$ ,  $\theta_{13}=8.54^\circ$ ,  $\Delta m^2_{21}=7.40\times 10^{-5}\,\mathrm{eV^2}$  [54, 55], and  $\delta_{\mathrm{CP}}=0$ .

TABLE III. Nuisance parameters employed by all NSI fits, as well as their associated Gaussian priors and fit ranges. For a given parameter with a prior, the range is specified as a number of standard deviations  $(\sigma)$  from the prior's nominal value. See text for the interpretation of all parameters.

Parameter	Prior	Fit range	
$\bar{\nu}$ flux & cross s	ection:		
$(\nu_e + \bar{\nu}_e)/(\nu_\mu + \bar{\nu}_\mu)$ ratio	$1.00\pm0.05$	$\pm 3\sigma$	
$\nu/\bar{\nu}$ ratio $(\sigma)$	$0.0 \pm 1.0$	$\pm 3\sigma$	
$\Delta \gamma_{\nu}$ (spectral index)	$0.0 \pm 0.1$	$\pm 3\sigma$	
Effective livetime (years)		[0, 3.8]	
$M_A^{\text{CCQE}}$ (quasielastic) (GeV)	$0.99^{+0.25}_{-0.15}$	$\pm 3\sigma$	
$M_A^{\text{res}}$ (resonance) (GeV)	$1.12 \pm 0.22$	$\pm 3\sigma$	
NC normalization	$1.0 \pm 0.2$	$\pm 3\sigma$	
Oscillation	ı:		
$\theta_{23}$ (°)		[30, 60]	
$\Delta m_{32}^2 \ (\times 10^{-3}  \text{eV}^2)$		[0.93, 3.93]	
Detector:			
Optical efficiency, overall (%)	$100 \pm 10$	$\pm 2\sigma$	
Optical efficiency, lateral $(\sigma)$	$0.0 \pm 1.0$	$^{+2.5\sigma}_{-2\sigma}$	
Optical efficiency, head-on (a.u.)		[-5, 2]	
Bulk ice, scattering (%)	$100 \pm 10$	$\pm 1\sigma$	
Bulk ice, absorption (%)	$100 \pm 10$	$\pm 1\sigma$	
$Atmospheric\ muons:$			
Atmospheric muon fraction (%)	•••	[0, 35]	

The detector related uncertainties include optical properties of the deep glacial ice and the photosensors' efficiency of detecting Cherenkov photons—both overall and depending on their angle of incidence.

The normalization of the atmospheric muon background distribution, given as a fraction of the total size of the event sample, is also included as an unconstrained nuisance parameter.

A more detailed interpretation of all nuisance parameters can be found in [32]. This also includes nuisance parameters that were found to be negligible, such as the upward-going vs. horizontal flux of electron neutrinos and local ice properties.

# V. RESULTS

Table IV gives an overview of the outcomes of the six separate NSI fits discussed in Sec. IV A. The outcome of fitting SI is shown in addition in order to set the null hypothesis which is nested within all NSI hypotheses. All fits are performed within the parameter space of the normal ordering, i.e.  $\Delta m_{32}^2 > 0$ . Depending on the NSI hypothesis under consideration in the respective fit, this choice does not a priori result in any loss of generality of the derived NSI constraints. We return to the mass ordering question below in the context of each set of fit results.

All outcomes are characterized by a goodness of fit in the range of 19 % to 22 %. The goodness of a given fit hypothesis is not determined from the  $\Delta \chi^2$  value in Ta-

<sup>&</sup>lt;sup>5</sup> The total computational cost of this exceeds the available resources by approximately one order of magnitude, driven by the large number of hypotheses and complex minimization.

TABLE IV. Summary of fit outcomes for the NSI hypotheses considered in Table II, together with the best fit values of all NSI parameters, the  $\Delta\chi^2$  values of the respective global  $\chi^2_{\rm min}$  with respect to the SI hypothesis as well as the corresponding p-values. Since the matter potential has no free parameters for the SI case, we show the best fit values of the two considered vacuum Hamiltonian parameters  $\Delta m^2_{32}$  and  $\theta_{23}$  instead.

Hypothesis	Best fit values	$\Delta\chi^2_{\rm SI}$	p
SI	$\Delta m_{32}^2 = 0.00237 \text{eV}^2,  \theta_{23} = 46.4^\circ$	0	0
$e$ - $\mu$ NU	$\epsilon_{ee}^{\oplus} - \epsilon_{\mu\mu}^{\oplus} = -0.59$	1.3	0.3
$\mu$ - $\tau$ NU	$\epsilon_{\tau\tau}^{\oplus} - \epsilon_{\mu\mu}^{\oplus} = 0.0016$	0.0	0.9
$e$ - $\mu$ FV	$ \epsilon_{e\mu}^{\oplus}  = 0.072,  \delta_{e\mu} = 343.7^{\circ}$	1.2	0.3
$e$ - $\tau$ FV	$ \epsilon_{e\tau}^{\oplus}  = 0.060,  \delta_{e\tau} = 35.5^{\circ}$	0.5	0.5
$\mu$ - $\tau$ FV	$ \epsilon_{\mu\tau}^{\oplus}  = 0.0030,  \delta_{\mu\tau} = 175.0^{\circ}$	0.1	0.8
GMP	$\epsilon_{\oplus} = 0.40,  \varphi_{12} = 2.3^{\circ},  \varphi_{13} = -4.7^{\circ}$	2.2	0.1

ble IV but by comparing the observed value of  $\chi^2_{\min}$  to the test-statistic distribution resulting from fitting the same hypothesis to a large number of statistically independent pseudoexperiments generated assuming SI. No nuisance parameter with an external constraint is found to experience a statistical pull from its best fit value beyond  $1.1\sigma$ , no matter which fit hypothesis is chosen (see Appendix D for more detail).

For computational reasons, the compatibility of the SI and NSI best fit hypothesis is tested using  $\Delta\chi^2$  instead of pseudoexperiments. In all cases, the best fit SI hypothesis is statistically compatible with the best fit NSI hypothesis: the strongest disfavoring of the SI hypothesis is observed for the assumption of e- $\mu$  nonuniversality, at approximately p=0.3. Our best fit values of the vacuum Hamiltonian parameters  $\Delta m_{32}^2$  and  $\theta_{23}$  under the SI hypothesis are compatible with the constraints found in the dedicated IceCube DeepCore analyses of Refs. [32, 60]. In addition, the best fit values of  $\Delta m_{32}^2$  and  $\theta_{23}$  under the various NSI hypotheses are within 2.5 % and 4 %, respectively, of the values obtained assuming the SI hypothesis.

In Fig. 2, we show  $E_{\text{reco}}$  slices of the observed event counts as a function of  $\cos(\vartheta_{\rm reco}) \leq 0$  for the two event classes (rows). In the figure, we have condensed the eight lowest energy bins into four slices, each of which covers two energy bins of the original binning used in the analysis. We also show the best fit of the generalized matter potential hypothesis, as well as three signal hypotheses with nonzero  $\epsilon_{\tau\tau}^{\oplus} - \epsilon_{\mu\mu}^{\oplus}$ ,  $\epsilon_{\mu\tau}^{\oplus}$ , or  $\epsilon_{e\mu}^{\oplus}$ . For the latter three, all nuisance parameters are set to the values obtained by the respective global best fit, with the NSI coupling strengths given in Table IV (see Appendix D for the detailed nuisance parameter values). Thus, the induced event count differences follow solely from choosing different NSI parameter values compared to those that fit the data best; the event distributions at all three best fit points would be barely distinguishable by eye from the fit of the generalized matter potential in Fig. 2. These differences in count are what is observable of the imprints

of NSI on the oscillation probability after superimposing the expected event distributions in  $E_{\rm reco}$ ,  $\cos(\vartheta_{\rm reco})$ , and event classification of both the atmospheric  $\mu^{\pm}$  background and the effective-area weighted oscillated fluxes of neutrinos and antineutrinos of all flavors; see the thirteen sample components in Table I.

#### A. One-by-one fits

#### 1. Flavor-nonuniversal NSI

Figure 3 shows observed  $\Delta\chi^2$  profiles as a function of the two differences of the flavor-diagonal NSI coupling strengths, namely  $\epsilon_{ee}^{\oplus} - \epsilon_{\mu\mu}^{\oplus}$  and  $\epsilon_{\tau\tau}^{\oplus} - \epsilon_{\mu\mu}^{\oplus}$ . In each case, all other coupling strengths are fixed to zero.

The shaded bands give the experimental sensitivity by showing the symmetrical central 68.3% and 90% confidence intervals of the  $\Delta\chi^2$  distributions obtained in fits to pseudoexperiments for the generation of which SI were assumed

Horizontal dashed lines denote the 68.3th, 90th, and 99.7th percentiles of a  $\chi^2$  distribution with one degree of freedom.

Vertical dash-dotted lines mark the values of the two parameters that leave flavor transitions unchanged with respect to SI. Since neutrino oscillation experiments are not sensitive to the overall scale of the flavor-diagonal NSI coupling strengths, these lines represent both the SI hypothesis and the hypothesis of flavor-universal NSI.

a. e- $\mu$  nonuniversality The left panel of Fig. 3 reveals that no constraints beyond  $\Delta\chi^2\approx 7.2$ , corresponding to a confidence level (CL) of approximately 99 %, can be placed on the e- $\mu$  nonuniversality parameter  $\epsilon_{ee}^{\oplus} - \epsilon_{\mu\mu}^{\oplus}$ . However, values outside of the union of intervals  $[-2.26, -1.27] \cup [-0.74, 0.32]$  are excluded at 90 % CL.

The vanishing impact from  $\theta_{12}$  and  $\delta_{CP}$  causes the sign of  $1+\epsilon_{ee}^{\oplus}-\epsilon_{\mu\mu}^{\oplus}$  to be fully degenerate with the mass ordering [68]. This applies similarly to  $\mu$ - $\tau$  nonuniversality and  $|\epsilon_{\mu\tau}^{\oplus}|$  flavor-violation. We therefore do not need to test solutions within the inverted ordering explicitly. When interpreted in terms of standard matter effects, the  $\Delta\chi^2$  profile asymmetry about  $\epsilon_{ee}^{\oplus}-\epsilon_{\mu\mu}^{\oplus}=-1$  suggests that the data slightly favors the normal ordering, corresponding to the point  $\epsilon_{ee}^{\oplus}-\epsilon_{\mu\mu}^{\oplus}=0$ , over the inverted ordering, corresponding to the point  $\epsilon_{ee}^{\oplus}-\epsilon_{\mu\mu}^{\oplus}=0$ , at the level of  $\Delta\chi^2\approx0.5^6$ . A more detailed discussion of the profile characteristics and their causes can be found in Appendix E.

b.  $\mu$ - $\tau$  nonuniversality From the right panel of Fig. 3, we find that the observed event sample is fully

<sup>&</sup>lt;sup>6</sup> See [69] for a statistically rigorous study of the neutrino mass ordering in the absence of NSI with two related IceCube DeepCore event samples.

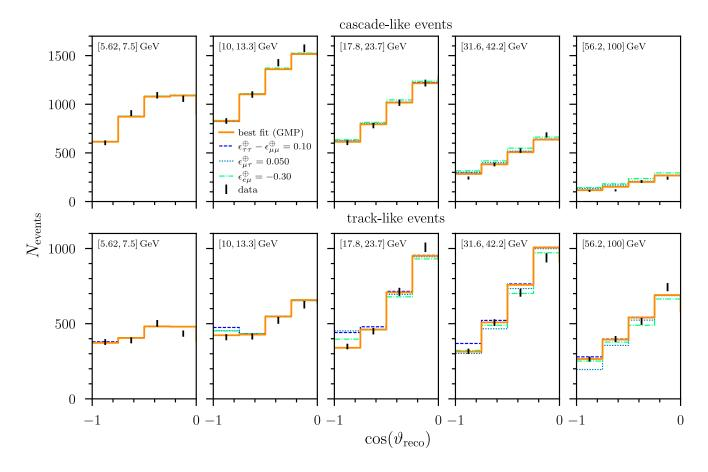


FIG. 2. Histograms of observed cascadelike events (top row) and tracklike events (bottom row) as a function of  $\cos(\vartheta_{\rm reco})$  for different slices in  $E_{\rm reco}$  (indicated at the top of each panel), together with the MC expectation under the generalized matter potential fit outcome, labeled as "best fit (GMP)." For display purposes, the eight lowest reconstructed energy bins have been merged into four, and only the upgoing region  $\cos(\vartheta_{\rm reco}) \leq 0$  is shown, where the largest NSI effects are expected. Also shown are the expected event distributions for one particular  $\mu$ - $\tau$  nonuniversality realization ( $\epsilon^{\oplus}_{\tau\tau} - \epsilon^{\oplus}_{\mu\mu} = 0.10$ ), one  $\mu$ - $\tau$  flavor violation realization ( $\epsilon^{\oplus}_{e\mu} = 0.050$ ), and one e- $\mu$  flavor-violation realization ( $\epsilon^{\oplus}_{e\mu} = -0.30$ ). In each of these three example NSI scenarios, all nuisance parameters are set to their respective global best fit values within the corresponding NSI parameter space.

compatible with NSI that are  $\mu$ - $\tau$  flavor universal, that is,  $\epsilon_{\tau\tau}^{\oplus} - \epsilon_{\mu\mu}^{\oplus} = 0$ . In contrast to the observed  $\Delta\chi^2$  profile under the hypothesis of e- $\mu$  nonuniversality, here the test statistic keeps increasing for large values of  $|\epsilon_{\tau\tau}^{\oplus} - \epsilon_{\mu\mu}^{\oplus}|$ , which allows for stringent constraints with values of  $\epsilon_{\tau\tau}^{\oplus} - \epsilon_{\mu\mu}^{\oplus}$  outside the interval [-0.041, 0.042] excluded by the data at 90 % CL. The sensitivity to this type of NSI stems almost exclusively from its impact on the  $\nu_{\mu}$  and  $\bar{\nu}_{\mu}$  survival probabilities, cf. Sec. II C. We find that the summation over neutrinos and antineutrinos in general does not lead to significant cancellations of the respective NSI signatures.

#### 2. Flavor-violating NSI

The central panel of the each of the three plots in Fig. 4 shows the observed 90 % CL contour ( $\Delta\chi^2\approx 4.61$ ) in the NSI magnitude and complex phase from the fit of a given

flavor-violating NSI coupling strength. The projection of the two-dimensional  $\Delta\chi^2$  profile onto the magnitude of the coupling strength is depicted on top, and that onto the complex phase on the right. Lines and shaded bands have the same meanings as in Fig. 3. Note that the SI case is located at the origin. The appropriate entry for  $\Delta\chi^2_{\rm SI}$  in Table IV provides the maximal projected  $\Delta\chi^2$  at which any value of the complex phase is disfavored, due to the projection method and the vanishing amplitude rendering the complex phase unphysical.

a.  $e-\mu$  flavor violation From Fig. 4 (left), the magnitude of  $e-\mu$  flavor-violating NSI is compatible with zero (or SI) at a significance level of approximately p=0.3 and an upper bound of  $|\epsilon_{e\mu}^{\oplus}| \leq 0.146$  (90 % CL) is obtained when the full range  $0^{\circ} \leq \delta_{e\mu} \leq 360^{\circ}$  is considered. A stronger constraint on the magnitude follows when  $\delta_{e\mu}$  is only allowed to take more disfavored values of  $160^{\circ}\pm90^{\circ}$ . In this limited range of  $\delta_{e\mu}$ , the NSI magnitude that best fits the data is zero. This explains the "plateau" in the projection onto  $\delta_{e\mu}$  with  $\Delta\chi^2 = \Delta\chi^2_{\rm SI} \approx 1.1$  (com-

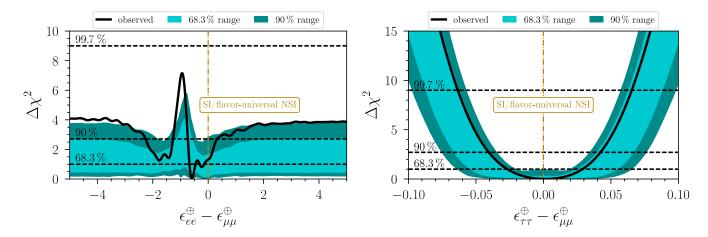


FIG. 3. Observed  $\Delta\chi^2$  profiles as a function of the effective NSI flavor nonuniversality parameters  $\epsilon_{ee}^{\oplus} - \epsilon_{\mu\mu}^{\oplus}$  (left) and  $\epsilon_{\tau\tau}^{\oplus} - \epsilon_{\mu\mu}^{\oplus}$  (right), together with the central 68.3% and 90% confidence intervals of the experimental sensitivity shown as shaded bands. See text for details.

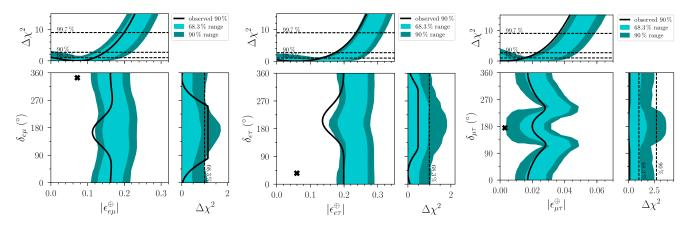


FIG. 4. Observed 90 % confidence regions in the magnitudes  $|\epsilon_{\alpha\beta}^{\oplus}|$  and phases  $\delta_{\alpha\beta}$  of the effective flavor-violating NSI coupling strengths  $\epsilon_{e\mu}^{\oplus}$  (left),  $\epsilon_{e\tau}^{\oplus}$  (middle), and  $\epsilon_{\mu\tau}^{\oplus}$  (right), together with each parameter's (projected) one-dimensional  $\Delta\chi^2$  profile. The best fit point for each pair of parameters is indicated by a cross. The central 68.3 % and 90 % confidence regions and intervals of the experimental sensitivity are shown as shaded bands. See text for details.

pare Table IV). A somewhat stronger exclusion of real negative values of  $\epsilon_{e\mu}^{\oplus}$  ( $\delta_{e\mu} \approx 180^{\circ}$ ) with respect to the expectation from pseudoexperiments for SI is observed.

Within the inverted ordering parameter space, the 90 % CL exclusion contour shifts to larger values of  $|\epsilon_{e\mu}^{\oplus}|$  by approximately 10 %; no change is observed for the one-dimensional  $|\epsilon_{e\mu}^{\oplus}|$  interval allowed at 90 % when the inverted ordering is adopted. Furthermore, the one-dimensional allowed intervals (at any CL) for both parameters obtained under the assumption of  $\Delta m_{32}^2 > 0$  also apply to the scenario in which the mass ordering is considered as a nuisance parameter. For the observed e- $\tau$  flavor-violation constraints switching from the normal ordering to the inverted ordering parameter space similarly has negligible impact.

b. e- $\tau$  flavor violation Compared to e- $\mu$  flavor violation, we find both qualitatively and quantitatively similar bounds on e- $\tau$  flavor violation; see Fig. 4 (mid-

dle). The 90 % CL upper bound on the NSI magnitude from optimizing over 0°  $\leq \delta_{e\tau} \leq 360^\circ$  is slightly larger,  $|\epsilon_{e\tau}^{\oplus}| \leq 0.173$ , and the best fit is well compatible with the SI hypothesis. For  $\delta_{e\tau}$  values in an approximately 90° range around 200°, a somewhat more constraining bound results for the magnitude. The NSI hypotheses corresponding to this limited range of  $\delta_{e\tau}$  best fit the data when  $|\epsilon_{e\tau}^{\oplus}| = 0$ , leading to a plateau in the projection onto  $\delta_{e\tau}$  with  $\Delta\chi^2 = \Delta\chi_{\rm SI}^2 \approx 0.5$ .

c.  $\mu$ - $\tau$  flavor violation The right side of Fig. 4 suggests that the selected event sample has significantly better sensitivity to  $\mu$ - $\tau$  flavor violation than to flavor violation in the electron sector considered in Sec. II C. When the full  $\delta_{\mu\tau}$  range is allowed,  $|\epsilon_{\mu\tau}^{\oplus}| \leq 0.0232$  at 90 % CL. We find the strongest bounds on the NSI magnitude for real NSI, i.e., for  $\delta_{\mu\tau}=0^{\circ}$  and  $\delta_{\mu\tau}=180^{\circ}$ . The data sample shows almost vanishing sensitivity to  $\delta_{\mu\tau}$ . This observation is in agreement with Table IV, which gives

TABLE V. Summary of 90 % CL constraints on NSI nonuniversality and flavor-violation parameters obtained by the one-by-one fits in this study, as well as on the parameters of the generalized matter potential, whose fit is discussed in Sec. VB.  $\Delta m_{32}^2 > 0$  is assumed everywhere, but does not introduce a loss of generality (see text for details).

Hypothesis	Parameter	Allowed interval (90 % CL)
$e$ - $\mu$ NU	$\epsilon_{ee}^{\oplus} - \epsilon_{ au au}^{\oplus}$	$[-2.26, -1.27] \cup [-0.74, 0.32]$
$\mu\text{-}\tau$ NU	$\epsilon_{ au au}^{\oplus} - \epsilon_{\mu\mu}^{\oplus}$	[-0.041, 0.042]
$e$ - $\mu$ FV	$\left \epsilon_{e\mu}^{\oplus}\right $	$\leq 0.146$
e-τ FV	$egin{array}{c} \delta_{e\mu} \ \left  \epsilon_{e au}^{\oplus}  ight  \end{array}$	$[0^{\circ}, 360^{\circ}]$ $\leq 0.173$
e-7 F V	$\delta_{e au}$	$[0^\circ, 360^\circ]$
$\mu$ - $\tau$ FV	$\left \epsilon_{\mu au}^{\oplus} ight $	$\leq 0.0232$
	$\delta_{\mu au}$	[0°, 360°]
	$\epsilon_\oplus$	$[-1.2, -0.3] \cup [0.2, 1.4]$
GMP	$arphi_{12}$	$[-9^\circ, 8^\circ]$
	$arphi_{13}$	$[-14^{\circ}, 9^{\circ}]$

 $\Delta\chi^2_{\rm SI}\approx 0.1$  as the maximum of the  $\Delta\chi^2$  projection onto  $\delta_{\mu\tau}$ . Hypotheses with  $\delta_{\mu\tau}\approx 125^\circ$  and  $\delta_{\mu\tau}\approx 235^\circ$  result in the weakest constraints on the magnitude, not those with  $\delta_{\mu\tau}=90^\circ$  or  $\delta_{\mu\tau}=270^\circ$ , for which the contribution of the magnitude  $|\epsilon_{\mu\tau}^{\oplus}|$  to the oscillation probabilities in the  $\mu\text{-}\tau$  sector is reduced, see Sec. II C. Pseudoexperiments suggest that such a deviation is characteristic of considering the joint  $\nu_{\mu}$  CC and  $\bar{\nu}_{\mu}$  CC event distribution. Indeed, the strength of cancellations between the effects of  $|\epsilon_{\mu\tau}^{\oplus}|$  on neutrino and antineutrino channels in the medium- to high-energy regime depends on the value of  $\delta_{\mu\tau}$ .

# 3. Summary and experiment comparison

Table V compiles a summary of the constraints (at  $90\,\%$  CL) placed by this analysis on the NSI flavor nonuniversality and flavor-violation parameters. Both SI and flavor-universal NSI (in the case of flavor-diagonal couplings) are compatible with each best fit NSI hypothesis. None of the complex phases are constrained at  $90\,\%$  CL.

For comparison with existing measurements, in Fig. 5 we restrict the flavor-violating coupling strengths to the real plane, defined by  $\delta_{\alpha\beta}=0^{\circ},180^{\circ}$ , and show the 90 % CL intervals for the real-valued signed coupling strengths  $\epsilon_{\alpha\beta}^{\oplus}$ . The lower limits ( $\delta_{\alpha\beta}=180^{\circ}$ ) on  $\epsilon_{e\mu}^{\oplus}$  and  $\epsilon_{e\tau}^{\oplus}$  are stronger than their upper limits ( $\delta_{\alpha\beta}=0^{\circ}$ ). The latter reproduce the constraints on the NSI magnitudes  $|\epsilon_{e\mu}^{\oplus}|$  and  $|\epsilon_{e\tau}^{\oplus}|$  that are found under the hypotheses of complex coupling strengths in Table V. In the case of  $\epsilon_{\mu\tau}^{\oplus}$ , the upper limit is slightly stronger than the lower limit,  $-0.0165 \leq \epsilon_{\mu\tau}^{\oplus} \leq 0.0130$ . This range is fully compatible with, and smaller than, that reported by our previous

study,  $-0.020 \le \epsilon_{\mu\tau}^{\oplus} \le 0.024$  [31].<sup>7</sup> Neither of the magnitudes of the upper or the lower limit reproduces the limit on  $|\epsilon_{\mu\tau}^{\oplus}|$  in Table V because the sensitivity of the event sample to  $|\epsilon_{\mu\tau}^{\oplus}|$  is weakest for a complex coupling strength (cf. Fig. 4).

Data from a number of other neutrino experiments has been used to set limits on the NSI coupling strengths  $\epsilon_{\alpha\beta}^{uV,dV}$ , which we have rescaled for consistency with the definition of the effective coupling strengths for Earth matter, Eq. (6). Figure 5 contains results reporting one-dimensional 90% CL intervals, almost all of which are based on one-by-one fits similar to those discussed in Sec. VA. Among these are limits on  $\epsilon_{\tau\tau}^{\oplus} - \epsilon_{\mu\mu}^{\oplus}$  and  $\epsilon_{\mu\tau}^{\oplus}$  (with correlations) obtained from atmospheric neutrino data collected by Super-Kamiokande [70], as well as limits on  $\epsilon_{\mu\tau}^{\oplus}$  from long-baseline accelerator  $\bar{\nu}_{\mu}$  disappearance data from MINOS [71] and high-energy atmospheric  $\bar{\nu}_{\mu}$  disappearance data from IceCube [64] (labeled "IC 2017"), respectively. Furthermore, we show the limits on flavor-violating coupling strengths reported by an analysis of the published timing (or flavor) data from coherent elastic neutrino-nucleus scattering (CE $\nu$ NS) at COHERENT [72]. Here, the assumed underlying NSI model based on the exchange of a Z' mediator with  $M_{Z'} \sim \mathcal{O}(10\,\mathrm{MeV})$  dictates  $\epsilon^u_{\alpha\beta} = \epsilon^d_{\alpha\beta}$ , so that no cancellations between NSI with different quark flavors occur (see [73] for a comprehensive analysis).

While  $\text{CE}\nu\text{NS}$  only yields constraints that are valid for a new physics energy scale above  $\mathcal{O}(10\,\text{MeV})$ , it is sensitive to the individual flavor-diagonal coupling strengths  $\epsilon_{ee}^{uV,dV}$  and  $\epsilon_{\mu\mu}^{uV,dV}$  (not depicted in Fig. 5)—in contrast to neutrino oscillation experiments. Similarly, our results are not directly comparable to NSI limits set in collider experiments as these commonly depend strongly on the underlying model and new physics energy scale [74].

Figure 5 additionally allows gauging the impact of the increased event statistics and the inclusion of higher-energy events in our sample compared to a study with public IceCube DeepCore data in [65], labeled "IC DC 2020 (public)." The widths of the 90 % CL intervals are smaller by between  $\sim 25\,\%$  (for  $\epsilon_{\tau\tau}^{\oplus} - \epsilon_{\mu\mu}^{\oplus}$ ,  $\epsilon_{e\tau}^{\oplus}$ ,  $\epsilon_{\mu\tau}^{\oplus}$ ) and  $\sim 50\,\%$  ( $\epsilon_{e\mu}^{\oplus}$ ).

We also display the limits derived in a combined analysis of global neutrino oscillation datasets with negligible sensitivity to CP-violating effects [30] ("global 2018"). The global analysis only assumes the coupling strengths  $\epsilon_{\alpha\beta}^{uV,dV}$  to be nonzero; their flavor structure is taken to be independent of the quark type. The fact that correlations between NSI couplings with different flavor indices are fully taken into account explains why these constraints are no more stringent than those found in this study.

<sup>&</sup>lt;sup>7</sup> After translating from NSI with down quarks to the effective coupling strengths in Eq. (6).

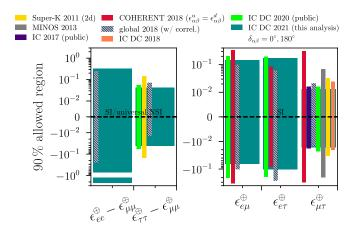


FIG. 5. Summary of the one-by-one constraints at 90 % CL on real NSI nonuniversality and flavor-violation parameters obtained in this study (labeled as "IC DC 2021") compared to previous limits [30, 31, 64, 65, 70–72]. Constraints on the magnitudes of complex NSI parameters are given for the respective phase restricted to  $\delta_{\alpha\beta}=0^{\circ}$ , 180°. See text for details.

#### B. Generalized matter potential

Our final fit to data employs the generalized matter potential that is characterized by the three intrinsic NSI parameters ( $\epsilon_{\oplus}, \varphi_{12}, \varphi_{13}$ ). Figure 6 shows the resulting constraints, by means of the projected one- and two-dimensional  $\Delta\chi^2$  profiles. In terms of the five standard NSI parameters, the indicated best fit, also given in Table IV, corresponds to

$$\begin{split} \epsilon_{ee}^{\oplus} - \epsilon_{\mu\mu}^{\oplus} &= -0.60 \ , \quad \epsilon_{\tau\tau}^{\oplus} - \epsilon_{\mu\mu}^{\oplus} = 0.0020 \ , \\ \epsilon_{e\mu}^{\oplus} &= -0.016 \ , \quad \epsilon_{e\tau}^{\oplus} = 0.033 \ , \quad \epsilon_{\mu\tau}^{\oplus} = -0.0013 \ . \end{split}$$

It is weakly favored over the hypothesis of SI (or flavoruniversal NSI) by  $\Delta \chi^2 = 2.2$ , corresponding to p = 0.1, cf. Table IV. This difference cannot be directly derived from any of the projections in Fig. 6, as none of them explicitly show the corresponding grid points  $(\epsilon_{\oplus} = \pm 1, \varphi_{12} = 0, \varphi_{13} = 0)$ .

The one-dimensional projections yield the following 90 % confidence intervals (optimized over the two remaining matter potential parameters and all nuisance parameters in each case):  $-9^{\circ} \leq \varphi_{12} \leq 8^{\circ}, -14^{\circ} \leq \varphi_{13} \leq 9^{\circ},$  and the union of intervals  $[-1.2, -0.3] \cup [0.2, 1.4]$  for  $\epsilon_{\oplus}$ . The fact that  $\varphi_{12}$  and  $\varphi_{13}$  are allowed to vary does not have a significant weakening effect on the bounds on  $\epsilon_{\oplus}$  at 90 % CL, nor does it change the overall shape of its  $\Delta \chi^2$  profile (compare  $\epsilon_{ee}^{\oplus} - \epsilon_{\mu\mu}^{\oplus}$  in Fig. 3). The two-dimensional  $\Delta \chi^2$  projection onto  $(\epsilon_{\oplus}, \varphi_{12})$  demonstrates that  $|\epsilon_{\oplus}| \geq 0.05$  is excluded at a significance greater than 99.7 % when  $|\varphi_{12}| \geq 10^{\circ}$ , for any value of  $\varphi_{13}$ . Similarly, the projection onto  $(\epsilon_{\oplus}, \varphi_{13})$  implies that  $|\epsilon_{\oplus}| \geq 0.1$  is excluded at a significance greater than 99.7 % when  $|\varphi_{13}| \geq 20^{\circ}$ , for any value of  $\varphi_{12}$ . For smaller values of  $|\varphi_{12}|$  and  $|\varphi_{13}|$ , no 99.7 % bound on  $\epsilon_{\oplus}$  is obtained.

Conversely, in the projection onto  $(\varphi_{12}, \varphi_{13})$ , constraints can be set at 90% CL. However, the maximal significance of excluding any particular pair of values of the matter rotation angles cannot exceed the  $\Delta\chi^2$  value of the vacuum hypothesis, which renders both parameters unphysical. Combined with the lacking bound on  $\epsilon_{\oplus}$  at the 99.7% CL this results in the "crosslike" shape formed by the corresponding contours in the two upper  $\Delta\chi^2$  projections in Fig. 6.

Finally, we point out that these constraints do not suffer from a loss of generality due to the normal ordering assumption in the fit, for the reasons given in Sec. II A.

#### VI. CONCLUSION

We have presented a comprehensive study of nonstandard interactions in the propagation of atmospheric neutrinos observed with IceCube DeepCore within the general framework of three flavor neutrino oscillations. Instead of exclusively focusing on NSI in the  $\mu$ - $\tau$  sector, as was done in our previous analysis [31], we have taken an extended approach that tests all five effective flavor-nonuniversal and flavor-violating NSI coupling strengths for Earth matter individually. In particular, this includes studies of NSI involving the electron flavor, which are not common targets of atmospheric neutrino experiments. All our measurements yield results that are statistically compatible with SM neutrino interactions, i.e., neutrino oscillations with standard matter effects.

The sample of 47855 events with reconstructed energies between 5.6 GeV and 100 GeV was created from three years of data taken with IceCube DeepCore and contains significant contributions from the interactions of neutrinos and antineutrinos of all flavors. One-by-one NSI parameter fits to this sample result in limits (quoted at 90 % CL) of similar power with respect to existing global limits on the magnitudes of all five NSI parameters observable by atmospheric neutrino experiments. Those that apply to  $\mu$ - $\tau$  nonuniversality and flavor-violation strengths are of the order of  $10^{-2}$  and are as, or more, stringent than limits obtained with other oscillation experiments or other IceCube (DeepCore) event samples. Weaker  $\mathcal{O}(1)$ constraints apply to  $e-\mu$  nonuniversality, or, when reinterpreted in terms of SM interactions, to the strength of the Earth's standard matter potential.

With a separate fit we have investigated a more general flavor structure of the Earth's matter potential, in a manner similar to recent global NSI fits [30, 33, 34]. The adopted parametrization naturally includes NSI hypotheses that lead to cancellations of the induced matter effects in the survival probabilities of atmospheric muon neutrinos and antineutrinos. Within this framework, we have shown that the event sample allows for simultaneous constraints of the overall strength of the matter potential and its flavor structure at 90 % CL, whereas no constraint emerges at 99.7 % CL.

Because of the vanishing momentum transfer in the

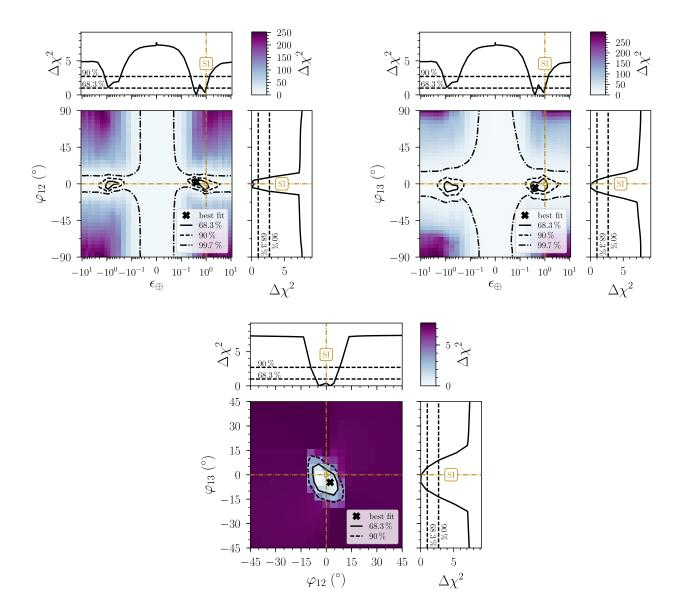


FIG. 6. Observed 68.3 %, 90 %, and 99.7 % confidence regions for parameters  $\epsilon_{\oplus}$ ,  $\varphi_{12}$ , and  $\varphi_{13}$ , together with each parameter's projected one-dimensional  $\Delta\chi^2$  profile. The color in each of the three large panels encodes the local value of the projected two-dimensional  $\Delta\chi^2$  profile. The best fit point for each pair of parameters is indicated by a cross. The SI/flavor-universal NSI hypothesis, indicated by the dash-dotted lines, is located at  $\epsilon_{\oplus} = 1$ ,  $\varphi_{12} = 0$ ,  $\varphi_{13} = 0$ . See text for details. This is the first time the GMP overall scale and flavor structure are constrained simultaneously using IceCube DeepCore data.

coherent forward scattering processes that generate the neutrino matter potential, our constraints apply independently of the new physics energy scale responsible for NSI. This distinguishes our measurements from those performed at experiments investigating coherent neutrino scattering, deep inelastic neutrino scattering, or at high-energy colliders.

Future versions of this analysis may profit from enhanced minimization approaches, as the computational limitations of this analysis are closely connected to the challenges of minimizing a high-dimensional parameter space with a large number of local minima. For upcoming NSI measurements with IceCube and its low-

energy extension DeepCore, a significant increase in event statistics and an extended energy range compared to the analysis presented in this paper are expected. Furthermore, the imminent IceCube Upgrade [75] will increase the detection efficiency and improve the reconstruction capabilities for atmospheric neutrinos with respect to DeepCore, and lower the energy threshold to allow high-statistics measurements with  $\sim 1\,\mathrm{GeV}$  atmospheric neutrinos. It will thus facilitate the determination of the overall strength of the Earth's matter potential and improve IceCube's ability to distinguish NSI from standard matter effects [76].

#### ACKNOWLEDGMENTS

The IceCube collaboration acknowledges the significant contributions to this manuscript from Thomas Ehrhardt and Elisa Lohfink. The authors gratefully acknowledge the support from the following agencies and institutions: USA – U.S. National Science Foundation-Office of Polar Programs, U.S. National Science Foundation-Physics Division, U.S. National Science Foundation-EPSCoR, Wisconsin Alumni Research Foundation, Center for High Throughput Computing (CHTC) at the University of Wisconsin-Madison, Open Science Grid (OSG), Extreme Science and Engineering Discovery Environment (XSEDE), Frontera computing project at the Texas Advanced Computing Center, U.S. Department of Energy-National Energy Research Scientific Computing Center, Particle astrophysics research computing center at the University of Maryland, Institute for Cyber-Enabled Research at Michigan State University, and Astroparticle physics computational facility at Marquette University; Belgium - Funds for Scientific Research (FRS-FNRS and FWO), FWO Odysseus and Big Science programmes, and Belgian Federal Science Policy Office (Belspo); Germany - Bundesministerium für Bildung und Forschung (BMBF), Deutsche Forschungsgemeinschaft (DFG), Helmholtz Alliance for Astroparticle Physics (HAP), Initiative and Networking Fund of the Helmholtz Association, Deutsches Elektronen Synchrotron (DESY), and High Performance Computing cluster of the RWTH Aachen; Sweden – Swedish Research Council, Swedish Polar Research Secretariat, Swedish National Infrastructure for Computing (SNIC), and Knut and Alice Wallenberg Foundation; Australia - Australian Research Council; Canada - Natural Sciences and Engineering Research Council of Canada, Calcul Québec, Compute Ontario, Canada Foundation for Innovation, WestGrid, and Compute Canada; Denmark – Villum Fonden and Carlsberg Foundation; New Zealand - Marsden Fund; Japan - Japan Society for Promotion of Science (JSPS) and Institute for Global Prominent Research (IGPR) of Chiba University; Korea – National Research Foundation of Korea (NRF); Switzerland – Swiss National Science Foundation (SNSF): United Kingdom - Department of Physics, University of Oxford. This work has been supported by the Cluster of Excellence "Precision Physics, Fundamental Interactions, and Structure of Matter" (PRISMA+ EXC 2118/1) funded by the German Research Foundation (DFG) within the German Excellence Strategy (Project ID 39083149). Parts of this research were conducted using the supercomputer Mogon and/or advisory services offered by Johannes Gutenberg University Mainz (hpc.uni-mainz.de), which is a member of the AHRP (Alliance for High Performance Computing in Rhineland Palatinate, www.ahrp.info) and the Gauss Alliance e.V.

#### Appendix A: GMP parametrization

As described in Sec. II A, the alternative NSI parametrization that this analysis uses constitutes three rotations: Two real rotations through the angles  $\varphi_{12}$  and  $\varphi_{13}$  in the 1-2 and 1-3 planes, respectively as well as a complex rotation through the angle  $\varphi_{23}$  and the phase  $\delta_{\rm NS}$ .

This parametrization has the advantage that physicsrelated arguments allow reducing its dimensionality while approximately retaining model independence. Specifically, Refs. [48, 49] show that the disappearance of atmospheric muon neutrinos with energies  $E_{\nu} \gtrsim \mathcal{O}(10\,\text{GeV})$ proceeds with the same dependence on the baseline-toenergy ratio  $L/E_{\nu}$  as in vacuum when  $H_{\rm mat}$  has two degenerate eigenvalues. For experiments sensitive mostly to muon neutrino disappearance, this scenario is expected to result in the weakest constraints on matter effects [48, 49], and can be realized by setting  $\epsilon'_{\oplus} = 0$  in Eq. (10). This in turn renders  $\varphi_{23}$  and  $\delta_{\rm NS}$  unphysical. Such an approach was taken by Refs. [30, 33, 34] in their analyses of atmospheric neutrino data. In addition, as argued in [30], existing data from atmospheric neutrino experiments has little sensitivity to CP-violating effects, which justifies setting the phases  $\alpha_{1,2} = 0$ . In this case,  $H_{\rm mat}$  is real and has three parameters,  $(\epsilon_{\oplus}, \varphi_{12}, \varphi_{13})$ .

In the remainder of this paper, we refer to this parametrization as the "generalized matter potential" (GMP). Any given point in the corresponding three-dimensional parameter space uniquely determines the NSI nonuniversality and flavor-violation parameters in the standard parametrization (see for example [30]):

$$\begin{array}{lll} \epsilon_{ee}^{\oplus} - \epsilon_{\mu\mu}^{\oplus} &=& \epsilon_{\oplus}(\cos^2\phi_{12} - \sin^2\phi_{12})\cos^2\phi_{13} - 1 \; , \; \; (A1) \\ \epsilon_{\tau\tau}^{\oplus} - \epsilon_{\mu\mu}^{\oplus} &=& \epsilon_{\oplus}(\sin^2\phi_{13} - \sin^2\phi_{12}\cos^2\phi_{13}) \; , \; \; (A2) \\ \epsilon_{e\mu}^{\oplus} &=& -\epsilon_{\oplus}\cos\phi_{12}\sin\phi_{12}\cos^2\phi_{13} \; , \; \; (A3) \\ \epsilon_{e\tau}^{\oplus} &=& -\epsilon_{\oplus}\cos\phi_{12}\cos\phi_{13}\sin\phi_{13} \; , \; \; (A4) \\ \epsilon_{\mu\tau}^{\oplus} &=& \epsilon_{\oplus}\sin\phi_{12}\cos\phi_{13}\sin\phi_{13} \; . \; \; (A5) \end{array}$$

When  $H_{\rm vac}$  is included in the CP-conserving framework by setting  $\delta_{\rm CP}=0$ , it is possible to retain the usual minimal parameter ranges for the standard PMNS mixing parameters and neutrino mass-squared differences [50] by choosing the ranges of the matter-potential rotation angles as  $-\pi/2 \le \varphi_{ij} \le \pi/2$ .

Neutrino evolution is invariant under  $H_{\nu} \rightarrow -(H_{\nu})^*$  [33]. In vacuum this implies that the two signs of  $\Delta m_{31(32)}^2$  cannot be distinguished as long as the most general ranges for  $\theta_{12}$  and  $\delta_{CP}$  are retained. This degeneracy is broken in matter with SI. However, it reappears as the "generalized mass ordering degeneracy" once NSI

 $<sup>^{8}</sup>$  The presence of NSI would lead to degeneracies that impede the

are introduced, because  $H_{\rm mat}(x) \to -[H_{\rm mat}(x)]^*$  can be implemented by [68]

$$\begin{split} \left[ \epsilon_{ee}^{\oplus}(x) - \epsilon_{\mu\mu}^{\oplus}(x) \right] &\to - \left[ \epsilon_{ee}^{\oplus}(x) - \epsilon_{\mu\mu}^{\oplus}(x) \right] - 2 \;, \\ \left[ \epsilon_{\tau\tau}^{\oplus}(x) - \epsilon_{\mu\mu}^{\oplus}(x) \right] &\to - \left[ \epsilon_{\tau\tau}^{\oplus}(x) - \epsilon_{\mu\mu}^{\oplus}(x) \right] \;, \qquad (A6) \\ \epsilon_{\alpha\beta}^{\oplus}(x) &\to - \epsilon_{\alpha\beta}^{\oplus}(x) \quad (\alpha \neq \beta) \;. \end{split}$$

In the Earth, where the effective NSI couplings have little variation along the neutrino trajectory, cf. Eq. (6), the degeneracy is almost exact. When  $H_{\rm mat}$  is only described by  $(\epsilon_{\oplus}, \varphi_{12}, \varphi_{13})$ , it is therefore sufficient to restrict  $\Delta m_{31(32)}^2 > 0$  and test both signs of  $\epsilon_{\oplus}$ . The two choices  $(\epsilon_{\oplus} = \pm 1, \varphi_{12} = 0, \varphi_{13} = 0)$  correspond to neutrino propagation with SI given the normal ordering ("+") and the inverted ordering ("-"), respectively.

# Appendix B: NSI phenomenology at the probability level

At the GeV-scale energies considered here, all transitions involving  $\nu_e$  are suppressed in vacuum compared to those not involving  $\nu_e$ . For energies above a few GeV,  $\nu_e \to \nu_{e,\mu,\tau}$  transitions are driven by the mixing angle  $\theta_{13}$  and the "atmospheric" mass-squared difference  $\Delta m_{32}^2$ , with negligible corrections due to the "solar" mass-squared difference  $\Delta m_{21}^2$ . For  $\Delta m_{32}^2 > 0$ —the baseline assumption in the example cases in this paper—SM matter effects in general lead to an enhancement of the transitions involving  $\nu_e$ , while a negative matter potential in general leads to their suppression.<sup>9</sup>

In Figs. 7 - 11 oscillation probabilities  $P_{\alpha\beta}$  are shown for different NSI parameters. As all neutrino flavors are considered in this study, no individual oscillation channel can be singled out a priori. However, at the energies considered in this paper, the tau neutrino fluxes generated in the atmosphere are negligible [77], resulting in a restriction to  $\alpha \in (e, \mu)$ . Also, neutrino absorption is not relevant below the TeV scale [52]. In all cases, in the absence of intrinsic CP violation (i.e.,  $\delta_{CP} = 0$  or  $\delta_{CP} = \pi$  and real NSI coupling strengths) the Earth's symmetric matter potential with respect to the midpoint of any given trajectory, V(x) = V(L - x), implies that  $P_{\alpha\beta} = P_{\beta\alpha}$  (apart from negligible short-scale corrections due to  $h_{\text{prod}} \neq -d_{\text{det}}$ ) [78].

## 1. Nonzero single NSI parameters

a. Nonzero  $\epsilon_{\oplus}$  (rescaled SM matter potential) The oscillation probabilities  $P_{\alpha\beta}$  shown in Fig. 7 result from varying  $\epsilon_{\oplus} \in [-5,5]$  while restricting the matter potential to the ee entry, i.e.,  $\varphi_{ij}=0$ , yielding effects corresponding to a rescaling of the SM matter potential by the factor  $V_{\rm CC}(x) \to V'(x) = \epsilon_{\oplus} V_{\rm CC}(x) = \left(1 + \epsilon_{ee}^{\oplus} - \epsilon_{\mu\mu}^{\oplus}\right) V_{\rm CC}(x)$ .

Typically, the  $\nu_e$  disappearance probability,  $1 - P_{ee}$ , in vacuum remains small in the limit  $\Delta m_{21}^2 \to 0$ . In contrast to this, when  $\epsilon_{\oplus} > 0$ , the resonance condition can be satisfied (given  $\Delta m_{32}^2 > 0$  and  $\theta_{13} < \pi/4$ ). In this case, the effective 1-3 mixing angle in matter becomes maximal. A complete disappearance of  $\nu_e$  can therefore be observed in principle at a resonance energy  $E_R$ which is inversely proportional to the average value of the slowly changing rescaled matter potential along the neutrino trajectory,  $\epsilon_{\oplus} \langle V_{\rm CC} \rangle$ . For the Earth's mantle and SI,  $E_R^{\rm SI} \approx 6 \, {\rm GeV}$ . The example trajectory in Fig. 7 is chosen such that the oscillation phase leads to a nearly complete disappearance of  $\nu_e$  at this energy. The transition probabilities to  $\nu_{\mu}$  and  $\nu_{\tau}$  are nearly identical since the 2-3 mixing is close to maximal. A complete disappearance is also observed for a value of  $\epsilon_{\oplus} \approx 3$  and  $E_R \approx 2 \, \text{GeV}$ . Negative values of  $\epsilon_{\oplus}$  together with  $\Delta m_{32}^2 > 0$  do not give rise to a similar enhancement. Consequently, there are no significant transitions  $\nu_e \to \nu_{\mu,\tau}$  for  $\epsilon_{\oplus} < 0$ . Instead, the antineutrino transitions  $\bar{\nu}_e \to \bar{\nu}_{e,\mu,\tau}$  are then subject to the matter effects detailed above.

Figure 7 further demonstrates that  $\nu_e$  decouples from the evolution and that the transitions  $\nu_{\mu} \to \nu_{\mu,\tau}$  proceed as in vacuum for sufficiently high energy,  $E_{\nu} \gtrsim 20\,\mathrm{GeV}$  for the considered trajectory—irrespective of the value of  $\epsilon_{\oplus}$ . At sufficiently low energies of a few GeV, the simple two-neutrino picture no longer applies, and rather complex corrections due to 1-3 mixing need to be taken into account. For their discussion see, for example, Refs. [46, 79].

b. Nonzero  $\epsilon_{\tau\tau}^{\oplus} - \epsilon_{\mu\mu}^{\oplus}$  or  $\epsilon_{\mu\tau}^{\oplus}$ . In case  $\epsilon_{\tau\tau}^{\oplus} - \epsilon_{\mu\mu}^{\oplus}$  is the only source of NSI—cf. Fig. 8 for variations  $\epsilon_{\tau\tau}^{\oplus} - \epsilon_{\mu\mu}^{\oplus} \in [-0.20, 0.20]$ —the nonuniversality gives rise to an effective potential in the decoupled  $\mu$ - $\tau$  system that was introduced in the previous section. As detailed in [63], the 2-3 mixing in matter is modified according to the standard MSW mechanism, but with a potential  $V'(x) = (\epsilon_{\tau\tau}^{\oplus} - \epsilon_{\mu\mu}^{\oplus}) V_{\rm CC}(x)$ . For a given sign of the nonuniversality, whether the resonance occurs in the neutrino or the antineutrino channel depends on the octant of  $\theta_{23}$ . Since the 2-3 mixing in vacuum is nearly maximal, the introduction of nonzero  $\epsilon_{\tau\tau}^{\oplus} - \epsilon_{\mu\mu}^{\oplus}$  in general leads to a reduction of the mixing. The main observable consequence of  $\epsilon_{\tau\tau}^{\oplus} - \epsilon_{\mu\mu}^{\oplus}$  is therefore the increased survival probability of both atmospheric  $\nu_{\mu}$ 's and  $\bar{\nu}_{\mu}$ 's across the broad range of energies at which the  $\mu$ - $\tau$  system is decoupled.

In contrast to the  $\epsilon_{\tau\tau}^{\oplus}$  –  $\epsilon_{\mu\mu}^{\oplus}$ -only case, when  $\epsilon_{\mu\tau}^{\oplus}$  is the only nonzero NSI coupling strength—cf. Fig. 9—, the off-diagonal elements  $V_{\rm CC}(x)\epsilon_{\mu\tau}^{\oplus(*)}$  of the two-neutrino interaction Hamiltonian result in qualitatively different effects on the neutrino evolution [63]. A resonance occurs for neutrinos when  $\epsilon_{\mu\tau}^{\oplus}$  < 0 and for antineutrinos when

determination of the remaining fundamental unknowns in the neutrino oscillation sector [1–3]. A well-established instance is the so-called "generalized mass ordering degeneracy" [68].

<sup>&</sup>lt;sup>9</sup> In the absence of NSI, the measurement of the mass ordering depends on whether the matter enhancement occurs for neutrinos or antineutrinos [69].

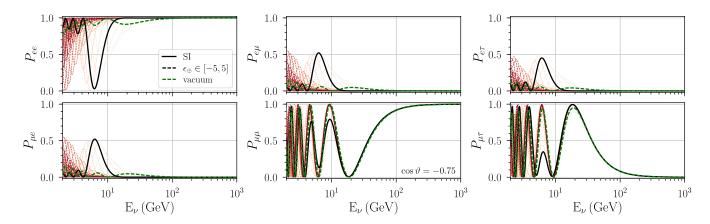


FIG. 7. Oscillation probabilities of atmospheric neutrinos crossing the Earth at zenith angle  $\cos(\vartheta) = -0.75$  vs. the neutrino energy  $E_{\nu}$ . Shown are different realizations of the effective matter potential strength  $\epsilon_{\oplus}$ , with  $-5 \le \epsilon_{\oplus} \le 5$ . Darker shades represent larger  $|\epsilon_{\oplus}|$ . The two cases of SI ( $\epsilon_{\oplus} = 1$ , in black) and no interactions (vacuum,  $\epsilon_{\oplus} = 0$ , in green) are highlighted. The tree dashed lines show those obtained for positive parameter values, the blue dashed lines showing the probabilities obtained for negative values are mostly covered by dark red lines. See text for details.

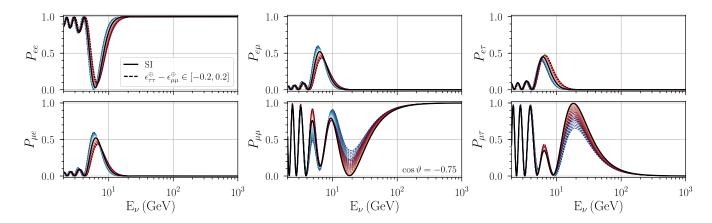


FIG. 8. Same as Fig. 7, but for different realizations of the NSI nonuniversality strength  $\epsilon_{\tau\tau}^{\oplus} - \epsilon_{\mu\mu}^{\oplus}$ , with  $-0.20 \le \epsilon_{\tau\tau}^{\oplus} - \epsilon_{\mu\mu}^{\oplus} \le 0.20$ . The blue dashed lines show the probabilities obtained for  $\epsilon_{\tau\tau}^{\oplus} - \epsilon_{\mu\mu}^{\oplus} < 0$ , while the red dashed lines show those obtained for  $\epsilon_{\tau\tau}^{\oplus} - \epsilon_{\mu\mu}^{\oplus} > 0$ . Darker shades represent larger  $|\epsilon_{\tau\tau}^{\oplus} - \epsilon_{\mu\mu}^{\oplus}|$ . See text for details.

 $\epsilon_{\mu\tau}^{\oplus} > 0$ , independent of the octant of  $\theta_{23}$ . Resonances at  $E_R \gtrsim 60\,\mathrm{GeV}$  are observed. Since the corresponding oscillation phases are small, the survival probability  $P_{\mu\mu}$  becomes nearly maximally enhanced at high energies when  $\epsilon_{\mu\tau}^{\oplus} < 0$ . At energies sufficiently far below the resonance,  $\epsilon_{\mu\tau}^{\oplus}$  results in a shift in energy of the oscillation pattern in the  $\mu$ - $\tau$  system [63]. When  $\epsilon_{\mu\tau}^{\oplus} > 0$ , a shift to higher energies appears for neutrinos, and a shift to lower energies for antineutrinos; the effects are reversed for  $\epsilon_{\mu\tau}^{\oplus} < 0$ . At high energies, the two-neutrino survival probability of both  $\nu_{\mu}$  and  $\bar{\nu}_{\mu}$  is reduced compared to the vacuum value [63].

c. Subdominant single NSI parameters:  $\epsilon_{e\mu}^{\oplus}$  and  $\epsilon_{e\tau}^{\oplus}$  Similar to  $\epsilon_{ee}^{\oplus} - \epsilon_{\mu\mu}^{\oplus}$ , the flavor-violating couplings involving the electron flavor,  $\epsilon_{e\mu}^{\oplus}$  and  $\epsilon_{e\tau}^{\oplus}$ , typically are not in the focus of atmospheric neutrino studies, partly due to their weaker impact on the disappearance probabilities of  $\bar{\nu}_{\mu}$ : It has been shown perturbatively that flavor-violating

couplings involving the electron flavor contribute to disappearance probabilities of  $\tilde{\nu}_{\mu}$  only at second order, far away from the 1-3 MSW resonance regime [57]. They enter the oscillation probabilities involving the electron flavor at the second order, lower by one order compared to the four remaining couplings [80].

The range of oscillation probabilities induced by values of  $\epsilon_{e\mu}^{\oplus} \in [-0.30, 0.30]$  are depicted in Fig. 10. One prominent effect of this is the suppression of the trajectory dependent SI  $\nu_e$  resonance around  $E_{\nu} \gtrsim 6\,\mathrm{GeV}$  for large absolute coupling values. Varying  $\epsilon_{e\tau}^{\oplus}$  within the same range as  $\epsilon_{e\mu}^{\oplus}$  results in very similar patterns given the exchange of the flavor indices  $\mu \leftrightarrow \tau$  [80]. Hence, only  $\epsilon_{e\mu}^{\oplus}$  results in modifications of the atmospheric oscillation channels involving  $\nu_{\mu}$  across the full range of energies. Characteristically, at the energies shown here it manifests itself in the disappearance of  $\nu_{\mu}$  and  $\bar{\nu}_{\mu}$  and the appearance of  $\nu_e$  and  $\bar{\nu}_e$ . In contrast,  $\epsilon_{e\tau}^{\oplus}$  induces the

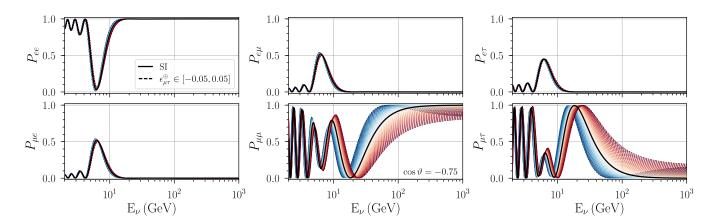


FIG. 9. Same as Fig. 7, but for different realizations of the NSI coupling strength  $\epsilon_{\mu\tau}^{\oplus}$ , with  $-0.05 \le \epsilon_{\mu\tau}^{\oplus} \le 0.05$ . The blue dashed lines show the probabilities obtained for  $\epsilon_{\mu\tau}^{\oplus} < 0$ , while the red dashed lines show those obtained for  $\epsilon_{\mu\tau}^{\oplus} > 0$ . Darker shades represent larger  $|\epsilon_{\mu\tau}^{\oplus}|$ . See text for details.

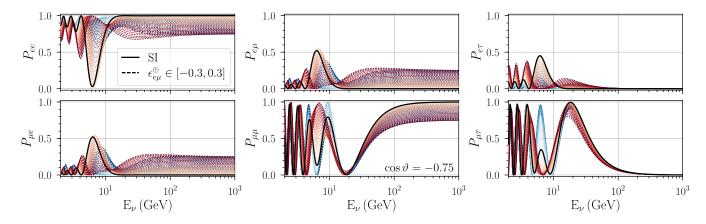


FIG. 10. Same as Fig. 7, but for different realizations of the NSI coupling strength  $\epsilon_{e\mu}^{\oplus}$ , with  $-0.30 \le \epsilon_{e\mu}^{\oplus} \le 0.30$ . The blue dashed lines show the probabilities obtained for  $\epsilon_{e\mu}^{\oplus} < 0$ , while the red dashed lines show those obtained for  $\epsilon_{e\mu}^{\oplus} > 0$ . Darker shades represent larger  $|\epsilon_{e\mu}^{\oplus}|$ . See text for details.

conversion  $\bar{\nu}_e \leftrightarrow \bar{\nu}_{\tau}$  at high energies.

For detailed phenomenological and numerical discussions of the oscillation-probability impact of  $\epsilon_{e\mu}^{\oplus}$  and  $\epsilon_{e\tau}^{\oplus}$  at the GeV energy scale (in the context of future long-baseline and atmospheric neutrino experiments) see, e.g., Refs. [81–83].

# 2. Arbitrary NSI flavor structure

In the generalized matter potential parametrized by Eq. (9),  $\epsilon_{\oplus}$  plays the role of the strength of the matter potential and drives the overall sizes of the coupling strengths. This is evident from the fact that all elements of  $H_{\text{mat}}$  are  $\propto \epsilon_{\oplus}$ , cf. Appendix A.

Once  $H_{\rm mat}$  is allowed to take an arbitrary flavor structure, atmospheric neutrino oscillation probabilities are not, in general, treatable analytically, prompting the implementation of well motivated constraints on the parameter space to yield a point of reference for a phenomeno-

logical discussion. As discussed in Refs. [48, 49, 84], in specific regimes of neutrino propagation the three-neutrino evolution in the presence of NSI can be reduced to an analytically treatable effective two-neutrino system, which is rotated with respect to the flavor basis. The specific case investigated is when all NSI parameters are zero except  $\epsilon_{ee}^{\oplus} - \epsilon_{\mu\mu}^{\oplus}$ ,  $\epsilon_{\tau\tau}^{\oplus} - \epsilon_{\mu\mu}^{\oplus}$ , and  $\epsilon_{e\tau}^{\oplus}$ . Here, two identical eigenvalues result in the "atmospheric parabola" relation

$$\epsilon_{\tau\tau}^{\oplus} - \epsilon_{\mu\mu}^{\oplus} = \frac{\left|\epsilon_{e\tau}^{\oplus}\right|^2}{1 + \epsilon_{ee}^{\oplus} - \epsilon_{\mu\mu}^{\oplus}} , \qquad (B1)$$

which is able to accommodate two-flavor vacuumlike (cf. Sec. II A)  $\bar{\nu}_{\mu}$  disappearance at high energy, independent of the overall sizes of the involved NSI coupling strengths. The relations given in Appendix A demonstrate that Eq. (B1) is satisfied for  $\varphi_{12}=0$ , in which case the flavor-violating coupling strengths involving the  $\mu$  flavor are zero,  $\epsilon_{e\mu}^{\oplus}=\epsilon_{\mu\tau}^{\oplus}=0$ .

Hence, as a point of reference, we show the oscilla-

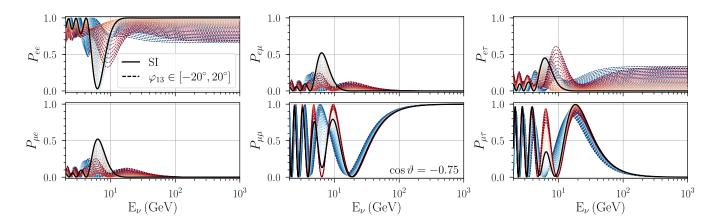


FIG. 11. Same as Fig. 7, but for different realizations of the matter rotation angle  $\varphi_{13}$ , with  $-20^{\circ} \le \varphi_{13} \le 20^{\circ}$ , keeping  $\epsilon_{\oplus} = 0$  and  $\varphi_{12} = 0$  fixed. The blue dashed lines show the probabilities obtained for  $\varphi_{13} < 0$ , while the red dashed lines show those obtained for  $\varphi_{13} > 0$ . Darker shades represent larger  $|\varphi_{13}|$ . See text for details.

tion probabilities obtained for different values of  $\varphi_{13} \in [-20^{\circ}, 20^{\circ}]$  while keeping the overall strength of the matter potential and the 1-2 matter rotation angle fixed at  $\epsilon_{\oplus} = 1$  and  $\varphi_{12} = 0$ , respectively, in Fig. 11. In contrast to the behavior resulting from this, the case  $\varphi_{13} = 0$  and  $\varphi_{12} \neq 0$  results in high-energy  $\stackrel{\smile}{\nu}_e \leftrightarrow \stackrel{\smile}{\nu}_{\mu}$  transitions (not shown).

# Appendix C: Modified Pearson's $\chi^2$

The modified Pearson's  $\chi^2$  function used here is defined as [32, 60]

$$\chi^{2} = \sum_{i=1}^{N_{\text{bins}}} \frac{\left(n_{i}^{\text{obs}} - n_{i}^{\text{exp}}\right)^{2}}{n_{i}^{\text{exp}} + \left(\sigma_{i}^{\text{exp}}\right)^{2}} + \sum_{j=1}^{N_{\text{prior}}} \frac{\left(\Delta p_{j}\right)^{2}}{\sigma_{p_{j}}^{2}} . \tag{C1}$$

Here,  $n_i^{\text{obs}}$  is the observed number of events in bin i and  $n_i^{\text{exp}}$  is the combined expectation due to  $\overleftarrow{\nu}$  and background events in the same bin. The expectation  $n_i^{\text{exp}}$  depends on the values of the hypothesis parameters of interest and on the values of several nuisance parameters (cf. Sec. IV C). Its  $\overleftarrow{\nu}$  contribution is retrieved by reweighting a large sample of simulated events, with an effective livetime that exceeds that of the observed event sample by one order of magnitude. The variance of the expectation,  $(\sigma_i^{\text{exp}})^2$ , is given by the sum

$$\left(\sigma_{i}^{\rm exp}\right)^{2} = \sigma_{i,\nu}^{2} + \sigma_{i,\rm bkg}^{2} \tag{C2}$$

of the variance  $\sigma_{i,\nu}^2$  of the expected number of  $\bar{\nu}$  events and the variance  $\sigma_{i,\mathrm{bkg}}^2$  of the expected number of background events in the bin (cf. Table I). Generally, the two variances on the right hand side of Eq. (C2) are found to be of similar size, except for some bins in the downgoing region with  $\cos(\vartheta_{\mathrm{reco}}) > 0.5$ , where the uncertainty of the background expectation dominates. This is also the only region of the histogram for which the total variance

of the expectation,  $(\sigma_i^{\text{exp}})^2$ , can reach a similar size as the Poisson variance  $n_i^{\text{exp}}$ . Sensitivity to NSI on the contrary predominantly originates from the upgoing region,  $\cos(\vartheta_{\text{reco}}) < 0$ .

The second sum contributing to  $\chi^2$  in Eq. (C1) is taken over only those  $N_{\rm prior}$  nuisance parameters that are subject to external Gaussian constraints: a deviation  $\Delta p_j$  of the jth such parameter from its nominal value is penalized according to the parameter's prior standard deviation  $\sigma_{p_j}$  as  $(\Delta p_j)^2/\sigma_{p_j}^2$ .

# Appendix D: Nuisance parameter pulls

Ten of the 15 nuisance parameters that are optimized together with each considered set of NSI parameters have a Gaussian prior associated, as was introduced in Sec. IV C. The statistical pulls on the best fit values of these nuisance parameters show little variance between the single fit hypotheses (see Table II), showing the small impact on the expected signal of the different best fit NSI parameter hypotheses. In addition, the statistical pulls on the nuisance parameter fit values are within  $1.1\sigma$  in all of the fits (see Fig. 12), which is expected in case of correctly chosen nuisance parameter priors and ranges. All best fit values of nuisance parameters with no Gaussian prior are well within their allowed ranges listed in Table III.

#### Appendix E: Observations in e- $\mu$ nonuniversality

The relatively constant exclusion power observed for the largest probed values of  $|\epsilon_{ee}^{\oplus} - \epsilon_{\mu\mu}^{\oplus}|$  is the result of a combination of several probability-level and detector effects, which would hold (at a higher overall level of  $\Delta\chi^2$ ) even if neutrinos could be distinguished from antineutrinos and if interactions of different neutrino flavors could

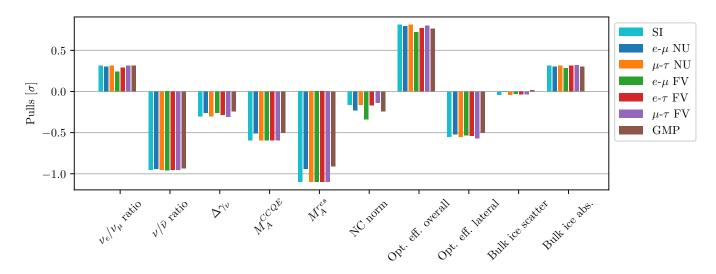


FIG. 12. Statistical pulls on the best fit values for all nuisance parameters to which Gaussian priors are associated (cf. Table III), shown for each of the fit hypotheses listed in Table II. More detail can be found in the text.

be told apart (cf. Sec. II C): for large positive values of  $\epsilon_{ee}^{\oplus} - \epsilon_{\mu\mu}^{\oplus}$  in the case of neutrinos, the matter resonance in transitions involving  $\nu_e$  shifts to below the detection energy threshold, leading to the suppression (compared to the SI scenario) of oscillations at neutrino energies just above the detection threshold. A similar suppression of oscillations occurs for large negative values of the nonuniversality. The summation over neutrinos and antineutrinos, as well as over appearance and disappearance channels, results in a further weakening of the NSI signature. Moreover, near the detection threshold the discrimination power between  $\overline{\nu}_{\mu}$  CC events and events of other types is impeded due to the small propagation distance of the  $\mu^{\pm}$  emerging at the interaction vertex of

each of the former.

Close to the position of the large peak at  $\epsilon_{ee}^{\oplus} - \epsilon_{\mu\mu}^{\oplus} \approx -1$ , standard matter effects are compensated by NSI, giving rise to vacuum oscillations. These are disfavored by the data at  $\Delta\chi^2 \approx 7.2$  with respect to the best fit at  $\epsilon_{ee}^{\oplus} - \epsilon_{\mu\mu}^{\oplus} \approx -0.59$ , somewhat more strongly than expected from the 90% sensitivity range. Compared to the hypothesis of e- $\mu$  flavor universality (or SI), vacuum oscillations are disfavored at the level of  $\Delta\chi^2 \approx 5.9$ . Note that vacuum oscillations are not necessarily expected to provide the worst fit to SI in practice, since the neutrino event distributions (of any flavor) disfavor other intervals in  $\epsilon_{ee}^{\oplus} - \epsilon_{\mu\mu}^{\oplus}$  than do their antineutrino counterparts.

- [1] P. F. de Salas, D. V. Forero, C. A. Ternes, M. Tórtola, and J. W. F. Valle, Status of neutrino oscillations 2018: 3σ hint for normal mass ordering and improved CP sensitivity, Phys. Lett. B 782, 633 (2018).
- [2] F. Capozzi, E. Lisi, A. Marrone, and A. Palazzo, Current unknowns in the three-neutrino framework, Prog. Part. Nucl. Phys. 102, 48 (2018).
- [3] I. Esteban, M. C. Gonzalez-Garcia, A. Hernandez-Cabezudo, M. Maltoni, and T. Schwetz, Global analysis of three-flavor neutrino oscillations: Synergies and tensions in the determination of  $\theta_{23}$ ,  $\delta_{CP}$ , and the mass ordering, J. High Energy Phys. **2019** (1), 106.
- [4] Nufit 4.1, www.nu-fit.org (2019).
- [5] B. Pontecorvo, Mesonium and anti-mesonium, Sov. Phys. JETP 6, 429 (1957), [Zh. Eksp. Teor. Fiz. 33, 549 (1957)].
- [6] B. Pontecorvo, Inverse beta processes and nonconservation of lepton charge, Sov. Phys. JETP 7, 172 (1958), [Zh. Eksp. Teor. Fiz. 34, 247 (1957)].
- [7] A. de Gouvêa, Neutrino mass models, Ann. Rev. Nucl. Part. Sci. 66, 197 (2016).
- [8] S. Weinberg, A model of leptons, Phys. Rev. Lett. 19,

- 1264 (1967).
- [9] P. Langacker, Grand unified theories and proton decay, Phys. Rept. 72, 185 (1981).
- [10] G. Costa and F. Zwirner, Baryon and lepton number nonconservation, Riv. Nuovo Cim. 9N3, 1 (1986).
- [11] S. Weinberg, Baryon- and lepton-nonconserving processes, Phys. Rev. Lett. **43**, 1566 (1979).
- [12] M. B. Gavela, D. Hernandez, T. Ota, and W. Winter, Large gauge invariant nonstandard neutrino interactions, Phys. Rev. D 79, 013007 (2009).
- [13] I. Bischer and W. Rodejohann, General neutrino interactions from an effective field theory perspective, Nucl. Phys. B 947, 114746 (2019).
- [14] R. Barbier et al., R-parity violating supersymmetry, Phys. Rept. 420, 1 (2005).
- [15] D. V. Forero, S. Morisi, M. Tórtola, and J. W. F. Valle, Lepton flavor violation and nonunitary lepton mixing in low-scale type-I seesaw, J. High Energy Phys. 2011 (9), 142.
- [16] S. M. Boucenna, S. Morisi, and J. W. F. Valle, The low-scale approach to neutrino masses, Adv. High Energy

- Phys. 2014, 831598 (2014).
- [17] J. Heeck, M. Lindner, W. Rodejohann, and S. Vogl, Nonstandard neutrino interactions and neutral gauge bosons, SciPost Phys. 6, 038 (2019).
- [18] K. S. Babu, P. S. B. Dev, S. Jana, and A. Thapa, Non-standard interactions in radiative neutrino mass models, J. High Energy Phys. 2020 (3), 6.
- [19] Y. Farzan and M. Tórtola, Neutrino oscillations and nonstandard interactions, Front. Phys. 6, 10 (2018).
- [20] L. Wolfenstein, Neutrino oscillations in matter, Phys. Rev. D 17, 2369 (1978).
- [21] E. Roulet, Mikheyev-Smirnov-Wolfenstein effect with flavor-changing neutrino interactions, Phys. Rev. D 44, R935 (1991).
- [22] M. Guzzo, A. Masiero, and S. Petcov, On the MSW effect with massless neutrinos and no mixing in the vacuum, Phys. Lett. B 260, 154 (1991).
- [23] V. Barger, R. J. N. Phillips, and K. Whisnant, Solar-neutrino solutions with matter-enhanced flavor-changing neutral-current scattering, Phys. Rev. D 44, 1629 (1991).
- [24] Y. Grossman, Nonstandard neutrino interactions and neutrino oscillation experiments, Phys. Lett. B 359, 141 (1995).
- [25] F. L. Wilson, Fermi's theory of beta decay, Am. J. Phys. 36, 1150 (1968).
- [26] F. P. An et al. (Daya Bay Collaboration), Measurement of electron antineutrino oscillation based on 1230 days of operation of the daya bay experiment, Phys. Rev. D 95, 072006 (2017).
- [27] P. Adamson et al. (MINOS Collaboration), Measurement of neutrino and antineutrino oscillations using beam and atmospheric data in minos, Phys. Rev. Lett. 110, 251801 (2013).
- [28] M. G. Aartsen et al. (IceCube Collaboration), Determining neutrino oscillation parameters from atmospheric muon neutrino disappearance with three years of icecube deepcore data, Phys. Rev. D 91, 072004 (2015).
- [29] B. Aharmim et al. (SNO Collaboration), Combined analysis of all three phases of solar neutrino data from the sudbury neutrino observatory, Phys. Rev. C 88, 025501 (2013).
- [30] I. Esteban, M. C. Gonzalez-Garcia, M. Maltoni, I. Martinez-Soler, and J. Salvado, Updated constraints on nonstandard interactions from global analysis of oscillation data, J. High Energy Phys. 2018 (8), 180.
- [31] M. G. Aartsen et al. (IceCube Collaboration), Search for nonstandard neutrino interactions with IceCube Deep-Core, Phys. Rev. D 97, 072009 (2018).
- [32] M. G. Aartsen et al. (IceCube Collaboration), Measurement of atmospheric tau neutrino appearance with IceCube DeepCore, Phys. Rev. D 99, 032007 (2019).
- [33] M. C. Gonzalez-Garcia, M. Maltoni, and J. Salvado, Testing matter effects in propagation of atmospheric and long-baseline neutrinos, J. High Energy Phys. 2011 (5), 75
- [34] M. C. Gonzalez-Garcia and M. Maltoni, Determination of matter potential from global analysis of neutrino oscillation data, J. High Energy Phys. **2013** (9), 152.
- [35] Z. Maki, M. Nakagawa, and S. Sakata, Remarks on the unified model of elementary particles, Prog. Theor. Phys. 28, 870 (1962).
- [36] M. Tanabashi et al. (Particle Data Group), Review of particle physics, Phys. Rev. D 98, 030001 (2018).
- [37] C. Y. Cardall and D. J. H. Chung, The MSW effect in

- quantum field theory, Phys. Rev. D 60, 073012 (1999).
- [38] E. K. Akhmedov and A. Wilhelm, Quantum field theoretic approach to neutrino oscillations in matter, J. High Energy Phys. 2013 (1), 165.
- [39] R. Opher, Coherent scattering of cosmic neutrinos, Astron. Astrophys. 37, 135 (1974).
- [40] P. Langacker, J. P. Leveille, and J. Sheiman, On the detection of cosmological neutrinos by coherent scattering, Phys. Rev. D 27, 1228 (1983).
- [41] M. Fierz, Zur Fermischen Theorie des  $\beta$ -Zerfalls, Z. Phys. **104**, 553 (1937).
- [42] S. P. Mikheyev and A. Y. Smirnov, Resonant amplification of  $\nu$  oscillations in matter and solar-neutrino spectroscopy, Il Nuovo Cimento C **9**, 17 (1986).
- [43] E. K. Akhmedov, Parametric resonance of neutrino oscillations and passage of solar and atmospheric neutrinos through the Earth, Nucl. Phys. B 538, 25 (1999).
- [44] E. K. Akhmedov, Neutrino oscillations in inhomogeneous matter. (In Russian), Sov. J. Nucl. Phys. 47, 301 (1988).
- [45] S. T. Petcov, Diffractive-like (or parametric resonance-like?) enhancement of the Earth (day-night) effect for solar neutrinos crossing the Earth core, Phys. Lett. B 434, 321 (1998).
- [46] M. Blennow and A. Yu. Smirnov, Neutrino propagation in matter, Adv. High Energy Phys. 2013, 972485 (2013).
- [47] N. Fornengo, M. Maltoni, R. Tomas, and J. W. F. Valle, Probing neutrino nonstandard interactions with atmospheric neutrino data, Phys. Rev. D 65, 013010 (2001).
- [48] A. Friedland, C. Lunardini, and M. Maltoni, Atmospheric neutrinos as probes of neutrino-matter interactions, Phys. Rev. D 70, 111301 (2004).
- [49] A. Friedland and C. Lunardini, A test of tau neutrino interactions with atmospheric neutrinos and K2K, Phys. Rev. D 72, 053009 (2005).
- [50] A. de Gouvêa and J. Jenkins, The physical range of Majorana neutrino mixing parameters, Phys. Rev. D 78, 053003 (2008).
- [51] M. Honda, M. Sajjad Athar, T. Kajita, K. Kasahara, and S. Midorikawa, Atmospheric neutrino flux calculation using the NRLMSISE-00 atmospheric model, Phys. Rev. D 92, 023004 (2015).
- [52] C. Giunti and C. W. Kim, Fundamentals of neutrino physics and astrophysics (Oxford Univ., Oxford, 2007).
- [53] A. M. Dziewonski and D. L. Anderson, Preliminary reference Earth model, Phys. Earth Planet. Interiors 25, 297 (1981).
- [54] I. Esteban, M. C. Gonzalez-Garcia, M. Maltoni, I. Martinez-Soler, and T. Schwetz, Updated fit to three neutrino mixing: exploring the accelerator-reactor complementarity, J. High Energy Phys. 2017 (1), 87.
- [55] Nufit 3.2, www.nu-fit.org (2018).
- [56] M. G. Aartsen et al., Computational techniques for the analysis of small signals in high-statistics neutrino oscillation experiments, Nucl. Instrum. Meth. A: Accelerators, Spectrometers, Detectors and Associated Equipment 977, 164332 (2020).
- [57] J. Kopp, M. Lindner, T. Ota, and J. Sato, Nonstandard neutrino interactions in reactor and superbeam experiments, Phys. Rev. D 77, 013007 (2008).
- [58] M. G. Aartsen et al. (IceCube Collaboration), The Ice-Cube Neutrino Observatory: instrumentation and online systems, JINST 12 (03), P03012.
- [59] R. Abbasi et al. (IceCube Collaboration), The design and performance of IceCube DeepCore, Astropart. Phys. 35,

- 615 (2012).
- [60] M. G. Aartsen et al. (IceCube Collaboration), Measurement of atmospheric neutrino oscillations at 6-56 GeV with IceCube DeepCore, Phys. Rev. Lett. 120, 071801 (2018).
- [61] M. Malinský, T. Ohlsson, and H. Zhang, Nonstandard neutrino interactions from a triplet seesaw model, Phys. Rev. D 79, 011301 (2009).
- [62] T. Ohlsson, T. Schwetz, and H. Zhang, Nonstandard neutrino interactions in the Zee-Babu model, Phys. Lett. B 681, 269 (2009).
- [63] A. Esmaili and A. Yu. Smirnov, Probing nonstandard interaction of neutrinos with IceCube and DeepCore, J. High Energy Phys. 2013 (6), 26.
- [64] J. Salvado, O. Mena, S. Palomares-Ruiz, and N. Rius, Nonstandard interactions with high-energy atmospheric neutrinos at IceCube, J. High Energy Phys. 2017 (1), 141.
- [65] S. V. Demidov, Bounds on nonstandard interactions of neutrinos from IceCube DeepCore data, J. High Energy Phys. 2020 (3), 105.
- [66] G. J. Feldman and R. D. Cousins, Unified approach to the classical statistical analysis of small signals, Phys. Rev. D 57, 3873 (1998).
- [67] S. Algeri, J. Aalbers, K. Morå, and J. Conrad, Searching for new physics with profile likelihoods: Wilks and beyond (2019), arXiv:1911.10237 [physics.data-an].
- [68] P. Coloma and T. Schwetz, Generalized mass ordering degeneracy in neutrino oscillation experiments, Phys. Rev. D 94, 055005 (2016), [Erratum: Phys. Rev. D 95, 079903 (2017)].
- [69] M. G. Aartsen et al. (IceCube Collaboration), Development of an analysis to probe the neutrino mass ordering with atmospheric neutrinos using three years of IceCube DeepCore data, Eur. Phys. J. C 80, 9 (2020).
- [70] G. Mitsuka et al. (Super-Kamiokande Collaboration), Study of nonstandard neutrino interactions with atmospheric neutrino data in Super-Kamiokande I and II, Phys. Rev. D 84, 113008 (2011).
- [71] P. Adamson et al. (MINOS Collaboration), Search for flavor-changing nonstandard neutrino interactions by MI-NOS, Phys. Rev. D 88, 072011 (2013).
- [72] P. B. Denton, Y. Farzan, and I. M. Shoemaker, Testing

- large nonstandard neutrino interactions with arbitrary mediator mass after COHERENT data, J. High Energy Phys. **2018** (7), 37.
- [73] C. Giunti, General COHERENT constraints on neutrino nonstandard interactions, Phys. Rev. D 101, 035039 (2020).
- [74] K. Babu, D. Gonçalves, S. Jana, and P. A. Machado, Neutrino non-standard interactions: Complementarity between lhc and oscillation experiments, Physics Letters B 815, 136131 (2021).
- [75] A. Ishihara (IceCube), The IceCube Upgrade Design and science goals, in 36th International Cosmic Ray Conference (ICRC 2019) Madison, Wisconsin, USA (2019) arXiv:1907.11699 [astro-ph.HE].
- [76] M. G. Aartsen et al. (IceCube-Gen2 Collaboration and JUNO Collaboration Members), Combined sensitivity to the neutrino mass ordering with JUNO, the IceCube Upgrade, and PINGU, Phys. Rev. D 101, 032006 (2020).
- [77] A. Bulmahn and M. H. Reno, Secondary atmospheric tau neutrino production, Phys. Rev. D 82, 057302 (2010).
- [78] E. K. Akhmedov, P. Huber, M. Lindner, and T. Ohlsson, T violation in neutrino oscillations in matter, Nucl. Phys. B 608, 394 (2001).
- [79] E. K. Akhmedov, M. Maltoni, and A. Yu. Smirnov, 1-3 leptonic mixing and the neutrino oscillograms of the Earth, J. High Energy Phys. 2007 (5), 077.
- [80] T. Kikuchi, H. Minakata, and S. Uchinami, Perturbation theory of neutrino oscillation with nonstandard neutrino interactions, J. High Energy Phys. 2009 (3), 114.
- [81] T. Ohlsson, H. Zhang, and S. Zhou, Effects of nonstandard neutrino interactions at PINGU, Phys. Rev. D 88, 013001 (2013).
- [82] A. Chatterjee, P. Mehta, D. Choudhury, and R. Gandhi, Testing nonstandard neutrino matter interactions in atmospheric neutrino propagation, Phys. Rev. D 93, 093017 (2016).
- [83] W.-J. Feng, J. Tang, T.-C. Wang, and Y.-X. Zhou, Non-standard interactions versus planet-scale neutrino oscillations, Phys. Rev. D 100, 115034 (2019).
- [84] M. Blennow and T. Ohlsson, Approximative two-flavor framework for neutrino oscillations with nonstandard interactions, Phys. Rev. D 78, 093002 (2008).