arXiv:2106.06966v1 [eess.IV] 13 Jun 2021

Abstract-Recently, convolutional neural network (CNN) based image super-resolution (SR) methods have achieved significant performance improvement. However, most CNN-based methods mainly focus on feed-forward architecture design and neglect to explore the feedback mechanism, which usually exists in the human visual system. In this paper, we propose feedback pyramid attention networks (FPAN) to fully exploit the mutual dependencies of features. Specifically, a novel feedback

connection structure is developed to enhance low-level feature expression with high-level information. In our method, the output of each layer in the first stage is also used as the input of the corresponding layer in the next state to re-update the previous low-level filters. Moreover, we introduce a pyramid non-local structure to model global contextual information in different scales and improve the discriminative representation of the network. Extensive experimental results on various datasets demonstrate the superiority of our FPAN in comparison with the state-of-the-art SR methods.

Index Terms—Super-resolution, feedback mechanism, pyramid non-local structure.

I. INTRODUCTION

Single image super-resolution (SISR) [1] is a class of techniques that infers a high resolution (HR) image from its corresponding low resolution (LR) image. SR is an ill-posed inverse problem since each LR patch has to be mapped onto multiple HR patches. To solve this problem, researchers have proposed a multitude of learning-based methods to learn the mapping function from LR patches to their HR counterparts [2-13].

Due to the strong learning ability, deep neural network [14] based methods have been proposed to learn the nonlinear mapping between LR and HR image pairs. Dong et al. [4] firstly presented a super-resolution convolutional neural network (SRCNN) to learn an end-to-end nonlinear mappings from LR to its HR counterpart. Kim et al. proposed a very

This work was supported in part by the National Natural Science Foundation of China under Grant 11431015, Grant 61671243, Grant 61971223 and Grant 61572463. Corresponding author: Zhihui Wei (e-mail: gswei@njust.edu.cn). Huapeng Wu is with the School of Computer Science and Engineering,

Nanjing University of Science and Technology, 210094, China.

Jie Gui is with the School of Cyber Science and Engineering, Southeast University, 211100, China.

Jun Zhang is with the School of Science, Nanjing University of Science and Technology, 210094, China.

James T. Kwok is with the Department of Computer Science and Engineering, Hong Kong University of Science and Technology, Hong Kong.

Zhihui Wei (corresponding author: gswei@njust.edu.cn) is with the School of Computer Science and Engineering, Nanjing University of Science and Technology, 210094, China, and with the School of Science, Nanjing University of Science and Technology, 210094, China.

deep super-resolution (VDSR) network [5] by using residual learning with up to 20 convolutional layers, achieving substantial improvement over the SRCNN method. In order to reduce the parameters of the model, Kim et al. further proposed Deeply-Recursive Convolutional Network (DRCN) [6] via utilizing recursive-supervision and achieved similar results to VDSR. Tai et al. introduced Deep Recursive Residual Network (DRRN) [7], which utilized local and global residual learning to train a deeper model and showed favorable performances against DRCN with fewer parameters. Based on Laplacian pyramid framework, Lai et al. [8] proposed the Laplacian Pyramid Super-Resolution Network (LapSRN) to reconstruct HR images progressively. Ledig et al. [10] applied residual net (ResNet) architecture to construct a deeper network (SRResNet) for image SR. Enhanced Deep Super-Resolution (EDSR) [11] proposed by Lee et al. employed a simplified ResNet [15] architecture by removing the normalization layers in the SRResNet and won the championship of the NTIRE2017 super-resolution challenge [16]. To further improve the performance of the networks, Residual Dense Network (RDN) [17] and Channel-wise and Spatial Feature Modulation Network (CSFM) [18] utilize the residual and the dense skip connections [19] in their networks to fuse multilevel features for the SR reconstruction.

Although these feedforward methods achieve good results, the feedback mechanism [20-23] has not been fully exploited in deep learning based super-resolution methods. In cognition theory, feedback connections that link the cortical visual areas can transfer response signals from high-level cortical areas to the current low-level neuron [21, 22]. Inspired by this mechanism, the feedback connections have been used in many deep neural networks [24–26]. The feedback connections can bring the semantic information from the higher layers back to refine the information of the previous layers in a top-down manner. Recently, Haris et al. [27] introduced the feedback mechanism into an SR module to update feature errors iteratively. Liu et al. [28] proposed the new feedback version Hierarchical Back Projection Network (HBPN), applying the new up-sampling and down-sampling back projection block to return the LR and HR residual errors. To further improve the performance, Liu et al. [29] introduced the attention mechanism to the feedback block to refine the back projection network. Latterly, Li et al. [30] employed the recurrent structure with feedback connections to correct the low-level representation information. CliqueNet constructed by Yang et al. [31] that employed both forward and feedback dense connections in the same block, increases the discrimination of features. Later,

Feedback Pyramid Attention Networks for Single **Image Super-Resolution**

Huapeng Wu, Jie Gui, Senior Member, IEEE, Jun Zhang, Member, IEEE, James T. Kwok, Fellow, IEEE, and Zhihui Wei, Member, IEEE

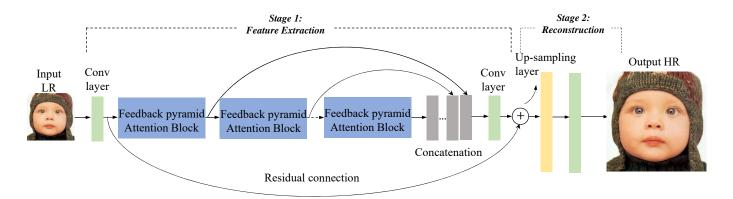


Fig. 1. The architecture of our feedback pyramid attention network (FPAN). Our network consists of several feedback pyramid attention blocks.

Zhong *et al.* [32] introduced clique structures into superresolution and obtained a better result. However, these extreme complex dense connections can increase the training difficulty of the network. Therefore, in this paper, we propose a novel simple feedback connection structure to promote the flow of information through the network.

Attention mechanism. In recent years, attention mechanisms have been successfully applied to a large number of tasks via rescaling the feature response to concentrate on the important components of the inputs [33-36]. Hu et al. [33] introduced the channel-wise attention mechanism, which proposed a squeeze-and-excitation block (SENet) to rescale channel-wise feature responses for image classification and achieved excellent results. Later, Zhang et al. [34] directly integrated the squeeze-and-excitation block into the residual architecture to construct a residual channel attention network (RCAN) and achieved significant performance gains for image SR. Inspired by classic non-local mean, Wang et al. [37] introduced a non-local neural network that firstly incorporated non-local operations in deep convolutional neural networks for image recognition and video classification. In the non-local block, the spatial attention masks are obtained by computing the similarity matrix between each spatial position in the input feature map, then they adaptively modulate feature representations at a position by a weighted sum of the features at all positions based on the obtained attention masks. Considering that the non-local network (NL) calculates the correlation on the entire feature map, which will increase the computational complexity dramatically when the spatial dimensionality is large. In order to resolve this problem, Liu et al. [38] introduced a non-local recurrent network (NLRN) with limited neighborhood for image restoration. Dai et al. [35] adopted region-level non-local enhancement operations in second-order attention network (SAN). However, SAN [35] and NLRN [38] still suffer from a huge computational burden, which greatly hinders the use of non-local blocks. GCNet proposed by Cao et al. [39] surprisingly found that the attention maps of different query positions are almost the same. By simplifying the nonlocal block, GCNet has the advantage of the non-local block with capturing the long-range dependencies and the SENet with lightweight property.

In this paper, we propose a novel feedback pyramid attention

network (termed FPAN) for SISR, which is shown in Fig. 1. In the FPAN, we can not only enhance the representative ability of the proposed network but also improve the flow of information across the network by using a feedback connection structure. As a building block, feedback pyramid attention block (FPAB) is constructed by multiple forward skip connection layers and feedback skip connection layers, which can generate powerful high-level representations (illustrated in Fig. 2). The principle of our feedback scheme is that the output of each layer in the first stage is used as the input of the corresponding layer in the second stage to refine lowlevel representations. In each block, we further put forward to Laplacian pyramid attention to study non-local correlations at different scales, which is beneficial to enhance the discriminatory representation of the network (shown in Fig. 2 (b)). The corresponding experiments show that our proposed method achieved favorable results in comparison with the state-of-theart SR methods.

In summary, the main contributions of our method are as follows.

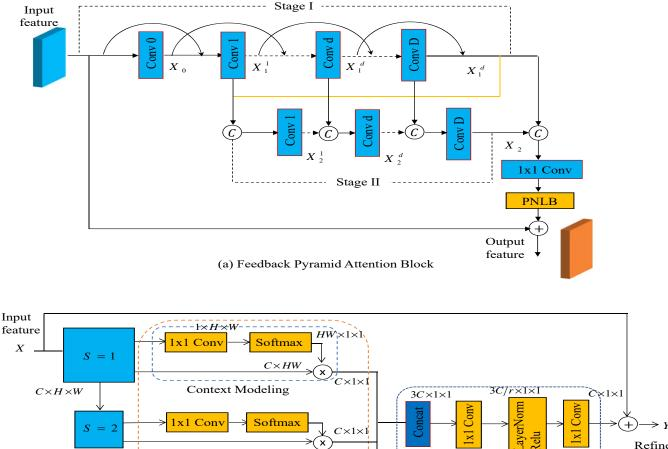
(1) We introduce a feedback pyramid attention network (FPAN) for SISR. Our FPAN can adaptively refine feature representations and capture richer context information for image SR.

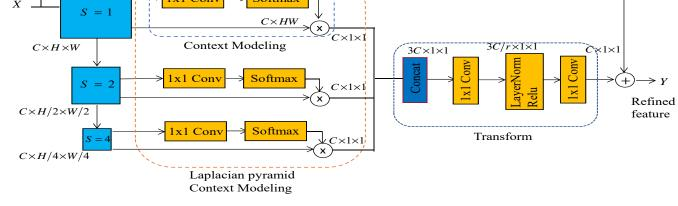
(2) We propose a novel feedback connection mechanism, which not only efficiently improves the information flow, but also enhances high-level feature representation via multiple skip connections. Besides, the proposed pyramid non-local block can capture long-distance spatial contextual information at multiple scales, which efficiently and adaptively recalibrates feature presentations. In comparison with state-of-the-art methods, our method shows superiority in terms of model size and performance.

The rest of this paper is organized as follows. In Section II, we analyze the proposed FPAN in detail. Experimental results with analysis are presented in Section III to demonstrate the efficiency of our method. Finally, conclusions are provided in Section IV.

II. PROPOSED METHOD

In this section, we will introduce the proposed feedback pyramid attention networks in detail.





(b) Pyramid Non-local Block (PNLB)

Fig. 2. (a) The illustration of our feedback pyramid attention block (FPAB). (b) The details of the pyramid non-local block. \bigotimes denotes matrix multiplication. \oplus denotes broadcast element-wise addition.

A. Network Architecture

The overall framework of our FPAN is illustrated in Fig. 1, which is composed of two parts: 1) feature extraction part, and 2) reconstruction part. In this paper, I^{LR} and I^{SR} represent the input LR image and output HR image of our FPAN. We firstly utilize one convolution layer to extract the initial features F_0 from the input LR.

$$F_0 = H_0\left(I^{LR}\right),\tag{1}$$

where H_0 denotes a convolution operation. F_0 is then fed into a series of feedback pyramid attention blocks (FPABs) to refine feature maps. Supposing G FPABs are used for further feature extraction, that is

$$F_G = M_G \left(M_{G-1} \left(\cdots M_1 \left(F_0 \right) \cdots \right) \right), \tag{2}$$

where F_0 is the output of the first convolution layer H_0 , M_g $(g = 1, 2, \dots, G)$ denotes the *d*-th FPAB operation.

After acquiring a set of feature maps $[F_G, F_{G-1}, \dots, F_1]$, we apply global feature fusion and global skip connection:

$$F_{GF} = F_0 + H_{hff} \left[F_G, F_{G-1}, \cdots, F_1 \right],$$
(3)

where H_{hff} is composed of hierarchical feature fusion $(1 \times 1 \text{ convolution filter})$ and last feature extraction function $(3 \times 3 \text{ convolution filter})$, F_{GF} is the output of the feature extraction part. Subsequently, we utilize a sub-pixel convolution layer [40] followed by a convolution layer for reconstructing HR image.

$$I^{SR} = H_{recon} \left(F_{GF} \right) = H_{FPAN} \left(I^{LR} \right), \tag{4}$$

where H_{recon} is the upscaling and reconstruction operation, H_{FPAN} represents the function of our FPAN.

The FPAN is optimized with the L_1 loss function [34–36] by minimizing the difference between the reconstructed image I^{SR} and the ground-truth I^{HR} . Given a training dataset

 $\{I_i^{LR}, I_i^{HR}\}_{i=1}^N$, where N represents the number of the LR inputs and the corresponding HR inputs. The loss function is formulated as

$$L(\theta) = \frac{1}{N} \sum_{i=1}^{N} \left| H_{FPAN} \left(I_i^{LR} \right) - I_i^{HR} \right|_1, \tag{5}$$

where θ denotes the parameter set of the FPAN. In the next subsection, we will introduce the proposed feedback pyramid attention block in detail.

B. Feedback Pyramid Attention Block (FPAB)

The structure of feedback pyramid attention block (FPAB) is shown in Fig. 2, the module mainly contains three parts: feedback connection structure, pyramid non-local block and local residual learning. Let F_{g-1} and F_g denote the input and output of the g-th FPAB and F_g can be obtained by

$$F_g = F_{g-1} + f_{PN} \left(f_{FC} \left(F_{g-1} \right) \right), \tag{6}$$

where f_{FC} and f_{PN} are the proposed feedback connection structure and pyramid non-local block.

1) Feedback Connection Structure: Feedback mechanism is known as the efficient iterative procedure to refine lowlevel representations using high-level semantic information. Unlike the clique structure [31] that each layer is both the input and output of another one in the same block, we propose a novel feedback connection mechanism, where the output of each layer except the input layer in the first stage is used as the input of the corresponding layer in the second stage in the same block. As illustrated in Fig. 2 (a), the proposed feedback structure contains two stages. At the beginning, the input layer F_{g-1} initializes all layers by simple feedforward skip connections. The outputs of two adjacent convolutional layers are fed to the subsequent layer in the first stage. The second stage begins to update the feature maps by building a skip connection between the corresponding layers of the two stages. Specifically, the proposed feedback connection mechanism can be presented as follows.

The initial stage is

$$X_0 = \sigma \left(\mathbf{W}_0 * F_{g-1} \right). \tag{7}$$

The first stage is

$$X_1^i = \sigma \left(W_1^i * [X_1^{i-1}, X_1^{i-2}] \right), \tag{8}$$

and the second stage is

$$X_2^i = \sigma \left(W_2^i * [X_2^{i-1}, X_1^i] \right), \tag{9}$$

where X_j^i denotes the feature maps of the *i*-th $(i \ge 1)$ convolutional layer in the *j*-th (j = 1, 2) stage. $X_1^{-1} = F_{g-1}$, $X_1^0 = X_0$. $X_2^0 = X_1$ is the output of the first stage. * is the convolutional operator. σ represents the activation function (ReLU) [41]. $[\cdot, \cdot]$ refers to the concatenation operation. Then, the output of each stage is fed to the subsequent layers to enhance the information propagation in the network.

2) Pyramid Non-local Block: The aim of SR is to restore high frequency components of images. However, most SR methods recover image details blindly and lack abilities to identify high frequency regions. Thus, we consider if we can enhance the network sensitivity to high frequency information, thereby further improving the representational ability of the network, which is critical for SR. On the other hand, the convolution operation focuses only on local regions and cannot obtain long-dependencies at a time. In view of this, in this paper, we design a pyramid non-local block illustrated in Fig. 2 (b), which can capture rich contextual information in the spatial dimensions and improve the discriminative ability of the model.

a) Non-local Module: The non-local module [37] can learn long-range relationships among any spatial positions and has been widely applied in visual tasks. In order to further improve the representation ability of the network, we will introduce a non-local module into the network to capture rich contextual information and enlarge the receptive field to the entire feature map. Let $X = \{x_i\}_{i=1}^N$ denotes the input of the non-local module, which has C feature maps with size of $H \times W$. For the convenience of the calculation, we reshape X to $X \in \mathbb{R}^{C \times N}$, i.e., $N = H \times W$ and the spatial attention operation is defined as

$$S = f\left(\theta(X)^{T}, \varphi(X)\right), \qquad (10)$$

where $S \in \mathbb{R}^{N \times N}$, $\theta(\cdot)$ and $\varphi(\cdot)$ are two linear feature embeddings (e.g. 1×1 convolution operations). $f(\cdot, \cdot)$ is the similarity function that measures the correlations between any two positions in the embedding feature map. Specifically, most papers adopt softmax as a measure function:

$$s_{ij} = f\left(\theta(x_i)^T, \varphi(x_j)\right) = \frac{\exp\left(\theta\left(x_i\right) * \varphi\left(x_j\right)\right)}{\sum_{j=1}^N \exp\left(\theta\left(x_i\right) * \varphi\left(x_j\right)\right)},$$
(11)

where s_{ij} represents the similarity between the j^{th} location x_j and the i^{th} location x_i in the spatial dimension. Similarly, we also consider a linear embedding operation for input X: $g(X) = W_g X$ with the learned parameters W_g , which can be implemented as 1×1 convolution and we reshape it to $\mathbb{R}^{C \times N}$. Then, the final output y_i at location i as following:

$$y_{i} = W_{y} * \sum_{j=1}^{N} \left(s_{ij} * g\left(x_{j} \right) \right) + x_{i},$$
 (12)

where j is the index that enumerates all possible positions, capturing long-range contextual correlations across the whole feature map. W_y is the learned weight parameter (initialized as zero) and the residual connection structure " $+x_i$ " guarantee the flow of the original information.

However, this non-local operation requires a lot of computational costs, especially when the spatial dimensionality is large. A global context block (GC) was presented in [39]. The GC block simplifies the computational complexity of non-local module with SE block [33], while enhancing the discriminative presentation of the network based on an independent attention map. The GC block mainly contains three steps, 1) adopt global attention pooling to implement context modeling, 2) transform operation to achieve channel-wise dependencies, 3)

TABLE IAblation study of different combinations in our method. The columns $P_0 - P_4$ correspond to different experiment
configurations. We report the average PSNR on Set5 [43] (\times 4).

	P_0	P_1	P_2	P_3	P_4
Feedforward dense skip connections		 ✓ 	✓	 ✓ 	√
Feedback skip connections			 ✓ 	 ✓ 	\checkmark
Global context block $(S = 1)$ [39]				 ✓ 	
pyramid non-local block (PNLB, $S = 1, 2, 4$)					\checkmark
PSNR (dB)	32.33	32.35	32.43	32.49	32.55

feature fusion to aggregate the global context feature. The global context block is defined as

$$y_i = x_i + W_{v2} \operatorname{Re} LU \left(LN \left(W_{v1} \sum_{j=1}^N \frac{e^{W_k x_j}}{\sum_{m=1}^N e^{W_k x_m}} x_j \right) \right),$$
(13)

where W_k , W_{v1} , and W_{v2} denote three linear feature embeddings (e.g. 1×1 convolution operations), $\alpha_j = \frac{e^{W_k x_j}}{\sum\limits_{m=1}^{N} e^{W_k x_m}}$ represents the weight for context modeling, $LN(\cdot)$ is layer

normalization [42], $\delta(\cdot) = W_{v2} \text{Re}LU(LN(W_{v1}(\cdot)))$ is the feature transform, and "+" denotes the feature fusion.

b) Pyramid Non-local Mechanism: To make full use of non-local power, pyramid attention is introduced to boost and exploit the relationship between the features at different scales. The corresponding architecture is illustrated in Fig. 2 (b), formulated as

$$\begin{pmatrix}
Y = X + PNLB(X) \\
PNLB(X) = \delta (Concat (PA_1, PA_2, PA_4)) \\
PA_i = \sum_{j=1}^{N} a_j^i x_j \\
a^i = soft \max (W_k^i X^i)
\end{cases}$$
(14)

where $PNLB(\cdot)$ denotes pyramid non-local operation, *i* is the scale parameter of the Laplacian pyramid, PA_i represents the context modeling module at the *i*-th scale. $Concat(\cdot)$ is a feature concatenation operation. The lightweight of the PNLB allows it to be plugged into multiple layers to better capture the long-range dependency with only a slight computational burden.

III. EXPERIMENTAL RESULTS AND ANALYSIS

A. Datasets and Evaluation Metrics

In the experiment, we adopt 800 high-quality images from DIV2K dataset [16] as the training set. Meanwhile, we use five standard benchmark datasets for test, including Set5 [43], Set14 [44], Bsd100 [45], Urban100 [46] and Manga109 [47] with 5, 14, 100, 100 and 109 images for 3 upscaling factors, respectively. We carry out three experiments with three different degradation models, including bicubic (BI), blur-downscale (BD) and downscale-noise (DN) degradation models are consistent with RDN [17]. The SR images are first converted to YCbCr color space and evaluated by PSNR and SSIM [48] on Y channel (i.e., luminance).

B. Implementation Details

Data augmentation is performed on above 800 training images, which includes random rotating 90°, 180°, 270° and horizontal flipping. In each min-batch, 16 LR color patches with the size of 48×48 are randomly extracted as inputs. Our model is optimized with Adam [49], where the parameters are set to $\beta_1 = 0.9$, $\beta_2 = 0.999$, and $\varepsilon = 10^{-8}$. The learning rate is initialized to 10^{-4} and reduced to half every 200 epochs. We implement our model by utilizing PyTorch [50] with an Nvidia 2080Ti GPU.

In the proposed network, we set all convolution layers to have 64 filters and the kernel size is 3×3 except for those 1×1 convolutional layers in the pyramid non-local unit and feature fusion part. We adopt zero-padding strategy to keep the feature size fixed. In PNLB, we use 6×6 convolutional layer with two striding and two padding to perform downsampling operations. In addition, the reduction ratio of the 1×1 convolutional layer is set to 16 in the pyramid nonlocal unit. In each feedback connection block, the number of convolutional layers is 8. For upscaling module, we follow [11, 34] and use ESPCNN [40] to perform the upsampling operation. Meanwhile, the final convolution layer with 3 filters is used to produce the desired HR image.

C. Ablation Analysis

In this section, we investigate the effects of different components, including feedforward dense skip connections, feedback skip connections and pyramid attention. For a fair comparison, the baseline and its variants share the same experimental configuration and are trained from scratch.

To demonstrate the effectiveness of the proposed feedback connection mechanism, we first compare the feedback network (P_2) with its feedforward counterpart (P_0, P_1) . As shown in Table I, the baseline P_0 (without the feedforward dense skip connections, the feedback skip connections and attention mechanism) performance is relatively low, its PSNR only reaches 32.33 dB on Set5 (\times 4). Then, P₁ that adds the feedforward dense skip connections obtain 32.35 dB. After integrating the feedback skip connections, the performance can be improved from 32.35 dB to 32.43 dB. Meanwhile, as discussed above, we further show the effect of attention. It can be seen that the network with attention $(P_3 \text{ and }$ P_4) perform better than those without attention (from P_0 to P_2). These observations indicate that the attention mechanism can adaptively exploit more important information for SR. Specifically, when we compare the global context block [39]

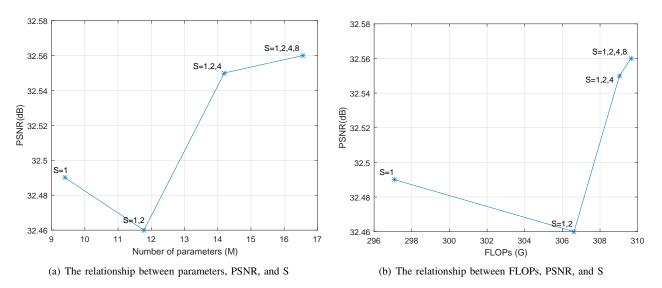


Fig. 3. Comparisons of the number of parameters, FLOPs and PSNR under different scale (S) settings in our method.

 $(P_3, S = 1)$ and pyramid non-local block $(P_4, S = 1, 2, 4)$, we can see that our pyramid attention mechanism can achieve better performance than the network with the global context block (i.e., 32.55 dB v.s. 32.49 dB). In addition, we also show some other quantitative comparison results, including: the number of parameters and the number of floating-point operations (FLOPs), which are illustrated in Fig. 3. FLOPs is computed with 512×512 HR image at $\times 4$ scaling factor. It can be find that although more pyramid scales can improve PSNR, the number of parameters and PLOPs will also increase. To achieve a better tradeoff, we set the pyramid scale to 1, 2, 4. These comparisons consistently demonstrate the superiority of our proposed FPAN.

D. Results with Bicubic Degradation (BI)

To verify the effectiveness of our FPAN, we compare our FPAN with some other state-of-the-art SR methods: Bicubic, SRCNN [4], VDSR [5], DRCN [6], LapSRN [8], EDSR [11], DBPN [27] and SRFBN [30]. As in [11, 17, 34], we also adopt self-ensemble strategy to further improve our FPAN and denote the self-ensembled FPAN as FPAN+. Table II shows all the quantitative results for various scale factors. In comparison with these methods, our FPAN+ achieves the best performance on all the datasets with various scale factors. Without selfensemble, our FPAN also obtains comparable performance and outperforms almost all the other methods. Although there is no absolute advantage compared to some state-of-the-art methods, our FPAN has fewer layers and parameters than EDSR [11] (11.7 M v.s. 43 M) and employs fewer training images than DBPN [27] and SRFBN [30] (DIV2K v.s. DIV2K + Flickr2K + ImageNet v.s. DIV2K + Flickr2K).

To further illustrate the superiority of our FPAN, in Fig. 4, we show visual results with an upscaling factor $\times 4$ for these images from Urban100 dataset. From that, we can see that our method yields the best visual results among all existing compared methods. Using "*image_092*" as an example, we can see that the Bicubic interpolation generates heavy blurring

artifacts along the edges and visually displeasing textures. Later, some developed methods can recover some structure, but still suffer from the wrong texture direction and fail to recover more accurate image details. However, the proposed FPAN alleviates distorted lines and produces more faithful textures and structures. The reason is that FPAN can use highlevel information to refine the low-level feature information to achieve self-correction. In addition, pyramid attention mechanism is used to further enhance the discriminative representation of the network, thus generating a better SR result.

E. Results with BD and DN Degradations

Following [17, 30], we also show SR results with BD and DN degradation models. We compare our FPAN with some state-of-the-art methods: SRCNN [4], FSRCNN [51], VDSR [5], "IRCNN_G" [52], "IRCNN_C" [52], RDN [17], SRFBN [30]. As shown in Table III, our FPAN and FPAN+ generate better performance than other methods on almost all quantitative results with scaling factor $\times 3$. In particular, for the BD degradation model, our method achieves better performance than other state-of-the-art methods even without self-ensemble.

In Fig. 5, we show visual comparisons with BD and DN degradation models. The recovered results from other methods are blurry. In contrast, our FPAN and FPAN+ can alleviate the distortion and produce more faithful details in SR results. It also verifies that our FPAN has the ability to capture the important discriminative features for BD and DN degradation models.

F. Model Size Comparison

In Fig. 6, we illustrate the comparisons about model size and performance on Set 5 with scale factor $\times 2$. Our FPAN has much fewer parameters than EDSR, but obtains higher performance. In comparison with DBPN and SRFBN, our FPAN and FPAN+ obtain better results with a relatively large model. It implies that our FPAN has a good tradeoff between model size and performance.




Fig. 4. Visual quality for $\times 4$ SR with BI model on Urban100 dataset [46]. The best results are highlighted.



Set5: butterfly



Set5: woman



PSNR/SSIM




PSNR/SSIM



22.42/0.7703




Bicubic 23.79/0.5552







RDN 27.81/0.8556



31.56/0.9545



FPAN (Ours) 28.01/0.8598



FPAN+ (Ours) 31.84/0.9557



FPAN+ (Ours) 28.09/0.8607

Fig. 5. Visual quality for $\times 3$ SR with BD and DN models on Set5 dataset [43]. The best results are highlighted.

 $TABLE \ II \\ QUANTITATIVE RESULTS WITH BI DEGRADATION MODULE. AVERAGE PSNR/SSIM COMPARISON RESULTS FOR SCALING FACTOR <math display="inline">\times 2, \times 3$ and $\times 4.$

		Set5		Set14		Bsd100		Urban100		Manga109	
Methods	Scale	PSNR	SSIM	PSNR	SSIM	PSNR	SSIM	PSNR	SSIM	PSNR	SSIM
Bicubic	x2	33.66	0.9299	30.24	0.8688	29.56	0.8431	26.88	0.8403	30.80	0.9339
SRCNN [4]	2	36.66	0.9542	32.45	0.9067	31.36	0.8879	29.50	0.8946	35.60	0.9663
VDSR [5]	2	37.53	0.9590	33.05	0.9130	31.90	0.8960	30.77	0.9140	37.22	0.9750
DRCN [6]	2	37.63	0.9588	33.04	0.9118	31.85	0.8942	30.75	0.9133	37.63	0.9723
LapSRN [8]	2	37.52	0.9591	33.08	0.9130	31.08	0.8950	30.41	0.9101	37.27	0.9740
EDSR [11]	2 2	38.11	0.9602	33.92	0.9195	32.32	0.9013	32.93	0.9351	39.10	0.9773
DBPN [27]	2	38.09	0.9600	33.85	0.9190	32.27	0.9000	32.55	0.9324	38.89	0.9775
SRFBN [30]	2	38.11	0.9609	33.82	0.9196	32.29	0.9010	32.62	0.9328	39.08	0.9779
FPAN (ours)	2	38.19	0.9612	33.88	0.9210	32.30	0.9012	32.72	0.9339	39.03	0.9772
FPAN+ (ours)	2	38.25	0.9614	33.93	0.9210	32.35	0.9017	32.94	0.9357	39.28	0.9780
Bicubic	3	30.39	0.8682	27.55	0.7742	27.21	0.7385	24.46	0.7349	26.95	0.8556
SRCNN [4]	3	32.75	0.9090	29.30	0.8215	28.41	0.7863	26.24	0.7989	30.48	0.911
VDSR [5]	3	33.67	0.9210	29.78	0.8320	28.83	0.7990	27.14	0.8290	32.01	0.9340
DRCN [6]	3	33.82	0.9226	29.76	0.8311	28.80	0.7963	27.15	0.8276	32.31	0.9328
LapSRN [8]	3	33.82	0.9227	29.87	0.8320	28.82	0.7980	27.07	0.8280	32.21	0.9350
EDSR [11]	3	34.65	0.9280	30.52	0.8462	29.25	0.8093	28.80	0.8653	34.17	0.9476
SRFBN [30]	3	34.70	0.9292	30.51	0.8461	29.24	0.8084	28.73	0.8641	34.18	0.9481
FPAN (ours)	3	34.62	0.9291	30.55	0.8467	29.24	0.8090	28.73	0.8642	34.14	0.9481
FPAN+ (ours)	3	34.72	0.9298	30.66	0.8480	29.30	0.8102	28.98	0.8677	34.49	0.9497
Bicubic	4	28.42	0.8104	26.00	0.7027	25.96	0.6675	23.14	0.6577	24.89	0.7866
SRCNN [4]	4	30.48	0.8628	27.50	0.7513	26.90	0.7101	24.52	0.7221	27.58	0.8555
VDSR [5]	4	31.35	0.8830	28.02	0.7680	27.29	0.7251	25.18	0.7540	28.83	0.8870
DRCN [6]	4	31.53	0.8854	28.02	0.7670	27.23	0.7233	25.14	0.7510	28.98	0.8816
LapSRN [8]	4	31.54	0.8850	28.19	0.7720	27.32	0.7270	25.21	0.7560	29.09	0.8900
EDSR [11]	4	32.46	0.8968	28.80	0.7876	27.71	0.7420	26.64	0.8033	31.02	0.9148
DBPN [27]	4	32.47	0.8980	28.82	0.7860	27.72	0.7400	26.38	0.7946	30.91	0.9137
SRFBN [30]	4	32.47	0.8983	28.81	0.7868	27.72	0.7409	26.60	0.8015	31.15	0.9160
FPAN (ours)	4	32.48	0.8984	28.78	0.7867	27.71	0.7412	26.61	0.8025	30.99	0.9144
FPAN+ (ours)	4	32.62	0.8999	28.90	0.7889	27.77	0.7427	26.82	0.8070	31.36	0.9178

 $TABLE \ III \\ QUANTITATIVE RESULTS WITH BD and DN degradation modules. Average PSNR/SSIM comparison results for scaling factor \times 3.$

Methods	Model	Se PSNR	et5 SSIM	Se PSNR	t14 SSIM	Bsd PSNR	1100 SSIM	Urba PSNR	an100 SSIM	Mang PSNR	ga109 SSIM
Bicubic	BD DN	28.78	0.8308 0.5369	26.38 22.87	0.7271 0.4724	26.33 22.92	0.6918 0.4449	23.52 21.63	0.6862 0.4687	25.46 23.01	0.8149 0.5381
SRCNN [4]	BD DN	32.05	0.8944 0.6950	28.80 23.78	0.8074 0.5898	28.13 23.76	0.7736 0.5538	25.70 21.90	0.7770 0.5737	29.47 23.75	0.8924 0.7148
FSRCNN [51]	BD	26.23	0.8124	24.44	0.7106	24.86	0.6832	22.04	0.6745	23.04	0.7927
	DN	24.18	0.6932	23.02	0.5856	23.41	0.5556	21.15	0.5682	22.39	0.7111
VDSR [5]	BD	33.25	0.9150	29.46	0.8244	28.57	0.7893	26.61	0.8136	31.06	0.9234
	DN	25.20	0.7183	24.00	0.6112	24.00	0.5749	22.22	0.6096	24.20	0.7525
"IRCNN_G" [52]	BD	33.38	0.9182	29.63	0.8281	28.65	0.7922	26.77	0.8154	31.15	0.9245
	DN	25.70	0.7379	24.45	0.6305	24.28	0.5900	22.90	0.6429	24.88	0.7765
"IRCNN_C" [52]	BD	33.17	0.9157	29.55	0.8271	28.49	0.7886	26.47	0.8081	31.13	0.9236
	DN	27.48	0.7925	25.92	0.6932	25.55	0.6481	23.93	0.6950	26.07	0.8253
RDN [17]	BD	34.58	0.9280	30.53	0.8447	29.23	0.8079	28.46	0.8582	33.97	0.9465
	DN	28.47	0.8151	26.60	0.7101	25.93	0.6573	24.92	0.7364	28.00	0.8591
SRFBN [30]	BD	34.66	0.9283	30.48	0.8439	29.21	0.8069	28.48	0.8581	34.07	0.9466
	DN	28.53	0.8182	26.60	0.7144	25.95	0.6625	24.99	0.7424	28.02	0.8618
FPAN (ours)	BD	34.62	0.9286	30.60	0.8455	29.27	0.8089	28.65	0.8616	34.36	0.9479
	DN	28.53	0.8182	26.63	0.7113	25.95	0.6603	25.07	0.7427	28.07	0.8613
FPAN+ (ours)	BD DN	34.72 28.62	0.9292 0.8193	30.71 26.69	0.8474 0.7128	29.34 25.98	0.8100 0.6612	28.88 25.19	0.8649 0.7460	34.71 28.24	0.9496 0.8638

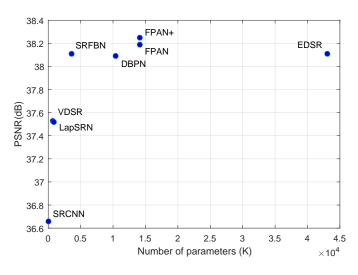


Fig. 6. PSNR vs. the number of parameters. Results are evaluated on Set 5 [43] for up-scaling factor $\times 2$.

IV. CONCLUSION

In this paper, we propose a deep feedback pyramid attention networks (FPAN) for image SR. Specially, the proposed feedback connection structure allows FPAN to not only refine low-level representation with high-level information, but also effectively boost the flow of information as well as the feature reuse. In addition, we introduce a pyramid non-local block to capture the long-distance dependencies in multiple scales and make the network concentrate on learning important highfrequency information. Extensive evaluations on SR with BI, BD and DN models show the superior performance of our FPAN in terms of quantitative and visual results.

REFERENCES

- W. T. Freeman, E. C. Pasztor, and O. Carmichael, "Learning low-level vision," *International Journal of Computer Vision*, vol. 40, no. 1, pp. 25–47, 2000.
- [2] R. Timofte, V. De Smet, and L. Van Gool, "A+: Adjusted anchored neighborhood regression for fast superresolution," in *Asian Conference on Computer Cision*. Springer, 2014, pp. 111–126.
- [3] H. Wu, J. Zhang, and Z. Wei, "High resolution similarity directed adjusted anchored neighborhood regression for single image super-resolution," *IEEE Access*, vol. 6, pp. 25 240–25 247, 2018.
- [4] C. Dong, C. C. Loy, K. He, and X. Tang, "Image superresolution using deep convolutional networks," *IEEE Transactions on Pattern Analysis and Machine Intelli*gence, vol. 38, no. 2, pp. 295–307, 2015.
- [5] J. Kim, J. Kwon Lee, and K. Mu Lee, "Accurate image super-resolution using very deep convolutional networks," in *Proceedings of the IEEE Conference on Computer Vision and Pattern Recognition*, 2016, pp. 1646–1654.
- [6] —, "Deeply-recursive convolutional network for image super-resolution," in *Proceedings of the IEEE Conference* on Computer Vision and Pattern Recognition, 2016, pp. 1637–1645.

- [7] Y. Tai, J. Yang, and X. Liu, "Image super-resolution via deep recursive residual network," in *Proceedings of* the IEEE Conference on Computer Vision and Pattern Recognition, 2017, pp. 3147–3155.
- [8] W.-S. Lai, J.-B. Huang, N. Ahuja, and M.-H. Yang, "Deep laplacian pyramid networks for fast and accurate super-resolution," in *Proceedings of the IEEE Conference* on Computer Vision and Pattern Recognition, 2017, pp. 624–632.
- [9] J. Li, F. Fang, J. Li, K. Mei, and G. Zhang, "Mdcn: Multiscale dense cross network for image super-resolution," *IEEE Transactions on Circuits and Systems for Video Technology*, pp. 1–1, 2020.
- [10] C. Ledig, L. Theis, F. Huszár, J. Caballero, A. Cunningham, A. Acosta, A. Aitken, A. Tejani, J. Totz, Z. Wang et al., "Photo-realistic single image super-resolution using a generative adversarial network," in *Proceedings of* the IEEE Conference on Computer Vision and Pattern Recognition, 2017, pp. 4681–4690.
- [11] B. Lim, S. Son, H. Kim, S. Nah, and K. Mu Lee, "Enhanced deep residual networks for single image superresolution," in *Proceedings of the IEEE Conference on Computer Vision and Pattern Recognition Workshops*, 2017, pp. 136–144.
- [12] J. Zhang, C. Long, Y. Wang, H. Piao, H. Mei, X. Yang, and B. Yin, "A two-stage attentive network for single image super-resolution," *IEEE Transactions on Circuits* and Systems for Video Technology, pp. 1–1, 2021.
- [13] X. Zhu, K. Guo, S. Ren, B. Hu, M. Hu, and H. Fang, "Lightweight image super-resolution with expectationmaximization attention mechanism," *IEEE Transactions* on Circuits and Systems for Video Technology, pp. 1–1, 2021.
- [14] Y. LeCun, Y. Bengio, and G. Hinton, "Deep learning," *Nature*, vol. 521, no. 7553, p. 436, 2015.
- [15] K. He, X. Zhang, S. Ren, and J. Sun, "Deep residual learning for image recognition," in *Proceedings of the IEEE Conference on Computer Vision and Pattern Recognition*, 2016, pp. 770–778.
- [16] R. Timofte, E. Agustsson, L. Van Gool, M.-H. Yang, and L. Zhang, "Ntire 2017 challenge on single image super-resolution: Methods and results," in *Proceedings* of the IEEE Conference on Computer Vision and Pattern Recognition Workshops, 2017, pp. 114–125.
- [17] Y. Zhang, Y. Tian, Y. Kong, B. Zhong, and Y. Fu, "Residual dense network for image super-resolution," in *Proceedings of the IEEE Conference on Computer Vision* and Pattern Recognition, 2018, pp. 2472–2481.
- [18] Y. Hu, J. Li, Y. Huang, and X. Gao, "Channel-wise and spatial feature modulation network for single image super-resolution," *IEEE Transactions on Circuits and Systems for Video Technology*, vol. 30, no. 11, pp. 3911– 3927, 2020.
- [19] G. Huang, Z. Liu, L. Van Der Maaten, and K. Q. Weinberger, "Densely connected convolutional networks," in *Proceedings of the IEEE Conference on Computer Vision* and Pattern Recognition, 2017, pp. 4700–4708.
- [20] D. J. Felleman and D. C. Van Essen, "Distributed hi-

erarchical processing in the primate cerebral cortex," *Cerebral Cortex*, vol. 1, no. 1, pp. 1–47, 1991.

- [21] C. D. Gilbert and M. Sigman, "Brain states: Top-down influences in sensory processing," *Neuron*, vol. 54, no. 5, pp. 677–696, 2007.
- [22] J. Hupe, A. C. James, B. R. Payne, S. G. Lomber, P. Girard, and J. Bullier, "Cortical feedback improves discrimination between figure and background by v1, v2 and v3 neurons." *Nature*, vol. 394, no. 6695, pp. 784– 787, 1998.
- [23] V. A. F. Lamme and P. R. Roelfsema, "The distinct modes of vision offered by feedforward and recurrent processing," *Trends in Neurosciences*, vol. 23, no. 11, pp. 571–579, 2000.
- [24] J. Carreira, P. Agrawal, K. Fragkiadaki, and J. Malik, "Human pose estimation with iterative error feedback," in *Proceedings of the IEEE Conference on Computer Vision* and Pattern Recognition, 2016, pp. 4733–4742.
- [25] A. Shrivastava and A. Gupta, "Contextual priming and feedback for faster r-cnn," in *Proceedings of the European Conference on Computer Vision*, 2016, pp. 330– 348.
- [26] A. R. Zamir, T. Wu, L. Sun, W. B. Shen, B. E. Shi, J. Malik, and S. Savarese, "Feedback networks," in *Proceedings of the IEEE Conference on Computer Vision* and Pattern Recognition, 2017.
- [27] M. Haris, G. Shakhnarovich, and N. Ukita, "Deep backprojection networks for super-resolution," in *Proceedings* of the IEEE Conference on Computer Vision and Pattern Recognition, 2018, pp. 1664–1673.
- [28] Z. Liu, L. Wang, C. Li, and W. Siu, "Hierarchical back projection network for image super-resolution." in *Proceedings of the IEEE Conference on Computer Vision* and Pattern Recognition Workshops, 2019, pp. 0–0.
- [29] Z. Liu, L. Wang, C. Li, W. Siu, and Y. Chan, "Image super-resolution via attention based back projection networks," in *Proceedings of the IEEE International Conference on Computer Vision Workshop*, 2019.
- [30] Z. Li, J. Yang, Z. Liu, X. Yang, G. Jeon, and W. Wu, "Feedback network for image super-resolution," in *Proceedings of the IEEE Conference on Computer Vision and Pattern Recognition*, 2019, pp. 3867–3876.
- [31] Y. Yang, Z. Zhong, T. Shen, and Z. Lin, "Convolutional neural networks with alternately updated clique," in *Proceedings of the IEEE Conference on Computer Vision and Pattern Recognition*, 2018, pp. 2413–2422.
- [32] Z. Zhong, T. Shen, Y. Yang, Z. Lin, and C. Zhang, "Joint sub-bands learning with clique structures for wavelet domain super-resolution," in *neural information processing systems*, 2018, pp. 165–175.
- [33] J. Hu, L. Shen, and G. Sun, "Squeeze-and-excitation networks," in *Proceedings of the IEEE Conference on Computer Vision and Pattern Recognition*, 2018, pp. 7132–7141.
- [34] Y. Zhang, K. Li, K. Li, L. Wang, B. Zhong, and Y. Fu, "Image super-resolution using very deep residual channel attention networks," in *Proceedings of the European Conference on Computer Vision*, 2018, pp. 286–301.

- [35] T. Dai, J. Cai, Y. Zhang, S. Xia, and L. Zhang, "Second-order attention network for single image superresolution," in *Proceedings of the IEEE Conference on Computer Vision and Pattern Recognition*, 2019, pp. 11065–11074.
- [36] H. Wu, Z. Zou, J. Gui, W.-J. Zeng, J. Ye, J. Zhang, H. Liu, and Z. Wei, "Multi-grained attention networks for single image super-resolution," *IEEE Transactions on Circuits and Systems for Video Technology*, vol. 31, no. 2, pp. 512–522, 2021.
- [37] X. Wang, R. Girshick, A. Gupta, and K. He, "Non-local neural networks," in *Proceedings of the IEEE Conference* on Computer Vision and Pattern Recognition, 2018, pp. 7794–7803.
- [38] D. Liu, B. Wen, Y. Fan, C. C. Loy, and T. S. Huang, "Non-local recurrent network for image restoration," in *neural information processing systems*, 2018, pp. 1673– 1682.
- [39] Y. Cao, J. Xu, S. Lin, F. Wei, and H. Hu, "Gcnet: Non-local networks meet squeeze-excitation networks and beyond," in *Proceedings of the IEEE International Conference on Computer Vision Workshop*, 2019.
- [40] W. Shi, J. Caballero, F. Huszár, J. Totz, A. P. Aitken, R. Bishop, D. Rueckert, and Z. Wang, "Real-time single image and video super-resolution using an efficient subpixel convolutional neural network," in *Proceedings of the IEEE Conference on Computer Vision and Pattern Recognition*, 2016, pp. 1874–1883.
- [41] V. Nair and G. E. Hinton, "Rectified linear units improve restricted boltzmann machines," in *International Conference on Machine Learning*, 2010, pp. 807–814.
- [42] G. E. H. Jimmy Lei Ba, Jamie Ryan Kiros, "Layer normalization," arXiv preprint arXiv:1607.06450, 2016.
- [43] M. Bevilacqua, A. Roumy, C. Guillemot, and M. L. Alberi-Morel, "Low-complexity single-image superresolution based on nonnegative neighbor embedding," in *Proceedings of the British Machine Vision Conference*, 2012.
- [44] R. Zeyde, M. Elad, and M. Protter, "On single image scale-up using sparse-representations," in *International Conference on Curves and Surfaces*. Springer, 2010, pp. 711–730.
- [45] D. Martin, C. C. Fowlkes, D. Tal, and J. Malik, "A database of human segmented natural images and its application to evaluating segmentation algorithms and measuring ecological statistics," in *Proceedings of the IEEE International Conference on Computer Vision*, vol. 2, 2001, pp. 416–423.
- [46] J.-B. Huang, A. Singh, and N. Ahuja, "Single image super-resolution from transformed self-exemplars," in *Proceedings of the IEEE Conference on Computer Vision* and Pattern Recognition, 2015, pp. 5197–5206.
- [47] Y. Matsui, K. Ito, Y. Aramaki, A. Fujimoto, T. Ogawa, T. Yamasaki, and K. Aizawa, "Sketch-based manga retrieval using manga109 dataset," *Multimedia Tools and Applications*, vol. 76, no. 20, pp. 21811–21838, 2017.
- [48] Z. Wang, A. C. Bovik, H. R. Sheikh, E. P. Simoncelli *et al.*, "Image quality assessment: from error visibility

to structural similarity," *IEEE Transactions on Image Processing*, vol. 13, no. 4, pp. 600-612, 2004.

- [49] D. P. Kingma and J. Ba, "Adam: A method for stochastic optimization," *international conference on learning representations*, 2014.
- [50] A. Paszke, S. Gross, S. Chintala, G. Chanan, E. Yang, Z. DeVito, Z. Lin, A. Desmaison, L. Antiga, and A. Lerer, "Automatic differentiation in pytorch," 2017.
- [51] C. Dong, C. C. Loy, and X. Tang, "Accelerating the super-resolution convolutional neural network," in *European Conference on Computer Vision*. Springer, 2016, pp. 391–407.
- [52] K. Zhang, W. Zuo, S. Gu, and L. Zhang, "Learning deep cnn denoiser prior for image restoration," in *Proceedings* of the IEEE Conference on Computer Vision and Pattern Recognition, 2017, pp. 3929–3938.