Inverting Adversarially Robust Networks for Image Synthesis

Renan A. Rojas-Gomez¹, Raymond A. Yeh², Minh N. Do¹, and Anh Nguyen³

¹ University of Illinois at Urbana-Champaign ² Purdue University ³ Auburn University {renanar2,minhdo}@illinois.edu rayyeh@purdue.edu anh.ng8@gmail.com

Abstract. Despite unconditional feature inversion being the foundation of many image synthesis applications, training an inverter demands a high computational budget, large decoding capacity and imposing conditions such as autoregressive priors. To address these limitations, we propose the use of adversarially robust representations as a perceptual primitive for feature inversion. We train an adversarially robust encoder to extract disentangled and perceptually-aligned image representations, making them easily invertible. By training a simple generator with the mirror architecture of the encoder, we achieve superior reconstruction quality and generalization over standard models. Based on this, we propose an adversarially robust autoencoder and demonstrate its improved performance on style transfer, image denoising and anomaly detection tasks. Compared to recent ImageNet feature inversion methods, our model attains improved performance with significantly less complexity.⁴

1 Introduction

Deep classifiers trained on large-scale datasets extract meaningful high-level features of natural images, making them an essential tool for manipulation tasks such as style transfer [1,2,3], image inpainting [4,5], image composition [6,7], among others [8,9,10]. State-of-the-art image manipulation techniques use a decoder [5,10], *i.e.*, an *image generator*, to create natural images from high-level features. Extensive work has explored how to train image generators, leading to models with photorealistic results [11]. Moreover, by learning how to invert deep features, image generators enable impressive synthesis use cases such as anomaly detection [12,13] and neural network visualization [7,14,15,16].

Inverting ImageNet features is a challenging task that often requires the generator to be more complex than the encoder [17,18,19,5], incurring in a high computational cost. Donahue et al. [17] explained this shortcoming by the fact that the encoder bottleneck learns entangled representations that are hard to invert. An alternative state-of-the-art technique for inverting ImageNet features

⁴ Code available at https://github.com/renanrojasg/adv_robust_autoencoder

2 R. A. Rojas-Gomez et al.

requires, in addition to the encoder and decoder CNNs, *an extra* autoregressive model and vector quantization [20,21] or a separate invertible network [16].

In this paper, we propose a novel mechanism for training effective ImageNet autoencoders that do not require extra decoding layers or networks besides the encoder and its mirror decoder. Specifically, we adopt a pre-trained classifier as encoder and train an image generator to invert its features, yielding an autoencoder for real data. Unlike existing works that use feature extractors trained on natural images, we train the encoder on adversarial examples [22]. This fundamental difference equips our *adversarially robust* (AR) autoencoder with representations that are perceptually-aligned with human vision [23,9], resulting in favorable inversion properties.

To show the advantages of learning how to invert AR features, our generator corresponds to the *mirror* architecture of the encoder, without additional decoding layers [17,6] or extra components [24,20,16,21,25]. To the best of our knowledge, we are the first to show the benefits of training an autoencoder on both adversarial and real images. Our main findings are as follows:

- A generator trained to invert AR features has a substantially higher reconstruction quality than those trained on standard features. Our method generalizes to different models (AlexNet [26], VGG-16 [27], and ResNet [28]) and datasets (CIFAR-10 [29] and ImageNet [30])(Sec. 5.1).
- Our proposed AR autoencoder is remarkably robust to resolution changes, as shown on natural and upscaled high-resolution images (Fig. 8). Experiments on DIV2K [31] show it accurately reconstructs high-resolution images without any finetuning, despite being trained on low-resolution images (Sec. 5.3).
- Our generator outperforms state-of-the-art inversion methods based on iterative optimization techniques [23] in terms of PSNR, SSIM, and LPIPS [10]. It also attains comparable accuracy to the well-established DeepSiM model [32] with a much lower model complexity (Sec. 5.4).
- Our AR model outperforms standard baselines on three downstream tasks: style transfer [2], image denoising [5] (Sec. 6) and anomaly detection [12]. The latter is covered in detail in the Appendix (Sec. A1).

2 Related Work

Inverting Neural Networks. Prior work exploring deep feature inversion using optimization approaches are either limited to per-pixel priors or require multiple steps to converge and are sensitive to initialization [33,34,23,9]. Instead, we propose to map contracted features to images via a generator, following the work by Dosovitskiy et al. [19] and similar synthesis techniques [6,5,7]. By combining natural priors and AR features, we get a significant reconstruction improvement with much less trainable parameters.

Our results are consistent to prior findings on AR features being more invertible via optimization [23] and more useful for transfer learning [35]. As part of our contribution, we complement these by showing that (i) learning a map from the AR feature space to the image domain largely outperforms the original optimization approach, (ii) such an improvement generalizes to models of different complexity, and (iii) inverting AR features shows remarkable robustness to scale changes. We also show AR encoders with higher robustness can be more easily decoded, revealing potential security issues [36].

Regularized Autoencoders. Prior work requiring data augmentation to train generative and autoencoding models often requires learning an invertible transformation that maps augmented samples back to real data [37]. Instead, our approach can be seen as a novel way to regularize bottleneck features, providing an alternative to contractive, variational and sparse autoencoders [11,38,39].

3 Preliminaries

Our model exploits AR representations to reconstruct high-quality images, which is related to the feature inversion framework. Specifically, we explore AR features as a strong prior to obtain photorealism. For a clear understanding of our proposal, we review fundamental concepts of feature inversion and AR training.

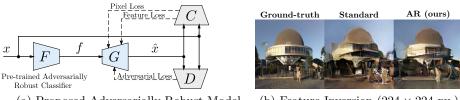
Feature Inversion. Consider a target image $x_0 \in \mathbb{R}^{W \times H \times C}$ and its contracted representation $f_0 \triangleq F_{\theta}(x_0) \in \mathbb{R}^{W' \times H' \times C'}$. Here, F_{θ} denotes the target model, *e.g.* AlexNet, with parameters $\theta \in \mathbb{R}^T$ and $W'H'C' \ll WHC$. Features extracted by F_{θ} encapsulate rich input information that can either be used for the task it was trained on, transferred to a related domain [40] or used for applications such as image enhancement and manipulation [41,1].

An effective way to leverage these representations is by training a second model, a generator, to map them to the pixel domain. This way, deep features can be manipulated and transformed into images [32,19]. Also, since deep features preserve partial input information, inverting them elucidates what kind of attributes they encode. Based on these, *feature inversion* [42,33,32] has been extensively studied for visualization and understanding purposes as well as for synthesis and manipulation tasks. Typically, feature inversion is formulated as an optimization problem:

$$\hat{x} = \arg \min \mathcal{F}(F_{\theta}(x), f_0) + \lambda \mathcal{R}(x),$$
 (1)

where \hat{x} is the estimated image and $\mathcal{F}(F_{\theta}(x), f_0)$ the fidelity term between estimated and target representations, $F_{\theta}(x)$ and f_0 respectively. $\mathcal{R}(x)$ denotes the regularization term imposing *apriori* constraints in the pixel domain and $\lambda \in \mathbb{R}_{++}$ balances between fidelity and regularization terms.

Adversarial Robustness. Adversarial training adds perturbations to the input data and lets the network learn how to classify in the presence of such adversarial attacks [43,22,44]. Consider the image classification task with annotated dataset \mathcal{K} . Let an annotated pair correspond to image $x \in \mathbb{R}^{W \times H \times C}$ and its one-hot encoded label $y \in \{0, 1\}^{|\mathcal{C}|}$, where \mathcal{C} is the set of possible classes. From the definition by Madry et al. [22], a perturbed input is denoted by $x' = x + \delta$, where x' is the perturbed sample and δ the perturbation. Let the set of perturbations be bounded by the ℓ_p ball for $p \in \{2, \infty\}$, $\mathcal{S} : \{\delta, \|\delta\|_p \leq \varepsilon\}$. Then, the AR training corresponds to an optimization problem:



(a) Proposed Adversarially Robust Model

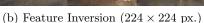


Fig. 1: By training it to invert adversarially robust features, our proposed autoencoder obtains better reconstructions than models trained on standard features.

$$\tilde{\theta} = \arg\min_{\theta} \mathbb{E}_{(x,y)\sim\mathcal{K}} \left[\max_{\delta\in\mathcal{S}} \mathcal{L}_{x',y}(\theta) \right],$$
(2)

where $\tilde{\theta} \in \mathbb{R}^T$ are the optimal weights and $\mathcal{L}_{x',y}(\theta)$ the negative log-likelihood. The goal is to minimize $\mathcal{L}_{x',y}(\theta)$ in the presence of the worst possible adversary.

4 Proposed Method

4.1Adversarially Robust Autoencoder

We propose an autoencoder architecture (Fig. 1) to extract bottleneck AR features of arbitrary input images, manipulate them for a given synthesis task, and map the results back to images. We denote the AR feature extractor as $F_{\tilde{\theta}}$, where $\tilde{\theta}$ are the AR model weights, as explained in Sec. 3. Robust features are transformed into images using a CNN-based generator denoted as $G_{\tilde{\phi}}$. Here, ϕ are the generator weights learned by inverting AR features.

Following prior works [45,19], we use AlexNet as the encoder and extract AR features from its conv5 layer. We also explore more complex encoders from the VGG and ResNet families and evaluate their improvement over standard encoders (See Sec. A4.1 for architecture details).

4.2Image Decoder: Optimization Criteria

Given a pre-trained AR encoder $F_{\tilde{\theta}}$, the generator $G_{\tilde{\phi}}$ is trained using ℓ_1 pixel, ℓ_2 feature and GAN losses, where the feature loss matches AR representations, known to be *perceptually aligned* [23].

In more detail, we denote $\hat{x} = G_{\tilde{\phi}}(f)$ to be the reconstruction of image x, where $f = F_{\tilde{\theta}}(x)$ are its AR features. Training the generator with fixed encoder's weights $\hat{\theta}$ corresponds to the following optimization problem:

$$\hat{\phi} = \arg \min_{\phi} \lambda_{\text{pix}} \mathcal{L}_{\text{pix}}(\phi) + \lambda_{\text{feat}} \mathcal{L}_{\text{feat}}(\phi, \hat{\theta}) + \lambda_{\text{adv}} \mathcal{L}_{\text{adv}}(\phi, \psi), \quad (3)$$

$$\mathcal{L}_{\text{pix}}(\phi) \triangleq \mathbb{E}_{x \sim \tilde{\mathcal{K}}} \| x - G_{\phi}(f) \|_{1}, \tag{4}$$

$$\mathcal{L}_{\text{feat}}(\phi, \tilde{\theta}) \triangleq \mathbb{E}_{x \sim \tilde{\mathcal{K}}} \| f - F_{\tilde{\theta}} \circ G_{\phi}(f) \|_{2}^{2}, \tag{5}$$

$$\mathcal{L}_{\mathrm{adv}}(\phi,\psi) \triangleq \mathbb{E}_{x \sim \tilde{\mathcal{K}}} \Big[-\log D_{\psi} \circ G_{\phi}(f) \Big], \tag{6}$$

 $\mathbf{5}$

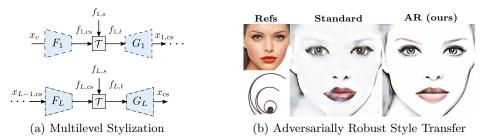


Fig. 2: Example-based Style Transfer using adversarially robust features.

where $\lambda_{\text{pix}}, \lambda_{\text{feat}}, \lambda_{\text{adv}} \in \mathbb{R}_{++}$ are hyperparameters, $D_{\psi} : \mathbb{R}^{W \times H \times C} \mapsto [0, 1]$ denotes the discriminator with weights ψ and predicts the probability of an image being real. The pixel loss $\mathcal{L}_{\text{pix}}(\phi)$ is the ℓ_1 distance between prediction $G_{\phi}(f)$ and target x. The feature loss $\mathcal{L}_{\text{feat}}(\phi, \theta)$ is the ℓ_2 distance between the AR features of prediction and target. The adversarial loss $\mathcal{L}_{\text{adv}}(\phi, \psi)$ maximizes the discriminator score of predictions, *i.e.*, it increases the chance the discriminator classifies them as real. On the other hand, the discriminator weights are trained via the cross-entropy loss, *i.e.*,

$$\min_{\psi} \mathcal{L}_{\text{disc}}(\phi, \psi) \triangleq \mathbb{E}_{x \sim \tilde{\mathcal{K}}} \Big[-\log D_{\psi}(x) - \log(1 - D_{\psi} \circ G_{\phi}(f)) \Big].$$
(7)

This discriminative loss $\mathcal{L}_{disc}(\phi, \psi)$ guides D_{ψ} to maximize the score of real images and minimize the score of reconstructed (fake) images. Similar to traditional GAN algorithms, we alternate between the generator and discriminator training to reach the equilibrium point.

4.3 Applications

The trained AR autoencoder can be used to improve the performance of tasks such as style transfer [2], image denoising [46], and anomaly detection [12]. In what follows, we describe the use of our model on style transfer and image denoising. The task of anomaly detection is covered in the Appendix (Sec. A1).

Example-based Style Transfer. Style transfer [1] aligns deep features to impose perceptual properties of a style image x_s over semantic properties of a content image x_c . This is done by matching the content and style distributions in the latent space of a pre-trained encoder to then transform the resulting features back into images. We adopt the Universal Style Transfer framework [2] to show the benefits of using our AR model for stylization (Fig. 2).

We train three AR AlexNet autoencoders $\{F_{l,\tilde{\theta}}, G_{l,\tilde{\phi}}\}_{l=1}^{L=3}$ and use them to sequentially align features at each scale. $F_{1,\tilde{\theta}}, F_{2,\tilde{\theta}}$ and $F_{3,\tilde{\theta}}$ extract AR conv5, conv2 and conv1 features, respectively. First, style features $f_{l,s} = F_{l,\tilde{\theta}}(x_s)$ are extracted at each stage. We then use the content image as initialization for the stylized output $x_{0,cs} \triangleq x_c$ and extract its conv5 features $f_{1,cs} = F_{1,\tilde{\theta}}(x_{0,cs})$.

At stage l = 1, the style distribution is imposed over the content features by using the whitening and coloring transform [2,47] denoted by \mathcal{T} . The resulting representation $f_{1,t} = \mathcal{T}(f_{1,s}, f_{1,cs})$ is characterized by the first and second




Fig. 3: Image denoising using our adversarially robust autoencoder.

Table 1: AlexNet feature inversion on ImageNet. Under distinct training losses, inverting AR features via our proposed generator is consistently more accurate than inverting standard features.

Losses	Model	PSNR $(dB)\uparrow$	$SSIM\uparrow$	$LPIPS\downarrow$
Pixel	Standard	17.562 ± 2.564	0.454 ± 0.167	0.624 ± 0.099
r ixei	AR (ours)	19.904 ± 2.892	0.505 ± 0.169	0.596 ± 0.104
Pixel, Feature	Standard	14.462 ± 1.884	0.103 ± 0.044	0.713 ± 0.046
i ixei, reature	AR (ours)	17.182 ± 2.661	0.284 ± 0.111	0.601 ± 0.034
Pixel, Feature,	Standard	15.057 ± 2.392	0.307 ± 0.158	0.547 ± 0.055
GAN	AR (ours)	17.227 ± 2.725	0.358 ± 0.163	0.567 ± 0.056

moments of the style distribution. An intermediate stylized image $x_{1,cs}$ incorporating the style at the first scale is then generated as $x_{1,cs} = G_{1,\tilde{\phi}}(f_{1,t})$.

The process is repeated for $l \in \{2, 3\}$ to incorporate the style at finer resolutions, resulting in the final stylized image $x_{cs} = x_{3,cs}$.

Image Denoising. Motivated by denoising autoencoders (DAE) [46] where meaningful features are extracted from distorted instances, we leverage AR features for image enhancement tasks. Similarly to deep denoising models [48], we incorporate skip connections in our pre-trained AR AlexNet autoencoder to extract features at different scales, complementing the information distilled at the encoder bottleneck (Fig. 3). Skip connections correspond to Wavelet Pooling [3], replacing pooling and upsampling layers by analysis and synthesis Haar wavelet operators, respectively. Our skip-connected model is denoted by $\{F_{s,\tilde{\theta}}, G_{s,\tilde{\sigma}}\}$.

Similarly to real quantization scenarios [49,50,51], we assume images are corrupted by clipped additive Gaussian noise. A noisy image is denoted by $b = \rho(x + \eta) \in \mathbb{R}^{W \times H \times C}$, where $\eta \sim \mathcal{N}(0, \sigma)$ is the additive white Gaussian noise term and $\rho(x) = \max[0, \min(1, x)]$ a pointwise operator restricting the range between 0 and 1. Denoised images are denoted by $\hat{x}_s = G_{s,\tilde{\phi}} \circ F_{s,\tilde{\theta}}(b)$.

 $G_{s,\tilde{\phi}}$ is trained to recover an image x from the features of its corrupted version $F_{s,\tilde{\theta}}(b)$. The training process uses the optimization criteria described in Sec. 4.2.

5 Experiments on Feature Inversion

We begin analyzing the reconstruction accuracy achieved by inverting features from different classifiers and empirically show that learning how to invert AR features via our proposed generator improves over standard feature inversion. Refer to Sec. A2 and Sec. A4 for additional inversion results and training details.




Fig. 4: AlexNet feature inversion on ImageNet. Conv5 features are inverted using our proposed generator under three different training criteria. Reconstructions from AR features are more faithful to the ground-truth image.

5.1 Reconstruction Accuracy of AR Autoencoders

Inverting AlexNet features. Standard and AR AlexNet autoencoders are trained as described in Sec. 4.1 on ImageNet for comparison purposes. The AR AlexNet classifier is trained via ℓ_2 -PGD attacks [22] of radius $\varepsilon = \frac{3}{255}$ and 7 steps of size 0.5. Training is performed using 90 epochs via SGD with a learning rate of 0.1 reduced 10 times every 30 epochs. On the other hand, the standard AlexNet classifier is trained on natural images via cross-entropy (CE) loss with the same SGD setup as in the AR case.

Next, generators are trained using pixel, feature and GAN losses to invert AlexNet conv5 features (size $6 \times 6 \times 256$). Both AR and standard models use the same generator architecture, which corresponds to the mirror network of the encoder. We deliberately use a simple architecture to highlight the reconstruction improvement is due to inverting AR features and not the generator capacity. We also train generators using (i) pixel and (ii) pixel and feature losses to ablate their effect. Reconstruction quality is evaluated using PSNR, SSIM and LPIPS.

Under all three loss combinations, reconstructions from AR AlexNet features obtain better PSNR and SSIM than their standard counterparts (Tab. 1). Specifically, inverting AR AlexNet features gives an average PSNR improvement of over 2 dB in all three cases. LPIPS scores also improve, except when using pixel, feature and GAN losses. Nevertheless, inverting AR features obtain a strong PSNR and SSIM improvement in this case as well. Qualitatively, inverting AR features better preserves the natural appearance in all cases, reducing the checkerboard effect and retaining sharp edges (Fig. 4).

Inverting VGG features. We extend the analysis to VGG-16 trained on ImageNet-143 and evaluate the reconstruction improvement achieved by inverting its AR features. We use the AR pre-trained classifier from the recent work by Liu et al. [52] trained using ℓ_{∞} -PGD attacks of radius $\varepsilon = 0.01$ and 10 steps of size $\frac{1}{50}$. Training is performed using 80 epochs via SGD with a learning rate of 0.1 reduced 10 times every 30, 20, 20 and 10 epochs. On the other hand, its standard version is trained on natural images via CE loss with the same SGD setup as in the AR case.

Table 2: AR VGG-16 [52] feature inversion on ImageNet. Training our generator via pixel and feature losses, reconstruction largely improves by inverting AR representations.

	Standard Model	AR Model (ours)
Standard Accuracy	65.0	48.7
ℓ_∞ PGD Accuracy	0	23.0
PSNR (dB) \uparrow	18.35 ± 2.471	21.063 ± 3.132
SSIM \uparrow	0.466 ± 0.2	0.538 ± 0.165
$\rm LPIPS\downarrow$	0.327 ± 0.101	0.225 ± 0.057



Fig. 5: AR VGG-16 reconstruction on ImageNet.

Generators are trained on pixel and feature losses to invert VGG-16 conv5_1 features (size $14 \times 14 \times 512$). Similarly to the AlexNet analysis, generators inverting both standard and AR features correspond to the mirror network of the encoder. We evaluate the reconstruction accuracy of both models and report their level of adversarial robustness (Tab. 2 and Fig. 5).

Quantitatively, reconstructions from AR VGG-16 features are more accurate than those of standard features in PSNR, SSIM and LPIPS by a large margin. Specifically, inverting AR VGG-16 features gives an average PSNR improvement of 2.7 dB. Qualitatively, reconstructions from AR VGG-16 features are more similar to the original images, reducing artifacts and preserving object boundaries.

Furthermore, the reconstruction accuracy attained by the AR VGG-16 autoencoder improves over that of the AR AlexNet model. This suggests that the benefits of inverting AR features are not constrained to shallow models such as AlexNet, but generalize to models with larger capacity.

Inverting ResNet features. To analyze the effect of inverting AR features from classifiers trained on different datasets, we evaluate the reconstruction accuracy obtained by inverting WideResNet-28-10 trained on CIFAR-10. We use the AR pre-trained classifier from the recent work by Zhang et al. [53]. This model obtains State-of-the-art AR classification accuracy via a novel weighted adversarial training regime. Specifically, the model is adversarially trained via PGD by ranking the importance of each sample based on how close it is to the decision boundary (how *attackable* the sample is).

AR training is performed using ℓ_{∞} attacks of radius $\varepsilon = \frac{8}{255}$ and 10 steps of size $\frac{2}{255}$. Classification training is performed using 100 epochs (with a burn-in period of 30 epochs) via SGD with a learning rate of 0.1 reduced 10 times every 30 epochs. On the other hand, its standard version is trained on natural images via CE loss using the same SGD setup as in the AR case.

Generators for standard and AR WideResNet-28-10 models are trained to invert features from its 3rd residual block (size $8 \times 8 \times 640$) via pixel and feature losses. Similarly to our previous analysis, both generators correspond to the mirror architecture of the encoder. We evaluate their reconstruction via PSNR, SSIM and LPIPS, and their robustness via AutoAttack [54] (Tab. 3 and Fig. 6).

Similarly to previous scenarios, inverting WideResNet-28-10 AR features shows a large improvement over standard ones in all metrics. Specifically, invert-

Table 3: AR WideResNet-28-10 [53] feature inversion on CIFAR-10. Inverting AR features via our generator trained on pixel and feature losses significantly improves reconstruction.

-		
	Standard Model	AR Model (ours)
Standard Accuracy	93.8	89.36
AutoAttack [54]	0	59.64
PSNR (dB) \uparrow	17.38 ± 2.039	22.14 ± 1.626
$SSIM \uparrow$	0.59 ± 0.1	0.81 ± 0.067
$\text{LPIPS}\downarrow$	0.2547 ± 0.055	0.2318 ± 0.0833



Fig. 6: AR WideResNet-28-10 reconstruction on CIFAR-10.

Table 4: Reconstruction vs. Robustness. Experiments on ImageNet show that learning to invert AlexNet features with different AR levels can significantly improve the reconstruction accuracy.

		ℓ_2 PGD Attack (ε)							
	0	0.5	2	3	4				
Standard Accuracy	53.69	49.9	43.8	39.83	36.31				
AutoAttack [54]	8.19 ($\varepsilon = 0.5$)	48.0 ($\varepsilon = 0.5$)	28.0 ($\varepsilon = 2$)	22.27 ($\varepsilon = 3$)	14.9 ($\varepsilon = 4$)				
$PSNR (dB) \uparrow$	13.12	14.41	15.5	15.53	15.61				
$SSIM \uparrow$	0.20	0.26	0.3	0.26	0.25				
$\rm LPIPS \downarrow$	0.657	0.625	0.614	0.629	0.644				

ing AR features increases PSNR in 4.8 dB on average over standard features. Visually, the AR WideResNet-28-10 autoencoder reduces bogus components and preserves object contours on CIFAR-10 test samples.

Overall, results enforce our claim that the **benefits of inverting AR fea**tures extend to different models, datasets and training strategies.

5.2 Robustness Level vs. Reconstruction Accuracy

We complement the reconstruction analysis by exploring the relation between adversarial robustness and inversion quality. We train five AlexNet classifiers on ImageNet, one on natural images (standard) and four via ℓ_2 -PGD attacks with $\varepsilon \in \{0.5, 2, 3, 4\}/255$. All other training parameters are identical across models.

For each classifier, an image generator is trained on an ImageNet subset via pixel, feature and GAN losses to invert conv5 features. Similar to Sec. 5.1, all five generators correspond to the mirror network of the encoder. To realiably measure the impact of adversarial robustness, reconstruction accuracy is evaluated in terms of PSNR, SSIM and LPIPS. We also report the effective robustness level achieved by each model via AutoAttack (Tab. 4).

Results show LPIPS and SSIM improve almost monotonically until a maximum value is reached at $\varepsilon = 2$, while PSNR keeps increasing. This implies that just by changing ε from 0.5 to 4 while keeping the exact same architecture and training regime, a reconstruction improvement of 1.2 dB PSNR is obtained.

Based on this, we use an AR AlexNet model trained with $\varepsilon = 3$ in our experiments, which gives the best tradeoff between PSNR, SSIM and LPIPS. Overall, our analysis suggests that, while all four AR models outperform the

10 R. A. Rojas-Gomez et al.

Table 5: Reconstructing upscaled ImageNet samples. Images upscaled by a factor L are reconstructed from their standard and AR AlexNet features. In contrast to the degraded standard reconstructions, AR reconstructions show an outstanding accuracy that improves for large scaling factors.

	L.	Standar	Robust				
L		AlexNet	5		AlexNet	5	
	PSNR	SSIMT	LPIPS↓	PSNR	SSIM↑	I DIDCI	
	$(dB)\uparrow$	DOINT	LI II D4	$(dB)\uparrow$	SSIM	n n ov	
1	15.057	0.3067	0.5473	17.2273	0.3580	0.5665	
4	15.4258	0.4655	0.4136	22.575	0.5892	0.4012	
7	13.8922	0.4852	0.4587	23.5778	0.6588	0.3898	
10	13.1013	0.4969	0.486	23.9566	0.7244	0.3892	




Fig. 7: Upscaled ImageNet samples reconstructed from their standard (top row) and AR (bottom row) features.

Table 6: High-resolution images inverted using our AR AlexNet model (trained on low resolution images) show improved quality over standard inversions.

Encoder	PSNR (dB) \uparrow	$\mathrm{SSIM}\uparrow$	LPIPS↓
Standard	14.266 ± 1.9015	0.3874 ± 0.151	0.5729 ± 0.0465
${\rm AR} \ ({\rm ours})$	$18.3606 {\pm}\ 2.6012$	$0.4388 {\pm}~0.1508$	$0.5673 {\pm}~ 0.0337$

inversion accuracy of the standard model, the reconstruction improvement is not proportional to the robustness level. Instead, it is maximized at a particular level. Please refer to Sec. A2.3 for additional robustness level vs. reconstruction accuracy experiments on ResNet-18 pointing to the same conclusion.

5.3 Reconstructing Images at Unseen Resolutions

Unlike extracting shift-invariant representations, image scaling is difficult to handle for standard CNN-based models [55,56]. Following previous work suggesting AR features are more generic and transferable than standard ones [57,35], we test whether our proposed AR autoencoder generalizes better to scale changes. We explore this property and show that our model trained on low-resolution samples improves reconstruction of images at unseen scales without any fine-tuning.

Scenario 1: Reconstructing Upscaled Images. Upscaled ImageNet samples are reconstructed from their AR AlexNet conv5 representations. For a fair comparison across scales, each image is normalized to 224×224 px. and then enlarged by an integer factor L > 1. Experiments show a higher accuracy obtained from AR features in terms of PSNR, SSIM and LPIPS (Tab. 5). All metrics improve almost monotonically with L. In contrast, accuracy using standard features degrades with L. Inversion from AR features show almost perfect reconstruction for large scales, while those of standard features show severe distorsions (Fig. 7).

Scenario 2: Reconstructing High-Resolution Images. Standard and AR feature inversion is performed on the DIVerse 2K resolution dataset (DIV2K)



Fig. 8: At a resolution of 2040×1536 px., 10 times larger than training samples, standard reconstructions on DIV2K show color and structure degradation. In contrast, reconstructions from our AR model do not suffer from distortions.

[31], containing objects at multiple scales. AR feature reconstructions show a significant PSNR, SSIM and LPIPS improvement over standard ones, despite not being explicitly trained to handle such large-scale objects (Tab. 6).

Qualitatively, reconstructions from AR AlexNet features preserve sharp edges, reduces color degradation and diminishes checkerboard effects induced by standard inversion (Fig. 8). Thus, for unseen scales and without finetuning, AR features better preserve structure without penalizing the perceptual similarity.

5.4 Comparison against State-of-the-Art Inversion Techniques

The inversion accuracy of our AR autoencoder is compared against two alternative techniques: Optimization-based robust representation inversion (RI) [23] and DeePSiM [32]. For a fair comparison, all methods reconstruct images from AlexNet features. We begin by highlighting the differences between them.

While RI is a model-based approach that searches in the pixel domain for an image that matches a set of target AR features, we use a CNN-based generator trained on a combination of natural-image priors (Sec. 4.2). On the other hand, while DeePSiM is also a CNN-based technique trained under multiple priors, its generator has approximately 63% more trainable parameters than ours (Tab. 7).

Experimental Setup. All inversion methods are evaluated on ImageNet. Our standard and AR models are trained using pixel, feature and GAN losses using the training setup described in Sec. A4. DeePSiM is evaluated using its official Caffe implementation without any changes. RI is evaluated using its official PyTorch implementation modified to invert conv5 AR features. Input samples are rescaled to 224×224 px. (227×227 px. for DeepSiM).

Results. Our AR AlexNet autoencoder obtains the best accuracy in terms of PSNR and the second best in terms of SSIM (Tab. 7). While it outperforms its standard version in PSNR and SSIM, it gets a marginally worse LPIPS. Moreover, our AR model outperforms RI in all metrics. Also, despite DeePSiM having more layers and using larger inputs, our model achieves a large PSNR improvement over it. Results highlight the improvement obtained by inverting AR features and how this fundamental change allows competitive reconstruction quality using three times less trainable parameters.

12 R. A. Rojas-Gomez et al.

Table 7: Comparison against state-of-the-art inversion techniques. By inverting AR features, our autoencoder outperforms the optimization-based RI method by a large margin. Despite having 63% less parameters, we also obtain favorable results against DeepSiM, showing a significant PSNR improvement.

Algorithm	Encoder	Trainable Pars.	PSNR $(dB)\uparrow$	$SSIM\uparrow$	LPIPS↓
RI [23]	AR AlexNet	-	16.724 ± 2.434	0.181 ± 0.071	0.63 ± 0.04
Standard Autoencoder	Standard AlexNet	4,696,026	15.057 ± 2.392	0.307 ± 0.158	0.547 ± 0.055
AR Autoencoder (ours)	AR AlexNet	4,696,026	17.227 ± 2.725	0.358 ± 0.163	0.567 ± 0.056
DeepSiM [19]	Standard CaffeNet	12,702,307	15.321 ± 2.011	0.417 ± 0.158	0.531 ± 0.059

Table 8: Universal Style Transfer. Our AR AlexNet autoencoder outperforms both its standard counterpart and the original VGG-19 model in terms of Gram loss, the latter using more layers, larger feature maps and feature blending.

Encoder	Stylization	Smallest	Feature	Gram Loss↓	$SSIM\uparrow$
Encoder	Levels	Feature Map	Blending	(x_{cs}, x_s)	(x_{cs}, x_c)
Standard AlexNet	3	$6 \times 6 \times 256$	X	1.694	0.226
AR AlexNet (ours)	3	$6 \times 6 \times 256$	X	1.186	0.259
VGG-19 [27]	5	$14\times14\times512$	1	1.223	0.459

6 Downstream Tasks

We further evaluate the benefits of incorporating AR autoencoders into two downstream tasks: style transfer and image denoising. To assess the benefits of AR autoencoders, in each task, we simply replace the standard autoencoders by the AR versions without incorporating any additional task-specific priors or tuning. Despite not tailoring our architecture to each scenario, it obtains on-par or better results than well-established methods. Refer to Sec. A3 and Sec. A4 for more results and full implementation details.

6.1 Style Transfer via Robust Feature Alignment

Motivated by the perceptual properties of AR features [23], we analyze their impact on style transfer using our AR AlexNet autoencoder as backbone and measure their improvement in both structure and texture preservation.

Experimental Setup. Stylization is evaluated on 75 random content images and 100 random style images, leading to 7,500 image pairs. Content and style preservation is evaluated via the SSIM between content and stylized images and the VGG-19 Gram loss between style and stylized images, respectively. Conv1 and conv2 models use nearest neighbor interpolation instead of transposed convolution layers to improve reconstruction and avoid checkerboard effects, while the conv5 model remains unaltered. We also include results using Universal Style Transfer's (UST) official implementation, using a VGG-19 backbone.

Results. Our AR autoencoder improves both texture and structure preservation over its standard version (Tab. 8). Stylization via AR features removes artifacts in flat areas, reducing blurry outputs and degraded structure (Fig. 9). Besides, our AR model gets a lower Gram loss with respect to UST. This implies



Fig. 9: Universal Style Transfer: By inverting AR features, our autoencoder improves both content and style preservation, obtaining a better image stylization.

Table 9: Image denoising $(\sigma = \frac{50}{255})$: Our AR denoiser outperforms its standard version on multiple datasets. On the largest one (CBSD68), it also outperforms alternative learn-based techniques. On smaller sets (Kodak24, McMaster), it improves in SSIM and gets comparable PSNR and LPIPS performance.

	PSNR (dB) \uparrow	$\rm SSIM\uparrow$	$\mathrm{LPIPS}{\downarrow}$	$\mathrm{PSNR}~(\mathrm{dB})\uparrow$	$SSIM\uparrow$	$\mathrm{LPIPS}{\downarrow}$	PSNR (dB) \uparrow	$\mathrm{SSIM}\uparrow$	$\mathrm{LPIPS}{\downarrow}$
Encoder	Cl	BSD68		Ko	odak24		Mc	Master	
TNRD [59]	24.75	0.662	0.445	25.994	0.695	0.461	25.01	0.66	0.387
MLP [60]	25.184	0.663	0.46	26.31	0.691	0.478	26.039	0.693	0.402
Standard	22.6297	0.6178	0.567	23.1868	0.6001	0.4968	23.1493	0.6072	0.4458
AR (ours)	25.258	0.7095	0.4043	25.4946	0.701	0.447	25.3527	0.6914	0.3965

that, despite matching less feature maps than the VGG-19 model (three instead of five), stylizing via our AR AlexNet autoencoder better preserves the style.

As expected, UST obtains a better SSIM since VGG-19 has more complexity and uses less contracted feature maps than our AlexNet model (e.g. $14 \times 14 \times 512$ vs. $6 \times 6 \times 256$). Also, UST *blends* stylized and content features to better preserve shapes. Overall, a comparison between our AR model and UST shows a tradeoff between content and style preservation.

6.2 Image Denoising via AR Autoencoder

Similarly to the robustness imposed by regularized autoencoders [46,58,38], we harness the manifold learned by AR models to obtain noise-free reconstructions. We evaluate our AR AlexNet denoising model and compare its restoration properties with alternative learn-based methods.

Experimental Setup. Our image denoising model consists of an AR autoencoder equipped with skip connections in conv1, conv2 and conv5 layers to better preserve image details. Skip connections follow the Wavelet Pooling approach [3]. Generators are trained on ImageNet via pixel and feature losses.

Accuracy is evaluated on the Kodak24, McMaster [61] and Color Berkeley Segmentation Dataset 68 (CBSD68) [62] for clipped additive Gaussian noise ($\sigma = 50/255$). We compare our AR model against two learn-based methods, Trainable Nonlinear Reaction Diffusion (TNRD) [59] and Multi Layer Perceptron-based model (MLP) [60], often included in real-noise denoising benchmarks [63,64].

Results. Our AR model improves over its standard version in all metrics across all datasets (Tab. 9). While standard predictions include color distorsions

14 R. A. Rojas-Gomez et al.



Fig. 10: Image denoising $(\sigma = \frac{50}{255})$: While inverting standard features introduces artifacts and degrades color, limiting their use for restoration tasks, our AR denoiser reduces the artifacts and better preserves the original texture.

and texture artifacts, AR predictions show a better texture preservation and significantly reduce the distorsions introduced by the denoising process (Fig. 10).

Our AR model obtains the best PSNR, SSIM and LPIPS scores on CBSD68, the most diverse of all datasets. While it is outperformed in PSNR by MLP in the two remaining datasets, it improves in SSIM and LPIPS, getting best or second best performance. For the McMaster dataset, SSIM and LPIPS values obtained by our model are slightly below the best values. Overall, our model consistently preserves the perceptual and structural similarity across all datasets, showing competitive results with alternative data-driven approaches.

7 Conclusions

A novel encoding-decoding model for synthesis tasks is proposed by exploiting the perceptual properties of AR features. We show the reconstruction improvement obtained by generators trained on AR features and how it generalizes to models of different complexity. We showcase our model on style transfer and image denoising tasks, outperforming standard approaches and attaining competitive performance against alternative methods. A potential limitation of our model is the loss of details due to its contracted features. Yet, experiments show that using shortcut connections allow preserving these, enabling enhancement and restoration tasks. Our method also requires pre-training an AR encoder prior to training the generator, which may increase its computational requirements.

Learning how to invert AR features may be interestingly extended to conditional GANs for image-to-image translation tasks [65] and to VAEs as a latent variable regularizer [19]. Our AR autoencoder can also be seen as an energybased model [5] for artificial and biological neural networks vizualization [7,14,15].

Acknowledgements. AN was supported by NSF Grant No. 1850117 & 2145767, and donations from NaphCare Foundation & Adobe Research. We are grateful for Kelly Price's tireless assistance with our GPU servers at Auburn University.

References

- Gatys, L.A., Ecker, A.S., Bethge, M.: Image style transfer using convolutional neural networks. In: Proceedings of the IEEE conference on computer vision and pattern recognition. (2016) 2414–2423 1, 3, 5
- Li, Y., Fang, C., Yang, J., Wang, Z., Lu, X., Yang, M.H.: Universal style transfer via feature transforms. In: Proceedings of the 31st International Conference on Neural Information Processing Systems. NIPS'17, Red Hook, NY, USA, Curran Associates Inc. (2017) 385–395 1, 2, 5, 27
- Yoo, J., Uh, Y., Chun, S., Kang, B., Ha, J.W.: Photorealistic style transfer via wavelet transforms. In: Proceedings of the IEEE International Conference on Computer Vision. (2019) 9036–9045 1, 6, 13, 30
- Yang, C., Lu, X., Lin, Z., Shechtman, E., Wang, O., Li, H.: High-resolution image inpainting using multi-scale neural patch synthesis. In: Proceedings of the IEEE conference on computer vision and pattern recognition. (2017) 6721–6729 1
- Nguyen, A., Clune, J., Bengio, Y., Dosovitskiy, A., Yosinski, J.: Plug & play generative networks: Conditional iterative generation of images in latent space. In: Proceedings of the IEEE Conference on Computer Vision and Pattern Recognition. (2017) 4467–4477 1, 2, 14
- Shocher, A., Gandelsman, Y., Mosseri, I., Yarom, M., Irani, M., Freeman, W.T., Dekel, T.: Semantic pyramid for image generation. In: Proceedings of the IEEE/CVF Conference on Computer Vision and Pattern Recognition. (2020) 7457– 7466 1, 2
- Nguyen, A., Dosovitskiy, A., Yosinski, J., Brox, T., Clune, J.: Synthesizing the preferred inputs for neurons in neural networks via deep generator networks. In: Advances in neural information processing systems. (2016) 3387–3395 1, 2, 14
- Rombach, R., Esser, P., Ommer, B.: Network-to-network translation with conditional invertible neural networks. Advances in Neural Information Processing Systems 33 (2020) 2784–2797 1
- Santurkar, S., Ilyas, A., Tsipras, D., Engstrom, L., Tran, B., Madry, A.: Image synthesis with a single (robust) classifier. In: Advances in Neural Information Processing Systems. (2019) 1262–1273 1, 2
- Zhang, R., Isola, P., Efros, A.A., Shechtman, E., Wang, O.: The unreasonable effectiveness of deep features as a perceptual metric. In: Proceedings of the IEEE conference on computer vision and pattern recognition. (2018) 586–595 1, 2
- Goodfellow, I., Bengio, Y., Courville, A.: Deep learning book. MIT Press 521 (2016) 800 1, 3
- Deecke, L., Vandermeulen, R., Ruff, L., Mandt, S., Kloft, M.: Image anomaly detection with generative adversarial networks. In: Joint european conference on machine learning and knowledge discovery in databases, Springer (2018) 3–17 1, 2, 5, 19, 20, 21
- Golan, I., El-Yaniv, R.: Deep anomaly detection using geometric transformations. arXiv preprint arXiv:1805.10917 (2018) 1, 19, 20
- Nguyen, A., Yosinski, J., Clune, J.: Understanding neural networks via feature visualization: A survey. In: Explainable AI: interpreting, explaining and visualizing deep learning. Springer (2019) 55–76 1, 14
- Ponce, C.R., Xiao, W., Schade, P.F., Hartmann, T.S., Kreiman, G., Livingstone, M.S.: Evolving images for visual neurons using a deep generative network reveals coding principles and neuronal preferences. Cell **177** (2019) 999–1009 1, 14

- 16 R. A. Rojas-Gomez et al.
- Rombach, R., Esser, P., Blattmann, A., Ommer, B.: Invertible neural networks for understanding semantics of invariances of cnn representations. In: Deep Neural Networks and Data for Automated Driving. Springer (2022) 197–224 1, 2
- 17. Donahue, J., Simonyan, K.: Large scale adversarial representation learning. (2019) 1, 2
- Dosovitskiy, A., T.Brox: Inverting visual representations with convolutional networks. In: CVPR. (2016) 1
- Dosovitskiy, A., Brox, T.: Generating images with perceptual similarity metrics based on deep networks. In: Advances in neural information processing systems. (2016) 658–666 1, 2, 3, 4, 12, 14, 23, 26, 27
- Esser, P., Rombach, R., Ommer, B.: Taming transformers for high-resolution image synthesis. In: Proceedings of the IEEE/CVF Conference on Computer Vision and Pattern Recognition. (2021) 12873–12883 2
- Esser, P., Rombach, R., Blattmann, A., Ommer, B.: Imagebart: Bidirectional context with multinomial diffusion for autoregressive image synthesis. Advances in Neural Information Processing Systems 34 (2021) 3518–3532 2
- Madry, A., Makelov, A., Schmidt, L., Tsipras, D., Vladu, A.: Towards deep learning models resistant to adversarial attacks. iclr. arXiv preprint arXiv:1706.06083 (2018) 2, 3, 7, 26
- Engstrom, L., Ilyas, A., Santurkar, S., Tsipras, D., Tran, B., Madry, A.: Adversarial robustness as a prior for learned representations. arXiv preprint arXiv:1906.00945 (2019) 2, 4, 11, 12, 23, 26
- Razavi, A., van den Oord, A., Vinyals, O.: Generating diverse high-fidelity images with vq-vae-2. In: Advances in neural information processing systems. (2019) 14866–14876
- Van Den Oord, A., Vinyals, O., et al.: Neural discrete representation learning. Advances in neural information processing systems 30 (2017) 2
- Krizhevsky, A., Sutskever, I., Hinton, G.E.: Imagenet classification with deep convolutional neural networks. In: Advances in neural information processing systems. (2012) 1097–1105 2
- 27. Simonyan, K., Zisserman, A.: Very deep convolutional networks for large-scale image recognition. arXiv preprint arXiv:1409.1556 (2014) 2, 12
- He, K., Zhang, X., Ren, S., Sun, J.: Deep residual learning for image recognition. In: Proceedings of the IEEE conference on computer vision and pattern recognition. (2016) 770–778 2
- Krizhevsky, A., Hinton, G., et al.: Learning multiple layers of features from tiny images. (2009) 2
- Russakovsky, O., Deng, J., Su, H., Krause, J., Satheesh, S., Ma, S., Huang, Z., Karpathy, A., Khosla, A., Bernstein, M., et al.: Imagenet large scale visual recognition challenge. International journal of computer vision 115 (2015) 211–252 2
- Agustsson, E., Timofte, R.: Ntire 2017 challenge on single image super-resolution: Dataset and study. In: Proceedings of the IEEE Conference on Computer Vision and Pattern Recognition Workshops. (2017) 126–135 2, 11
- Dosovitskiy, A., Brox, T.: Inverting convolutional networks with convolutional networks. arXiv preprint arXiv:1506.02753 4 (2015) 2, 3, 11
- Mahendran, A., Vedaldi, A.: Understanding deep image representations by inverting them. In: Proceedings of the IEEE conference on computer vision and pattern recognition. (2015) 5188–5196 2, 3
- Mahendran, A., Vedaldi, A.: Visualizing deep convolutional neural networks using natural pre-images. International Journal of Computer Vision 120 (2016) 233–255

- Salman, H., Ilyas, A., Engstrom, L., Kapoor, A., Madry, A.: Do adversarially robust imagenet models transfer better? arXiv preprint arXiv:2007.08489 (2020) 2, 10
- 36. Zhang, Y., Jia, R., Pei, H., Wang, W., Li, B., Song, D.: The secret revealer: Generative model-inversion attacks against deep neural networks. In: Proceedings of the IEEE/CVF Conference on Computer Vision and Pattern Recognition. (2020) 253–261 3
- Jun, H., Child, R., Chen, M., Schulman, J., Ramesh, A., Radford, A., Sutskever, I.: Distribution augmentation for generative modeling. In: International Conference on Machine Learning, PMLR (2020) 5006–5019 3
- Kingma, D.P., Welling, M.: Auto-encoding variational bayes. arXiv preprint arXiv:1312.6114 (2013) 3, 13
- 39. Ng, A., et al.: Sparse autoencoder. CS294A Lecture notes 72 (2011) 1-19 3
- Pan, S.J., Yang, Q.: A survey on transfer learning. IEEE Transactions on knowledge and data engineering 22 (2009) 1345–1359 3
- Johnson, J., Alahi, A., Fei-Fei, L.: Perceptual losses for real-time style transfer and super-resolution. In: European conference on computer vision, Springer (2016) 694–711 3
- Simonyan, K., Vedaldi, A., Zisserman, A.: Deep inside convolutional networks: Visualising image classification models and saliency maps. arXiv preprint arXiv:1312.6034 (2013) 3
- 43. Goodfellow, I.J., Shlens, J., Szegedy, C.: Explaining and harnessing adversarial examples. arXiv preprint arXiv:1412.6572 (2014) 3
- 44. Athalye, A., Carlini, N., Wagner, D.: Obfuscated gradients give a false sense of security: Circumventing defenses to adversarial examples. arXiv preprint arXiv:1802.00420 (2018) 3
- Ulyanov, D., Vedaldi, A., Lempitsky, V.: Deep image prior. In: Proceedings of the IEEE conference on computer vision and pattern recognition. (2018) 9446–9454
- 46. Vincent, P., Larochelle, H., Lajoie, I., Bengio, Y., Manzagol, P.A., Bottou, L.: Stacked denoising autoencoders: Learning useful representations in a deep network with a local denoising criterion. Journal of machine learning research **11** (2010) 5, 6, 13
- Kessy, A., Lewin, A., Strimmer, K.: Optimal whitening and decorrelation. The American Statistician 72 (2018) 309–314 5
- Mao, X.J., Shen, C., Yang, Y.B.: Image restoration using very deep convolutional encoder-decoder networks with symmetric skip connections. arXiv preprint arXiv:1603.09056 (2016) 6
- 49. El Helou, M., Süsstrunk, S.: Blind universal bayesian image denoising with gaussian noise level learning. IEEE Transactions on Image Processing 29 (2020) 4885–4897
 6
- Zhang, K., Zuo, W., Zhang, L.: Ffdnet: Toward a fast and flexible solution for cnn-based image denoising. IEEE Transactions on Image Processing 27 (2018) 4608–4622 6
- Moeller, M., Diebold, J., Gilboa, G., Cremers, D.: Learning nonlinear spectral filters for color image reconstruction. In: Proceedings of the IEEE International Conference on Computer Vision. (2015) 289–297 6
- 52. Liu, X., Li, Y., Wu, C., Hsieh, C.J.: Adv-bnn: Improved adversarial defense through robust bayesian neural network. arXiv preprint arXiv:1810.01279 (2018) 7, 8
- Zhang, J., Zhu, J., Niu, G., Han, B., Sugiyama, M., Kankanhalli, M.: Geometryaware instance-reweighted adversarial training. arXiv preprint arXiv:2010.01736 (2020) 8, 9

- 18 R. A. Rojas-Gomez et al.
- Croce, F., Hein, M.: Reliable evaluation of adversarial robustness with an ensemble of diverse parameter-free attacks. In: International conference on machine learning, PMLR (2020) 2206–2216 8, 9
- 55. Sosnovik, I., Szmaja, M., Smeulders, A.: Scale-equivariant steerable networks. arXiv preprint arXiv:1910.11093 (2019) 10
- Fan, Y., Yu, J., Liu, D., Huang, T.S.: Scale-wise convolution for image restoration. In: Proceedings of the AAAI Conference on Artificial Intelligence. Volume 34. (2020) 10770–10777 10
- 57. Chen, P., Agarwal, C., Nguyen, A.: The shape and simplicity biases of adversarially robust imagenet-trained cnns. arXiv preprint arXiv:2006.09373 (2020) 10
- Rifai, S., Vincent, P., Muller, X., Glorot, X., Bengio, Y.: Contractive auto-encoders: Explicit invariance during feature extraction. In: Icml. (2011) 13
- Chen, Y., Pock, T.: Trainable nonlinear reaction diffusion: A flexible framework for fast and effective image restoration. IEEE transactions on pattern analysis and machine intelligence 39 (2016) 1256–1272 13
- Burger, H.C., Schuler, C.J., Harmeling, S.: Image denoising: Can plain neural networks compete with bm3d? In: 2012 IEEE conference on computer vision and pattern recognition, IEEE (2012) 2392–2399 13
- Zhang, L., Wu, X., Buades, A., Li, X.: Color demosaicking by local directional interpolation and nonlocal adaptive thresholding. Journal of Electronic imaging 20 (2011) 023016 13
- Martin, D., Fowlkes, C., Tal, D., Malik, J.: A database of human segmented natural images and its application to evaluating segmentation algorithms and measuring ecological statistics. In: Proc. 8th Int'l Conf. Computer Vision. Volume 2. (2001) 416–423 13
- Anwar, S., Barnes, N.: Real image denoising with feature attention. In: Proceedings of the IEEE/CVF International Conference on Computer Vision. (2019) 3155–3164 13
- 64. Guo, S., Yan, Z., Zhang, K., Zuo, W., Zhang, L.: Toward convolutional blind denoising of real photographs. In: Proceedings of the IEEE/CVF Conference on Computer Vision and Pattern Recognition. (2019) 1712–1722 13
- Isola, P., Zhu, J.Y., Zhou, T., Efros, A.A.: Image-to-image translation with conditional adversarial networks. In: Proceedings of the IEEE conference on computer vision and pattern recognition. (2017) 1125–1134 14
- Ruff, L., Vandermeulen, R.A., Görnitz, N., Binder, A., Müller, E., Müller, K.R., Kloft, M.: Deep semi-supervised anomaly detection. arXiv preprint arXiv:1906.02694 (2019) 19
- Wang, S., Zeng, Y., Liu, X., Zhu, E., Yin, J., Xu, C., Kloft, M.: Effective end-toend unsupervised outlier detection via inlier priority of discriminative network. In: NeurIPS. (2019) 5960–5973 19
- Parkhi, O.M., Vedaldi, A., Zisserman, A., Jawahar, C.: Cats and dogs. In: 2012 IEEE conference on computer vision and pattern recognition, IEEE (2012) 3498– 3505 20
- Engstrom, L., Ilyas, A., Salman, H., Santurkar, S., Tsipras, D.: Robustness (python library) (2019) 22, 27
- Miyato, T., Kataoka, T., Koyama, M., Yoshida, Y.: Spectral normalization for generative adversarial networks. arXiv preprint arXiv:1802.05957 (2018) 28

Appendix for: Inverting Adversarially Robust Networks for Image Synthesis

The appendix is organized as follows:

- In Sec. A1, we present a third application, GAN-based One-vs-All anomaly detection using AR features, and show its benefits over standard techniques.
- In Sec. A2, we provide additional experimental results on feature inversion.
- In Sec. A3, we provide additional experimental results on downstream tasks.
- In Sec. A4, we provide implementation and experimental setup details.

A1 Anomaly Detection using AR Representations

A1.1 Approach

One-vs-All anomaly detection is the task of identifying samples that do not fit an expected pattern [13,12,66,67]. Given an unlabeled image dataset with normal (positives) and anomalous instances (negatives), the goal is to distinguish between them. Following GAN-based techniques [12], we train our proposed AR AlexNet autoencoder exclusively on positives to learn a how to accurately reconstruct them. Once trained on such a target distribution, we use its reconstruction accuracy to detect negatives.

Given an unlabeled sample x and its AR features f, we search for \hat{f} that yields the best reconstruction $\hat{x} = G_{\tilde{\phi}}(\hat{f})$ based on the following criterion (Fig. A1):

$$\hat{f} = \arg\min_{f} \alpha_{\text{pix}} \|G_{\tilde{\phi}}(f) - x\|_1 + \alpha_{\text{feat}} \|F_{\tilde{\theta}} \circ G_{\tilde{\phi}}(f) - F_{\tilde{\theta}}(x)\|_2^2,$$
(8)

where $\alpha_{\text{pix}}, \alpha_{\text{feat}} \in \mathbb{R}_{++}$ are hyperparameters. Essentially, x is associated to \hat{f} that minimizes pixel and feature losses between estimated and target representations. Since $G_{\tilde{\phi}}$ has been trained on the distribution of positive samples, latent codes of negative samples generate abnormal reconstructions, revealing anomalous instances.

A1.2 Experiments

We hypothesize that our AR generator widens the reconstruction gap between in and out-of-distribution samples, improving its performance on anomaly detection. Given a labeled dataset, our generator is trained to invert AR features from samples of a single class (*positives*). Then, we evaluate how accurately samples from the rest of classes (*negatives*) are distinguished from positives on an unlabeled test set.

19

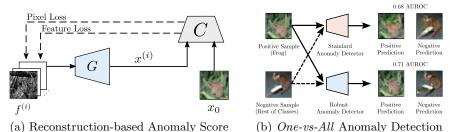


Fig. A1: Anomaly Detection using adversarially robust features.

Experimental Setup. We compare our technique using AR and standard features against ADGAN [12,13]. We evaluate the performance on CIFAR10 and Cats vs. Dogs [68] datasets, where AUROC is computed on their full test sets.

Standard and AR encoders are fully-trained on ImageNet using the parameters described in Sec. A2. By freezing the encoder, generators are trained using pixel and feature losses on positives from the dataset of interest, CIFAR10 or Cats vs. Dogs. Input images are rescaled to 224×224 px. before being passed to the model, no additional data augmentation is applied during the generator training. The regularization parameters for both standard and AR autoencoders are heuristically selected as:

- Standard autoencoder: $\lambda_{\text{pix}} = 2 \times 10^{-3}$, $\lambda_{\text{feat}} = 1 \times 10^{-2}$. AR autoencoder: $\lambda_{\text{pix}} = 2 \times 10^{-6}$, $\lambda_{\text{feat}} = 1 \times 10^{-2}$.

Iterative Optimization Details. After training the generator on a particular class of interest, the optimal latent code f associated to an arbitrary target image x is obtained via stochastic gradient descent. For both standard and AR autoencoders, the optimization criteria are identical to that used during the generator training. Specifically, we minimize pixel and feature loss components using the following hyperparameters:

- Standard autoencoder: $\alpha_{\text{pix}} = 2 \times 10^{-3}$, $\alpha_{\text{feat}} = 1 \times 10^{-2}$. AR autoencoder: $\alpha_{\text{pix}} = 2 \times 10^{-6}$, $\alpha_{\text{feat}} = 1 \times 10^{-2}$.

Detection is performed by solving Eq. (8), where $f \in \mathbb{R}^{6 \times 6 \times 256}$ is initialized as white Gaussian noise and optimized for $i_{\text{max}} = 100$ iterations. The initial learn rate is chosen as 0.1 and linearly decreases along iterations down to 0.001.

Results. Full one-vs-all anomaly detection results for CIFAR-10 and Cats vs. Dogs datasets are shown in Tab. A1. On average, our AR model improves on outlier detection over its standard version and ADGAN. Our AR model gets 6.51% and 8.84% relative AUROC improvement over ADGAN on CIFAR-10 and Cats vs. Dogs, respectively. This shows our generator better distinguishes positives and negatives due to its improved reconstruction accuracy.

Dataset	Positive	ADGAN	Proposed	Proposed
Dataset	Class	[12]	(Standard)	(AR)
	0	0.649	0.6874	0.6533
	1	0.39	0.3498	0.3755
	2	0.652	0.6756	0.662
	3	0.481	0.5708	0.6123
	4	0.735	0.751	0.7538
CIFAR-10	5	0.476	0.5101	0.5278
	6	0.623	0.6895	0.7113
	7	0.487	0.4773	0.4526
	8	0.66	0.7232	0.7008
	9	0.378	0.362	0.4408
	Average	0.553	0.5797	0.589
	0	0.507	0.663	0.649
Cats vs. Dogs	1	0.481	0.392	0.427
	Average	0.494	0.527	0.538

Table A1: AUROC of our proposed *one-versus-all* anomaly detection method for each class. Detection evaluated on CIFAR-10 and Cats vs. Dogs datasets. Best results highlighted in black.

A2 Additional Experiments on Feature Inversion


A2.1 Ablation Study

Feature inversion results obtained using different optimization criteria are illustrated in Fig. A2. Results clearly show the effect of each term, ℓ_1 pixel, feature and GAN components, in the final reconstruction. Samples correspond to the ImageNet validation set. Particularly, when inverting features using pixel and feature losses, adversarially robust features show a significant improvement with respect to their standard counterparts. This agrees with the idea of adversarially robust features being perceptually aligned.

A2.2 Robustness to Scale Changes

Inversion accuracy on upscaled low-resolution images is illustrated in Fig. A3 for scale factors $L \in \{1, ..., 10\}$. While standard inversions show significant distortions for large upscaling factors L, reconstructions from adversarially robust representations show almost perfect reconstruction for high upscaling factors. Quantitative results are included in Tab. A2. Results improve almost monotonically when inverting AR representations, even without exposing the Autoencoder to high-resolution images during training and without any fine-tuning.

On the other hand, extended results on feature inversion from high-resolution images are illustrated in Fig. A4. Notice that, in contrast to the previous case, input samples correspond to natural high-resolution images and are encoded without any scaling. Results show a good color and edge preservation from our AR autoencoder, while inverting standard features show bogus components and noticeable color distortions.



(d) Inverting standard (top) and AR (bottom) features using pixel, feature and GAN losses.

Fig. A2: CNN-based feature inversion of standard and AR representations. AlexNet Conv5 standard (top) and AR (bottom) features are inverted using an image generator trained on (a) ℓ_1 Pixel loss, (b) Pixel and feature losses, and (c) Pixel, feature and GAN losses.

A2.3 ResNet-18: Robustness Level vs. Reconstruction Accuracy

We take the ResNet-18 model trained on CIFAR-10 from the *Robustness* library [69], invert its third residual block $(4 \times 4 \times 512)$ based on our approach using pixel and feature losses, and evaluate its reconstruction accuracy for standard and AR cases.

We measure the reconstruction accuracy for different robustness levels by training six AR classifiers via ℓ_2 PGD attacks (Madry et al.) with attack radii ε covering from 0 to 3.5 (see Tab. A3). Accuracy for each model is measured in terms of PSNR, SSIM and LPIPS. We also report the robustness obtained by each model against ℓ_2 PGD attacks.

Results show the best accuracy is reached for $\varepsilon = 1.5$ in terms of PSNR and for $\varepsilon = 1$ in terms of SSIM and LPIPS. Quality increases almost monotonically for models with low robustness and reaches a peak of approximately 19.62 dB




Fig. A3: Reconstructing upscaled images. Upscaled ImageNet samples are inverted from their standard and AR representations. While standard representations (top row) are severely degraded, AR representations (bottom row) show an outstanding accuracy that improves with the scaling factor.

PSNR. Models with higher robustness slowly decrease in accuracy, yet obtaining a significant boost over the standard model ($\varepsilon = 0$).

A2.4 **Comparison Against Alternative Methods**

Feature inversion accuracy obtained by our proposed model is compared against DeePSiM [19] and RI [23] methods. Fig. A5 illustrates the reconstruction accuracy obtained by each method. As previously explained, our generator yields photorealistic results with 37% the trainable parameters required by the DeePSiM generator. Qualitatively, the color distribution obtained by our AR autoencoder is closer to that obtained by DeepSiM. Specifically, without any postprocessing, DeePSiM's results show severe edge distortions, while out method shows minor edge distortions. On the other hand, the optimization based approach from RI introduces several artifacts, despite its use of robust representations. In contrast, our method takes advantage of AR features and minimizes the distortions in a much more efficient manner by replacing the iterative process by a feature inverter (image generator).

24 R. A. Rojas-Gomez et al.

	L	Standar	d Alexi	Vet	Robust AlexNet			
	L	PSNR (dB) \uparrow	$\mathrm{SSIM}\uparrow$	LPIPS↓	PSNR (dB) \uparrow	$\mathrm{SSIM}\uparrow$	LPIPS↓	
	$1 (224 \times 224)$	15.057	0.3067	0.5473	17.2273	0.3580	0.5665	
	$2(448 \times 448)$	16.2777	0.4068	0.4234	20.3554	0.4859	0.469	
	$3 (672 \times 672)$	16.0668	0.4317	0.4143	21.3696	0.5265	0.4376	
	$4 (896 \times 896)$	15.4258	0.4655	0.4136	22.575	0.5892	0.4012	
5	(1120×1120)	14.9726	0.4753	0.4235	22.9861	0.6074	0.4018	
6	(1344×1344)	14.3093	0.4887	0.4358	23.4824	0.6527	0.383	
7	(1568×1568)	13.8922	0.4852	0.4587	23.5778	0.6588	0.3898	
8	(1792×1792)	13.4781	0.4967	0.4656	23.7604	0.70178	0.3638	
9	(2016×2016)	13.2869	0.4882	0.4834	23.7907	0.6924	0.3906	
10	$0\ (2240\times2240)$	13.1013	0.4969	0.486	23.9566	0.7244	0.3892	

Table A2: Reconstructing upscaled images $(L \in \{1, ..., 10\})$. Upscaled 224×224 ImageNet samples are reconstructed from standard and AR AlexNet features, the latter predominantly obtaining higher accuracy.

Architecture details and training parameters used to train out proposed model are included in Sec. A4.1. DeePSiM results were obtained using its official Caffe implementation. RI results were obtained using its official PyTorch implementation, modified to invert AlexNet conv5 layer.

A3 Additional Results on Downstream Tasks

A3.1 Style Transfer

Fig. A6 shows additional stylization results obtained via the Universal Style Transfer algorithm using standard and AR AlexNet autoencoders. Qualitatively, the multi-level stylization approach used in our experiments show that AR representations allow a good texture transferring while better preserving the content image structure. Regardless the type of scene being stylized (*e.g.* landscapes, portraits or single objects), aligning AR robust features allows to preserve sharp edges and alleviates the distortions generated by aligning standard features. Ar-

		ℓ_2 PGD Attack (ε)						
	0	0.5	1	1.5	2	2.5	3	3.5
Standard Accuracy	94.93	88.28	81.07	72.47	64.48	64.17	56.77	53.8
ℓ_2 PGD Attack	28.29	68.75	52.24	41.29	34.45	29.63	25.58	23.48
t ₂ r GD Attack	$(\varepsilon = 0.25)$	$(\varepsilon = 0.5)$	$(\varepsilon = 1.0)$	$(\varepsilon = 1.5)$	$(\varepsilon = 2.0)$	$(\varepsilon = 2.5)$	$(\varepsilon = 3.0)$	$(\varepsilon = 3.5)$
PSNR (dB) \uparrow	14.7259	18.5161	19.2427	19.6278	19.5234	18.7568	19.3713	19.4376
$SSIM \uparrow$	0.2958	0.5179	0.5399	0.5332	0.5265	0.4878	0.501	0.4951
$\rm LPIPS\downarrow$	0.6305	0.5024	0.4832	0.4905	0.5019	0.5312	0.5172	0.5321

Table A3: Reconstruction vs. Robustness. ResNet-18 experiments on CIFAR-10 show that learning to invert contracted features with different AR levels significantly affects the reconstruction accuracy.





Fig. A4: At a resolution of 2040×1536 , 10 times higher than the training resolution, standard reconstructions show color and structure degradation. In contrast, reconstructions from our AR autoencoder do not suffer from such distortions and are closer to target DIV2K images.

chitecture details and training parameters for the style transfer experiments are covered in Sec. A4.2.

A3.2 Image Denoising

Fig. A7 shows additional denoising results using our standard and AR autoencoders for the CBSDS68, Kodak24 and McMaster datasets. As previously discussed, we leverage the low-level feature representations by adding skip connections to our proposed autoencoder. Low-level features complement the contracted feature map obtained from AlexNet conv5, improving the detail preservation. This is observed in the results, both with standard and AR autoencoders.

On the other hand, despite the effect of using skip connections, reconstructions from AR representations show a notorious improvement with respect to standard reconstructions. Specifically, by combining skip connections with the rich information already encapsulated in robust representations, results on all three datasets show a substantial denoising improvement.



(e) Robust autoencoder (ours).

Fig. A5: Feature inversion accuracy contrast between our proposed model and alternative inversion methods.

A4 Implementation Details

A4.1 Architecture and Training Details

Encoder. For all downstream tasks, our adversarially robust AlexNet classifier was trained using PGD attacks [22]. The process was performed on ImageNet using stochastic gradient descent. The AR training parameters are as follows:

- Perturbation constraint: ℓ_2 ball with $\varepsilon = 3$
- PGD attack steps: 7
- Step size: 0.5
- Training epochs: 90

On the other hand, the standard AlexNet classifier was trained using crossentropy loss as optimization criteria. For both cases, the training parameters were the following:

- Initial learning rate: 0.1
- Optimizer: Learn rate divided by a factor of 10 every 30 epochs.
- Batch size: 256

Tested under AutoAttack ($\ell_2, \varepsilon = 3$), our AR AlexNet obtains a 18.7% top-1 robust accuracy, while our standard AlexNet classifier obtains a 0% top-1 robust accuracy.

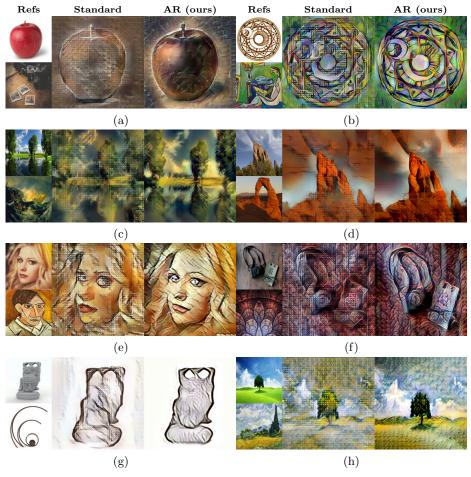


Fig. A6: Style transfer results using standard and robust AlexNet representations. Stylization obtained using the universal style transfer algorithm [2].

AR training was performed using the *Robustness* library [69] on four Tesla V100 GPUs. Additional details about the model architecture and training parameters used for each experiment and downstream task are as follows.

Feature Inversion Experiments. A fully convolutional architecture is used for the decoder or image generator. Tab. A4 describes the decoder architecture used to invert both standard and AR representations, where conv2d denotes a 2D convolutional layer, tconv2d a 2D transposed convolutional layer, BN batch normalization, ReLU the rectified linear unit operator and tanh the hyperbolic tangent operator.

Tab. A5 shows the discriminator architecture, where leakyReLU corresponds to the leaky rectified linear unit, linear to a fully-connected layer, apooling to average pooling and sigmoid to the Sigmoid operator. Motivated by the architecture proposed by Dosovitskiy & Brox [19], the discriminator takes as input both

Layer	Layer Type	Kernel Size	Bias	Stride	Pad	Input Size	Output Size	Input Channels	Output Channels
1a	conv2d + BN + ReLU	3×3	X	1	1	6×6	6×6	256	256
2a 2b	$\begin{array}{l} tconv2d + BN + ReLU\\ conv2d + BN + ReLU \end{array}$		X X	$\begin{vmatrix} 1\\ 1 \end{vmatrix}$	1 1	$\begin{array}{c} 6\times 6 \\ 7\times 7 \end{array}$	$\begin{array}{c} 7 imes 7 \ 7 imes 7 \end{array}$	256 256	256 256
3a 3b	$\begin{array}{l} tconv2d + BN + ReLU\\ conv2d + BN + ReLU \end{array}$		X X	$\begin{vmatrix} 2\\ 1 \end{vmatrix}$	1 1	$\begin{array}{c} 7\times7\\ 14\times14 \end{array}$	$\begin{array}{c} 14\times14\\ 14\times14 \end{array}$	256 256	$\begin{array}{c} 256 \\ 256 \end{array}$
4a 4b	$\begin{array}{l} tconv2d + BN + ReLU\\ conv2d + BN + ReLU \end{array}$		X X	$\begin{vmatrix} 2\\ 1 \end{vmatrix}$	1 1	$\begin{array}{c} 14\times14\\ 28\times28 \end{array}$	$\begin{array}{c} 28\times28\\ 28\times28 \end{array}$	256 256	256 128
5a 5b	$\begin{array}{l} tconv2d + BN + ReLU\\ conv2d + BN + ReLU \end{array}$		X X	$\begin{vmatrix} 2\\ 1 \end{vmatrix}$	1 1	$\begin{array}{c} 28\times28\\ 56\times56 \end{array}$	$\begin{array}{c} 56\times 56\\ 56\times 56\end{array}$	128 128	128 64
6a 6b	$\begin{array}{l} tconv2d + BN + ReLU\\ conv2d + BN + ReLU \end{array}$		X X	$\begin{vmatrix} 2\\ 1 \end{vmatrix}$	1 1	$\begin{array}{c} 56\times 56\\ 112\times 112 \end{array}$	$\begin{array}{c} 112 \times 112 \\ 112 \times 112 \end{array}$		64 32
7a 7b 7c	tconv2d + BN + ReLU conv2d + BN + ReLU conv2d + tanh	$\begin{vmatrix} 4 \times 4 \\ 3 \times 3 \\ 3 \times 3 \end{vmatrix}$	X X V	2 1 1	1 1 1	$\begin{array}{c} 112 \times 112 \\ 224 \times 224 \\ 224 \times 224 \end{array}$	224×224		32 3 3

Table A4: Generator architecture used for feature inversion.

a real or fake image and its target conv5 feature map to compute the probability of the sample being real. Fig. A8 shows the discriminator architecture.

Standard and AR autoencoders were trained on ImageNet using ℓ_1 pixel, feature and GAN losses using ADAM. In both cases, all convolutional and transposed convolutional layers are regularized using spectral normalization [70]. Training was performed using Pytorch-only code on two Tesla V100 GPUs.

The loss weights and training setup for both standard and AR cases correspond to:

- Generator weights: $\lambda_{\text{pix}} = 2 \times 10^{-6}, \lambda_{\text{feat}} = 1 \times 10^{-2}, \lambda_{\text{GAN}} = 100$
- Discriminator weight: $\lambda_{\rm disc} = 2 \times 10^{-6}$
- Training epochs: 90
- Generator initial learning rate: 3×10^{-4} (divided by a factor of 10 every 30 epochs).
- Discriminator initial learning rate: 12×10^{-4} (divided by a factor of 10 every 30 epochs).
- LeakyReLU factor: 0.2
- ADAM $\beta \in [0, 0.9]$
- Batch size: 128

A4.2 Style Transfer

While, for standard and AR scenarios, the autoencoder associated to conv5 corresponds to the model described in Sec. A4.1, those associated to conv1 and conv2 use Nearest neighbor interpolation instead of transposed convolution layers to improve the reconstruction accuracy and to avoid the checkerboard effect generated by transposed convolutional layers. Tab. A6, and Tab. A7 describe their architecture details.

Layer	Layer Type	Kernel Size	Bias	Stride	Pad	Input Size	Output Size	Input Channels	Output Channels		
Feature Extractor 1 (D_1)											
1a	conv2d + ReLU	3×3	1	4	1	$ 256 \times 256 $	56×56	3	32		
2a 2b	conv2d + ReLU conv2d + ReLU	5×5 3×3	\ \ \	$\begin{array}{c} 1\\ 2\end{array}$	$\begin{vmatrix} 1\\ 1 \end{vmatrix}$	$\begin{vmatrix} 56 \times 56 \\ 52 \times 52 \end{vmatrix}$	$\begin{array}{c} 52\times52\\ 23\times23 \end{array}$	$32 \\ 64$	64 128		
3a 3b	$\begin{array}{l} conv2d+ReLU\\ conv2d+ReLU \end{array}$	3×3 3×3	\ \ \	$\begin{array}{c} 1\\2\end{array}$	$\begin{vmatrix} 1\\ 1 \end{vmatrix}$	$\begin{vmatrix} 23 \times 23 \\ 21 \times 21 \end{vmatrix}$	$\begin{array}{c} 21\times21\\ 11\times11 \end{array}$	$\begin{array}{c} 128 \\ 256 \end{array}$	256 256		
4	ave. pooling	11×11	-	-	-	11 × 11	1×1	256	256		
			Cl	assifier	1 (L	$D_{2})$					
4a 4b	Linear + ReLU Linear + ReLU	-	\ \ \	-	$\begin{vmatrix} 1\\ 1 \end{vmatrix}$	9216 1024	$ \begin{array}{r} 1024 \\ 512 \end{array} $	—	– –		
Classifier 2 (D_3)											
5a 5b	Linear + ReLU Linear + Sigmoid	-	1	-	$\begin{vmatrix} 1\\ 1 \end{vmatrix}$	768 512	512 1	_			

Table A5: Discriminator architecture used for feature inversion.

Layer	Layer Type	Kernel Size	Bias	Stride	Pad	Input Size	Output Size	Input Channels	Output Channels
1a	conv2d + BN + ReLU	3×3	x	1	1	27×27	27 × 27	64	64
2a 2b	$\begin{array}{l} tconv2d + BN + ReLU\\ conv2d + BN + ReLU \end{array}$		X X	$\begin{vmatrix} 1\\ 1 \end{vmatrix}$	$\begin{array}{c} 1 \\ 1 \end{array}$	$\begin{array}{c c} 27\times27\\ 28\times28 \end{array}$	$\begin{vmatrix} 28 \times 28 \\ 28 \times 28 \end{vmatrix}$	64 64	64 64
3a 3b 3c	$ \begin{array}{c} NN \ interpolation \\ conv2d + BN + ReLU \\ conv2d + BN + ReLU \end{array} $	$\begin{vmatrix} -\\ 3 \times 3\\ 3 \times 3 \end{vmatrix}$	- X X	$\begin{vmatrix} 2 \\ 1 \\ 1 \end{vmatrix}$	- 1 1	$\begin{array}{c} 28\times28\\ 56\times56\\ 56\times56\end{array}$	$\begin{array}{ c c c c c c c c c c c c c c c c c c c$	64 64 64	64 64 32
4a 4b	$\frac{\rm NN\ interpolation}{\rm conv2d} + \rm BN + \rm ReLU$	$\begin{vmatrix} -\\ 3 \times 3 \end{vmatrix}$	_ x	2 1	$\begin{pmatrix} -\\ 1 \end{pmatrix}$		$\begin{vmatrix} 112 \times 112 \\ 112 \times 112 \end{vmatrix}$		$\begin{vmatrix} 32\\ 32 \end{vmatrix}$
5a 5b 5c 5d	$\begin{array}{l} \text{NN interpolation} \\ \text{conv2d} + \text{BN} + \text{ReLU} \\ \text{conv2d} + \text{BN} + \text{ReLU} \\ \text{conv2d} + \tanh \end{array}$	$\begin{vmatrix} -\\ 3 \times 3\\ 3 \times 3\\ 3 \times 3 \end{vmatrix}$	- x x	$\begin{vmatrix} 2 \\ 1 \\ 1 \\ 1 \end{vmatrix}$	1 1	112×112 224×224 224×224 224×224	$\begin{array}{c} 224 \times 224 \\ 224 \times 224 \end{array}$	32 16	32 16 3 3

Table A6: Conv1 generator architecture used for style transfer.

All generators were fully-trained on ImageNet using Pytorch-only code on two Tesla V100 GPUs. The regularization parameters and training setup for both cases are as follows:

- Standard generator weights: $\lambda_{\text{pix}} = 2 \times 10^{-4}, \lambda_{\text{feat}} = 1 \times 10^{-2}.$ AR generator weights: $\lambda_{\text{pix}} = 2 \times 10^{-6}, \lambda_{\text{feat}} = 1 \times 10^{-2}.$
- Training epochs: 90.
- Generator initial learning rate: 3×10^{-4} (divided by a factor of 10 every 30 epochs).
- ADAM $\beta \in [0, 0.9]$.
- Batch size: 128.

Layer	Layer Type	Kernel Size	Bias	Stride	Pad	Input Size	Output Size	Input Channels	Output Channels
1a	${\rm conv2d} + {\rm BN} + {\rm ReLU}$	3×3	X	1	1	13×13	$ 13 \times 13$	192	192
2a 2b	$\begin{array}{l} tconv2d + BN + ReLU\\ conv2d + BN + ReLU \end{array}$	$\begin{vmatrix} 4 \times 4 \\ 3 \times 3 \end{vmatrix}$	X X	1 1	1 1	$\begin{array}{c} 13\times13\\ 14\times14 \end{array}$	$\begin{vmatrix} 14 \times 14 \\ 14 \times 14 \end{vmatrix}$	192 192	192 96
3a	NN interpolation	-	-	2	-	14×14	28×28	96	96
3b	conv2d + BN + ReLU	3×3	X	1	1	28×28	28×28	96	96
3c	conv2d + BN + ReLU	3×3	X	1	1	28×28	28×28	96	64
4a	NN interpolation	-	-	2	-	28×28	56×56	64	64
4b	conv2d + BN + ReLU	3×3	X	1	1	56×56	56×56	64	64
5a	NN interpolation	-	-	2	-	56×56	$ 112 \times 112 $	64	64
5b	$\rm conv2d + BN + ReLU$	3×3	X	1	1	112×112	$ 112 \times 112 $	64	64
6a	NN interpolation	-	-	2	-	112×112	$ 224 \times 224 $	64	64
6b	conv2d + BN + ReLU	3×3	X	1	1	224×224	224×224	64	32
6c	conv2d + BN + ReLU	3×3	X	1	1	224×224	224×224	32	3
6d	conv2d + tanh	3×3	1	1	1	224×224	224×224	3	3

Table A7: Conv2 generator architecture used for style transfer.

A4.3 Image Denoising

Our image denoising model consists of standard and AR autoencoders equipped with skip connections to better preserve image details. Fig. A9 illustrates the proposed denoising model, where skip connections follow the Wavelet Pooling approach [3]. Tab. A8 and Tab. A9 include additional encoder and decoder architecture details, respectively.

Encoder pooling layers are replaced by Haar wavelet analysis operators, generating an approximation component, denoted as $\{w_{k,\text{LL}}\}$, and three detail components, denoted as $\{w_{k,\text{LH}}, w_{k,\text{HL}}, w_{k,\text{HH}}\}$, where k corresponds to the pooling level. While the approximation (low-frequency) component is passed to the next encoding layer, details are skip-connected to their corresponding stages in the decoder. Following this, transposed convolutional layers in the decoder are replaced by unpooling layers (Haar wavelet synthesis operators), reconstructing a signal with well-preserved details at each level and improving reconstruction.

In contrast to the AlexNet architecture, all convolutional layers on the decoder use kernels of size 3×3 . Also, given the striding factor of the first two AlexNet convolutional layers, two additional interpolation layers of striding factor 2 are used to recover the original input size (224×224).

Standard and AR robust generators were trained using exclusively ℓ_1 pixel and feature losses. Training was performed on ImageNet using Pytorch-only code on four Tesla V100 GPUs. Generator loss weights and training parameters for both cases correspond to:

- Generator weights: $\lambda_{\text{pix}} = 2 \times 10^{-6}, \lambda_{\text{feat}} = 1 \times 10^{-2}.$
- Training epochs: 90.
- Generator initial learning rate: 3×10^{-4} (divided by a factor of 10 every 30 epochs).
- ADAM $\beta \in [0, 0.9].$
- Batch size: 128.

Layer	Layer Type	Kernel Size	Bias	Stride	Pad	Input Size	Output Size	1	Output Channels
1a c	conv2d + ReLU	$ 11 \times 11 $	1	4	2	$ 224 \times 224 $	$ 55 \times 55 $	3	64
	Wavelet pooling conv2d + ReLU		-	$\begin{vmatrix} 2\\ 1 \end{vmatrix}$	$\begin{vmatrix} -\\ 2 \end{vmatrix}$		$\begin{vmatrix} 27\times27\\ 27\times27 \end{vmatrix}$		64 192
3b c 3c c	Wavelet pooling conv2d + ReLU conv2d + ReLU conv2d + ReLU	$\begin{array}{c} 3 \times 3 \\ 3 \times 3 \end{array}$		$\begin{vmatrix} 2 \\ 1 \\ 1 \\ 1 \\ 1 \end{vmatrix}$	- 1 1 1	$\begin{array}{c c} 27 \times 27 \\ 13 \times 13 \\ 13 \times 13 \\ 13 \times 13 \end{array}$	$\begin{array}{c} 13 \times 13 \\ 13 \times 13 \\ 13 \times 13 \\ 13 \times 13 \\ 13 \times 13 \end{array}$	192 384	192 384 256 256
4a V	Wavelet pooling	-	-	2	-	13×13	6×6	256	256

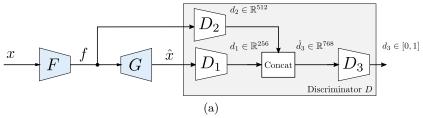
Table A8: Encoder architecture used for image denoising.

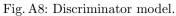
Layer Type	Kernel Size	Bias	Stride	Pad	Input Size	Output Size	Input Channels	Output Channels
1a conv2d + BN + ReLU	$ 3 \times 3$	X	1	1	6×6	6×6	256	256
2a Wavelet unpooling	-	-	2	-	6×6	12×12	256	256
2b conv2d + BN + ReLU	3×3	X	1	1	12×12	12×12	256	256
2c Reflection padding	-	-	-	-	12×12	13×13	256	256
2d conv2d + BN + ReLU	3×3	X	1	1	13×13	13×13	256	256
2e conv2d + BN + ReLU	3×3	X	1	1	13×13	13×13	256	192
3a Wavelet unpooling	-	-	2	-	13×13	26×26	192	192
3b Reflection padding	-	-	-	-	26×26	27×27	192	192
3c conv2d + BN + ReLU	3×3	X	1	1	27×27	27×27	192	128
3d conv2d + BN + ReLU	3×3	X	1	1	27×27	27×27	128	64
4a Wavelet unpooling	-	-	2	-	27×27	55×55	64	64
4b Reflection padding	-	-	-	-	55×55	56×56	64	64
4c conv2d + BN + ReLU	3×3	X	1	1	56×56	56×56	64	64
5a NN interpolation	-	-	2	-	56×56	$ 112 \times 112 $	64	64
5b conv2d + BN + ReLU	3×3	X	1	1	112×112	112×112	64	32
5c conv2d + BN + ReLU	3×3	X	1	1	112×112	112×112	32	32
6a NN interpolation	-	-	2	-	112×112	224×224	32	32
6b conv2d + BN + ReLU	3×3	X	1	1	224×224	224×224	32	3
6c conv2d + BN + ReLU	3×3	X	1	1	224×224	224×224	3	3
6d conv2d + tanh	3×3	1	1	1	224×224	224×224	3	3

Table A9: Decoder architecture used for image denoising.



Fig. A7: Image denoising results using standard and AR encoders (AlexNet) from the CBSD68 and Kodak24 sets. Samples corrupted by clipped white Gaussian noise ($\sigma = \frac{50}{255}$).





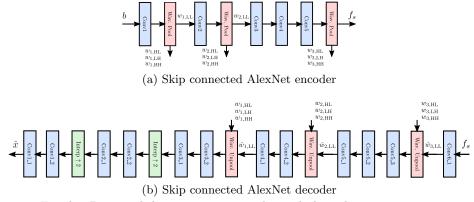


Fig. A9: Proposed denoising autoencoder including skip connections.