# Improving White-box Robustness of Pre-processing Defenses via Joint Adversarial Training

Dawei ZhouNannan WangXinbo GaoBo HanXidian UniversityXidian UniversityChongqing University of<br/>Posts and TelecommunicationsHong Kong<br/>Baptist University

**Jun Yu** University of Science and Technology of China Xiaoyu Wang The Chinese University of Hong Kong (Shenzhen) **Tongliang Liu** The University of Sydney

### Abstract

Deep neural networks (DNNs) are vulnerable to adversarial noise. A range of adversarial defense techniques have been proposed to mitigate the interference of adversarial noise, among which the input pre-processing methods are scalable and show great potential to safeguard DNNs. However, pre-processing methods may suffer from the robustness degradation effect, in which the defense reduces rather than improving the adversarial robustness of a target model in a white-box setting. A potential cause of this negative effect is that adversarial training examples are static and independent to the pre-processing model. To solve this problem, we investigate the influence of *full adversarial examples* which are crafted against the full model, and find they indeed have a positive impact on the robustness of defenses. Furthermore, we find that simply changing the adversarial training examples in preprocessing methods does not completely alleviate the robustness degradation effect. This is due to the adversarial risk of the pre-processed model being neglected, which is another cause of the robustness degradation effect. Motivated by above analyses, we propose a method called Joint Adversarial Training based Pre-processing (JATP) defense. Specifically, we formulate a feature similarity based adversarial risk for the pre-processing model by using full adversarial examples found in a feature space. Unlike standard adversarial training, we only update the preprocessing model, which prompts us to introduce a pixel-wise loss to improve its cross-model transferability. We then conduct a joint adversarial training on the pre-processing model to minimize this overall risk. Empirical results show that our method could effectively mitigate the robustness degradation effect across different target models in comparison to previous state-of-the-art approaches.

# 1 Introduction

Although deep neural networks (DNNs) achieve great success in applications such as computer vision [30, 23, 31, 26, 14, 5], speech recognition [48] and natural language processing [43, 11], they are found to be vulnerable to adversarial examples which are crafted by adding imperceptible but adversarial noise on natural examples [44, 21, 46, 47]. Adversarial examples can remain destructive in the physical world [54, 15] and transfer across different models [51, 24]. The vulnerability of DNNs raises security concerns about their reliability in decision-critical deep learning applications, e.g., autonomous driving [16] and person recognition [45, 34, 20, 56].

A major class of adversarial defenses pre-process adversarial examples to mitigate the interference of adversarial noise without modifying the target model [57, 17, 32]. Among pre-processing methods,

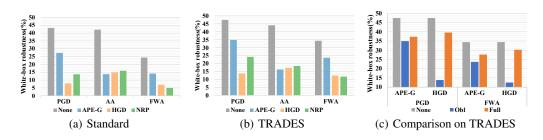


Figure 1: The visualization of robustness degradation effect. We evaluate the white-box robustness (accuracy on white-box adaptive attacks) of three pre-processing defenses: APE-G [25], HGD [32] and NRP [37] on *CIFAR-10* [28]. The target models are adversarially trained via two adversarial training strategies: *Standard* [36], and *TRADES* [59]. We combine the adaptive attack strategy with three attacks such as PGD [36], AA [10] and FWA [53] to craft adversarial examples. "None" denotes that no pre-processing defense is used. "Obl" denotes the pre-processing model trained using oblivious adversarial examples, and "Full" denotes the model trained using full adversarial examples.

compared with feature squeezing [22, 57] and adversarial detection [35, 39], input denoising [32, 25, 40, 41, 18, 33, 37] can remove adversarial noise and sufficiently retain the original information of the natural examples. Thus, input denoising methods are widely researched and they have shown great potential to safeguard DNNs from adversarial attacks.

However, many denoising methods only present security against *oblivious attacks* [3, 46] where an attacker is completely unaware the defenses is being applied. Unfortunately, security against oblivious attacks is far from sufficient to be useful in practice. A serious attacker would certainly consider the possibility that a defense is used [3]. Recent researches [6, 46] show that effectiveness of denoising methods are significantly weakened in an adaptive threat model where an attacker has full access to the pre-processing model or can estimate the knowledge (e.g., gradient) of the pre-processing model [7]. Especially, for a robust target model which is adversarially trained via state-of-the-art adversarial training strategies [36, 12, 49, 59], empirical results as shown in Fig 1(a), 1(b) present that using the denoising defenses to pre-process inputs may significantly reduce rather than improve the adversarial robustness against worst-case (*i.e.*, white-box) adaptive attacks. We name such adversarial robustness as *white-box robustness*, and this phenomenon as "*robustness degradation effect*".

A potential cause of the negative effect is that adversarial training examples are static and independent to the pre-processing model. Recall that adversarial examples used in pre-processing methods are typically crafted only against the target model. Since the target model is pre-trained and their parameters are fixed, these oblivious adversarial examples specific to the target model are also fixed and not associated with the pre-processing model. From this perspective, using such training examples cannot guarantee that the defense model can effectively deal with the adaptive attacks. To solve this problem, a natural idea is to use *full adversarial examples* which are crafted against the full model (a single model composed of a pre-processing model and a target model) to replace oblivious adversarial examples. We investigate the influence of full adversarial examples on the robustness and find that they exhibit a better impact compared to oblivious adversarial examples. Specifically, we conduct a proof-concept experiment in a white-box setting. As shown in Fig 1(c), compared to the original pre-processing models, the models trained by full adversarial examples achieve higher accuracy. The details of this experiment are presented in Section 2.2. This discovery inspired us to use full adversarial examples to train the pre-processing model. In addition, to prevent the label *leakage* [29, 58] from affecting the defense generalization to unseen attacks, we explore to make full adversarial examples independent to the label space by maximally disrupting deep features of natural examples on an internal layer of the full model.

Note that the results in Figure 1(c) also show that simply modifying the adversarial training examples in pre-processing methods does not completely alleviate the robustness degradation effect. This may be caused by the vulnerability of the pre-processing model. The denoising defenses typically exploit a generative network to train the pr-processing model for recovering adversarial examples. Unfortunately, existing works [19, 27, 9, 42] have demonstrated that classic generative models are vulnerable to adversarial attacks. An attacker can mislead the pre-processing model to generate an output with respect to wrong class by disrupting the recovered example as much as possible. The pre-processing methods typically only focus on the ability of the pre-processing model to remove oblivious adversarial noise, but overlook the risk of the model being perturbed, which results in their insufficient adversarial robustness. To address this issue, we formulate an adversarial risk for the pre-processing model, to exploit the full adversarial examples to improve the inherent robustness of the pre-processing model instead of just using them to learn the denoising mapping. Corresponding to the above full adversarial examples found in feature space, we introduce a feature similarity term to measure the distance between natural and full adversarial examples. By this design, the adversarial risk is expected to reduce the distortion in both label space and feature space. The details of the adversarial risk are presented in Section 2.3.

Motivated by the above analyses, we propose a *Joint Adversarial Training based Pre-processing* (JATP) defense. Specifically, we use full adversarial examples found in the feature space as the supervision signal to train the pre-processing model. Then, we formulate a feature similarity based adversarial risk for the pre-processing model to improve its inherent robustness by using above full adversarial examples. Note that unlike the standard adversarial training which is model independent, our method only updates the parameters of the pre-processing model and needs to ensure that the parameters are suitable for different target models. This requires us to improve the cross-model transferability. Considering that the natural examples used by different target models are consistent, and they have no adversarial patterns, we therefore introduce a pixel loss to reduce the distance between the pre-processed and natural examples. Based on the above designs, we conduct a joint adversarial training on the pre-processing model to minimize this overall risk in a dynamic manner. Experimental results in Section 4 show that our method effectively mitigates the robustness degradation effect against unseen types of white-box adaptive attacks in comparison to previous pre-processing defenses.

The main contributions in this paper are as follows:

- We analyze two potential factors that cause the robustness degradation effect: (1) adversarial training examples used in pre-processing methods are independent to the pre-processing model; and (2) the inherent robustness of the pre-processing model is not sufficient due to its adversarial risk is neglected during the training process.
- we first formulate a feature similarity based adversarial risk for the pre-processing model to improve its inherent robustness by using adversarial examples crafted in a feature space against the full model. Then, we introduce a pixel-wise loss to improve the cross-model transferability of the pre-processing model. We propose a *Joint Adversarial Training based Pre-processing* (JATP) defense to minimize the overall risk in a dynamic manner.
- Experimentally, we demonstrate that JATP defense could significantly improve the white-box robustness of pre-processing defenses against adaptive attacks and mitigate the robustness degradation effect compared with the state-of-the-art. In addition, it could be applied to safeguard across different target models without additional training procedures.

The rest of this paper is organized as follows. In Section 2, we analyze the robustness degradation effect. In Section 3, we describe our defense method and present its implementation. Experimental results on different datasets are provided in Section 4. Finally, we conclude this paper in Section 5. In addition, we briefly review related work on attacks and defenses in supplementary material A.

# 2 Analyzing the robustness degradation effect

In this section, we analyze two potential causes of the robustness degradation effect and explore to find their solutions.

# 2.1 Preliminaries

We first define the notation. We use *bold lower-case* letters (e.g.,  $\mathbf{x}$ ,  $\mathbf{y}$ ) and *lower-case* letters (e.g., x, y) to denote vectors and scalars respectively. We use *upper-case* calligraphic symbols such as  $\mathcal{T}$  and  $\mathcal{P}$  to denote models.

In the setting of a K-class ( $K \ge 2$ ) classification problem, we are given a dataset  $\{(\mathbf{x}_i, y_i)\}_{i=1}^N$  with  $\mathbf{x}_i \in \mathbb{R}^d$  as a natural example and  $y_i \in \{1, \ldots, K\}$  as its corresponding label. Let  $\mathcal{T}_{\theta}$  represent a

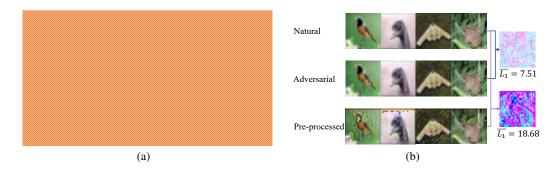


Figure 2: (a). The distinctive influence of oblivious and full adversarial examples on *CIFAR-10*. (b). A visual illustration of natural examples, adversarial examples and pre-processed examples. The adversarial examples are crafted by an adaptive PGD attack.

target classification model with model parameters  $\theta$ . The predicted class of an input example x is formulated as:

$$\mathcal{T}_{\boldsymbol{\theta}}(\mathbf{x}_i) = \arg\max_k T_k(\mathbf{x}_i, \boldsymbol{\theta}), \quad T_k(\mathbf{x}_i, \boldsymbol{\theta}) = \exp(t_k(\mathbf{x}_i, \boldsymbol{\theta})) / \sum_{k^*=1}^K \exp(t_{k^*}(\mathbf{x}_i, \boldsymbol{\theta})), \quad (1)$$

where  $t_k(\mathbf{x}_i, \boldsymbol{\theta})$  is the logits output of the target model *w.r.t.* class k, and  $T_k(\mathbf{x}_i, \boldsymbol{\theta})$  approximates the probability (softmax on logits) that  $\mathbf{x}_i$  belongs to the k-th class, i.e.,  $P(Y = k | X = x_i)$ . We denote by  $\tilde{\mathbf{x}}_i \in \mathbb{R}^d$  an adversarial example, and by  $\mathbb{B}_{\epsilon}(\mathbf{x}_i) = {\tilde{x} : ||\tilde{\mathbf{x}} - \mathbf{x}_i||_p \le \epsilon}$  the  $L_p$  ball centered at  $\mathbf{x}_i$  with radius  $\epsilon$ .

Let  $\mathcal{P}_{\phi}$  represent a pre-processing model with model parameter  $\phi$ . Given an adversarial example  $\tilde{\mathbf{x}}_i$ , the recovered example is denoted by  $\mathcal{P}_{\phi}(\tilde{\mathbf{x}}_i) = p(\tilde{\mathbf{x}}_i, \phi)$ , where  $p(\tilde{\mathbf{x}}_i, \phi)$  is the output of the pre-processing model. We use  $\mathcal{F}_{\psi}$  to represent a full model with model parameter  $\psi$ . The full network  $\mathcal{F}$  is composed of a pre-processing network  $\mathcal{P}$  and a target network  $\mathcal{T}$ . The class of an input adversarial example  $\tilde{\mathbf{x}}_i$  predicted by  $\mathcal{F}_{\psi}$  can be represented by:

$$\mathcal{F}_{\boldsymbol{\psi}}(\tilde{\mathbf{x}}_i) = \arg\max_k F_k(\tilde{\mathbf{x}}_i, \boldsymbol{\psi}), \quad F_k(\tilde{\mathbf{x}}_i, \boldsymbol{\psi}) = \exp(f_k(\tilde{\mathbf{x}}_i, \boldsymbol{\psi})) / \sum_{k^*=1}^K \exp(f_{k^*}(\tilde{\mathbf{x}}_i, \boldsymbol{\psi})), \quad (2)$$

where  $f_k(\tilde{\mathbf{x}}_i, \psi)$  is the logits output of the full model *w.r.t.* class k, and  $F_k(\tilde{\mathbf{x}}_i, \psi)$  approximates the probability that  $\tilde{\mathbf{x}}_i$  belongs to the k-th class.  $f_k(\tilde{\mathbf{x}}_i, \psi)$  can be expressed as the output of a combined defended model:  $f_k(\tilde{\mathbf{x}}_i, \psi) = t_k(p(\tilde{\mathbf{x}}_i, \psi_{\phi}), \psi_{\theta})$ , where  $\psi_{\phi}$  and  $\psi_{\theta}$  respectively denote the parameters for the pre-processing network and the classification network.

#### 2.2 Absence of full adversarial examples

Pre-processing defenses typically first exploit one or several attacks to craft adversarial examples as adversarial training examples. These training attacks are usually only applied to the target model  $\mathcal{T}_{\theta}$  without considering the pre-processing model  $\mathcal{P}_{\phi}$ , and they thus are called as oblivious attacks [3, 46]. Correspondingly, we call their adversarial examples as oblivious adversarial examples. An oblivious adversarial example  $\tilde{\mathbf{x}}'_i$  is crafted by solving the optimization problem:  $\tilde{\mathbf{x}}'_i = \arg \max_{\tilde{\mathbf{x}}_i \in \mathbb{B}_{\epsilon}(\mathbf{x}_i)} \mathbb{1}(\mathcal{T}_{\theta}(\tilde{\mathbf{x}}_i) \neq y_i)$ , where  $\mathbb{1}(\cdot)$  denotes the indicator function.

However, adaptive attacks tend to consider that a pre-processing defense model has been deployed. They can optimize a combined loss function on  $\mathcal{T}_{\theta}(\mathcal{P}_{\phi}(\mathbf{x}_i))$  [46] to craft adaptive adversarial examples. Unfortunately, for most pre-processing defenses, their oblivious adversarial examples are specific to the fixed  $\mathcal{T}_{\theta}$  and not associated with  $\mathcal{P}_{\phi}$ . The influence of the gradient passing through  $\mathcal{P}_{\phi}$  on the adversarial robustness of  $\mathcal{P}_{\phi}$  is ignored. From this perspective, using such training examples cannot guarantee that the defense model can effectively deal with the adaptive attacks. To solve this problem, a natural idea is to use full adversarial examples which are crafted against the full model to replace oblivious adversarial examples. To prove this idea, we investigate the influence of full adversarial examples on the robustness and find that they indeed exhibit a better impact compared to oblivious adversarial examples. Specifically, we conduct a proof-concept experiment on *CIFAR-10* to present the distinctive influence of oblivious and full adversarial examples.

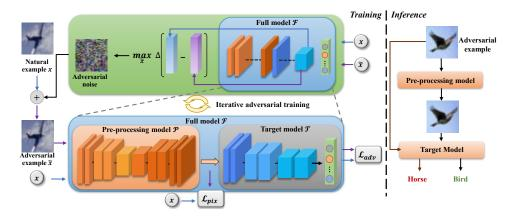


Figure 3: A visual illustration of our *Joint Adversarial Training based Pre-processing* (JATP) defense. We use adversarial examples against the full model  $\mathcal{F}$  to train a pre-processing model  $\mathcal{P}$  that minimizes a hybrid loss composed of the pixel-wise loss  $\mathcal{L}_{pix}$  and the adversarial loss  $\mathcal{L}_{adv}$ .

We consider two pre-processing defense methods, APE-G and HGD, which have great performances against oblivious attacks. The pre-processing models are trained by using the  $L_{\infty}$  PGD with the original training strategies in [25, 32]. Given two robust target models which are adversarially trained via *Standard* [36] and *TRADES* [59], we evaluate the white-box robustness of the original pre-processing models (-obl) by using white-box adaptive attacks (see the blue bars in Fig 2(a)). The details of these test attacks can be found in Section 4.2. We then use same  $L_{\infty}$  PGD to craft full adversarial examples for retraining the pre-processing models.:

$$\tilde{\mathbf{x}}_{i}^{*} = \arg \max_{\tilde{\mathbf{x}}_{i}} \mathbb{1}(\mathcal{T}_{\boldsymbol{\theta}}(\mathcal{P}_{\boldsymbol{\phi}'}(\tilde{\mathbf{x}}_{i})) \neq y_{i}), \, \tilde{\mathbf{x}}_{i} \in \mathbb{B}_{\epsilon}(\mathbf{x}_{i}), \tag{3}$$

where  $\phi'$  denotes the parameters of the retrained pre-processing models. We use the same loss functions as those in their original papers, and conduct an adversarial training with 40 iterations. The white-box robustness of the retrained pre-processing model is significantly better than that of original models (see the orange bars in Fig 2(a)). The results of this proof-concept experiment demonstrate that using full adversarial examples could improve the white-box robustness of the pre-processing defense. This discovery inspired us to use full adversarial examples to train the pre-processing model.

#### 2.3 Vulnerability of the pre-processing model

Note that the results in Figure 2(a) also show that simply modifying the adversarial training examples in pre-processing methods does not completely alleviate the robustness degradation effect. This may be caused by the vulnerability of the pre-processing model. An attacker can mislead the preprocessing model to generate an output with respect to wrong class by disrupting the pre-processed example as much as possible. As shown in Fig 2(b), the  $L_1$  distance between the adversarial examples and the natural examples is 7.51 on average, whereas the distance between the pre-processed examples and natural examples is 18.68 on average. The pre-processed examples have more undesirable noise than the adversarial examples, which indicated that the inherent robustness of the pre-processing model is not sufficient. Therefore, the approach for training a pre-processing defense model should involve the adversarial risk of the pre-processing model to enhance its white-box robustness.

Since a white-box adaptive attack can exploit the knowledge of the full model to break the defense, we exploit the full adversarial examples to formulate an adversarial risk for the pre-processing model. In addition, Wang et al. [50] propose to explicitly differentiate the misclassified and correctly classified examples during the training, and they design a misclassification aware adversarial risk for improving the adversarial robustness of a target model. Inspired by their works, we formulate the adversarial risk of the pre-processing model as:

$$\mathcal{R}(\mathcal{P}_{\psi_{\phi}}) = \frac{1}{N} \sum_{i=1}^{N} \{ \mathbb{1}(\mathcal{F}_{\psi}(\tilde{\mathbf{x}}_{i}^{*}) \neq y_{i}) + \mathbb{1}(\mathcal{F}_{\psi}(\mathbf{x}_{i}) \neq \mathcal{F}_{\psi}(\tilde{\mathbf{x}}_{i}^{*})) \cdot \mathbb{1}(\mathcal{F}_{\psi}(\mathbf{x}_{i}) \neq y_{i}) \},$$
(4)

where  $\mathcal{F}_{\psi}(\mathbf{x}) = \mathcal{T}_{\psi_{\theta}}(\mathcal{P}_{\psi_{\phi}}(\mathbf{x}))$  is the class of the input  $\mathbf{x}$  predicted by the full model  $\mathcal{F}_{\psi}$ , and  $\mathbf{\tilde{x}}_{i}^{*} = \arg \max_{\mathbf{\tilde{x}}_{i} \in \mathbb{B}_{\epsilon}(\mathbf{x}_{i})} \mathbb{1}(\mathcal{F}_{\psi}(\mathbf{\tilde{x}}_{i}) \neq y_{i})$  denotes the full adversarial example. The  $\mathbb{1}(\mathcal{F}_{\psi}(\mathbf{x}_{i}) \neq y_{i})$ 

 $\mathcal{F}_{\psi}(\tilde{\mathbf{x}}_{i}^{*})) \cdot \mathbb{1}(\mathcal{F}_{\psi}(\mathbf{x}_{i}) \neq y_{i})$  is the misclassification aware regularization term. Note that the target model  $\mathcal{T}_{\psi_{\theta}}$  is pre-trained and its model parameters  $\psi_{\theta}$  is fixed during the training process. According to this adversarial risk, we could design a method to train a pre-processing defense model with better inherent adversarial robustness.

# **3** Proposed method

Motivated by the analyses in the previous section, we propose a *Joint Adversarial Training based Pre-processing* (JATP) defense to mitigate the robustness degradation effect. We use full adversarial examples to train a pre-processing model that minimizes a hybrid loss composed of a pixel-wise loss and an adversarial loss. Fig 2.3 shows the visual illustration of our proposed defense.

### 3.1 Adversarial training examples

Based on the proof-concept experiment in Section 2.2, we apply adversarial attacks to the full model  $\mathcal{F}_{\psi}$  to craft full adversarial examples for training the pre-processing model  $\mathcal{P}_{\psi_{\phi}}$ . In addition, Kurakin et al. [29] point out that directly maximizing the cross-entropy loss in label space to craft adversarial training examples may lead to the *label leakage* problem. The problem allows a defense model to overfit on specific perturbations thus affecting model generalization to unseen attacks. Zhang and Wang [58] show that using a highly transferable attack to craft adversarial examples is beneficial to improve the generalization of the defense model, and finding the worst-case distortion in feature space can strength the transferability of an adversarial attack. Therefore, we redesign the adversarial training examples as follows:

$$\tilde{\mathbf{x}}_{i}^{*} = \arg \max_{\tilde{\mathbf{x}}_{i}} d(f^{*}(\tilde{\mathbf{x}}_{i}, \boldsymbol{\psi}), f^{*}(\mathbf{x}_{i}, \boldsymbol{\psi})), \, \tilde{\mathbf{x}}_{i} \in \mathbb{B}_{\epsilon}(\mathbf{x}_{i}),$$
(5)

where  $f^*(\mathbf{x}, \boldsymbol{\psi})$  denotes the feature map of  $\mathbf{x}$  on an internal layer of  $\mathcal{F}_{\boldsymbol{\psi}}$ , and  $d(\cdot)$  is a distance metric such as  $L_2$ , cosine similarity or Wasserstein distance [2]. In this paper, we use the ResNet-18 [23] as the network of target model during training. Since the bottom layers tend to learn low-level features while the deeper ones are too specific to the label space, we choose the last convolution layer in the third basic block to obtain the feature map. We also study the influences of feature maps on different internal layers on the white-box robustness, and present their results in supplementary material B.

### 3.2 Loss function for JATP defense

We exploit a hybrid loss function to train our proposed JATP defense. The loss function is composed of two terms: pixel-wise loss and adversarial loss.

**Pixel-wise loss.** Our defense method aims to remove adversarial noise and preserve the original information of natural examples. Thus, we expect the recovered examples to be as close to the natural examples as possible. In addition, due to the similarity between the adversarial pattern and noise, smoothing examples can be helpful in reducing the interference of adversarial patterns. We apply a  $L_2$  loss to measure the distance between recovered examples and natural examples in pixel space:

$$\mathcal{L}_{\mathbf{pix}}(\boldsymbol{\psi}_{\phi}) = \left\| \mathcal{P}_{\boldsymbol{\psi}_{\phi}}(\tilde{\mathbf{x}}^*) - \mathbf{x} \right\|_2.$$
(6)

We study the influence of this pixel-wise loss on our proposed defense in Section 4.3, this loss help our pre-processing model retain the color and texture of natural examples, which can enhance the transferability of our defense across different target models.

Adversarial loss. As presented in Section 2.3, the adversarial risk of the pre-processing model consists of two parts: (1) the standard adversarial term  $\mathbb{1}(\mathcal{F}_{\psi}(\tilde{\mathbf{x}}_{i}^{*}) \neq y_{i})$  and (2) the regularization adversarial term  $\mathbb{1}(\mathcal{F}_{\psi}(\mathbf{x}_{i}) \neq \mathcal{F}_{\psi}(\tilde{\mathbf{x}}_{i}^{*})) \cdot \mathbb{1}(\mathcal{F}_{\psi}(\mathbf{x}_{i}) \neq y_{i})$ , both of which have the indicator function. In practice, it is intractable to directly optimize the 0-1 loss of the indicator function, and we thus use appropriate loss functions to replace the 0-1 loss.

For the standard adversarial term  $\mathbb{1}(\mathcal{F}_{\psi}(\tilde{\mathbf{x}}_i^*) \neq y_i)$ , inspired by [50], we use a boosted cross-entropy (BCE) loss to replace the 0-1 loss, instead of the commonly used CE loss [36, 32]. The BCE loss is defined as:

$$\ell_{\rm BCE}(\tilde{\mathbf{x}}_i^*, \boldsymbol{\psi}_{\phi}, y_i) = -\log t_{y_i}(p(\tilde{\mathbf{x}}_i^*, \boldsymbol{\psi}_{\phi}), \boldsymbol{\psi}_{\theta}) - \log(1 - \max_{k \neq y_i} t_k(p(\tilde{\mathbf{x}}_i^*, \boldsymbol{\psi}_{\phi}), \boldsymbol{\psi}_{\theta})),$$
(7)

Algorithm 1 JATP: Joint adversarial training based Pre-processing defense

- **Input:** A pre-trained target model  $\mathcal{T}_{\psi_{\theta}}$ , a pre-processing model  $\mathcal{P}_{\psi_{\phi}}$ , batch of natural examples x, perturbation budget  $\epsilon$ , number of iterations T.
- 1: Initialization;
- 2: for i = 1 to T do
- Craft full adversarial example  $\tilde{\mathbf{x}}^*$  at the given perturbation budget  $\epsilon$  using Eq. 5; 3:
- Forward-pass  $\tilde{\mathbf{x}}^*$  through  $\mathcal{P}_{\psi_{\phi}}$  and calculate  $\mathcal{L}_{\mathbf{pix}}$  using Eq. 6; 4:
- Forward-pass  $\mathcal{P}_{\psi_{\phi}}(\tilde{\mathbf{x}}^*)$  through  $\mathcal{T}_{\psi_{\theta}}$  and calculate  $\mathcal{L}_{adv}$  using Eq. 9; Back-pass and update  $\mathcal{P}_{\psi_{\phi}}$  to minimize  $\mathcal{L}_{JATP}$  using Eq. 10; 5:
- 6:
- 7: end for
- 8: return  $\psi_{\theta}$ .

where  $t_k(\cdot)$  is the probability output defined in Eq 1, and  $p(\cdot)$  is the pre-processed output defined in Eq 2.  $\psi_{\theta}$  is the fixed parameters of the pre-trained target model  $\mathcal{T}_{\psi_{\theta}}$ . The first term is the commonly used cross-entropy loss, and the second term is used to reduce undesirable distortions generated by  $\mathcal{P}_{\psi}$ , for decreasing the probability of the pre-processed examples with respect to the wrong classes.

For the regularization term,  $\mathcal{F}_{\psi}(\mathbf{x}_i) \neq \mathcal{F}_{\psi}(\mathbf{\tilde{x}}_i^*)$  implies that adversarial examples have different output distribution to that of natural examples. Considering that the output is directly manipulated by the feature map on the internal layers of  $\mathcal{F}_{\psi}$ , and the full adversarial examples used to train the pre-processing model are found in the feature space, we thus use a feature similarity metric (FSM) to replace the first indicator function  $\mathbb{1}(\mathcal{F}_{\psi}(\mathbf{x}_i) \neq \mathcal{F}_{\psi}(\tilde{\mathbf{x}}_i^*))$ . The first term is expressed as:

$$\ell_{\text{FSM}}(\tilde{\mathbf{x}}_{i}^{*}, \mathbf{x}, \boldsymbol{\psi}_{\phi}) = d(t^{*}(p(\tilde{\mathbf{x}}_{i}, \boldsymbol{\psi}_{\phi}), \boldsymbol{\psi}_{\theta}), t^{*}(p(\mathbf{x}_{i}^{*}, \boldsymbol{\psi}_{\phi}), \boldsymbol{\psi}_{\theta})), \tag{8}$$

where  $d(\cdot)$  is a mean square error metric, and  $t^*(\cdot)$  is the feature map on the internal layer of  $\mathcal{T}_{\psi_{\theta}}$ defined in Section 3.1. The another indicator function  $\mathbb{1}(\mathcal{F}_{\psi}(\mathbf{x}_i) \neq y_i)$  is a condition that emphasizes learning on misclassified examples [50]. The misclassification based constrain used in adversarial training also help to enhance the inherent robustness of the pre-processing model. We use a soft decision scheme, *i.e.*, the output probability  $1 - t_{y_i}(p(\mathbf{x}_i, \boldsymbol{\psi}_{\psi}), \boldsymbol{\psi}_{\theta})$  to replace the indicator function  $\mathbb{I}(\mathcal{F}_{\psi}(\mathbf{x}_i) \neq y_i)$ . The overall adversarial loss of the pre-processing model can be defined as follows:

$$\mathcal{L}_{\mathbf{adv}}(\boldsymbol{\psi}_{\phi}) = \frac{1}{N} \sum_{i=1}^{N} \{ \ell_{\mathrm{BCE}}(\tilde{\mathbf{x}}_{i}^{*}, \boldsymbol{\psi}_{\phi}, y_{i}) + \alpha \cdot \ell_{\mathrm{FSM}}(\tilde{\mathbf{x}}_{i}^{*}, \mathbf{x}, \boldsymbol{\psi}_{\phi}) \cdot (1 - t_{y_{i}}(p(\mathbf{x}_{i}, \boldsymbol{\psi}_{\psi}), \boldsymbol{\psi}_{\theta})) \}, \quad (9)$$

where  $\alpha$  is a positive hyperparameter.

The overall loss. Based on the pixel-wise loss and the adversarial loss, we present the overall loss for our proposed JATP defense:

$$\mathcal{L}_{\mathbf{JATP}}(\boldsymbol{\psi}_{\phi}) = \mathcal{L}_{\mathbf{adv}}(\boldsymbol{\psi}_{\phi}) + \beta \cdot \mathcal{L}_{\mathbf{pix}}(\boldsymbol{\psi}_{\phi}), \tag{10}$$

where  $\beta$  is a hyperparameter. The overall procedure is summarized in Algorithm 1.

#### 4 **Experiments**

In this section, we first introduce the experimental setup used in this paper (Section 4.1). Then, we evaluate the adversarial robustness of our proposed JATP defense against unseen types of adaptive attacks (Section 4.2). Finally, we conduct the ablation and sensitivity studies to provide a further understanding of our defense method (Section 4.3).

## 4.1 Experiment setup

**Datasets.** We evaluate the adversarial robustness of pre-processing defenses on two popular benchmark datasets, i.e., SVHN [38] and CIFAR-10 [28]. SVHN and CIFAR-10 both have 10 classes of images, but the former contains 73,257 training images and 26,032 test images, and the latter contains 60,000 training images and 10,000 test images. All natural images are normalized into [0,1], and are performed simple data augmentations including 4-pixel padding with  $32 \times 32$  random crop and random horizontal flip.

Table 1: White-box robustness (percentage) of pre-processing defenses on *CIFAR-10*. We show the most successful pre-processing defense with **bold**. The target model is trained by *TRADES*.

Attack	r atarar 10D		DLR	AA	FWA	TI-BIM	
None	$78.45\pm0.06$	$47.48\pm0.05$	$45.02\pm0.01$	$44.10\pm0.07$	$34.39\pm0.06$	$59.67 \pm 0.02$	
APE-G	$78.40\pm0.08$	$34.94\pm0.07$	$33.11\pm0.01$	$16.35\pm0.06$	$23.71\pm0.03$	$57.80\pm0.04$	
				$17.36\pm0.07$			
				$18.51\pm0.05$			
JATP	$\textbf{79.00} \pm \textbf{0.03}$	$\textbf{46.14} \pm \textbf{0.01}$	$\textbf{43.54} \pm 0.03$	$\textbf{43.25} \pm \textbf{0.04}$	$\textbf{31.57} \pm \textbf{0.05}$	$\textbf{60.04} \pm \textbf{0.06}$	

Table 2: White-box robustness (percentage) of pre-processing defenses on different target models. We show the most successful pre-processing defense with **bold** and the second one with underline.

Target	Standard			MMA			MART					
Attack	Natural	PGD	DLR	FWA	Natural	PGD	DLR	FWA	Natural	PGD	DLR	FWA
None	82.38	43.29	43.27	24.39	82.88	43.56	42.60	21.97	78.19	48.54	44.90	34.28
APE-G	82.54	27.35	30.68	14.17	82.53	29.02	30.59	13.18	78.28	34.34	32.15	21.28
HGD	82.64	7.86	10.23	6.97	82.17	9.09	10.29	7.24	77.74	10.97	11.31	10.09
NRP	82.43	13.71	17.72	5.01	82.52	16.56	18.46	4.50	77.95	21.32	20.26	9.64
JATP	83.65	41.65	42.75	22.07	83.14	41.73	40.89	19.29	79.25	46.75	43.29	31.54
JATP'	82.45	43.89	42.99	24.86	82.29	42.82	<b>41.64</b>	19.82	77.89	48.29	45.00	35.04

**Target model settings.** For both *SVHN* and *CIFAR-10*, target models are built on a ResNet-18 architecture [23]. Four adversarial training strategies are utilized to pre-train the target models, including *Standard* [36] *MMA* [12], *TRADES* [59] and *MART* [50]. Hyperparameters of these strategies are configured as per their original papers:  $\lambda = 6$  for *TRADES* and *MART*. A PGD-10 attack with random start and step size 0.007 is utilized as the training attack. The perturbation budget is  $\epsilon = 8/255$  for both *SVHN* and *CIFAR-10*. The link to the implementation code of target models can be found in supplementary material C.

**Defense Settings.** We use three pre-processing defense methods as the baselines: APE-G [25], HGD [32] and NRP [37]. The architectures of the pre-processing model in APE-G and HGD are same as those in their original papers. We use the classification model adversarially trained by *TRADES* as the the target model during the training process. A PGD-40 attack with step size 0.007 is used as the training attack for APE-G and HGD. The perturbation budget  $\epsilon$  is set to 8/255 for both *SVHN* and *CIFAR-10*. For NRP, we use the basic block in the original paper and only reduce the number of basic blocks to 3. The training strategies and other hyperparameters of baselines are consistent with the settings on *CIFAR-10* in their original papers. For our method, we utilize the same architecture as NPR to build our pre-processing network. Our pre-processing model is trained using SGD [1] with momentum 0.9, weight decay  $2 \times 10^{-4}$  and an initial learning rate of  $10^{-2}$ , which is divided by 10 at the 15 - th and 25 - th epoch (30 epochs in total).  $\epsilon$  is set to 8/255 and the step size is 0.01. The hyperparameters  $\alpha$  and  $\beta$  are set to 5.0 and 3.0 respectively. For fair comparison, all experiments are conduced on four NVIDIA RTX 2080 GPUs, and all methods are implemented by PyTorch.

#### 4.2 Adversarial robustness evaluation

**Robustness against adaptive attacks.** We first evaluate the robustness of all pre-processing defense models against five types of attacks for both *SVHN* and *CIFAR-10*: PGD (40-step  $L_{\infty}$  PGD with step size 0.01), DLR (40-step  $L_{\infty}$  PGDDLR [10] with step size 0.007), AA ( $L_{\infty}$ -norm version of AutoAttack), FWA (20-step FWA with step size 0.01) and TI-BIM [13, 55]. The perturbation budget is set to 8/255. All attacks exploit an adaptive attack strategy that the attacker have full access to the architectures and model parameters of both the pre-processing model and the target model. The white-box robustness of all defense models are shown in Table 1. Our proposed pre-processing defense JATP achieves the best robustness against all five types of attacks, and significantly mitigate the robustness degradation effect compared with other pre-processing models. Due to the space limitation, we present the results on *SVHN* in the supplementary material C. In addition, we use an adaptive attack strategy BPDA [4] to detect whether our work relies heavily on *obfuscated gradients*. We combine BPDA with  $L_{\infty}$  PGD to bypass the pre-processing defenses. As shown in Figure 4(a), our method achieves lower fooling rates than other baselines.

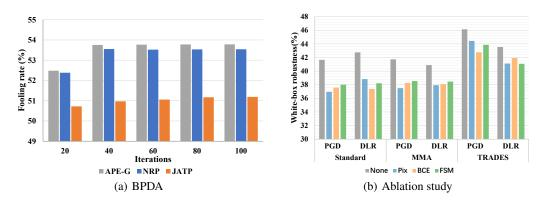


Figure 4: (a). Fooling rate (*lower is better*) of BPDA and PGD against pre-processing models. The target model is trained by *TRADES*. (b). Ablation study. We remove the pixel-wise loss ("Pix"), BCE adversarial loss ("BCE") and feature similarity adversarial loss ("FSM") respectively to investigate their impacts on our model.

**Cross-model defense.** We apply our proposed JATP defense to other three target models (*i.e.*, *Standard*, *MMA* and *MART*) to evaluate its transferability. The white-box robustness of our proposed JATP defense on *CIFAR-10* is reported in Table 2. We present the standard deviation in supplementary material C. Again, our proposed defense achieves higher robustness than other pre-processing defenses. Furthermore, we conduct an additional experiment under a relaxed constrain. That is, we update the parameters of the target model and the pr-processing model together during the training process, instead of using a pre-trained target model and fixing its model parameters. We then transfer the obtained pre-processing model denoted by JATP' to above three target models. We find that the transferability of JATP' defense has a slight improvement compared with JATP defense.

#### 4.3 Ablation study

In this section, we conduct an ablation study to further understand the proposed JATP defense. We respectively remove the pixel-wise loss, BCE adversarial loss and feature similarity adversarial loss to investigate their impacts on our model. A target model trained by *TRADES* is used during the training process. As illustrated in Figure 4(b), removing pixel-wise loss mainly affects the transferability of the pre-processing model across different target models. Removing the BCE adversarial loss and the feature similarity adversarial loss would lead to a significant robustness degradation, which shows the adversarial loss is important to the pre-processing for improving its adversarial robustness.

# 5 Conclusion

In this paper, we analyze two potential causes of robustness degradation effect: (1) adversarial training examples used in pre-processing methods are independent to the pre-processing model; and (2) the adversarial risk of the pre-processing model is neglected during the training process. To solve this problem, we first formulate a feature similarity based adversarial risk for the pre-processing model to improve its inherent robustness by using full adversarial examples crafted in a feature space. We then introduce a pixel-wise loss to improve the cross-model transferability of the pre-processing model. Based on these, We propose a *Joint Adversarial Training based Pre-processing* (JATP) defense to minimize the overall risk in a dynamic manner. Experimental results show that our method effectively mitigates the robustness degradation effect against in comparison to previous pre-processing defenses. We hope that the work in this paper can provide some inspiration for future pre-processing defenses in improving the white-box robustness. The limitation of our work is that the our proposed method is only suitable for input denoising defenses so far, and we have not explored how to apply it to other pre-processing defenses. In the future, we plan to combine the pre-processing defense with recently proposed robustness models [52, 8] and explore the potential improvements on the white-box robustness.

# References

- [1] Galen Andrew and Jianfeng Gao. Scalable training of 1 1-regularized log-linear models. In *Proceedings of the 24th international conference on Machine learning*, pages 33–40, 2007.
- [2] Martin Arjovsky, Soumith Chintala, and Léon Bottou. Wasserstein generative adversarial networks. In International conference on machine learning, pages 214–223. PMLR, 2017.
- [3] Anish Athalye and Nicholas Carlini. On the robustness of the cvpr 2018 white-box adversarial example defenses. *arXiv preprint arXiv:1804.03286*, 2018.
- [4] Anish Athalye, Nicholas Carlini, and David A. Wagner. Obfuscated gradients give a false sense of security: Circumventing defenses to adversarial examples. In *Proceedings of the 35th International Conference on Machine Learning*, 2018.
- [5] Jiawang Bai, Li Yuan, Shu-Tao Xia, Shuicheng Yan, Zhifeng Li, and Wei Liu. Improving vision transformers by revisiting high-frequency components. In *European Conference on Computer Vision*, pages 1–18. Springer, 2022.
- [6] Nicholas Carlini and David Wagner. Magnet and" efficient defenses against adversarial attacks" are not robust to adversarial examples. *arXiv preprint arXiv:1711.08478*, 2017.
- [7] Nicholas Carlini and David Wagner. Towards evaluating the robustness of neural networks. In 2017 Ieee Symposium on Security and Privacy (sp), pages 39–57. IEEE, 2017.
- [8] Tianlong Chen, Zhenyu Zhang, Sijia Liu, Shiyu Chang, and Zhangyang Wang. Robust overfitting may be mitigated by properly learned smoothening. In *International Conference on Learning Representations*, volume 1, 2021.
- [9] Yanzhi Chen, Renjie Xie, and Zhanxing Zhu. On breaking deep generative model-based defenses and beyond. In *International Conference on Machine Learning*, pages 1736–1745. PMLR, 2020.
- [10] Francesco Croce and Matthias Hein. Reliable evaluation of adversarial robustness with an ensemble of diverse parameter-free attacks. In *International Conference on Machine Learning*, pages 2206–2216. PMLR, 2020.
- [11] Jacob Devlin, Ming-Wei Chang, Kenton Lee, and Kristina Toutanova. Bert: Pre-training of deep bidirectional transformers for language understanding. *arXiv preprint arXiv:1810.04805*, 2018.
- [12] Gavin Weiguang Ding, Kry Yik Chau Lui, Xiaomeng Jin, Luyu Wang, and Ruitong Huang. On the sensitivity of adversarial robustness to input data distributions. In *ICLR (Poster)*, 2019.
- [13] Yinpeng Dong, Tianyu Pang, Hang Su, and Jun Zhu. Evading defenses to transferable adversarial examples by translation-invariant attacks. In *Proceedings of the IEEE/CVF Conference on Computer Vision and Pattern Recognition*, pages 4312–4321, 2019.
- [14] Alexey Dosovitskiy, Lucas Beyer, Alexander Kolesnikov, Dirk Weissenborn, Xiaohua Zhai, Thomas Unterthiner, Mostafa Dehghani, Matthias Minderer, Georg Heigold, Sylvain Gelly, et al. An image is worth 16x16 words: Transformers for image recognition at scale. arXiv preprint arXiv:2010.11929, 2020.
- [15] Ranjie Duan, Xingjun Ma, Yisen Wang, James Bailey, A Kai Qin, and Yun Yang. Adversarial camouflage: Hiding physical-world attacks with natural styles. In *Proceedings of the IEEE/CVF Conference on Computer Vision and Pattern Recognition*, pages 1000–1008, 2020.
- [16] Kevin Eykholt, Ivan Evtimov, Earlence Fernandes, Bo Li, Amir Rahmati, Chaowei Xiao, Atul Prakash, Tadayoshi Kohno, and Dawn Song. Robust physical-world attacks on deep learning visual classification. In Proceedings of the IEEE Conference on Computer Vision and Pattern Recognition, pages 1625–1634, 2018.
- [17] Reuben Feinman, Ryan R Curtin, Saurabh Shintre, and Andrew B Gardner. Detecting adversarial samples from artifacts. *arXiv preprint arXiv:1703.00410*, 2017.
- [18] Partha Ghosh, Arpan Losalka, and Michael J Black. Resisting adversarial attacks using gaussian mixture variational autoencoders. In *Proceedings of the AAAI Conference on Artificial Intelligence*, volume 33, pages 541–548, 2019.
- [19] George Gondim-Ribeiro, Pedro Tabacof, and Eduardo Valle. Adversarial attacks on variational autoencoders. arXiv preprint arXiv:1806.04646, 2018.

- [20] Dihong Gong, Zhifeng Li, Jianzhuang Liu, and Yu Qiao. Multi-feature canonical correlation analysis for face photo-sketch image retrieval. In *Proceedings of the 21st ACM international conference on Multimedia*, pages 617–620, 2013.
- [21] Ian J. Goodfellow, Jonathon Shlens, and Christian Szegedy. Explaining and harnessing adversarial examples. In *International Conference on Learning Representations*, 2015.
- [22] Chuan Guo, Mayank Rana, Moustapha Cissé, and Laurens van der Maaten. Countering adversarial images using input transformations. In 6th International Conference on Learning Representations, ICLR 2018, Vancouver, BC, Canada, April 30 - May 3, 2018, Conference Track Proceedings. OpenReview.net, 2018.
- [23] Kaiming He, Xiangyu Zhang, Shaoqing Ren, and Jian Sun. Deep residual learning for image recognition. In Conference on Computer Vision and Pattern Recognition, pages 770–778, 2016.
- [24] Zhichao Huang and Tong Zhang. Black-box adversarial attack with transferable model-based embedding. arXiv preprint arXiv:1911.07140, 2019.
- [25] Guoqing Jin, Shiwei Shen, Dongming Zhang, Feng Dai, and Yongdong Zhang. APE-GAN: adversarial perturbation elimination with GAN. In *International Conference on Acoustics, Speech and Signal Processing*, pages 3842–3846, 2019.
- [26] He Kaiming, Gkioxari Georgia, Dollar Piotr, and Girshick Ross. Mask r-cnn. IEEE Transactions on Pattern Analysis & Machine Intelligence, PP:1–1, 2017.
- [27] Jernej Kos, Ian Fischer, and Dawn Song. Adversarial examples for generative models. In 2018 ieee security and privacy workshops (spw), pages 36–42. IEEE, 2018.
- [28] Alex Krizhevsky, Geoffrey Hinton, et al. Learning multiple layers of features from tiny images. 2009.
- [29] Alexey Kurakin, Ian Goodfellow, and Samy Bengio. Adversarial machine learning at scale. *arXiv preprint arXiv:1611.01236*, 2016.
- [30] Zhifeng Li, Dihong Gong, Yu Qiao, and Dacheng Tao. Common feature discriminant analysis for matching infrared face images to optical face images. *IEEE transactions on image processing*, 23(6):2436–2445, 2014.
- [31] Zhifeng Li, Dihong Gong, Qiang Li, Dacheng Tao, and Xuelong Li. Mutual component analysis for heterogeneous face recognition. ACM Transactions on Intelligent Systems and Technology (TIST), 7(3): 1–23, 2016.
- [32] Fangzhou Liao, Ming Liang, Yinpeng Dong, Tianyu Pang, Xiaolin Hu, and Jun Zhu. Defense against adversarial attacks using high-level representation guided denoiser. In *Conference on Computer Vision and Pattern Recognition*, pages 1778–1787, 2018.
- [33] Wei-An Lin, Yogesh Balaji, Pouya Samangouei, and Rama Chellappa. Invert and defend: Modelbased approximate inversion of generative adversarial networks for secure inference. *arXiv preprint arXiv:1911.10291*, 2019.
- [34] Wei Liu, Zhifeng Li, and Xiaoou Tang. Spatio-temporal embedding for statistical face recognition from video. In Computer Vision–ECCV 2006: 9th European Conference on Computer Vision, Graz, Austria, May 7-13, 2006. Proceedings, Part II 9, pages 374–388. Springer, 2006.
- [35] Xingjun Ma, Bo Li, Yisen Wang, Sarah M. Erfani, Sudanthi N. R. Wijewickrema, Grant Schoenebeck, Dawn Song, Michael E. Houle, and James Bailey. Characterizing adversarial subspaces using local intrinsic dimensionality. In *International Conference on Learning Representations*, 2018.
- [36] Aleksander Madry, Aleksandar Makelov, Ludwig Schmidt, Dimitris Tsipras, and Adrian Vladu. Towards deep learning models resistant to adversarial attacks. In 6th International Conference on Learning Representations, 2018.
- [37] Muzammal Naseer, Salman Khan, Munawar Hayat, Fahad Shahbaz Khan, and Fatih Porikli. A selfsupervised approach for adversarial robustness. In *Proceedings of the IEEE/CVF Conference on Computer Vision and Pattern Recognition*, pages 262–271, 2020.
- [38] Yuval Netzer, Tao Wang, Adam Coates, Alessandro Bissacco, Bo Wu, and Andrew Y Ng. Reading digits in natural images with unsupervised feature learning. 2011.
- [39] Yao Qin, Nicholas Frosst, Sara Sabour, Colin Raffel, Garrison Cottrell, and Geoffrey Hinton. Detecting and diagnosing adversarial images with class-conditional capsule reconstructions. *arXiv preprint arXiv:1907.02957*, 2019.

- [40] Pouya Samangouei, Maya Kabkab, and Rama Chellappa. Defense-gan: Protecting classifiers against adversarial attacks using generative models. arXiv preprint arXiv:1805.06605, 2018.
- [41] Lukas Schott, Jonas Rauber, Matthias Bethge, and Wieland Brendel. Towards the first adversarially robust neural network model on mnist. arXiv preprint arXiv:1805.09190, 2018.
- [42] Chengjin Sun, Sizhe Chen, Jia Cai, and Xiaolin Huang. Type i attack for generative models. In 2020 IEEE International Conference on Image Processing (ICIP), pages 593–597. IEEE, 2020.
- [43] Ilya Sutskever, Oriol Vinyals, and Quoc V. Le. Sequence to sequence learning with neural networks. In Neural Information Processing Systems, pages 3104–3112, 2014.
- [44] Christian Szegedy, Wojciech Zaremba, Ilya Sutskever, Joan Bruna, Dumitru Erhan, Ian J. Goodfellow, and Rob Fergus. Intriguing properties of neural networks. In *International Conference on Learning Representations*, 2014.
- [45] Xiaoou Tang and Zhifeng Li. Video based face recognition using multiple classifiers. In Sixth IEEE International Conference on Automatic Face and Gesture Recognition, 2004. Proceedings., pages 345–349. IEEE, 2004.
- [46] Florian Tramer, Nicholas Carlini, Wieland Brendel, and Aleksander Madry. On adaptive attacks to adversarial example defenses. arXiv preprint arXiv:2002.08347, 2020.
- [47] Xiaosen Wang, Zeliang Zhang, Kangheng Tong, Dihong Gong, Kun He, Zhifeng Li, and Wei Liu. Triangle attack: A query-efficient decision-based adversarial attack. In *European conference on computer vision*, pages 156–174. Springer, 2022.
- [48] Yisen Wang, Xuejiao Deng, Songbai Pu, and Zhiheng Huang. Residual convolutional ctc networks for automatic speech recognition. *arXiv preprint arXiv:1702.07793*, 2017.
- [49] Yisen Wang, Xingjun Ma, James Bailey, Jinfeng Yi, Bowen Zhou, and Quanquan Gu. On the convergence and robustness of adversarial training. In *ICML*, volume 1, page 2, 2019.
- [50] Yisen Wang, Difan Zou, Jinfeng Yi, James Bailey, Xingjun Ma, and Quanquan Gu. Improving adversarial robustness requires revisiting misclassified examples. In *International Conference on Learning Representations*, 2019.
- [51] Dongxian Wu, Yisen Wang, Shu-Tao Xia, James Bailey, and Xingjun Ma. Skip connections matter: On the transferability of adversarial examples generated with resnets. arXiv preprint arXiv:2002.05990, 2020.
- [52] Dongxian Wu, Shu-Tao Xia, and Yisen Wang. Adversarial weight perturbation helps robust generalization. Advances in Neural Information Processing Systems, 33, 2020.
- [53] Kaiwen Wu, Allen Houze Wang, and Yaoliang Yu. Stronger and faster wasserstein adversarial attacks. In Proceedings of the 37th International Conference on Machine Learning, volume 119, pages 10377–10387, 2020.
- [54] Tong Wu, Liang Tong, and Yevgeniy Vorobeychik. Defending against physically realizable attacks on image classification. In 8th International Conference on Learning Representations, 2020.
- [55] Cihang Xie, Zhishuai Zhang, Yuyin Zhou, Song Bai, Jianyu Wang, Zhou Ren, and Alan L Yuille. Improving transferability of adversarial examples with input diversity. In *Proceedings of the IEEE/CVF Conference* on Computer Vision and Pattern Recognition, pages 2730–2739, 2019.
- [56] Kaidi Xu, Gaoyuan Zhang, Sijia Liu, Quanfu Fan, Mengshu Sun, Hongge Chen, Pin-Yu Chen, Yanzhi Wang, and Xue Lin. Adversarial t-shirt! evading person detectors in a physical world. In *European Conference on Computer Vision*, pages 665–681. Springer, 2020.
- [57] Weilin Xu, David Evans, and Yanjun Qi. Feature squeezing: Detecting adversarial examples in deep neural networks. *arXiv preprint arXiv:1704.01155*, 2017.
- [58] Haichao Zhang and Jianyu Wang. Defense against adversarial attacks using feature scattering-based adversarial training. *arXiv preprint arXiv:1907.10764*, 2019.
- [59] Hongyang Zhang, Yaodong Yu, Jiantao Jiao, Eric Xing, Laurent El Ghaoui, and Michael Jordan. Theoretically principled trade-off between robustness and accuracy. In *International Conference on Machine Learning*, pages 7472–7482. PMLR, 2019.