## A Radial Velocity Search for Binary RR Lyrae Variables

THOMAS G. BARNES III,<sup>1</sup> ELISABETH GUGGENBERGER,<sup>2,3</sup> AND KATRIEN KOLENBERG<sup>4</sup>

<sup>1</sup> The University of Texas at Austin, McDonald Observatory, US
 <sup>2</sup> Institute of Astronomy, University of Vienna, Austria
 <sup>3</sup> Now at Hasnerstrasse 155/10, 1160 Vienna, Austria
 <sup>4</sup> University of Leuven, University of Antwerp, University of Brussels, Belgium

(Received April 22, 2021; Revised May 26, 2021; Accepted June 7, 2021)

Submitted to The Astronomical Journal

#### ABSTRACT

We report 272 radial velocities for 19 RR Lyrae variables. For most of the stars we have radial velocities for the complete pulsation cycle. These data are used to determine robust center–of–mass radial velocities that have been compared to values from the literature in a search for evidence of binary systems. Center–of–mass velocities were determined for each star using Fourier Series and Template fits to the radial velocities. Our center–of–mass velocities have uncertainties from  $\pm 0.16$  km s<sup>-1</sup> to  $\pm 2.5$  km s<sup>-1</sup>, with a mean uncertainty of  $\pm 0.92$  km s<sup>-1</sup>.

We combined our center–of–mass velocities with values from the literature to look for deviations from the mean center–of–mass velocity of each star. Fifteen RR Lyrae show no evidence of binary motion (BK And, CI And, Z CVn, DM Cyg, BK Dra, RR Gem, XX Hya, SZ Leo, BX Leo, TT Lyn, CN Lyr, TU Per, U Tri, RV UMa, and AV Vir). In most cases this conclusion is reached due to the sporadic sampling of the center–of–mass velocities over time.

Three RR Lyrae show suspicious variation in the center–of–mass velocities that may indicate binary motion but do not prove it (SS Leo, ST Leo, and AO Peg).

TU UMa was observed by us near a predicted periastron passage (at 0.14 in orbital phase) but the absence of additional center–of–mass velocities near periastron make the binary detection, based on radial velocities alone, uncertain.

Two stars in our sample show  $H\gamma$  emission in phases 0.9–1.0: SS Leo and TU UMa.

Keywords: stars: variables – RR Lyrae; stars: binaries

## 1. INTRODUCTION

Given the number of known RR Lyrae stars, the number of confirmed RR Lyrae binaries is surprisingly low. Only two stars initially identified as RR Lyrae stars have confirmed orbits. The orbit for OGLE-BLG-RRLYR-02792 yields a mass of 0.26  $M_{\odot}$ , and it is now thought to be an RR Lyrae impostor (Pietrzyński *et al.* 2012). TU UMa has photometric, spectroscopic and proper motion measurements pointing consistently to binary motion with a period near 23 years (Wade *et al.* 1999; Liška *et al.* 2016b; Kervella *et al.* (2019a)).

Numerous stars have been mentioned in the literature as possible RR Lyrae binary candidates; see the list by Liška *et al.*  $(2016a)^1$  and the review by Hajdu (2019). Most of these candidates have been proposed based on periodic variation in the epoch of maximum light that is attributed to motion of the RR Lyrae component about the center-of-mass of the binary. This was the case for TU UMa for which Szeidl *et al.* (1986) first proposed a binary explanation. However, variation in the epoch of maximum light is not *proof* of the binary nature. For example, several well-determined binary orbits for RR Lyrae stars, based on variation in the epochs of maximum light, have yielded black hole candidates for

Corresponding author: Thomas G. Barnes III tgb@astro.as.utexas.edu

<sup>&</sup>lt;sup>1</sup> Updated on the web site https://rrlyrbincan.physics.muni.cz/ by Liška & Skarka.

the companions (*e.g.*, Derekas *et al.* (2004), Liška *et al.* (2016a), Sódor *et al.* (2017)). None of these candidates is considered plausible by the various authors, indicating that the binary orbit interpretation is suspect.

Kervella *et al.* (2019a) searched for close–in binary RR Lyrae using proper motion effects from the HIPPARCOS catalog and Gaia DR2 data. They found significant proper motion anomalies for thirteen RR Lyrae, including only TU UMa from our current sample (discussed below). Kervella *et al.* (2019b) looked for wide component RR Lyrae using the same data sets and found seven likely RR Lyrae binaries, none of which are in our sample.

Change in the center–of–mass radial velocity (hereafter, gamma velocity) of an RR Lyrae is a clear indication of a companion. Unfortunately the evolutionary state of RR Lyrae variables suggests that any companion will likely be of lower mass than the RR Lyrae and will likely be in a long period orbit. The radial velocity variation for the RR Lyrae component is thus likely to be small. Moreover, if the orbit for TU UMa is typical, reflex motion of the RR Lyrae component will be particularly small for much of the orbit due to the high eccentricity.

Fernley & Barnes (1997) and Solano *et al.* (1997) have suggested RR Lyrae candidates for multiplicity based on discrepancies between the gamma velocity motions they determined and those found in the literature. For the most part, these are the stars that we have followed up in this paper. With our new data we aim to investigate the binary nature of the objects in question. Our new, accurate, gamma velocities will also provide a foundation for multi-decade monitoring of these stars for multiplicity.

## 2. OBSERVATIONS

The observations were taken at the McDonald Observatory 2.1-meter Otto Struve telescope at the f/13.5 Cassegrain focus with the Sandiford Échelle Spectrometer (McCarthy *et al.* 1993). All spectra were taken at resolving power R = 60,000 per 2 pixels with a 1 arcsecond slit. Most spectra covered the wavelength region 4250–4750 Åin 18 orders. (In one observing run the spectra were shifted 50 Åto the blue.) Immediately following each stellar observation and prior to a telescope move, a Th–Ar emission spectrum was obtained for wavelength calibration. Internal bias and flat field frames were observed nightly for calibration of the Reticon 1200 x 400 CCD.

Three observations of AV Vir were made with the 2.7m Harlan J Smith telescope at the f/33 coudé during an observing run for a different purpose (by TGB). The Robert G Tull spectrometer (Tull *et al.* 1995) was used in the ts23-TK3 mode giving R = 52,000 for the 1.2 arcsec slit. There were 62 orders with wavelengths from 3680–10850 Å, however only 32–33 of these orders gave useful radial velocities. These observations were reduced through wavelength calibration using IRAF<sup>2</sup> by Dr. Konstanze Zwintz. The radial velocities were determined by the authors of this paper using the same process as used for the 2.1m telescope data.

Each night we observed the spectrum of at least one radial velocity standard star chosen from the Geneva list of CORAVEL standard stars<sup>3</sup> to set the velocity zero point. The radial velocity standard stars used for these observations are listed in Table 1.

Basic information about each RR Lyrae is given in Table 2, primarily taken from the General Catalog of Variable Stars (Samus' *et al.* 2017). Ephemerides were adopted from the sources listed. Integration times were set not to exceed 3% of the pulsation period to avoid smearing the velocities. The one exception is RV UMa for which the integration time was 4% of the period due to a typo in the observing documents.

## 3. DATA REDUCTION

The CCD frames were reduced using standard IRAF procedures (Tody 1993). The IRAF task FXCOR determines a velocity for each échelle order, providing multiple radial velocities for each observation. We rejected any anomalous velocities using an iterative Chauvenet's criterion (Chauvenet 1864, Taylor 1997). To apply Chauvenet's criterion to a star we computed the mean and standard deviation from the 18 velocities in each exposure. We determined the distance of each velocity from the mean in units of the standard deviation and computed the probability that this deviation would occur for a sample of our size. If this probability was less than 50%, that order was rejected. The criterion was iterated until no rejections occurred. The mean and standard deviation of the velocities from the remaining orders were then computed.

We note that the number of orders retained in our reductions (varying from 11 to 17 over the sample) is a roughly linear function of the stellar metallicity and is not dependent on the S/N in the spectrum (mean S/N varying from

<sup>&</sup>lt;sup>2</sup> IRAF was previously distributed by the National Optical Astronomy Observatories, which are operated by the Association of Universities for Research in Astronomy, Inc., under cooperative agreement with the National Science Foundation.

<sup>&</sup>lt;sup>3</sup> https://obswww.unige.ch/~udry/std/

## AASTEX RR Lyrae Radial Velocities

15 to 73; [Fe/H] values from -1.98 to -0.08). We did not make use of these relationships and only note them as information to other researchers using low S/N spectra of metal-poor stars for cross-correlation radial velocities.

87

88

89

90

91

92

93

94

95

96

97

98

99

100

101

102

103

104

105

106

107

121

122

123

124

125

126

127

128

129

130

131

132

The median internal uncertainty in radial velocity taken over all 272 radial velocities is  $\pm 1.04$  km s<sup>-1</sup>. This orderto-order scatter does not include uncertainty due to any error in the adopted radial velocities of the standard stars, uncertainty due to position of the star in the spectrograph slit, uncertainty in the wavelength scale, and uncertainty due to potential differences in the velocity scale between the RR Lyrae variables and the standards used for the velocity zero point. These external uncertainties are not quantifiable from the observations. We list them here to show that the median uncertainty is solely internal and thus an underestimate of the true uncertainty. While we list the order-to-order uncertainties in Table 3, we do not use them further in this work.

## 4. RADIAL VELOCITY RESULTS

In Table 3 we list the individual radial velocities with uncertainties, mid-point Heliocentric Julian Dates, and pulsation phases determined from the Table 2 ephemerides.

# 4.1. Center-of-Mass Velocities

For each star we computed the gamma radial velocity, first using a Fourier Series (FS) and, second, using a radial velocity template fit to the observed radial velocity curve. For the FS computation we computed the scatter in the observed radial velocities about the FS fit using only one term in the series. We added successively more terms to the series until the scatter in the fit ceased to change or until the series exhibited 'ringing' due to gaps in the phase coverage. We then adopted the zero order term in the chosen FS fit as the gamma velocity. For most stars we were limited by ringing, yielding 2-5 terms in the adopted series. The exceptions are TT Lyn (only one observation, no FS fit), TU Per (three observations, no FS fit) and TU UMa for which we have 55 velocities and adopted a 10 term Fourier Series.

For the template fits we distinguished between the RRab stars and the one RRc star (BX Leo). For the RRab 108 stars we used the template published by T. Liu (1991). For the RRc star we used the template created by Jeffery 109 et al. (2007) based on the velocity curve of DH Peg (Jones et al. 1988). For each velocity curve we chose a phase 110 shift between the template and the observed velocities, minimized the differences in a least-squares sense between the 111 observed velocities and the template by shifting the template, changed the phase shift, and repeated. We chose that 112 phase shift which minimized the velocity difference between the observations and the template. The amplitude of the 113 T. Liu (1991) velocity template is a function of the V magnitude amplitude. We drew V amplitudes from the literature 114 (In order of preference: Wils et al. (2006); Automated All Sky Survey (Pojmanski (2002)), Monson et al. (2017); and 115 the General Catalog of Variable Stars (Samus' et al.(2017)). For some RR Lyrae, even after scaling based on the V 116 amplitude, the template velocity curve did not match the observed velocity curve amplitude, as would be expected 117 for a template based on a statistical mean of velocity curves. In these cases we arbitrarily adjusted the V magnitude 118 amplitude until a good fit was obtained. The phase shifts ranged from -0.20 to 0.12, with a mean of 0.01, indicating 119 that the ephemerides adopted are reasonable. 120

When our data sampled the velocity curve well, the FS method provided a much better fit to the velocity curve than did the template. This is not surprising because the template is a statistical estimator of the individual velocity curve, whereas the Fourier Series fit approximates the velocity curve of the individual star. When there were gaps in the phase coverage of the variable star, or the data were sparse, the template fit the velocity curve better. When both FS and template methods fit well, we formed a weighted mean of the two gamma radial velocities.

In Figure 1 we show both the FS fit and the Template fit to the CN Lyr data. In order to fit phases 0.8–1.0, the FS had to be of order 4. This created ripples in the fit between phase 0.1 and 0.6. The Template was shifted -0.04 in phase to obtain the best fit. Both methods give the same gamma velocity: FS 23.61±0.21 km s<sup>-1</sup>, Template 23.79±0.78 km s<sup>-1</sup>. For this star we adopted the weighted mean of the two methods as the gamma radial velocity.

In Table 4 we list the mean HJD of our observations, the gamma radial velocity of each star, the uncertainty based on the scatter of the fit, and the type of fit (weighted mean, FS, or Template).

# 5. DISCUSSION OF INDIVIDUAL RR LYRAE

In this section we compare our gamma radial velocities to historical values to determine whether evidence exists for binarity. A search of the literature was undertaken for each of our 19 RR Lyrae. This was greatly helped by the radial velocity citations in the papers by Hemenway (1975) and Layden (1994). For several of the historical sources, some preliminary discussion is necessary.

137

138

139

140

141

142

143

144

145

146

147

148

149

150

151

152

153

154

155

156

157

158

159

160

161

162

163

164

165

166

167

168

169

170

171

172

173

174

175

#### BARNES ET AL.

# 5.1. Joy (1938), Joy (1950), Joy (1955)

Numerous gamma velocities are given in these papers, but without Julian Dates (hereafter JD) or uncertainties. For the JDs we adopted values from the papers by Abt (1970, 1973) in which he used the original observing logs by Joy to determine individual JDs for the observations. While Abt also lists the individual radial velocities, we did not recompute gamma velocities. The many decades between Joy's observations and modern ones, and the significant timespan for Joy's observations, made it unlikely that we could phase the observations accurately. We adopted corrections to Joy's gamma velocities, when given, by Payne–Gaposhkin (1954). For uncertainties we estimated a typical value by comparing the gamma velocities given by Joy, as corrected, with all other values from the literature for each star. This yielded an rms uncertainty of  $\pm 28 \text{ km s}^{-1}$  for nine of the thirteen stars in common with us. The other four stars have very large differences between Joy's values and recent values and were ignored in forming the mean uncertainty. We adopted  $\pm 28 \text{ km s}^{-1}$  for all gamma velocities determined by Joy.

# 5.2. Layden (1994)

This publication gives gamma velocities with uncertainties for seventeen of our targets. Four of these have very large residuals compared to other sources. The remaining thirteen stars give an average rms uncertainty of  $\pm 26$  km s<sup>-1</sup>, which compares well with the typical uncertainty quoted by Layden (1994):  $\pm 2$  km s<sup>-1</sup> to  $\pm 30$  km s<sup>-1</sup>. We adopted the individual uncertainties given by Layden. In a few cases, Layden gave radial velocities but not gamma velocities. In these cases we fit templates to his velocities as noted below for the pertinent stars.

#### 5.3. S. Liu et al. (2013)

This publication provided five radial velocities for four stars in our sample, but did not compute gamma velocities or publish velocity uncertainties. As HJDs were given, we fit templates to the radial velocities of the four stars, using the ephemerides of Table 2, to determine gamma velocities. The rms deviations of these four gamma velocities from those in the literature is  $\pm 5$  km s<sup>-1</sup>, which we adopted as the uncertainty for each gamma value.

## 5.4. G.-C. Liu et al. (2020)

Eight stars in our sample have gamma radial velocities with uncertainties in the catalog by G.–C. Liu *et al.* (2020). One star has a very large residual compared to our sample. The remaining seven stars give an rms deviation from our sample of  $\pm 21$  km s<sup>-1</sup> which is within the typical uncertainties quoted by G.–C. Liu *et al.* (2020):  $\pm 5$  km s<sup>-1</sup> to  $\pm 21$  km s<sup>-1</sup>. Unfortunately no JDs are published for these eight stars. In order to compare their gamma radial velocities with our sample, we have estimated a common JD for these stars as the mid-point of the observing sample listed by G.–C. Liu *et al.* (2020). We emphasize that this is done for illustrative purposes only as the true JD for *each gamma velocity is unpublished.* We infer that the spectra used by G.–C. Liu *et al.* (2020) were observed in the interval 2006–2013, from which we have chosen a mid-point JD of 2455197. When comparing the G.-C. Liu *et al.* (2020) gamma radial velocities with the rest of our sample in the discussions below, bear in mind that this illustrative JD may be in error by  $\pm 4$  years.

#### 5.5. Comments on individual stars

Table 5 contains the gamma velocities found in the literature and our results. We list for each source the mean JD of the observations, the gamma velocity and its uncertainty, the residual from the weighted mean of all gamma velocities for that star, and the source. When the JD has been estimated, (*e. g.*, see above for G.–C. Liu *et al.* (2020)), we have put the entire entry in the table in italics.

# $5.5.1. \ BK \ And$

This star was added to our observing list because of disagreement in the gamma results by Layden (1994) and Jeffery et al. (2007). There are three gamma radial velocities spanning 25 years in the literature which are given in Table 5 and shown in Figure 2. Layden (1994) published a single radial velocity for this star but did not publish a gamma value. We fit a template to his observation, using the ephemerides of Table 2, to obtain the gamma value in Table 5. We adopted Layden's uncertainty on the single observation as the gamma uncertainty. The weighted mean of the three gamma values is -9.47 km s<sup>-1</sup> with an uncertainty of  $\pm 0.25$  km s<sup>-1</sup>.

BK And is not in the list by Liška *et al.* (2016a) as a suspected binary. We see no evidence of binary motion for this star.

199

200

201

202

203

204

205

206

207

208

209

210

211

212

213

214

215

216

217

218

219

220

221

222

223

224

225

184

## AASTEX RR LYRAE RADIAL VELOCITIES

## 5.5.2. CI And

This star was added to our observing list because of disagreement in the gamma results of Layden (1994) and Fernley & Barnes (1997). There are five gamma radial velocities spanning 25 years in the literature which are given in Table 5 and shown in Figure 3. S. Liu *et al.* (2013) published two radial velocities for this star but did not publish a gamma value. We fit a template to these observations, using the ephemerides of Table 2, to obtain the gamma values and uncertainties in Table 5. As noted above, the JD for the gamma velocity by G.-C. Liu *et al.* (2020) is illustrative only. The weighted mean of the five gamma values is 19.74 km s<sup>-1</sup> with an uncertainty of  $\pm 0.88$  km s<sup>-1</sup>.

CI And is in the list by Liška *et al.* (2016a) as a suspected binary. Fernley & Barnes (1997) noted a 76 km s<sup>-1</sup> difference between their gamma velocity and that by Layden (1994) and suggested possible binary motion. The joint uncertainty of the Layden (1994) and Fernley & Barnes (1997) gamma values is 33 km s<sup>-1</sup>, indicating a  $2.30\sigma$  difference. Our new gamma value supports the result of Fernley & Barnes (1997).

We see no evidence of binary motion for this star.

#### 5.5.3. Z CVn

This star was added to our observing list because of variations in the time of maximum light. There are six gamma radial velocities spanning 92 years in the literature which are given in Table 5 and shown in Figure 4. Skarka *et al.* (2018) reanalyzed the radial velocity measures by Joy (1938); we adopted their new gamma value and uncertainty. As noted above the JD for the gamma velocity by G.–C. Liu *et al.* (2020) is illustrative only. The weighted mean of the six gamma values is  $-0.30 \text{ km s}^{-1}$  with an uncertainty of  $\pm 0.66 \text{ km s}^{-1}$ .

Z CVn is in the list by Liška *et al.* (2016a) as a suspected binary. Skarka *et al.* (2018) performed an extensive analysis of the variation in times of maximum light. The timing variations suggest an orbit with a 78.3 year period and an eccentricity of 0.63. However, their analysis of the historical gamma velocities shows no evidence for such an orbit. (We note that preliminary radial velocities from the current work were used in their analysis. Those values are supplanted and extended by the values in Table 3. The conclusions of Skarka *et al.* (2018) are not affected by these minor changes.) The binary orbit predicted periastron passages on JD2427550 and JD2456149, which are in our radial velocity window, with a periastron radial velocity of order 57 km s<sup>-1</sup>. As can be seen in Figure 4, the center–of–mass radial velocities do not support the binary orbit, in agreement with Skarka *et al.* (2018). Moreover, their orbit suggests a minimum mass for the unseen companion to the RR Lyrae of 56.5  $M_{\odot}$ . The only plausible candidate with this mass would be a black hole, which the authors reject. They reject the binary hypothesis for Z CVn.

Given the very large scatter in the gamma values, we see no evidence of binary motion.

#### 5.5.4. DM Cyg

This star was added to our observing list because of disagreement in the gamma results of Layden (1994) and Fernley & Barnes (1997). There are six gamma radial velocities spanning 76 years in the literature which are given in Table 5 and shown in Figure 5. S. Liu *et al.* (2013) published one radial velocity for this star but did not publish a gamma value. We fit a template to this observation, using the ephemerides of Table 2, to obtain the gamma value in Table 5. The weighted mean of the six gamma values is  $-21.79 \text{ km s}^{-1}$  with an uncertainty of  $\pm 0.74 \text{ km s}^{-1}$ .

DM Cyg is in the list by Liška *et al.* (2016a) as a suspected binary. Fernley & Barnes (1997) noted a 94 km s<sup>-1</sup> difference between their gamma velocity and that by Layden (1994) and suggested possible binary motion. The joint uncertainty of the Layden (1994) and Fernley & Barnes (1997) gamma values is 33 km s<sup>-1</sup>, indicating a  $2.85\sigma$  difference. Our new gamma value supports the result of Fernley & Barnes (1997).

Four of the six gamma values are concordant, with the other two discrepant but with large uncertainties. We see no evidence of binary motion for this star.

#### 5.5.5. BK Dra

This star was added to our observing list because of disagreement in the gamma results by Layden (1994) and Fernley & Barnes (1997). There are three gamma radial velocities spanning 27 years in the literature which are given in Table 5 and shown in Figure 6. The weighted mean of the three gamma values is -85.22 km s<sup>-1</sup> with an uncertainty of  $\pm 1.11$  km s<sup>-1</sup>.

We have one anomalous radial velocity for this star. On HJD2457562.85 we obtained a radial velocity of -23.02 km s<sup>-1</sup> with an internal uncertainty of  $\pm 1.45$  km s<sup>-1</sup>. This value is 43 km s<sup>-1</sup> more positive than our well-defined radial velocity curve at that phase (0.73). Despite a thorough examination of the data and reductions, we have not found a

reason for this discrepancy. While we suspect that there is an undetected observational error in this value, we report it for completeness. This datum was excluded from our fit for the gamma radial velocity.

BK Dra is in the list by Liška *et al.* (2016a) as a suspected binary. Fernley & Barnes (1997) noted a 54 km s<sup>-1</sup> difference between their gamma velocity and that by Layden (1994) and suggested possible binary motion. However, the joint uncertainty of the Layden (1994) and Fernley & Barnes (1997) gamma values is 40 km s<sup>-1</sup>, indicating only 237 a  $1.35\sigma$  difference. We do not judge the difference to be significant. Our new gamma value supports the result of 238 Fernley & Barnes (1997). 239

Li et al. (2018) analyzed variations in the time of maximum light over 118 years and proposed a binary period of 240 78.4 years with an eccentricity of 0.70 (their Model 2). In their model, periastron passage was at JD2443717  $\pm$ 378 241 days. As can be seen in Figure 6, this periastron passage is well before the first gamma value we have (10 years prior). 242 The next periastron passage is predicted to be JD2472353 (late 2056). 243

Given the predictions of a highly eccentric orbit and a long period, we cannot confirm the binary nature of BK Dra. The gamma value given here may be used in the future as a baseline for possible radial velocity motion near the next predicted periastron.

#### 5.5.6. RR Gem

This star was added to our observing list because of the suspected binary motion noted by Firmanyuk (1976). There are six gamma velocities spanning 90 years in the literature which are given in Table 5 and shown in Figure 7. As noted above the JD for the gamma velocity by G.-C. Liu et al. (2020) is illustrative only. The weighted mean of the six gamma values is 65.57 km s<sup>-1</sup> with an uncertainty of  $\pm 0.72$  km s<sup>-1</sup>.

RR Gem is in the list by Liška et al. (2016a) as a suspected binary. Firmanyuk (1976) analyzed variations in the time of maximum light over 68 years to estimate an orbital period of 25600 days ( $\sim$ 70 years). He did not publish a date for the hypothetical periastron passage and its radial velocity. However, he noted that the results are unsatisfactory as the sum of the masses for the suspected binary is in the range 100–1000  $M_{\odot}$ .

With the exception of the very uncertain gamma velocity by Joy (1938) and the gamma velocity by G.-C. Liu et al. (2020), the measures cluster reasonably about the mean value. We see no evidence of binary motion for this star.

# 5.5.7. XX Hya

This star was added to our observing list because of disagreement in the gamma results of Fernley & Barnes (1997) and Solano et al. (1997). There are five gamma radial velocities spanning 72 years in the literature which are given in Table 5 and shown in Figure 8. The weighted mean of the five gamma values is  $65.97 \text{ km s}^{-1}$  with an uncertainty of  $\pm 1.10 \text{ km s}^{-1}$ .

Abt (1970) did not list a JD for the single observation going into Jov's (1950) published gamma velocity. We made a rough estimate for the probable observation date near JD2431091. This is done for illustrative purposes only and may be in error by as much as six years.

XX Hya is in the list by Liška et al. (2016a) as a suspected binary based on the disagreement noted above. There is a 63 km s<sup>-1</sup> difference between Fernley & Barnes (1997) and Solano *et al.* (1997). The joint uncertainty of the two gamma values is 40 km s<sup>-1</sup>, 1.6 $\sigma$ . We do not judge the difference to be significant.

Given the very large scatter, and large uncertainties, we see no evidence of binary motion.

#### 5.5.8. SS Leo

This star was added to our observing list because it is well-known to show variation in the time of maximum light. 271 There are nine gamma velocities spanning 81 years in the literature which are given in Table 5 and shown in Figure 9. 272 Fernley et al. (1990) published 63 radial velocities for this star but did not publish a gamma value. We fit those data 273 with both Fourier Series and a Template, using the ephemerides of Table 2, to obtain gamma values and uncertainties. 274 Both methods agreed on the gamma value; the template fit had a much better uncertainty so that result is included in 275 Table 5. As noted above the JD for the gamma velocity by G.-C. Liu et al. (2020) is illustrative only. The weighted 276 mean of the nine gamma values is 161.74 km s<sup>-1</sup> with an uncertainty of  $\pm 0.28$  km s<sup>-1</sup>. 277

SS Leo is in the list by Liška et al. (2016a) as a suspected binary. Liška et al. (2016a) analyzed variations in the 278 time of maximum light over 118 years to propose an orbital period of 110.7 years with an uncertainty near 6 years. 279 According to their Table 3, periastron passage occurred at JD2453240 with an uncertainty near 500 days, which is the 280 only proposed periastron passage in our radial velocity window. Liška et al. (2016a) found an orbital  $K_1$  value for SS 281

6

234 235 236

233

246 247

248

249

250

251

252

253

254

255

256

257

258

259

260

261

262

263

264

265

266

267

268

269

270

244

## AASTEX RR Lyrae Radial Velocities

Leo of 2.73 km s<sup>-1</sup>. Three gamma values (excluding the value of G.-C. Liu *et al.* (2020)) starting 1711 days (0.04 in orbital phase) after predicted periastron passage are suggestive of a gamma deviation  $\geq 3$  km s<sup>-1</sup>.

The uncertainties are too large to definitely confirm binary motion, but the gamma results are certainly suggestive.

## 5.5.9. ST Leo

This star was added to our observing list because Fernley & Barnes (1997) noted disagreement among the gamma values of previous works and theirs. There are seven gamma velocities spanning 82 years in the literature which are given in Table 5 and shown in Figure 10. Rogers (1960) and Woolley & Savage (1971) published gamma values for ST Leo, but no JDs are given. In order to compare their gamma radial velocities in a time sequence with our sample, we have estimated the JDs: 2436204.5 for Rogers (1960), two years prior to publication, and 2438799.5 for Woolley *et al.* (1965), six years prior to publication. The latter date is highly uncertain as it is based on unpublished observations by A. Sandage. We emphasize that this is done for illustrative purposes only as the true JDs are unpublished. When comparing these two gamma radial velocities with the rest of our sample in the discussion below, bear in mind that the illustrative JDs may be in error by several years. The weighted mean of the seven gamma values is 166.08 km s<sup>-1</sup> with an uncertainty of  $\pm 1.13$  km s<sup>-1</sup>.

ST Leo is in the list by Liška *et al.* (2016a) as a suspected binary because of the comments by Fernley & Barnes (1997). The scatter in the historical gamma values is indeed larger than would be expected on the basis of their uncertainties; *e.g.*, compare the values from Rogers (1960), Fernley & Barnes (1997), Chadid *et al.* (2017) and this work. The quoted uncertainties are much smaller than the scatter. This could be a result of underestimated uncertainties rather than binary motion.

The uncertainties are too large to confirm binary motion, but the gamma velocity scatter is suggestive.

## 5.5.10. SZ Leo

This star was added to our observing list because of the large differences between the gamma values of Joy (1938), Hawley & Barnes (1985) and Layden (1994). There are five gamma velocities spanning 83 years in the literature, which are given in Table 5 and shown in Figure 11. As noted above the JD for the gamma velocity by G.-C. Liu *et al.* (2020) is illustrative only. The weighted mean of the five gamma values is 171.01 km s<sup>-1</sup> with an uncertainty of  $\pm 0.73$  km s<sup>-1</sup>.

SZ Leo is not in the list by Liška *et al.* (2016a) as a suspected binary. The scatter in the historical gamma values is larger than would be expected on the basis of their uncertainties; *e.g.*, compare the values from Hawley & Barnes (1985), G.–C. Liu (2020), and this work.

The uncertainties are too large to confirm binary motion.

## 5.5.11. BX Leo

This RRc star was added to our observing list because of disagreement in the gamma results of Fernley & Barnes (1997) and Solano *et al.* (1997). There are three gamma radial velocities spanning 21 years in the literature which are given in Table 5 and shown in Figure 12. The weighted mean of the three gamma values is 10.35 km s<sup>-1</sup> with an uncertainty of  $\pm 0.77$  km s<sup>-1</sup>.

Both the Fourier Series and Template fits to the velocity curve of BX Leo show large scatter,  $\sim 3$  times the internal 317 uncertainties in the individual radial velocities. Monson et al. (2017) noted that, for a non-Blazhko variable, BX 318 Leo was particularly difficult to phase in the light curve. A similar comment was made by Neeley et al. (2019) in 319 attempting to phase the Gaia DR2 photometry. While our radial velocity observations only cover a time interval of 320 212 days, if the scatter in them is due to a close companion, we should see evidence of that in the residuals. We looked 321 for such evidence by examining both the Fourier Series residuals and the Template residuals as a function of time. In 322 both cases the residuals show no trend. This suggests an origin of the phasing problem in BX Leo itself. We suggest 323 that this star would be a good candidate for an intense photometric campaign. 324

BX Leo is in the list by Liška *et al.* (2016a) as a suspected binary based on the gamma discrepancy noted above. The difference between the Fernley & Barnes (1997) and Solano *et al.* (1997) gamma values is 37 km s<sup>-1</sup> with a joint uncertainty of 18 km s<sup>-1</sup>, indicating a  $1.88\sigma$  difference. We judge this to be insignificant. Our new gamma value lies between these two values.

Given the uncertainties we see no evidence of binary motion for this star.

330

329

282

283

284

285

286

287

288

289

290

291

292

293

294

295

301

302

311

312

313

314

315

We have a single observation of TT Lyn, inadvertently made as part of this program, that we include here. There are eight gamma radial velocities spanning 49 years in the literature, which are given in Table 5 and shown in Figure 13. Layden (1994) published two radial velocities of TT Lyn but did not compute a gamma value. We fit a template to his observations, using the ephemerides of Table 2, to obtain a gamma value and uncertainty. The gamma velocity JD by G.–C. Liu *et al.* (2020) is illustrative only. The weighted mean of the eight gamma values is -62.87 km s<sup>-1</sup> with an uncertainty of  $\pm 1.09$  km s<sup>-1</sup>.

TT Lyn is not in the list by Liška *et al.* (2016a) as a suspected binary. The scatter in the historical gamma values is consistent with the uncertainties except for two values. Compared to their uncertainties, the Layden (1994) value is too high by 12 km s<sup>-1</sup>, and that by G.–C. Liu *et al.* (2020) is too low by -24 km s<sup>-1</sup>s. Quite likely our template fit to the two Layden (1994) radial velocities gave too small an uncertainty as the individual radial velocities have uncertainties of 22 km s<sup>-1</sup> and 29 km s<sup>-1</sup>.

The gamma velocity measures cluster reasonably about the mean value, with those two exceptions. We see no evidence of binary motion for this star.

## 5.5.13. CN Lyr

This star was added to our observing list because of disagreement in the gamma results of Layden (1994) and Fernley & Barnes (1997). There are five gamma radial velocities spanning 24 years in the literature which are given in Table 5 and shown in Figure 14. S. Liu *et al.* (2013) published two radial velocities for this star but did not publish a gamma value. We fit a template to these observations, using the ephemerides of Table 2, to obtain the gamma value and uncertainty in Table 5. The weighted mean of the five gamma values is 23.64 km s<sup>-1</sup> with an uncertainty of  $\pm 0.21$  km s<sup>-1</sup>.

CN Lyr is in the list by Liška *et al.* (2016a) as a suspected binary. Fernley & Barnes (1997) noted a 40 km s<sup>-1</sup> difference between their gamma velocity and that by Layden (1994) and suggested possible binary motion. The joint uncertainty of the Layden (1994) and Fernley & Barnes (1997) gamma values is 33 km s<sup>-1</sup>, indicating a  $1.21\sigma$  difference. We judge this difference to be insignificant. Our new gamma value supports the result of Fernley & Barnes (1997).

We see no evidence of binary motion for this star.

# 5.5.14. AO Peg

This star was added to our observing list because of disagreement among the gamma results by Joy (1950), Layden (1994) and Jeffery *et al.* (2007). There are six gamma radial velocities spanning 67 years in the literature which are given in Table 5 and shown in Figure 15. Layden (1994) and S. Liu *et al.* (2013) each published two radial velocities for this star but did not publish gamma values. We fit templates to these observations, using the ephemerides of Table 2, to obtain the gamma values and uncertainties in Table 5. The JD for the gamma velocity by G.–C. Liu *et al.* (2020) is illustrative only. The weighted mean of the six gamma values is -269.25 km s<sup>-1</sup> with an uncertainty of  $\pm 0.11$  km s<sup>-1</sup>.

AO Peg is not in the list by Liška *et al.* (2016a) as a suspected binary. The deviations of the Layden (1994) and G.-C. Liu *et al.* (2020) values from the other four are suggestive but not conclusive of binary motion.

## 5.5.15. TU Per

This star was added to our observing list because of the large differences between the gamma values of Joy (1938) and Jeffery *et al.* (2007). There are five gamma radial velocities spanning 91 years in the literature, which are given in Table 5 and shown in Figure 16. Hawley & Barnes (1985) published one radial velocity of TU Per to which we fit a template, using the ephemerides of Table 2, to obtain the gamma velocity given in Table 5. For its uncertainty we estimated  $\pm 10$  km s<sup>-1</sup> based on the uncertainty quoted by Hawley & Barnes (1985). The JD for the gamma velocity by G.-C. Liu *et al.* (2020) is illustrative only. The weighted mean of the five gamma values is -313.86 km s<sup>-1</sup> with an uncertainty of  $\pm 0.52$  km s<sup>-1</sup>.

TU Per is not in the list by Liška *et al.* (2016a) as a suspected binary. At face value the distribution of gamma values suggests a long-term linear trend. However, the gamma value published by Joy (1938), while far from the mean of the other four values, is only  $1.8\sigma$  deviant, which we judge to be insignificant.

The gamma measures cluster reasonably about the mean value. We see no evidence of binary motion, but we suggest future monitoring of TU Per in gamma velocity to determine the reality (or not) of the long-term trend.

## AASTEX RR Lyrae Radial Velocities

#### 5.5.16. U Tri

This star was added to our observing list because of disagreement in the gamma results of Layden (1994) and Jeffery *et al.* (2007). There are four gamma radial velocities spanning 76 years in the literature which are given in Table 5 and shown in Figure 17. The weighted mean of the four gamma values is -37.86 km s<sup>-1</sup> with an uncertainty of  $\pm 0.76$  km s<sup>-1</sup>.

U Tri is not in the list by Liška *et al.* (2016a) as a suspected binary. We note a 93 km s<sup>-1</sup> difference between Layden (1994) and Jeffery *et al.* (2007). The joint uncertainty of the Layden (1994) and Jeffery *et al.* (2007) gamma values is 31 km s<sup>-1</sup>, indicating a  $3\sigma$  difference. Our new gamma value supports the result of Jeffery *et al.* (2007).

Given the paucity of gamma velocities and the large uncertainties of the pre-1995 measures, we see no evidence of binary motion.

#### 5.5.17. RV UMa

This star was added to our observing list because it is well-known to show variation in the time of maximum light. There are six gamma radial velocities spanning 95 years in the literature which are given in Table 5 and shown in Figure 18. Fernley *et al.* (1993) published five radial velocities for this star but did not publish a gamma value. We fit a template to these observations, using the ephemerides of Table 2, to obtain the gamma value and uncertainty in Table 5. The weighted mean of the six gamma values is -187.67 km s<sup>-1</sup> with an uncertainty of  $\pm 0.43$  km s<sup>-1</sup>.

RV UMa is in the list by Liška *et al.* (2016a) as a suspected binary. Liška *et al.* (2016a) analyzed variations in the time of maximum light over 115 years to propose an orbital period of 66.9 years. According to their Table 3, periastron passage occurred at JD2449520 with an uncertainty near 550 days, which is in our radial velocity window as is the previous periastron passage. There are two gamma values approximately 0.06 in orbital phase preceding the later predicted periastron passage; those by Layden (1994) and Fernley *et al.* (1993). The Layden value is too uncertain to be useful in this context, and the Fernley *et al.* value, while having a very low uncertainty, is sensibly the same as our new value, also with a very low uncertainty, obtained at orbital phase 0.32. Liška *et al.* (2016a) determined an orbital  $K_1$  value for RV UMa of 2.24 km s<sup>-1</sup>, which we should have seen given the uncertainties of the two gamma values.

The gamma measures cluster reasonably about the mean value. Given the uncertainties we do not detect evidence of binary motion for this star.

#### 5.5.18. TU UMa

This star was added to our observing list because it is well-known as a probable binary. There are eleven gamma velocities spanning 84 years in the literature, which are given in Table 5 and shown in Figure 19. Preston & Paczynski (1964) published twelve radial velocities to which we fit a template, using the ephemerides of Table 2, to obtain the gamma velocity and uncertainty given in Table 5. Britavskiy *et al.* (2018) computed gamma velocities using two methods; we have taken the mean of those two values for Table 5. The weighted mean of the eleven gamma values is 93.75 km s<sup>-1</sup> with an uncertainty of  $\pm 0.16$  km s<sup>-1</sup>.

TU UMa is in the list by Liška *et al.* (2016a) as a suspected binary. Liška *et al.* (2016b) analyzed variations in the time of maximum light over  $\sim 100$  years to propose an orbital period of 23.30 years with an uncertainty of 0.06 years. According to their Table 3, Model 1, periastron passage occurred at JD2447092 with an uncertainty near 40 days, which is in our radial velocity window, as are several adjacent periastron passages. These are marked in Figure 19 at the predicted minimum radial velocity.

The Liška et al. (2016b) analysis contained the same set of gamma velocities as in our Table 5, except for the recent values from Britavskiy et al. (2018) and ourselves. While the scatter in the gamma velocities is large (only seven of their fifteen gamma velocities have one sigma uncertainties that lie on the predicted orbit), they concluded that the radial velocity observations support the binary orbit. The new results by Britavskiy et al. (2018) and ourselves are at orbital phases 0.92 and 0.14, respectively. At these phases the binary orbit predicts gamma velocities  $\sim 89$  km s<sup>-1</sup> and  $\sim 92 \text{ km s}^{-1}$ , respectively. The Britavskiy *et al.* (2018) gamma velocity is 14 km s<sup>-1</sup> ±2 km s<sup>-1</sup> high and our value is 2 km s<sup>-1</sup>  $\pm 0.1$  km s<sup>-1</sup> high, compared to the predicted orbit. These new gamma velocities may help improve the orbit. The binary orbit predicts measurable reflex motion during a periastron passage that is only  $\sim 0.2$  in orbital phase wide (1703 days) which makes confirmation of periastron passage difficult by historical radial velocity measures. The next opportunity for a concerted radial velocity campaign on TU UMa does not occur until mid-2034. 

Kervella *et al.* (2019a) repeated the Liška *et al.* (2016b) analysis, adding proper motion anomalies from the HIPPARCOS catalog and Gaia DR2 data. They determined several orbital parameters additional to the Liška *et al.* 

430

431

432

433

434

435

436

437

438

439

440

441

442

443

444

445

446

447

448

449

450

451

452

453

454

455

456

457

458

459

460

461

462

463

464

465

466

467

468

469

470

471

472

473

479

#### BARNES ET AL.

(2016b) parameters and concluded that the probable mass of the unseen component is  $1.98\pm0.33 M_{\odot}$ . As they note, the mass is high for an unseen component, implying either a massive white dwarf or a neutron star.

The gamma velocity measures in Figure 19 are suggestive of binary motion but do not confirm it in our opinion. However, the strengths of the Liška *et al.* (2016b) and Kervella *et al.* (2019a) analyses are persuasive.

#### 5.5.19. AV Vir

This star was added to our observing list because of the large differences among the gamma results by Joy (1950), Hawley & Barnes (1985) and Layden (1994). There are four gamma radial velocities spanning 67 years in the literature which are given in Table 5 and shown in Figure 20. The weighted mean of the four gamma values is -151.43 km s<sup>-1</sup> with an uncertainty of  $\pm 0.65$  km s<sup>-1</sup>.

AV Vir is not in the list by Liška *et al.* (2016a) as a suspected binary. We see no evidence of binary motion for this star.

## 5.5.20. $H\gamma$ emission

Some RR Lyrae variables are known to show hydrogen in emission during the rising branch of the light curve. This is attributed to propagation of a shock front through the atmosphere: Gillet & Crowe (1988), Chadid *et al.* (2008), Gillet *et al.* (2019).

We examined all of our spectra that were taken in the phase interval 0.80–1.00 for  $H\gamma$  emission. BK And, TT Lyn, and TU Per were not observed at these phases. Only SS Leo and TU UMa showed evidence of emission.

SS Leo showed blue–shifted  $H\gamma$  emission at phase 0.94; the only observation in the phase window.

TU UMa showed strong blue-shifted  $H\gamma$  emission in four spectra at phases (0.960), (0.933, 0.997), and (0.932). (The parentheses group phases in the same pulsation cycle together.) Very weak  $H\gamma$  emission was possibly present at phases 0.000 (the same cycle as phase 0.960 above) and 0.037 (the same cycle as 0.933 and 0.997 above). No  $H\gamma$ emission was seen in two spectra at phases 0.893 (the same cycle as 0.933 and 0.997) and 0.995 (a fourth cycle). The presence of emission at phase 0.997 and its absence at phase 0.995 in a different pulsation cycle indicates that the shock behavior changes from cycle to cycle. In Figure 21 we show the emission feature for the spectrum taken at phase 0.933.

In visual inspection we did not see line–doubling in SS Leo and TU UMa near the phases of  $H\gamma$  emission. Likewise, none of the FXCOR cross-correlation functions at phases near the emission showed evidence of line-doubling.

Extending our analysis to  $H\gamma$  emission is well beyond the intent of this paper. We comment that we did not see it in most of our sample and did see it in two stars as an aid to other researchers. Any researcher wishing to use these spectra in an analysis is welcome to contact us for them.

## 6. CONCLUSIONS

We have presented 272 new radial velocities for a set of 19 RR Lyrae suspected of being members of binaries. Most of our radial velocity curves cover complete pulsation cycles. Center–of–mass velocities were determined for each star using Fourier Series and Template fits to the velocities. The new center–of–mass velocities have uncertainties from  $\pm 0.16$  km s<sup>-1</sup> to  $\pm 2.5$  km s<sup>-1</sup>, with a mean uncertainty of  $\pm 0.92$  km s<sup>-1</sup>. These uncertainties are sufficient to detect binary motion should the observations be taken near periastron passage in an elliptical orbit.

We combined our new center-of-mass velocities with values from the literature to look for deviations from the mean center-of-mass velocity of each star. Fifteen RR Lyrae show no evidence of binary motion (BK And, CI And, Z CVn, DM Cyg, BK Dra, RR Gem, XX Hya, SZ Leo, BX Leo, TT Lyn, CN Lyr, TU Per, U Tri, RV UMa, and AV Vir). In most cases this conclusion is reached due to the sporadic sampling of the center-of-mass velocities over time. Nonetheless we are able to reject most assertions in the literature that large differences in historical gamma velocities for these stars suggest binary motion.

Three RR Lyrae show suspicious variation in the center–of–mass velocities that may indicate binary motion but do not prove it (SS Leo, ST Leo, and AO Peg). These stars are worthy of additional radial velocity measures.

TU UMa was observed by us near a predicted periastron passage (at 0.14 in orbital phase) but the absence of additional center-of-mass velocities near periastron make the binary detection, based on radial velocities, uncertain. Other analyses using periodic variation in the epoch of maximum light and proper motion anomalies strongly suggest binary motion. There is a predicted periastron passage for TU UMa in mid-2034 that should be the subject of a concerted radial velocity campaign.

Two stars showed H $\gamma$  emission in the phase window 0.9–1.0 as discussed above: SS Leo and TU UMa.

# $AAST_{EX} RR$ Lyrae Radial Velocities

The RRc star BX Leo showed excessive scatter in its radial velocity curve, which was also noted by other authors for the photometric light curves. We searched for evidence of radial velocity variation due to a short period binary in our 212 day observing window and found none. We suggest that the excessive scatter is intrinsic to the star.

## ACKNOWLEDGMENTS

We thank Dr. Konstanze Zwintz for reduction of the 2.7m telescope observations of AV Vir. Drs. George Preston and Chris Sneden provided unpublished JDs for SS Leo and ST Leo. TGB thanks Dr. John Kuehne for help in getting important software operating on his computer. Many thanks to Ms. Lydia Fletcher for copying two, critical research papers in the UT Austin libraries during Covid19 closure of the university. We thank an anonymous referee for recommendations that improved this paper.

483 Facilities: Struve, Smith

484	Abt, H. 1970, ApJS, 19, 387.	531	Liška, J., Skarka, M., Mikulášek et al. 2016b, A&A, 589,
485	Abt, H. 1973, ApJS, 26, 365.	532	A94.
486	Barnes, T. G., Moffett, T. J., Hawley, S. L. et al. 1988,	533	Liu, GC., Huang, HW., Xiang, MS. et al. 2020, ApJS,
487	ApJS, 67, 403.	534	247,68.
488	Britavskiy, N., Pancino, E., Tsymbal, V. et al. 2018,	535	Liu, S., Zhao, G., Chen, YQ. et al. 2013, Res. Astron.
489	MNRAS, 474, 3344.	536	Astrophys., 13, 1307.
490	Carrillo, D., Burki, G., Mayor, M. et al. 1995, A&AS, 113,	537	Liu, T. 1991, PASP, 103, 205.
491	483.	538	Liu, T. & Janes, K. A. 1989, ApJS, 69, 593.
492	Chadid, M., Sneden, C. & Preston, G. W. 2017, ApJ, 835,	539	Maintz, G. 2005, A&A, 381, 384.
493	187.	540	McCarthy, J. K., Sandiford, B. A., Boyd, D. et al. 1993,
494	Chadid, M., Vernin, J., & Gillet, D. 2008, A&A, 491, 537.	541	PASP, 105, 881.
495	Chauvenet, W. 1864, A Manual of Spherical and Practical	542	Monson, A. J., Beaton, R. L., Scowcroft, V. et al. 2017, AJ,
496	Astronomy, Volume 2, 2nd Edition (Philadelphia:	543	153, 96.
497	Lippincott).	544	Neeley, J. R., Marengo, M., Freedman, W. L. et al. 2019,
498	Derekas, A., Kiss, L. L., Udalski, A., et al. 2004, MNRAS,	545	MNRAS, 490, 4254.
499	354, 821.	546	Payne–Gaposhkin, C. 1954, AnnHarvard, 113, 151.
500	Firmanyuk, B. N. 1976, IBVS, No. 1152.	547	Pietrzyński, G., Thompson, I. B., Gieren, W. et al. 2012, Nature 484.75
501	Fernley, J. A. & Barnes, T. G., 1997, A&A, 125, 313.	548	Nature, 484,75. Pojmanski, G. 2002, Acta Astronomica, 52, 397.
502	Fernley, J. A., Skillen, I. & Burki, G. 1993, A&AS, 97, 815	549	Preston, G. W. & Pacznski, B. 1964, ApJ, 140, 181.
503	Fernley, J. A., Skillen, I., Jameson, R. F. <i>et al.</i> 1990,	551	Preston, G. W. & Spinrad, H. 1967, ApJ, 147, 1025.
503	MNRAS, 247, 287.	551	Preston, G. W., Spinrad, H. & Varsavsky, C. M. 1961, ApJ,
505	Gillet, D. & Crowe, R. A. 1988, A&A, 199, 242.	552	133, 484.
	Gillet, D., Mauclaire, B., Lemoult, T., <i>et al.</i> 2019, A&A,	554	Rogers, A. W. 1960, Obs. Mag., 80, 220
506 507	623, A109.	555	Saha, A. & White, R. E. 1990, PASP, 102, 148.
	Hajdu, G. 2019, A.S.P. Conf. Ser. 529, RR Lyrae/Cepheid		Samus', N. N., Kazarovets, E. V., Durlevich, O. V. et al.
508 509	2019: Frontiers of Classical Pulsators – Theory and	557	2017, Astron. Rep., 61, 80.
510	Observations, (eds. K. Kinemuchi, C. Lovekin, H.	558	Skarka, M., Liška, J., Dřevěný R. et al. 2018, MNRAS, 474,
510	Neilson, & K. Vivas (San Francisco: ASP)), 297.	559	824.
512	Hawley, S. L. & Barnes, T. G. 1985, PASP, 97, 551.	560	Sódor, Á., Skarka, M., Liška, J. et al. 2017, MNRAS, 465,
	Hemenway, M. K. 1975, AJ, 80, 199.	561	L1.
513	Jeffery, E. J., Barnes, T. G., Skillen, I. <i>et al.</i> 2007, ApJS,	562	Solano, E., Garrido, R., Fernley, J. et al. 1997, A&A, 125,
514 515	171, 512.	563	321.
	Jones, R. E., Carney, B. W., & Latham, D. W. 1988, ApJ,	564	Szeidl, B., Olah, K., & Mizser, A. 1986, Comm. Konkoly
516	326, 312.	565	Obs., No. 89.
517	Joy, A. H. 1938, PASP, 50, 302.	566	Taylor, J. R. 1997, Introduction to Error Analysis, 2nd
518	Joy, A. H. 1950, PASP, 62, 60.	567	Edition (Sausalito, CA: University Science Books).
519	Joy, A. H. 1955, PASP, 67, 420.	568	Tody, D. 1993, A.S.P. Conf. Ser. 52, Astronomical Data
520	Kervella, P., Gallenne, A., Evans, N. R. <i>et al.</i> 2019a, A&A	569	Analysis Software and Systems II, (ed. R. J. Hanisch, R.
521	623, A116.		J. V. Brissenden, & J. Barnes (San Francisco: ASP)),
522	Kervella, P., Gallenne, A., Evans, N. R. <i>et al.</i> 2019b, A&A	571	
523			Tull, R. G., MacQeen, P. J., Sneden, C. <i>et al.</i> 1995, PASP, 107, 971
524	623, A117. Layden, A. C. 1994, AJ, 108, 1016.	573	107,251. Wede R. A. Dopley, J. Fried R. <i>et al.</i> 1999, A.J. 118
525		574	Wade, R. A., Donley, J., Fried, R. <i>et al.</i> 1999, AJ, 118, 2442.
526	Le Borgne, J. F., Paschke, A., Vandenbroere, J. et al. 2007		2442. Wils, P., Lloyd, C. & Bernhard, K. 2006, MNRAS, 368,
527	A&A, 476, 307.	576 577	1757.
528	Li, LJ., Qian, SB., & Zhu, LY. 2018, ApJ, 863,151.		Woolley, R. & Aly, K. 1966, Roy. Obs. Bull., 114, 259.
529	Liška, J., Skarka, M., Zejda, M. <i>et al.</i> 2016a, MNRAS, 459	, 578 579	Woolley, R. & Savage, A. 1971, Roy. Obs. Bull., 174, 255.
530	4360.		,, ,,,,,,

# $\mathrm{AAST}_{\!E\!X}$ RR Lyrae Radial Velocities

Star	RA	Dec	V	Spectral	Radial Velocity
	(2000)	(2000)	(mag)	Class	$({\rm km~s^{-1}})$
HD22879	03:40:22	-03:13:01	6.68	F9 V	120.2
HD65934	08:02:11	+26:38:16	7.70	G8 III	35.8
HD102870	11:50:42	+01:45:53	3.59	F8 V	4.3
HD136202	15:19:19	$+01{:}45{:}55$	5.04	F8 III $-IV$	54.3
HD154417	17:05:17	+00:42:09	6.00	F9 V	-16.8
HD187691	19:51:02	+10:24:57	5.12	F8 V	0.0
HD222368	23:39:57	+05:37:35	4.13	F7 V	5.6

 Table 1. Adopted Radial Velocity Standard Stars

 Table 2. Observed RR Lyrae Stars

Star	RA	Dec	V mag	HJD-2400000	Period	Source	Integration Time
	(2000)	(2000)	(mag)	$(\max light)$	(days)		(seconds)
CI And	01:55:08.3	+43:45:56	11.76 - 12.66	52695.3060	0.484728	Maintz (2005)	1250
U Tri	01:55:31.4	+33:46:08	11.88 - 13.20	51952.2760	0.447253	Maintz (2005)	1150
TU Per	03:09:04.8	+53:11:36	11.94 - 13.05	52991.3060	0.60707490	Maintz (2005)	1550
$\operatorname{RR}$ Gem	07:21:33.5	+30:52:59	10.62 - 11.99	56750.485	0.39729	Monson et al. (2017)	1020
TT Lyn	09:03:07.8	+44:35:08	9.42 - 10.21	56750.790	0.597434355	Monson et al. (2017)	1500
XX Hya	09:09:49.5	-15:35:59	11.24 - 12.49	39832.0110	0.50776718	Maintz (2005)	1300
SZ Leo	11:01:36.8	+08:09:56	11.91 – 12.79	53107.4110	0.53406125	Maintz (2005)	1380
TU UMa	11:29:48.5	+30:04:02	9.26 - 10.24	56570.033	0.5576587	Monson et al. (2017)	1445
SS Leo	11:33:54.5	-00:02:00	10.38 - 11.56	53050.5650	0.626335	Maintz (2005)	1500, 1600, 1620
BX Leo	11:38:02.1	+16:32:36	11.00 - 11.70	56750.782	0.362755	Monson $et al.$ (2017)	940
ST Leo	11:38:32.7	+10:33:42	10.74 – 12.02	52754.3868	0.47799	Maintz (2005)	1230
$Z \ CVn$	12:49:45.4	+43:46:26	11.46 - 12.36	56048.3301	0.6539498	Skarka et al. (2018), $eq(1)$	1690
AV Vir	13:20:11.6	+09:11:16	11.42 - 12.16	52730.3780	0.656904	Maintz (2005)	1700
RV UMa	13:33:18.1	+53:59:15	9.81 - 11.30	56750.455	0.46806	Monson <i>et al.</i> $(2017)$	1600, 1690
CN Lyr	18:41:15.9	+28:43:21	11.07 - 11.76	36079.3242	0.41138276	Le Borgne $et al.$ (2007)	1000, 1060, 1065
BK Dra	19:18:20.7	+66:24:48	10.59 - 11.87	52721.6031	0.592076	Maintz $(2005)$	1500
DM Cyg	21:21:11.5	+32:11:29	10.93 - 11.99	53201.5570	0.41986	Maintz (2005)	1080
AO Peg	21:27:03.4	+18:35:57	11.83 - 13.34	52876.5130	0.54724252	Maintz $(2005)$	$1090,\!1400,\!1410$
BK And	23:35:06.0	+41:06:11	12.40 - 13.43	53354.3502	0.4215985	Maintz $(2005)$	1090

 Table 3. Radial Velocities of RR Lyraes

Star	HJD-2450000	Phase	$V_r$	Sigma
		(cycles)	$(\rm km\ s^{-1})$	$(\rm km\ s^{-1})$
BK And	6909.81120	0.287	-25.782	0.443
	6909.85438	0.389	-15.758	0.543
	6909.89552	0.487	-8.057	0.515
	6909.94082	0.594	1.250	1.251
	6910.80037	0.633	0.505	0.803
	6911.87746	0.188	-37.293	1.035
	7408.58745	0.346	-17.337	1.017
	7410.56754	0.043	-21.932	1.654
	7410.60185	0.124	-40.909	1.601
	7559.90291	0.255	-32.017	1.288
	7562.87878	0.314	-24.541	0.605
CI And	6909.91591	0.794	45.224	1.427
	6909.95995	0.884	-1.422	4.122
	6910.94653	0.920	-14.619	1.112
	7408.61181	0.610	40.702	1.573
	7409.60675	0.662	38.312	0.900
	7410.62696	0.767	46.295	1.189
	7410.67381	0.863	5.6990	3.876
	7410.69134	0.900	-11.837	2.010
	7410.70868	0.935	-19.218	1.332
	7410.72594	0.971	-16.788	1.720
	7411.66242	0.903	-17.093	1.356
$Z \ CVn$	7087.73866	0.432	5.596	1.496
	7087.82010	0.556	14.071	2.283
	7087.90562	0.687	17.551	2.064
	7091.85886	0.732	17.204	1.786
	7091.94005	0.856	10.689	1.120
	7092.71613	0.043	-25.433	1.048
	7176.66366	0.413	2.280	1.310
	7177.65444	0.928	-13.137	4.112
	7177.74755	0.071	-15.518	1.910
	7408.98030	0.665	14.456	4.460
	7409.00708	0.706	20.755	6.781
	7409.90927	0.085	-26.200	0.873
	7409.93213	0.120	-20.569	1.231
	7409.95502	0.155	-19.186	1.615
	7410.00845	0.237	-9.861	0.681
	7412.91745	0.685	13.795	2.232
	7412.99828	0.809	18.402	2.402
DM Cyg	6909.63969	0.712	-5.337	0.278
	6909.68283	0.815	1.870	0.294
	6909.72777	0.922	6.666	0.644
	6909.77612	0.037	-49.487	1.023
	6909.83480	0.177	-49.668	0.548
	6909.87379	0.270	-37.518	0.472
	6910.71026	0.262	-41.224	0.331
	6910.77678	0.420	-25.609	0.377
	6910.83009	0.547	-14.995	0.668
	6911.79925	0.856	2.922	0.482
	6911.85920	0.999	-11.241	2.636
BK Dra	6910.63567	0.160	-114.069	1.152
		0.100		1.104

Table 3 continued on next page

# $\operatorname{AAST}_{\!E\!X}$ RR Lyrae Radial Velocities

Table 3 (continued)

Star	HJD-2450000	Dhaaa	V	C:
Star	HJD-2450000	Phase	$V_r$	Sigma
		(cycles)	$(\mathrm{km} \mathrm{s}^{-1})$	$(\mathrm{km \ s^{-1}})$
	6911.61313	0.811	-64.779	1.599
	6911.66566	0.900	-59.485	1.254
	6911.82004	0.161	-112.254	1.528
	7091.01239	0.812	-66.723	1.392
	7092.00312	0.485	-81.411	0.53
	7176.78265	0.675	-65.473	1.662
	7177.81018	0.411	-83.188	1.51
	7559.76185	0.516	-76.810	1.652
	7559.85668	0.677	-65.022	3.773
	7560.76590	0.212	-100.154	1.684
	7560.86405	0.378	-83.084	0.924
	7560.91625	0.466	-74.300	1.040
	7561.92392	0.168	-111.471	1.478
	7562.84822	0.729	-23.021	1.450
	7563.76773	0.282	-86.846	0.884
$\operatorname{RR}\operatorname{Gem}$	7088.64054	0.155	46.636	0.653
	7088.71499	0.343	64.778	0.593
	7088.81251	0.588	82.436	0.500
	7090.74639	0.456	68.287	0.470
	7408.75391	0.898	90.765	1.620
	7409.70125	0.282	56.954	0.21
	7409.71650	0.321	60.812	0.254
	7409.73241	0.361	65.182	0.296
	7409.82417	0.592	82.099	0.416
	7410.78104	0.000	22.819	1.919
	7410.79634	0.039	28.652	2.154
	7410.81476	0.085	34.977	0.995
	7410.82981	0.123	40.105	0.812
	7411.72964	0.388	66.338	0.263
	7411.74705	0.432	72.310	0.236
	7411.76195	0.469	75.276	0.588
	7412.73836	0.927	56.069	1.083
	7412.75333	0.965	33.374	0.939
	7412.76832	0.002	30.391	0.80
XX Hya	7087.64667	0.362	70.830	0.946
	7087.70741	0.481	82.389	1.957
	7087.79318	0.650	92.007	0.86'
	7088.69483	0.426	72.857	1.12
	7092.63774	0.191	49.805	2.493
	7408.77486	0.794	78.717	$2.25^{\circ}$
	7408.89992	0.040	46.429	4.088
	7408.91740	0.074	45.157	4.444
	7408.93559	0.110	50.644	7.78
	7409.75623	0.726	94.908	1.375
	7409.86736	0.945	40.797	5.409
	7409.88601	0.982	24.537	3.663
	7412.78766	0.696	93.251	2.352
	7412.80706	0.735	90.117	1.904
	7412.82631	0.772	89.560	2.214
SS Leo	7177.71237	0.361	161.572	$0.91^{\circ}$
	7410.85218	0.590	182.033	1.078
	7410.87022	0.618	184.030	0.554
	7412.84834	0.777	184.454	2.348

 ${\bf Table \ 3} \ continued \ on \ next \ page$ 

Table 3 (continued)

Star	HJD-2450000	Phase	$V_r$	Sigma
		(cycles)	$(\mathrm{km}~\mathrm{s}^{-1})$	$(\mathrm{km}~\mathrm{s}^{-1})$
	7413.02547	0.059	133.983	1.541
	7559.63506	0.135	140.159	1.813
	7560.65452	0.762	191.962	0.880
	7561.66039	0.368	164.070	1.064
	7562.64742	0.944	145.538	2.616
	7563.63426	0.057	170.456	0.805
ST Leo	7088.76504	0.927	131.562	2.899
	7090.71179	0.999	132.816	0.920
	7090.96678	0.533	189.935	1.115
	7091.81267	0.303	161.929	0.742
	7091.98259	0.658	195.094	0.853
	7092.68701	0.132	150.695	1.034
	7176.68903	0.872	105.257	1.662
	7408.95713	0.799	195.327	2.284
	7410.89224	0.847	145.787	1.758
	7410.91249	0.889	132.433	2.357
	7410.92971	0.925	132.761	2.036
	7411.97548	0.113	144.366	1.695
	7412.95662	0.166	157.236	0.753
SZ Leo	7091.83458	0.612	172.161	0.817
	7091.91582	0.764	191.833	1.407
	7092.66430	0.165	164.103	2.263
	7092.76717	0.358	146.939	1.971
	7092.83485	0.485	160.733	1.080
	7176.71061	0.537	170.193	1.165
	7177.62628	0.252	150.505	13.893
	7408.80406	0.119	175.220	4.696
	7409.78042	0.948	186.751	1.677
	7409.79859	0.982	179.945	2.633
	7411.85812	0.838	193.081	4.201
	7411.87723	0.874	195.368	4.002
BX Leo	7091.89565	0.342	9.983	0.736
	7091.96354	0.529	20.096	1.487
	7092.74639	0.687	17.380	1.667
	7092.81273	0.870	12.828	1.952
	7092.85461	0.985	-4.374	1.757
	7092.90762	0.131	-0.608	0.917
	7176.73147	0.207	-0.297	1.130
	7409.84477	0.826	-1.108	1.207
	7410.99689	0.002	0.322	1.349
	7411.01496	0.052	2.010	0.962
	7412.87002	0.166	5.972	1.649
	7412.88389	0.204	7.637	1.797
	7412.89774	0.242	12.620	1.492
	7412.93947	0.357	15.305	1.737
	7412.97588	0.458	20.063	1.915
	7562.67039	0.118	-1.252	0.823
	7563.66716	0.865	0.428	2.743
TT Lyn	6732.70866	0.735	-46.223	0.763
CN Lyr	6730.99650	0.627	38.301	0.483
	6909.66044	0.928	6.664	0.420
	6909.70298	0.031	-1.092	0.368
	6909.75345	0.154	8.473	0.325

 ${\bf Table} \ {\bf 3} \ continued \ on \ next \ page$ 

# $\operatorname{AAST}_{\!E\!X}$ RR Lyrae Radial Velocities

Table 3 (continued)

$\operatorname{Star}$	HJD-2450000	Phase	$V_r$	Sigma
		(cycles)	$(\rm km\ s^{-1})$	$({\rm km~s^{-1}})$
	6910.61458	0.247	14.318	0.341
	6910.66036	0.358	22.933	0.261
	6910.72864	0.524	33.791	0.285
	6911.69205	0.866	32.765	0.576
	6911.75190	0.012	-1.294	0.521
	7176.96714	0.704	42.987	0.327
	7177.86767	0.893	18.719	0.807
AO Peg	6910.68824	0.823	-247.488	1.407
	6911.64449	0.571	-255.952	1.003
	6911.71592	0.701	-252.748	1.305
	6911.77955	0.818	-249.870	1.145
	7176.85660	0.204	-292.403	1.652
	7176.91219	0.306	-281.671	0.815
	7176.94290	0.362	-275.285	0.758
	7177.88558	0.085	-295.486	7.554
	7559.88541	0.130	-299.044	1.585
	7560.89291	0.971	-287.820	5.209
	7561.90017	0.811	-253.902	1.444
	7562.82759	0.506	-253.788	1.096
	7563.82565	0.330	-277.947	1.089
TU Per	8389.92886	0.845	-305.449	20.454
	8390.87634	0.406	-302.519	1.063
	8390.93646	0.505	-295.081	1.712
U Tri	6910.97892	0.020	-67.922	1.575
	6911.89736	0.073	-62.493	0.878
	7409.62961	0.939	-73.453	2.286
	7409.64790	0.979	-73.178	2.265
	7409.66639	0.021	-67.852	1.883
	7410.62961	0.174	-41.338	0.533
	7410.75155	0.447	-19.139	0.619
	7411.60920	0.365	-32.171	0.498
	7411.63219	0.416	-27.878	1.086
	7411.68328	0.530	-20.193	0.200
	7411.70113	0.570	-17.952	2.106
RV UMa	7176.82601	0.932	-191.107	4.308
	7176.88234	0.053	-215.030	2.327
	7177.68019	0.757	-170.711	0.893
	7177.83918	0.097	-207.280	1.342
	7409.03257	0.037	-208.552	2.036
	7410.03334	0.175	-203.302	0.509
	7559.72844	0.995	-212.169	3.244
	7560.72690	0.128	-211.178	1.084
	7561.72147	0.253	-200.443	0.567
	7562.73181	0.412	-186.800	0.776
	7563.72178	0.527	-178.679	0.543
TU UMa	6727.70422	0.960	72.460	1.118
	6727.72674	0.000	59.546	0.681
	6727.75031	0.042	59.482	1.315
	6727.77232	0.082	62.713	1.144
	6727.81355	0.156	70.099	1.040
	6727.83397	0.192	74.246	1.044
	6727.85827	0.236	78.348	0.763
	6727.88024	0.275	81.940	0.796

Table 3 continued on next page

Table 3 (continued)

$\operatorname{Star}$	HJD-2450000	Phase	$V_r$	Sigma
		(cycles)	$(\rm km\ s^{-1})$	$({\rm km~s^{-1}})$
	6727.90326	0.317	85.178	1.091
	6727.92389	0.354	91.215	0.634
	6727.94718	0.395	94.446	0.734
	6728.64706	0.650	112.270	0.765
	6728.66834	0.689	114.652	0.452
	6728.69203	0.731	113.543	0.583
	6728.71282	0.768	115.355	0.724
	6728.73799	0.814	118.819	0.693
	6728.76027	0.853	121.011	0.854
	6729.65553	0.459	103.294	0.636
	6729.67593	0.495	106.113	0.665
	6729.70507	0.548	110.822	0.645
	6729.72576	0.585	113.626	0.684
	6729.74587	0.621	116.802	1.002
	6729.76732	0.659	117.818	0.950
	6729.80193	0.721	113.000	0.836
	6729.82691	0.766	113.816	0.510
	6729.84919	0.806	116.342	0.486
	6729.87322	0.849	119.478	0.641
	6729.89742	0.893	119.896	0.997
	6729.92019	0.933	93.539	2.912
	6729.95564	0.997	61.490	1.141
	6729.97776	0.037	59.359	0.560
	6729.99928	0.075	62.363	1.396
	6730.64723	0.237	77.273	0.740
	6730.66868	0.276	81.912	0.569
	6730.69088	0.315	86.302	0.586
	6730.71392	0.357	90.731	0.388
	6730.73419	0.393	94.003	0.350
	6730.75439	0.429	97.074	0.385
	6730.77483	0.466	100.348	0.420
	6730.79585	0.504	103.863	0.409
	6730.83230	0.569	109.607	0.458
	6730.85561	0.611	112.521	0.682
	6730.88421	0.662	114.452	0.856
	6730.90685	0.703	113.878	0.615
	6730.92668	0.738	114.790	0.515
	6730.95985	0.798	114.359	0.931
	6730.97978	0.834	117.274	0.625
	7087.68335	0.478	103.435	0.678
	7087.76975	0.633	114.920	0.729
	7087.85302	0.783	116.884	0.916
	7087.93603	0.932	93.129	2.460
	7087.97139	0.995	63.872	0.954
	7088.66909	0.246	81.292	0.399
	7088.74142	0.376	94.091	0.299
	7088.78689	0.457	100.469	0.469
AV Vir	7038.96697	0.932	172.306	2.049
	7038.98836	0.965	145.256	1.814
	7039.00899	0.996	132.296	1.759
	7087.87912	0.391	150.374	0.531
	7087.99680	0.570	162.661	0.934
	7090.98956	0.126	120.879	1.053

 ${\bf Table} \ {\bf 3} \ continued \ on \ next \ page$ 

# $\operatorname{AAST}_{\!E\!X}$ RR Lyrae Radial Velocities

Star	JD-2450000	Velocity	Uncertainty	Type of Fit
		$\rm (km \; s^{-1})$	$({\rm km~s^{-1}})$	
BK And	7164.9743	-5.98	1.07	Template
CI And	7274.0118	19.15	0.94	Template
$Z \ CVn$	7256.2207	-0.55	0.67	Fourier Series
DM Cyg	6910.4100	-21.05	0.84	Template
BK Dra	7313.3672	-85.34	1.12	Template
RR Gem	7343.2296	65.48	0.74	Template
XX Hya	7303.1958	65.81	1.11	Fourier Series
SS Leo	7463.3540	163.63	0.49	Wtd. Mean
ST Leo	7245.4029	164.90	2.54	Template
SZ Leo	7239.0393	171.31	0.75	Fourier Series
BX Leo	7303.2160	9.24	0.79	Wtd. Mean
TT Lyn	6732.7086	-63.25		Template
CN Lyr	6942.7632	23.62	0.21	Wtd. Mean
AO Peg	7243.3659	-271.79	0.68	Fourier Series
TU Per	8390.5805	-308.56	1.84	Template
U Tri	7319.9842	-40.05	1.27	Template
RV UMa	7394.2658	-187.84	0.74	Wtd. Mean
TU UMa	6781.6953	94.15	0.17	Fourier Series
AV Vir	7160.6376	151.47	0.66	Wtd. Mean

 Table 4. New Center-of-Mass Radial Velocities

Table 3 (continued)

$\operatorname{Star}$	HJD-2450000	Phase	$V_r$	Sigma
		(cycles)	$(\rm km\ s^{-1})$	$({\rm km~s^{-1}})$
	7092.79103	0.868	173.648	0.997
	7092.87556	0.997	130.487	1.207
	7092.92858	0.078	123.623	0.809
	7176.75669	0.689	164.730	0.711
	7177.77775	0.243	142.178	1.061
	7409.98005	0.723	169.815	1.119
	7410.95077	0.201	132.762	0.723
	7411.03626	0.331	145.101	0.708

 Table 5. Historical Center-of-Mass Radial Velocities

$\operatorname{Star}$	Julian Date	Gamma	Sigma	Residual	Source
		$({\rm km~s^{-1}})$	$(\mathrm{km}~\mathrm{s}^{-1})$	$({\rm km~s^{-1}})$	
BK And	2448133	117.53	47.00	127.00	Layden (1994)
	2450335	-9.68	0.26	-0.21	Jeffery et al. (2007)
	2457165	-5.98	1.07	3.49	This work
	Wtd. Mean	-9.47	0.25		
CI And	2448131	99.00	30.00	79.26	Layden (1994)
	2449488	23.00	3.00	3.26	Fernley & Barnes (1997)
	2453185	20.07	5.00	0.33	S. Liu et al. (2013)
	2455197	51.21	12.14	31.47	G.–C. Liu <i>et al.</i> (2020)
	2457274	19.15	0.94	-0.59	This work
	Wtd. Mean	19.74	0.88		
Z CVn	2423535	8.10	13.00	8.40	Joy (1938); Skarka et al. (2018)
	2445462	10.60	4.10	10.90	Hawley & Barnes (1985), Skarka <i>et al.</i> (2018)
	2447974	-3.00	26.00	-2.70	Layden (1994)
	2449473	11.00	10.00	11.30	Fernley & Barnes (1997)
	2455197	-13.49	7.24	-13.20	GC. Liu <i>et al.</i> (2020)
	2457256	-0.55	0.67	-0.25	This work
	Wtd. Mean	-0.30	0.66	0.20	
DM Cyg	2429121	-49.00	28.00	-27.21	Joy (1938), Payne–Gaposhkin (1954)
DM Oyg	2448131	49.00 59.00	30.00	80.79	Layden (1994)
	2449519	-35.00	3.00	-13.21	Fernley & Barnes (1997)
	2449319 2450301	-35.00 -20.52	1.90	-13.21	Jeffery <i>et al.</i> (2007)
	2450501 2453185	-20.32 -21.60	5.00	0.19	S. Liu <i>et al.</i> (2013)
	2453185 2456910			0.19	This work
		-21.05	0.84	0.74	THIS WOLK
BK Dra	Wtd. Mean	-21.79	0.74	57.00	Leader $(1004)$
dr Dra	2447289	-28.00	30.00	57.22	Layden (1994)
	2449473	-82.00	10.00	3.22	Fernley & Barnes (1997)
	2457313	-85.34	1.12	-0.12	This work
DD C	Wtd. Mean	-85.22	1.11	00.40	
RR Gem	2424532	94.00	28.00	28.43	Joy (1938), Payne–Gaposhkin (1954)
	2445302	60.00	5.00	-5.57	Hawley & Barnes (1985)
	2447220	63.90	7.34	-1.67	Liu & Janes (1989)
	2447973	46.00	26.00	-19.57	Layden (1994)
	2455197	78.37	5.53	12.79	G.–C. Liu <i>et al.</i> (2020)
	2457343	65.48	0.74	-0.09	This work
	Wtd. Mean	65.57	0.72		
XX Hya	2431091	-10.00	28.00	-75.97	Joy (1950)
	2447473	52.00	24.00	-13.97	Layden (1994)
	2449488	95.00	10.00	29.03	Ferney & Barnes (1997)
	2449701	32.00	30.00	-33.97	Solano et al. (1997)
	2457303	65.81	1.11	-0.16	This work
	Wtd. Mean	65.97	1.10		
SS Leo	2427845	145.00	28.00	-16.74	Joy (1938), Payne–Gaposhkin (1954)
	2445425	180.00	7.50	18.26	Hawley & Barnes (1985)
	2445841	160.70	0.35	-1.04	Fernley et al. (1990)
	2446511	162.50	6.80	0.76	Carrillo et al. (1995)
	2447524	161.00	18.00	-0.74	Layden (1994)
	2454951	160.63	3.26	-1.12	Britavskiy et al. (2018)
	2455197	177.42	5.53	15.68	G.–C. Liu <i>et al.</i> (2020)
	2455578	162.00	1.50	0.26	Chadid et al. (2017)
	2457463	163.63	0.50	1.88	This work
	Wtd. Mean	161.74	0.28		
ST Leo	2427454	170.00	35.00	3.92	Joy (1938), Payne–Gaposhkin (1954)
	2436205	150.00	4.00	-16.08	Rogers (1960)

 ${\bf Table \ 5} \ continued \ on \ next \ page$ 

# $\operatorname{AAST}_{\!E\!X}$ RR Lyrae Radial Velocities

Table 5 (continued)

Star	Julian Date	Gamma	Sigma	Residual	Source
		$({\rm km~s^{-1}})$	$(\rm km\ s^{-1})$	$({\rm km~s^{-1}})$	
	2438799	166.00	10.00	-0.08	Woolley & Savage (1971)
	2447235	181.00	39.00	14.92	Layden (1994)
	2449473	177.00	3.00	10.92	Fernley & Barnes (1997)
	2455656	166.00	1.50	-0.08	Chadid et al. (2017)
	2457245	164.90	2.54	-1.18	This work
	Wtd. Mean	166.08	1.13		
SZ Leo	2427078	90.00	28.00	-81.01	Joy (1938)
	2445446	187.00	5.00	15.99	Hawley & Barnes (1985)
	2447644	171.00	14.00	-0.01	Layden (1994)
	2455197	147.80	4.67	-23.21	GC. Liu <i>et al.</i> (2020)
	2457239	171.32	0.75	0.30	This work
	Wtd. Mean	171.01	0.73		
BX Leo	2449473	27.00	3.00	16.65	Fernley & Barnes (1997)
	2449487	-7.00	15.00	-17.35	Solano <i>et al.</i> (1997)
	2457303	9.24	0.79	-1.11	This work
	Wtd. Mean	10.35	0.77		
TT Lyn	2438727	-63.70	6.80	-0.83	Woolley & Aly (1966)
1 1 Dyn	2444473	-62.70	2.00	0.17	Barnes <i>et al.</i> (1988)
	2446953	-66.60	2.00 7.34	-3.73	T. Liu & Janes (1989)
	2440953 2447974	-50.60	3.31	-3.73 12.26	Layden (1994)
	2447974 2449488	-65.00	3.00	-2.13	Fernley & Barnes (1997)
	2449701 2455197	-50.00 -86.60	15.00 5.53	12.87 -23.73	Solano et al. (1997) G.–C. Liu et al. (2020)
	2456733 Wed Maar	-63.25	1.80	-0.38	This work
ONT	Wtd. Mean	-62.87	1.09	19.90	Lordon (1004)
CN Lyr	2448130 2440472	67.00 27.00	30.00	43.36	Layden (1994)
	2449473	27.00	3.00	3.36	Fernley & Barnes (1997)
	2449701	13.00	20.00	-10.64	Solano $et al.$ (1997)
	2453185	26.04	5.00	2.40	S. Liu <i>et al.</i> (2013)
	2456943	23.62	0.21	-0.02	This work
10.5	Wtd. Mean	23.64	0.21	00100	I (4050)
AO Peg	2432917	115.00	28.00	384.25	Joy (1950)
	2448082	-233.77	13.00	35.48	Layden (1994)
	2450673	-268.78	0.11	0.47	Jeffery et al. (2007)
	2453185	-277.56	0.50	-8.31	S. Liu <i>et al.</i> (2013)
	2455197	-336.34	7.36	-67.08	GC. Liu <i>et al.</i> (2013)
	2457243	-271.79	0.68	-2.54	This work
	Wtd. Mean	-269.25	0.11		
TU Per	2425199	-380.00	28.00	-66.14	Joy (1938)
	2445361	-327.36	10.00	-13.50	Hawley & Barnes (1985)
	2451673	-314.24	0.54	-0.38	Jeffery et al. (2007)
	2455197	-315.43	7.36	-1.58	G.–C. Liu et al. (2020)
	2458391	-308.56	1.84	5.30	This work
	Wtd. Mean	-313.86	0.52		
U Tri	2429493	-60.00	28.00	-22.14	Joy (1955)
	2448132	56.00	30.00	93.86	Layden (1994)
	2450354	-36.73	0.94	1.13	Jeffery et al. (2007)
	2457320	-40.05	1.27	-2.19	This work
	Wtd. Mean	-37.86	0.76		
RV UMa	2422765	-178.00	28.00	9.67	Joy (1938), Payne–Gaposhkin (1954)
	2436841	-181.00	5.00	6.67	Preston & Spinrad (1967)
	2447975	-195.00	21.00	-7.33	Layden (1994)
	2448011	-187.67	0.54	0.00	Fernley et al. (1993)

Table 5 continued on next page

Table 5 (continued)

Star	Julian Date	Gamma	Sigma	Residual	Source
		$(\rm km\ s^{-1})$	$(\rm km\ s^{-1})$	$(\rm km\ s^{-1})$	
	2454921	-186.73	5.01	0.94	Britavskiy et al. (2018)
	2457394	-187.84	0.74	-0.17	This work
	Wtd. Mean	-187.67	0.43		
TU UMa	2426076	104.00	28.00	10.25	Joy (1938), Payne–Gaposhkin (1954)
	2436821	92.00	1.00	-1.75	Preston et al. (1961)
	2438039	88.01	0.76	-5.74	Preston & Paczynski (1964)
	2443993	90.00	2.00	-3.75	Barnes et al. (1988)
	2446894	77.00	2.00	-16.75	Saha & White (1990)
	2446985	84.20	7.34	-9.55	T. Liu & Janes (1989)
	2447975	75.00	17.00	-18.75	Layden (1994)
	2449473	101.00	3.00	7.25	Fernley & Barnes (1997)
	2449487	96.00	3.00	2.25	Solano et al. (1997)
	2454922	102.95	2.40	9.20	Britavskiy et al. (2018)
	2456782	94.15	0.17	0.40	This work
	Wtd. Mean	93.75	0.16		
AV Vir	2432689	35.00	28.00	-116.43	Joy (1950), Payne–Gaposhkin (1954)
	2445410	154.00	5.00	2.57	Hawley & Barnes (1985)
	2447246	119.00	29.00	-32.43	Layden (1994)
	2457161	151.47	0.66	0.04	This work
	Wtd. Mean	151.43	0.65		

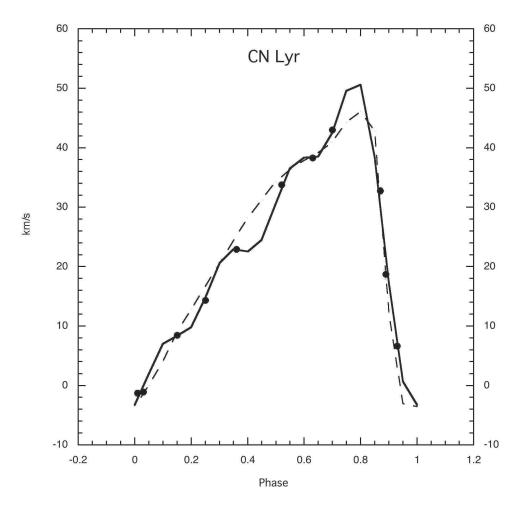


Figure 1. A comparison of the Fourier Series (order = 4) and Template (phase shift = -0.04) fits to the CN Lyr data. The FS is the solid curve and the Template is the dashed curve. The observed radial velocities are shown as filled circles, with error bars typically smaller than the symbol. Well within the uncertainties, both fits give the same gamma velocity.

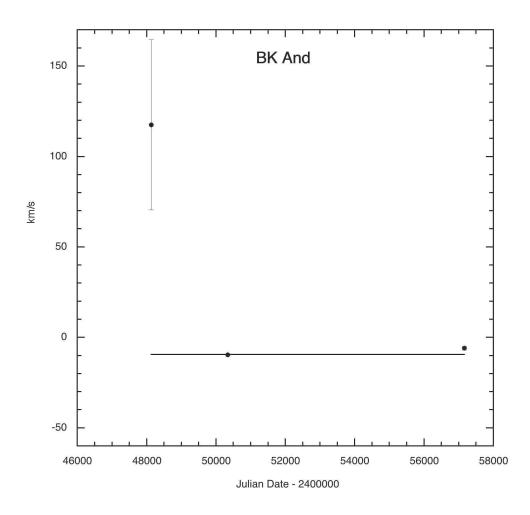


Figure 2. Center-of-mass radial velocities for BK And. Some error bars are smaller than the points plotted. The horizontal line shows the weighted mean radial velocity.

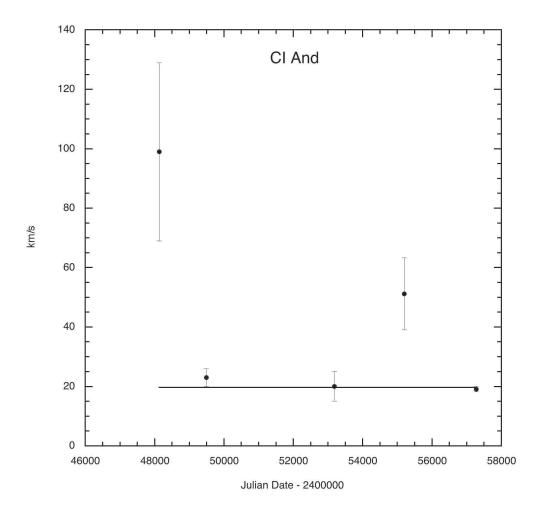


Figure 3. Center-of-mass radial velocities for CI And. The datum at 55197 for G.-C. Liu *et al.* is illustrative only for the JD (see text). Some error bars are smaller than the points plotted. The horizontal line shows the weighted mean radial velocity.

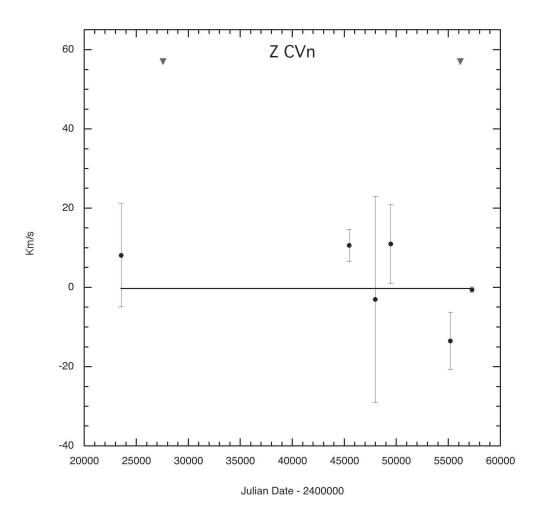


Figure 4. Center-of-mass radial velocities for Z CVn. The datum at 55197 for G.-C. Liu *et al.* is illustrative only for the JD (see text). The horizontal line shows the weighted mean radial velocity. The predicted dates of periastron passage and the periastron center-of-mass reflex radial velocity for the 78.3 year orbit are shown as inverted filled triangles.

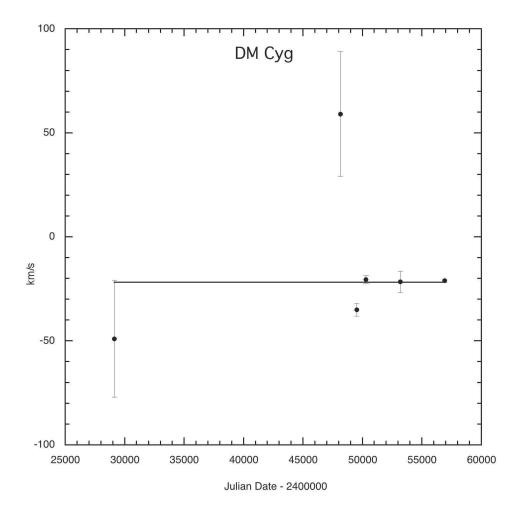


Figure 5. Center-of-mass radial velocities for DM Cyg. Some error bars are smaller than the points plotted. The horizontal line shows the weighted mean radial velocity.

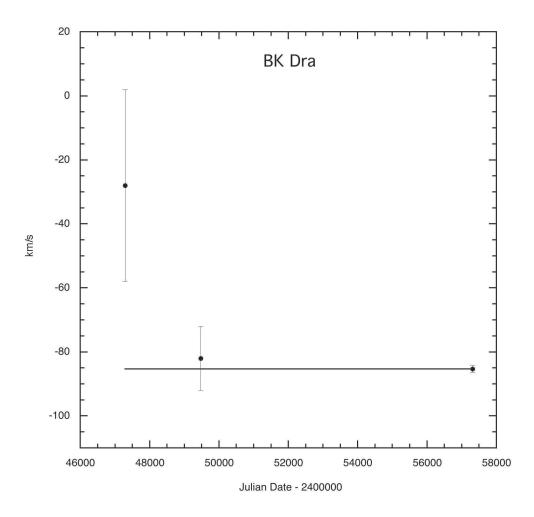


Figure 6. Center-of-mass radial velocities for BK Dra. The horizontal line shows the weighted mean radial velocity.

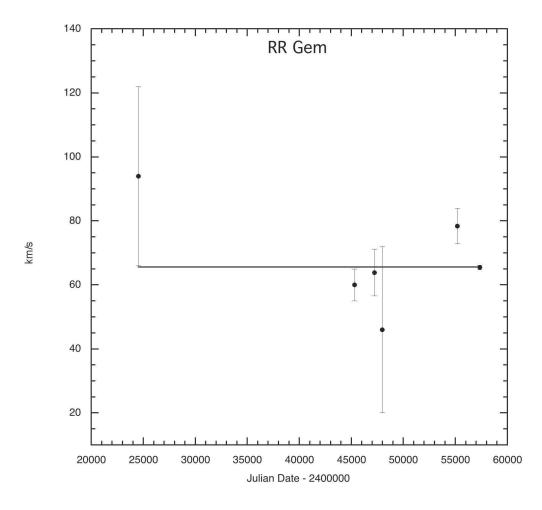


Figure 7. Center-of-mass radial velocities for RR Gem. The datum at 55197 for G.-C. Liu *et al.* is illustrative only for the JD (see text). Some error bars are smaller than the points plotted. The horizontal line shows the weighted mean radial velocity.

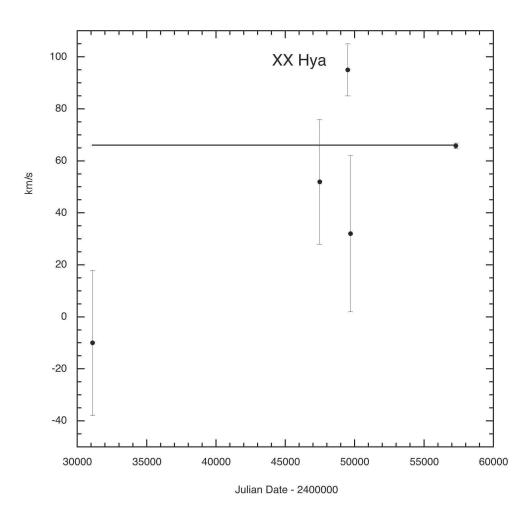


Figure 8. Center-of-mass radial velocities for XX Hya. The datum at 31091 for Joy (1950) is illustrative only for the JD (see text). Some error bars are smaller than the points plotted. The horizontal line shows the weighted mean radial velocity.

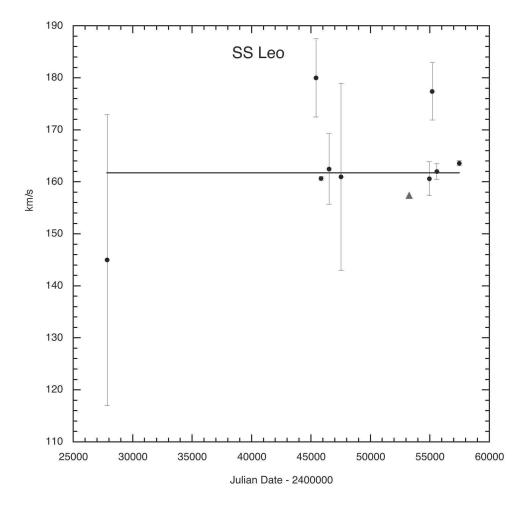


Figure 9. Center-of-mass radial velocities for SS Leo. The datum at 55197 for G.-C. Liu *et al.* is illustrative only for the JD (see text). Some error bars are smaller than the points plotted. The horizontal line shows the weighted mean radial velocity. The predicted date of periastron passage and the periastron center-of-mass reflex radial velocity for the 110.7 year orbit is shown as a filled triangle.

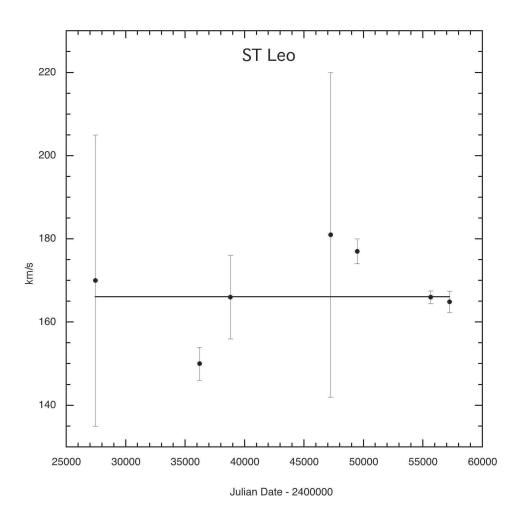


Figure 10. Center-of-mass radial velocities for ST Leo. The data at 36205 for Rogers (1960) and at 38799 for Woolley & Savage (1971) are illustrative only for the JD (see text). The horizontal line shows the weighted mean radial velocity.

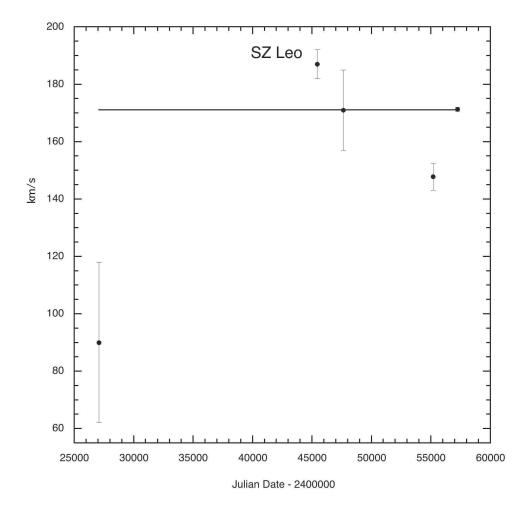


Figure 11. Center-of-mass radial velocities for SZ Leo. The datum at 55197 for G.-C. Liu *et al.* is illustrative only for the JD (see text). Some error bars are smaller than the points plotted. The horizontal line shows the weighted mean radial velocity.

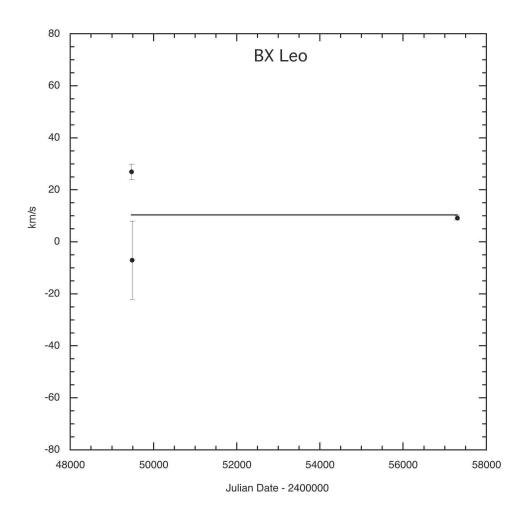


Figure 12. Center-of-mass radial velocities for BX Leo. Some error bars are smaller than the points plotted. The horizontal line shows the weighted mean radial velocity.

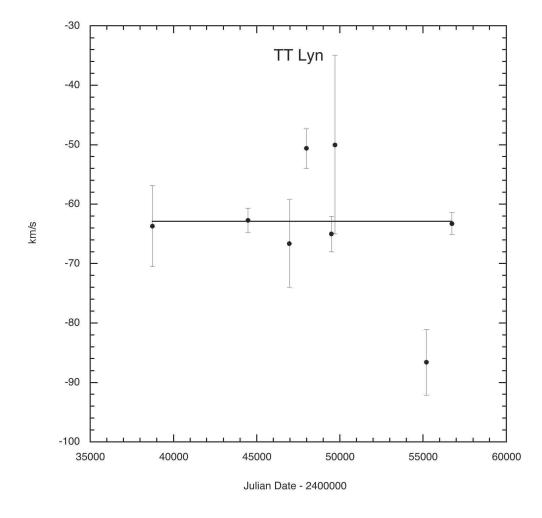


Figure 13. Center-of-mass radial velocities for TT Lyn. The datum at 55197 for G.-C. Liu *et al.* is illustrative only for the JD (see text). The horizontal line shows the weighted mean radial velocity.

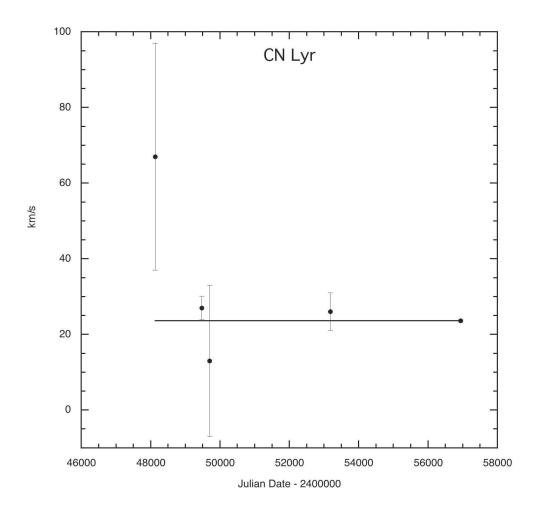


Figure 14. Center-of-mass radial velocities for CN Lyr. Some error bars are smaller than the points plotted. The horizontal line shows the weighted mean radial velocity.

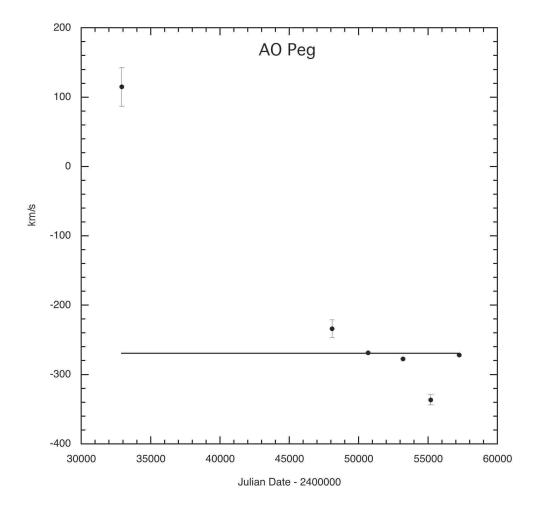


Figure 15. Center-of-mass radial velocities for AO Peg. The datum at 55197 for G.-C. Liu *et al.* is illustrative only for the JD (see text). Some error bars are smaller than the points plotted. The horizontal line shows the weighted mean radial velocity.

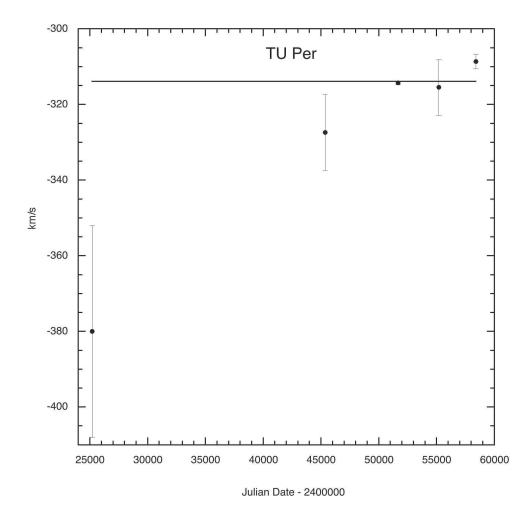


Figure 16. Center-of-mass radial velocities for TU Per. The datum at 55197 for G.-C. Liu *et al.* is illustrative only for the JD (see text). Some error bars are smaller than the points plotted. The horizontal line shows the weighted mean radial velocity.

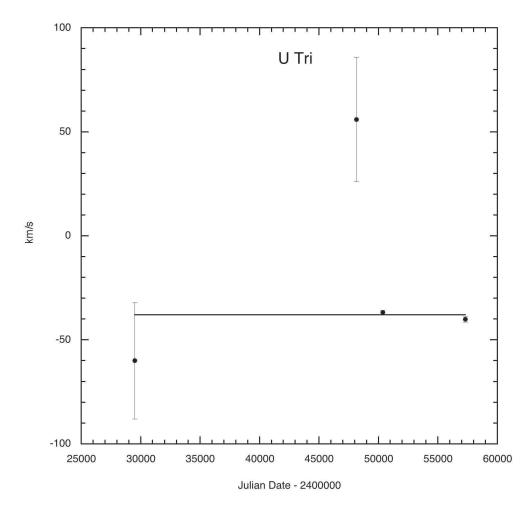


Figure 17. Center-of-mass radial velocities for U Tri. Some error bars are smaller than the points plotted. The horizontal line shows the weighted mean radial velocity.

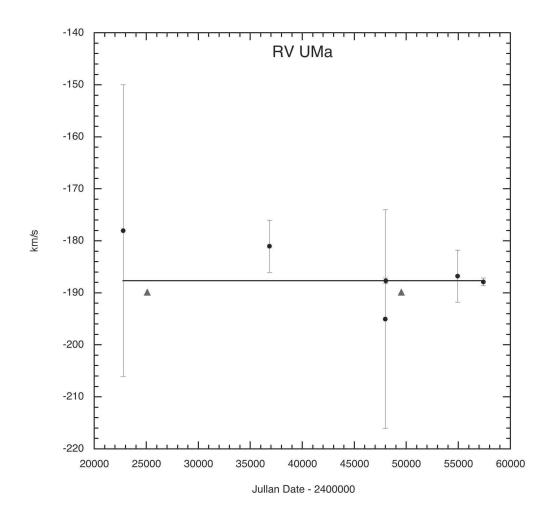


Figure 18. Center-of-mass radial velocities for RV UMa. The horizontal line shows the weighted mean radial velocity. The predicted dates of periastron passage and the periastron center-of-mass reflex radial velocity for the 66.9 year orbit are shown as filled triangles.

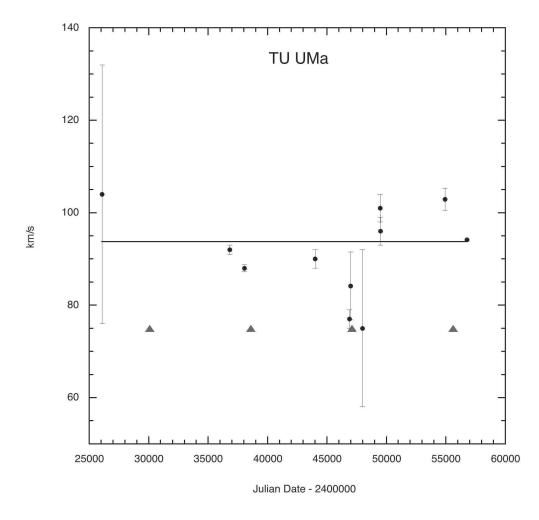


Figure 19. Center-of-mass radial velocities for TU UMa. Some error bars are smaller than the points plotted. The horizontal line shows the weighted mean radial velocity. The predicted dates of periastron passage and the periastron center-of-mass reflex radial velocity for the 23.3 year orbit are shown as filled triangles.

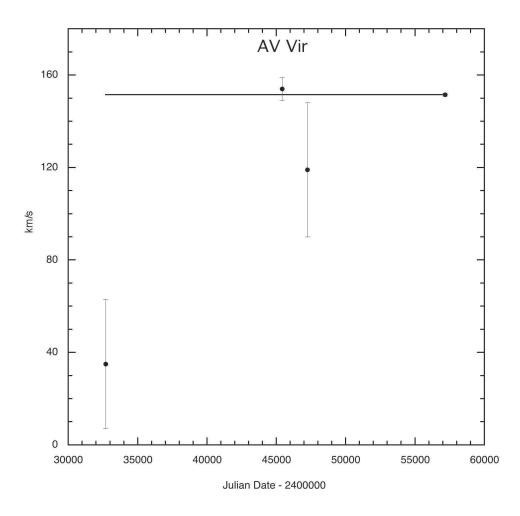


Figure 20. Center-of-mass radial velocities for AV Vir. Some error bars are smaller than the points plotted. The horizontal line shows the weighted mean radial velocity.

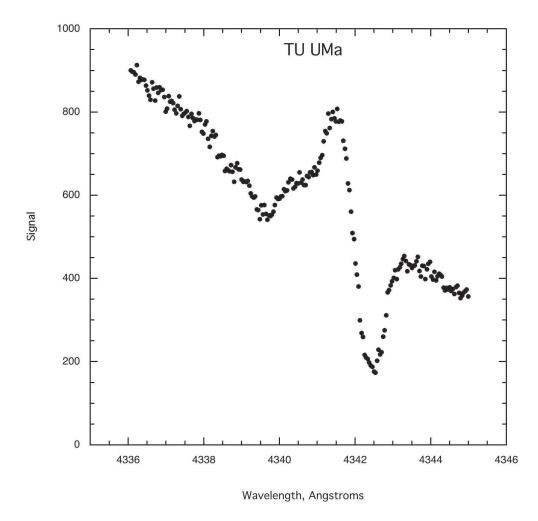


Figure 21.  $H\gamma$  emission in TU UMa at pulsation phase 0.933. The heliocentric radial velocity for this spectrum is  $93.5\pm2.9$  km s<sup>-1</sup> The absorption feature near 4339.5 Åis likely Ti II. Instrumental response has not been removed from this spectrum.