White Paper Assistance: A Step Forward Beyond the Shortcut Learning

Xuan Cheng

Tianshu Xie

cs_xuancheng@std.uestc.edu.cn

tianshuxie@std.uestc.edu.cn

Xiaomin Wang

Minghui Liu

Jiali Deng

xmwang@uestc.edu.cn

minghuiliuuestc@163.com

julia_d@163.com

Ming Liu

csmliu@uestc.edu.cn

Abstract

The promising performances of CNNs often overshadow the need to examine whether they are doing in the way we are actually interested. We show through experiments that even over-parameterized models would still solve a dataset by recklessly leveraging spurious correlations, or so-called "shortcuts". To combat with this unintended propensity, we borrow the idea of printer test page and propose a novel approach called White Paper Assistance. Our proposed method is two-fold; (a) we intentionally involves the white paper to detect the extent to which the model has preference for certain characterized patterns and (b) we debias the model by enforcing it to make a random guess on the white paper. We show the consistent accuracy improvements that are manifest in various architectures, datasets and combinations with other techniques. Experiments have also demonstrated the versatility of our approach on imbalanced classification and robustness to corruptions.

1 Introduction

We don't see things as they are; we see them as we are.

These words give us insight into the predictable irrationalities of the human mind. Individuals always create their own "subjective reality" from their perception. Psychological researches [12, 50, 38, 20] term this systematic, irrational, unconscious error that can dramatically alter the way we perceive the world as "cognitive biases". Similarly to the behavior of human, convolutional neural networks may also develop their own biases during training, by learning "shortcuts" [8](also known as "spurious cues" [15] or "superficial correlations" [19, 34]) which perform well on the existing test data but would fail dramatically under more general settings.

There is a large volume of published studies describing and analysis this learning dynamic. In this work, we adopt the *gradient starvation* hypothesis, proposed in [7, 34], that the leading cause for this *feature imbalance* is that the neural network is biased towards capturing statistically dominant features in the data so that it starves the learning of other very informative but less frequent features. With this being considered, a natural question is *how to favor generalizable features over shortcuts*? It seems that the most reasonable and direct way is to identify which features contain shortcuts (like green to frogs) and which features should be enhanced (like shapes to animals)? Unfortunately, most patterns that CNNs rely on to classify do not appear in a form amenable to discover. And enhancing specific features requires specific expert knowledge, let alone extensive manpower and resources.

Luckily, CNNs are not alone with this issue. Very much like the networks submitting to spurious preference, the printer sometimes may use an unintended color to represent the intended color. In the real world, we call it color cast problem. When a colored image is fed into a printer, the printer has to perceive it and then duplicate it using the right color. The color cast problem thereby indicates the wrong propensity of color using. In practical use, when we suspect that our printers are having color cast problems, we usually let the printer print a white paper. Once this white paper is printed into other colors, the color cast is thereby detected and we need to seek corresponding solutions. Put another way, the white paper here serves as a prefect indicator of the color cast problem. This common sense motivates us to exploit the use of white paper to regularize the model.

Intuitively, the white paper does not belong to any classes the model have learned from whichever benchmark dataset. A idealized model should thereby give an inference result that is almost as if it makes a random guess, to demonstrate it does not mistake this sample as any class it has learned. Consequently, when discovering a difference between the intended and actual outcome, we could know that the model now has some unintended generalization directions, which should be thought of as a consequence of shortcut learning. Simply put, the white paper could also act like a "test paper" in detecting dominant patterns. The experimental results in Section 3 will prove that the use of the white paper is an effective and universal choice, even when compared with some real datasets.

Leveraging the superior ability of the white paper in detecting dominant patterns, we derive an interesting and effective regularizer called White Paper Assistance, which alleviates the excessive reliance of these dominant features by repeatedly enforcing the model to make a random guess on the white paper. Our method does not require any further supervision on the bias, such as explicit labels of misleadingly correlated attributes [23, 26, 37], or domain-specific-bias-tailored training technique [43, 9, 27]. Moreover, despite the simplicity of implementation of the white paper, our method can effectively improve the model's generalization ability and help produce better performance. Since the whole algorithm does not entail any modification on model architectures and any interference to original training, it can be easily assembled into various CNNs as "plug-and-play" components, which significantly promotes its value in practice.

2 Related Work

With the emergence of deep learning, numerous astonishing stories [13, 3, 47, 35] about tremendous performances of CNNs have rapidly spread all over the field. However, despite the ever-increasing pace, CNNs share the same vulnerability as the human cognitive system, bias. It has been demonstrated that models may learn spurious shortcut correlations, which may be sufficient to solve a training task but are clearly lack of generalization utility. For example, a model would identify cows in "common" (e.g. pastures) contexts correctly but fail to classify cows in "uncommon" (e.g. beach) contexts [1]. Standard ImageNet-trained models prefer to label a cat image with elephant skin texture as elephant instead of cat [9]. Such phenomenons [32, 44, 36] highly exemplify the contradiction between the shortcut correlations and the human-intended generalization.

As an active line of research, numerous studies have provided different explanations for this phenomenon [30, 46, 33]. For example, [41] suggests that the parameter-function map of networks would bias towards simple functions. [21] justifies the simplicity bias further by showing that SGD learns functions of increasing complexity. [16] demonstrates the model being "lazy" that it would favor the easier-to-extract feature over a more predictive feature. In this paper, we follow the explanation proposed in [7, 34] and argue that the rationale behind this learning proclivity for shortcuts is the propensity of the model to capture statistically dominant features in the data, rendering failure on discovering other predictive features.

Recently studies that relates to shortcut removal usually requires extra supervision [23, 37]. [26] explicitly add color bias as side information to an unbiased dataset of grayscale images. [9] use style transfer to synthesize data to help generate a more preferable shape-based representation. [27] further provide supervisions from both shape and texture when generating cue conflict images and lead to better feature representations. Instead of leveraging laborious and expensive supervision, our method utilizes the common sense by leveraging the white paper to detect the dominant patterns.

3 Our Method

The algorithm we propose is a conceptually simple and plug-and-play method that can be easily integrated into various CNN models without changing the learning strategy. The pseudo-code of the White Paper Assistance is shown in Algorithm 1. Generally speaking, the aim of this algorithm is to *detect and conquer*.

Detect: For certain epoch from training iteration, the probability to conduct White Paper Assistance is P, and 1-P if otherwise. Once applying it, a batch of white paper will be fed into the model and we can obtain the normalized output distribution (using "softmax") p. The distribution here represents the perception of the model for this white paper and, more importantly, the model's propensity for unintended patterns.

Conquer: As we've discussed before, since the white paper does not belong to any class the model has learned, it should give an inference result that is almost as if it makes a random guess, to demonstrate it is not biased towards any pattern. In the case of the multi-class classification with N classes, the ideal prediction probability distribution for the white paper would be $q = [\frac{1}{N}, \frac{1}{N}, \frac{1}{N}, \dots, \frac{1}{N}]$. Hence to measure the match of these two predictions p and q, we adopt the Kullback-Leibler Divergence:

$$\mathcal{L}_{wp} = \lambda * D_{KL}(\mathbf{p} \| \mathbf{q}) \tag{1}$$

where λ denotes the strength of the White Paper Assistance. Then we repeat this process for M iterations in the hope of alleviating this unintended propensity. ¹

Algorithm 1 Pseudo-code of the White Paper Assistance


```
1: for each epoch do
      Real Images training using original loss function
      Update model parameters
3:
      initialize p \leftarrow Rand(0,1)
4:
                                                               ▶ White Paper Assistance starts here.
5:
      if p < P then
         for each iteration \in [1, M] do
6:
            Generate a batch of white picture W
7:
8:
           p \leftarrow Model(W)
                                                                             ▶ White paper training.
9:
           Update model parameters by Eq. (1)
10:
         end for
11:
      end if
                                                                 ▶ White Paper Assistance ends here.
12: end for
```

There are two important questions for designing above Algorithm:

- Q1. Does the White Paper Assistance indeed alleviate the shortcut learning?
- Q2. Why choose using the white paper?

To answer the *first question*, we evaluated our method in a controlled experimental setup, by adding synthetic shortcuts to the data. Specifically, we added a 4×4 black square block on the top left corner of each training and testing sample of the first class (apple) of CIFAR100 (We refer to this modified dataset as **Shortcut-CIFAR100**). When trained on Shortcut-CIFAR100, this small block allows a network to achieve a negligible loss by only learning to discriminate this block on the same position while ignoring other information. Therefore, after training on Shortcut-CIFAR100, the network would exhibit a strong propensity to identify a picture that has a small black block on its top left corner as "apple", if it suffers from shortcut learning. We then designed a new testing scenario where we extracted all the testing samples from the other 99 classes(except apple) and then added a small black block on the same position on each of them (We then term this as **CIFAR99**). Since on CIFAR99, only the remaining 99 classes were modified. Once the network excessively relies on the decision rule that connects "images with a black block" with the class "apple", it would demonstrate a strong propensity to identify the samples on CIFAR99 with "apple", which would result in lower accuracy. Shortly speaking, the performance on CIFAR99 actually reveals how well the model could resist the propensity of shortcut learning.

¹We explain the reason for repeating in Appendix. B.



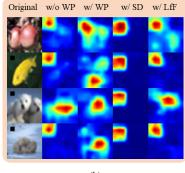


Figure 1: Conceptual experiments: (a) Illustration of Shortcut-CIFAR100 and CIFAR99. On Shortcut-CIFAR100, all the samples of "apples" are modified, including training and testing samples. On CIFAR99, all the testing samples except for samples of "apples" are modified. (b) Class activation mapping (CAM) visualizations of models trained on Shortcut-CIFAR100 on samples with synthetic shortcuts. While other models fixate on added blocks, WP(be short for White Paper Assistance) successfully alleviates the excessive reliance of the model on shortcuts and help it capture more informative features. We provide more visualizations in Appendix. A.1.

Table 1: **Proof of concept**: Top-1 accuracy(%) on Shortcut-CIFAR100 and CIFAR99. All the models(ResNet-56) were trained on Shortcut-CIFAR100.

Model	Shortcut-CIFAR100	CIFAR99
ResNet-56	62.46	39.95
ResNet-56 w/ WP	66.80	46.88
ResNet-56 w/ SD [34]	63.41	7.77
ResNet-56 w/ LfF [29]	63.11	42.09

Table 1 presents the performance of models which were trained on Shortcut-CIFAR100 and tested on both Shortcut-CIFAR100 and CIFAR99. As we can see, WP improves the model's generalization ability on Shortcut-CIFAR100 as usual. We want to highlight the huge improvement WP achieves on CIFAR99, where models without WP demonstrate a strong propensity to misidentify the images when these images exhibit similar patterns as those in other classes. To verify that WP is indeed learning to recognize more informative features, we visually plot the activation maps of all the models trained on Shortcut-CIFAR100. Figure 1 (b) provably demonstrates the effectiveness of WP in combating shortcut learning. After training on Shortcut-CIFAR100, the model without WP would drawn in the small block in the upper left corner while applying WP helps the model focus on more discriminative features. We also include spectral decoupling regularization [34] and LfF [29] as comparisons. Both SD and LfF could improve the model's generalization ability (higher accuracy on Shortcuf-CIFAR100), but SD fails dramatically on getting over shortcut decision rule. ² In short, these results of this conceptual experiment answer the first question positively and manifest the ability of WP to restrain the excessive reliance on dominant patterns when classifying.

Regarding the *second question*, it is tempting to expect that there would be one or more ideal images that not only do not belong to the distribution of training data, but also are able to detect all the unintended dominant patterns. Alas, to precisely find such images require us knowing which patterns CNNs rely on, which is hard because patterns do not appear in a form amenable to discover ... so, not a viable option. Intriguingly, over all the alternative option, the solution with the white paper works best. As in Figure 2, four candidates were evaluated, namely "Gaussian Noise", "Ice-cream", "CIFAR-10", and "White Paper". We keep all the other implementation details unchanged and merely modified the images while training ResNet-56 on CIFAR-100 and Shortcut-CIFAR100. Specifically, "Gaussian Noise" experiments represent that we changed the white papers into images sampled from a standard normal distribution. "Ice-cream" denotes the whole ice-cream class of images from

²We hypothesis that such phenomenon would be relieved if we use the advanced variant of SD that imposes penalty separately for each class. But in this case(100 classes), it would entails a massive increase of hyperparameters (at least 100).

ImageNet while "CIFAR-10" denotes that all the images from CIFAR-10 were used for detection. Extensive details to facilitate replication are provided in the Appendix.C

In Figure 2 (a) and (b), models were trained and tested on same data distribution, thus these results represent what we may encounter in reality that shortcut learning exists in training data. The performance boosts over vanilla settings on these scenarios indicate that abilities of models were indeed improved. White in Figure 2 (c), as discussed earlier, the discrepancy between the performance on Shortcut-CIFAR100 and CIFAR99 manifests the seriousness and harm of such shortcut existing in Shortcut-CIFAR100. Consequently, the improvement on this shows the ability to restrain the excessive reliance on dominant patterns. As we can see, white paper outperforms all the other solution. A possible explanation for this might be that the uninformative nature of the white paper seems to make it more suitable for detecting spurious dominant patterns, since the lack of semantics itself means no bias towards any pattern. Just like coloring on this white paper, the extent to which some pattern plays a dominant role for a class will be shown on the output distribution of the white paper.

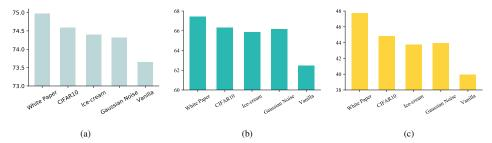


Figure 2: Top-1 Accuracy of models(ResNet-56) tested on (a) CIFAR-100, (b) Shortcut-CIFAR100 and (c) CIFAR99 with different types of images used in our scheme. The models in (a) were trained on CIFAR-100 and models in (b) and (c) were trained on Shortcut-CIFAR100. The white paper outperforms the other solutions, as evidenced by better performance boosts (results on (a) and (b)) and ability to resist the propensity of shortcut learning (results on (c)).

It is also worthy of noting that all the alternatives outperform the vanilla setting, indicating that the effectiveness of the whole detect-and-conquer practice. The wide range of options on input supports our key hypothesis that since the input images do not belong to any classes the model have learned from whichever benchmark dataset, a trained model should thereby give an inference result that is almost as if it makes a random guess.

4 How does White Paper Assistance work?

After introducing our method, we then move on to a series of experiments used to glean insights on the behavior of the White Paper Assistance.

What does the training with White Paper Assistance look like? Analysis on the trend of training and testing accuracy is of vital importance to understand the effect of a method. Figure 3 (a) and (b) characterize the change of training and testing accuracy across epochs during training with and without WP. Note that we set P=1, namely WP was steadily conducted after each epoch of real images training. Compared with its counterpart, training with WP exhibits a slower increasing trend on training accuracy, demonstrating that our approach helps suppress model from overusing shortcuts that could rapidly improve the generalization on training data otherwise. Even though the training error can both reach zero regardless of the use of our approach, training with WP achieves a significant performance boost on testing data, demonstrating better generalization ability. Not only that, the use of WP on the later stage of training can still provide further improvement with the model, as evident from the fact that training with WP achieves its best performance after epoch $225.^3$

It is still worth noting that after each time we conducted multiple iterations of white paper training, the testing accuracy would fall dramatically to around 1%. It is as if the model was guessing wildly

³In this case, we decay the learning rate by factor 0.1 at epochs 150, 225. The training after epoch 225 often suffers from severe overfitting so that it fails to achieve further improvement.

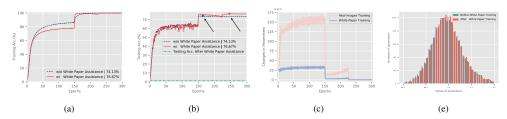


Figure 3: **Behavior of White Paper Assistance:** (a, b) The evolution of training/testing accuracy when training ResNet-110 with and without WP. (c) Changes in parameters of real images training and white paper training. We use L1 distance to measure the changes of parameters on the final convolutional layer of ResNet-110 when training WP with P=1. (d) Parameter distributions before and after White Paper Assistance was conducted. This change happened on the final convolutional layer of ResNet-110 at epoch 100. More results of changes or distributions on other layers are present in Appendix.D.

at all the testing data. But when we moved on and fed real images, both the training and testing accuracy would restore and continue to rise (as seen from the continuous curves of both training and testing accuracy in Figure 3 (a) and (b)), as if the model was not affected by what just happened. Does the state of model performing random guess is a bad sign? Does this mean that White Paper Assistance is harmful? What happened with the model? Why would the accuracy could be restored? We will devote the next part to analyse the causes of it.

What part of the model does WP affect? The ultimate goal of training is to find better parameters of the model. To delve deeper into WP, we turn our attention to parameter changes. First, we need to figure out which part of the model is more affected. A trained ResNet-56 $\mathcal{F}(\theta)$ that has achieved 73.51% accuracy on CIFAR-100 was picked. We use \mathcal{C} and f to denote the parameters of the projection head (*i.e.* all the convolutional layers) and the classification head (*i.e.* the last fully-connected layer) at this moment, respectively. Then, WP was applied on $\mathcal{F}(\theta)$ and we observed the performance dropping to 1%. Let $\mathcal{F}(\tilde{\theta})$, $\tilde{\mathcal{C}}$ and \tilde{f} to denote the parameters of the whole network, the projection head and the classification head at this moment, respectively. To determine which part is more affected, we combined \mathcal{C} with \tilde{f} and combined $\tilde{\mathcal{C}}$ with f. As shown in Figure 4, for $\mathcal{F}(\theta)$, if we replaced its classification head, the accuracy changed little (73.51% \rightarrow 73.4%), whereas the accuracy would drop dramatically (73.51% \rightarrow 1%) when we replaced its projection head. These observations suggest that the modifications of WP mainly happen on the projection head, rather than the classification head. Similar conclusion could be drawn from $\mathcal{F}(\tilde{\theta})$.

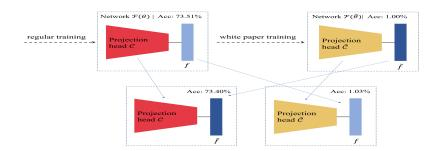


Figure 4: Illustration of how we determine which part is more affected by WP. We also extend this experiment to other models in Appendix.D.

Then we turn to quantitatively measure the changes of parameters due to our method. Since white paper training and real images training alternately appear when P=1, we plot the changes of parameters using L1(mean absolute error) distance with respect to the epoch. In Figure 3 (c), we observe that changes brought by white paper training are smaller compared to real images training. Figure 3 (d) depicts the distributions of the last convolutional layer's parameter of ResNet-110 before and after the white paper training at certain epoch. It can be seen that our approach is actually disturbing rather than devastating the distributions of parameters. We believe the fact that the model

has not been completely devastated proves that White Paper Assistance does not damage the model, and could explain why the accuracy could be rapidly restored. In addition, these results are strong proof that CNNs are vulnerable – slight perturbations of parameters could bring down the whole generalization ability of the model, or at least it seems that way.

5 Does White Paper Assistance perform better?

The section below shows the experimental results to prove that applying White Paper Assistance results in better performance. It is worth noting that experiments below are all based on real-world benchmark datasets, which are much closer to practical application scenarios. It is not enough to prove the effectiveness only on some conceptual experiments, as robust training may entails the accuracy drop according to previous research [40]. Thus the ability to improve on benchmark datasets through alleviating shortcut learning is more critical in determining application value of our method, as shortcut learning is one of the key roadblocks that prevents the applications of deep learning algorithms in industrial settings. All experiments are implemented using Pytorch on $4 \times GTX1080Ti$. If not specified, all experimental results reported are averaged over 4 runs. Being limited to the space, we supplement the implementation details in Appendix.E.

5.1 Classification

White Paper Assistance performs better across different model architectures. As discussed before, White Paper Assistance enjoys a "plug-and-play" property, namely it can be directly amendable to almost any CNNs without any changes needed on the network architecture. To prove it from an empirical standpoint, several different architectures were used to evaluate the effectiveness of our approach, namely, ResNet [13], SeNet [17], Wide ResNet [48], PyramidNet [11], DenseNet [18], and ResNext [45]. All the experiments were performed on CIFAR-100 [25], one of the most extensively studied classification benchmark tasks. In Table 2, we observe that White Paper Assistance consistently outperforms the baseline scheme. For example, our approach achieves 76.35% accuracy when applying Resnet-110 model, which is a 2% improvement over vanilla training. This wide applicability significantly promotes its value in practice and implies, once again, that learning shortcut cues is a common problem that CNNs cannot easily get rid of without special treatment like White Paper Assistance.

Model	w/o WP	w/ WP
Resnet-110	25.65 ± 0.07	23.65 \pm 0.10
Resnet-164	24.26 ± 0.06	22.89 ± 0.08
SeResNet-110	23.36 ± 0.09	22.37 ± 0.04
WRN-28-10	21.18 ± 0.01	19.80 ± 0.04
DenseNet-100-12	22.78 ± 0.07	22.02 ± 0.02
ResNext-29, 8×64	20.68 ± 0.16	19.41 ± 0.12
PyramidNet-110-270	18.62 ± 0.03	17.96 ± 0.08
PyramidNet-200-240	16.77 ± 0.07	16.13 ± 0.12

Table 2: Top-1 error rates(%) over different architectures.

White Paper Assistance gives better performance on various benchmarks. We next performed experiments with different benchmark datasets. The following benchmark datasets were used: SVHN [31], CIFAR-10 [25], tiny-ImageNet, CUB-200-2011 [42], StandfordDogs [22], StandfordCars [24]. As shown in Table 3, White Paper Assistance leads to better error rates in all the cases. Such wide applicability to datasets reveals that it is nearly impossible to create a shortcut-free dataset, which further proves the importance of avoiding reliance on unintended shortcuts.

White Paper Assistance leads to further improvements over other techniques. In practical use, it is common to use multiple techniques simultaneously in the hope of a higher boost on performance. Thus it imposes very high demands in term of compatibility for a technique. With this in mind, we then applied our method with several widely used techniques, Mixup [49], AutoAugment [4],

Table 3: Top-1 error rates(%) on different benchmark datasets.

Dataset	Model	w/o WP	w/ WP
SVHN	ResNet-110	3.57 ± 0.02	3.28 ± 0.01
CIFAR-10	ResNet-110	5.61 ± 0.07	4.94 ± 0.04
tiny-ImageNet	ResNet-110	37.66 ± 0.18	35.58 ± 0.05
CUB	ResNet-50	32.36 ± 0.18	28.65 ± 0.05
Standford Cars	ResNet-50	12.12 ± 0.02	9.87 ± 0.12
Standford Dogs	ResNet-50	38.79 ± 0.74	34.55 ± 0.82

FastAutoAugment[28], and Label Smoothing [39] into ResNet-110. Detailed empirical results are provided in Appendix F due to limited space. Our approach consistently makes further improvements over these strong baselines, which is reasonable as the training of white paper is independent of the training process where these techniques mainly work.

5.2 Imbalanced Classification

The benchmark datasets we use above all exhibit roughly uniform distributions of class labels. But it is always prohibitively expensive to construct a real-world dataset with proper balance among classes, which explains the long-tailed label distributions that most real-world large-scale datasets [6, 10] have. On these datasets, a few dominant classes hold a large number of samples while a few other classes only possess relatively few samples. Conceivably, with the severe imbalance among the number of classes comes a severer imbalance among patterns, where White Paper Assistance can help. To verify our conjecture, we created the long-tailed version of CIFAR-10 and CIFAR-100 as [2], then validated the performance with and without our approach. We also include a combination of our approach with two other specialized approaches, CB-Focal [5] and LDAM [2]. We strictly use the same parameter settings of [2].

We report the top-1 validation errors of various methods and combinations for long-tailed CIFAR-100 and CIFAR-10 in Table 4. We observe that White Paper Assistance alone can already improve over the vanilla setting, and the combinations of our approach with CB-Focal and LDAM achieve better performance gains, demonstrating both the versatility on imbalanced classification and the compatibility with other techniques. Overall, these observations strengthen the idea that White Paper Assistance is of great use to solve or alleviate this kind of pattern imbalance problems.

Table 4: Top-1 error rates(%) of ResNet-32 on long-tailed CIFAR-10 and CIFAR-100. The imbalance ratio denotes the ratio between the numbers of samples of the most and least frequent classes.

	Long-tailed	d CIFAR10	Long-tailed CIFAR100			
Imbalance Ratio (N_{max}/N_{min})	100	50	100	50		
CE(Baseline)	28.71 ± 0.71	22.74 ± 0.05	61.24 ± 0.05	56.58 ± 0.09		
CE(Baseline) + WP	27.68 ± 0.40	22.04 ± 0.18	60.15 ± 0.07	54.97 ± 0.11		
CB-Focal	27.86 ± 0.16	23.34 ± 0.21	61.51 ± 0.20	56.28 ± 0.19		
CB-Focal + WP	26.79 ± 0.07	22.26 ± 0.15	60.04 ± 0.04	55.11 ± 0.31		
LDAM-DRW	22.59 ± 0.08	18.40 ± 0.15 18.00 ± 0.23	57.43 ± 0.21	52.89 ± 0.51		
LDAM-DRW + WP	21.15 ± 0.21		55.13 ± 0.24	51.79 ± 0.09		

5.3 Robustness

It is well known that the human vision system is not easily fooled by small changes in query images, whereas existing deep learning models may exhibit dramatic performance decline [15]. This proves again that the deep learning vision systems do not actually solve a task in the way we intend them to, hence should be viewed as a symptom of models learning shortcuts. In order to check whether White Paper Assistance alleviates the shortcut learning indeed, we evaluate the robustness to common corruptions of our approach on tiny-ImageNet-C [14]. Specifically, we compare the classifiers'

performance with and without WP across five corruption severity levels on each type of given corruption. Since each model performs differently on its own, each result was averaged by four runs. We have written the detailed calculations in the Appendix.G.

The results are shown in Table 5. As expected, White Paper Assistance clearly improves baseline's robustness against *all* the corruptions universally. These consistent improvements imply the potential of our approach to generalize to other untested types of corruptions. It's worth noting again that these improvements are achieved solely through the help of the white paper, which is uninformative and has no relationship with these noisy data. This suggests that our approach is indeed able to improve the robustness, and therefore implies that White Paper Assistance can have an effect on avoiding the excessive reliance of shortcuts.

Table 5: Corruption errors of tiny-ImageNet-C on different corruptions across five corruption severity levels. All metrics are top-1 error rates (for corrupted test sets, we average for 5-severity levels in four runs on ResNet-110. Separate results in each run are provided in Appendix.G.).

		NOISE			BLUR			WEATHER				DIGITAL				
Method	mCE	gaussian	shot	impulse	defocus	glass	motion	zoom	snow	frost	fog	brightness	contrast	elastic	pixelate	jpeg
w/o WP w/ WP	78.32 75.87	83.18 82.12	79.62 77.83	81.72 80.44	86.74 84.29	84.27 82.77	80.83 78.08	84.65 81.87	78.12 75.31	74.62 72.00	74.73 72.23	69.86 65.98	88.71 87.32	75.81 72.82	64.44 61.29	67.54 63.80

6 Discussion and Broader Impact

In this paper, we propose an interesting method, called White Paper Assistance, used to alleviate the excessive reliance of models on shortcut learning. Inspired by the common sense of the printer test page, our framework utilizes the white paper to detect the unintended propensity for dominant features that lack of generalization utility and then "debiases" the model by enforcing the model to produce a uniform output distribution on the white paper. By adding synthetic shortcuts to the training data, we ensure that our approach can help remove shortcut features from the data and improve the generalization ability.

Through extensive experiments, our method shows successful results on real-world benchmark datasets along three axes: classification, imbalanced classification and robustness. The wide applicability, compatibility and versatility highlight the progress of our method in overcoming shortcut learning, which thus should be viewed as *a step forward towards a shortcut-free training*, as we claimed in the title. Previous research [40] has observed the drop in standard accuracy when employing adversarial training in practice cause there are intrinsic differences between the feature learned by standard and robust models. On the contrary, the co-occurrence of the improved accuracy and robustness in our method instills new confidence into the filed, indicating that it is possible to obtain a complete-robust classifier without losing original accuracy. The breakthrough for this trade-off may also significantly promote our method's value in practice, holding the promise that machines may still guarantee both performance and reliability in some safety-critical applications such as autonomous driving and computer-aided diagnosis where shortcut learning often limits the deployment of models.

The provably effective detect-and-conquer practice sheds new light on learning beyond shortcut learning. Deep learning models always learn the easiest possible solution to a problem. Thus, before fully understanding what makes a solution easy to learn, an extrinsic and independent test appears to be particularly important. Besides, the detect-and-conquer practice may be the secret ingredient of the co-occurrence of the accuracy and robustness. Different from adversarial training that forces the models to be robust to the so-called adversarial examples, our method instead keeps the original training unchanged and involves a new test to detect and debias the propensity of models for unintended patterns.

This study was limited by the inherent explicability of the use of white paper. At present, white paper appears to be a universal choice with consistent performance boosts and better ability to resist the propensity of shortcut learning when compared with other alternatives. As discussed earlier, we conjecture this might be due to the uninformative nature of the white paper which stands for no bias towards any pattern, making it more suitable for detecting spurious dominant patterns. Exploration of this could also deepen our understanding of shortcut learning. But such exploration needs to be much more cautious. A future version of this work would have more focus on this point. However, we also want to note that white paper may not be the optimal choice. What really matters is the

idea that utilizes extra testing scenario to detect the propensity and then mitigate it, which is the detect-and-conquer practice.

We hope this study could facilitate the awareness for shortcut learning, and more importantly, open up promising avenues towards fair, robust, trustworthy deep learning.

References

- [1] Sara Beery, Grant Van Horn, and Pietro Perona. Recognition in terra incognita. pages 456–473.
- [2] Kaidi Cao, Colin Wei, Adrien Gaidon, Nikos Arechiga, and Tengyu Ma. Learning imbalanced datasets with label-distribution-aware margin loss. In H. Wallach, H. Larochelle, A. Beygelzimer, F. d'Alché-Buc, E. Fox, and R. Garnett, editors, *Advances in Neural Information Processing Systems*, volume 32. Curran Associates, Inc., 2019.
- [3] Liang-Chieh Chen, George Papandreou, Iasonas Kokkinos, Kevin Murphy, and Alan L Yuille. Deeplab: Semantic image segmentation with deep convolutional nets, atrous convolution, and fully connected crfs. *IEEE transactions on pattern analysis and machine intelligence*, 40(4):834–848, 2017.
- [4] Ekin Cubuk, Barret Zoph, Dandelion Mane, Vijay Vasudevan, and Quoc Le. Autoaugment: Learning augmentation policies from data, 05 2018.
- [5] Yin Cui, Menglin Jia, Tsung-Yi Lin, Yang Song, and Serge Belongie. Class-balanced loss based on effective number of samples. pages 9260–9269, 06 2019.
- [6] Yin Cui, Yang Song, Chen Sun, Andrew Howard, and Serge Belongie. Large scale fine-grained categorization and domain-specific transfer learning, pages 4109–4118, 06 2018.
- [7] Remi Tachet des Combes, Mohammad Pezeshki, Samira Shabanian, Aaron C. Courville, and Yoshua Bengio. On the learning dynamics of deep neural networks. *CoRR*, abs/1809.06848, 2018.
- [8] Robert Geirhos, Jörn-Henrik Jacobsen, Claudio Michaelis, Richard S. Zemel, Wieland Brendel, Matthias Bethge, and Felix A. Wichmann. Shortcut learning in deep neural networks. abs/2004.07780, 2020.
- [9] Robert Geirhos, Patricia Rubisch, Claudio Michaelis, Matthias Bethge, Felix A. Wichmann, and Wieland Brendel. Imagenet-trained CNNs are biased towards texture; increasing shape bias improves accuracy and robustness. In *International Conference on Learning Representations*, 2019.
- [10] Agrim Gupta, Piotr Dollár, and Ross Girshick. Lvis: A dataset for large vocabulary instance segmentation, 08 2019.
- [11] Dongyoon Han, Jiwhan Kim, and Junmo Kim. Deep pyramidal residual networks. *Proceedings of the IEEE conference on computer vision and pattern recognition*, 2017.
- [12] Martie Haselton, Daniel Nettle, and Damian Murray. The Evolution of Cognitive Bias. 11 2015.
- [13] Kaiming He, Xiangyu Zhang, Shaoqing Ren, and Jian Sun. Deep residual learning for image recognition. In *Proceedings of the IEEE conference on computer vision and pattern recognition*, pages 770–778, 2016.
- [14] Dan Hendrycks and Thomas Dietterich. Benchmarking neural network robustness to common corruptions and perturbations. *Proceedings of the International Conference on Learning Representations*, 2019.
- [15] Dan Hendrycks, Kevin Zhao, Steven Basart, Jacob Steinhardt, and Dawn Song. Natural adversarial examples. *CVPR*, 2021.
- [16] Katherine Hermann and Andrew Lampinen. What shapes feature representations? exploring datasets, architectures, and training. In H. Larochelle, M. Ranzato, R. Hadsell, M. F. Balcan, and H. Lin, editors, *Advances in Neural Information Processing Systems*, volume 33, pages 9995–10006. Curran Associates, Inc., 2020.

- [17] Jie Hu, Li Shen, and Gang Sun. Squeeze-and-excitation networks. In *Proceedings of the IEEE conference on computer vision and pattern recognition*, pages 7132–7141, 06 2018.
- [18] Gao Huang, Zhuang Liu, Laurens van der Maaten, and Kilian Weinberger. Densely connected convolutional networks. 07 2017.
- [19] Jason Jo and Yoshua Bengio. Measuring the tendency of cnns to learn surface statistical regularities. *CoRR*, abs/1711.11561, 2017.
- [20] Daniel Kahneman and Amos Tversky. On the reality of cognitive illusions. *Psychological review*, 103:582–91; discusion 592, 08 1996.
- [21] Dimitris Kalimeris, Gal Kaplun, Preetum Nakkiran, Benjamin Edelman, Tristan Yang, Boaz Barak, and Haofeng Zhang. Sgd on neural networks learns functions of increasing complexity. In H. Wallach, H. Larochelle, A. Beygelzimer, F. d'Alché-Buc, E. Fox, and R. Garnett, editors, *Advances in Neural Information Processing Systems*, volume 32. Curran Associates, Inc.
- [22] Aditya Khosla, Nityananda Jayadevaprakash, Bangpeng Yao, and Li Fei-Fei. Novel dataset for fine-grained image categorization. In First Workshop on Fine-Grained Visual Categorization, IEEE Conference on Computer Vision and Pattern Recognition, Colorado Springs, CO, June 2011.
- [23] Byungju Kim, Hyunwoo Kim, Kyungsu Kim, Sungjin Kim, and Junmo Kim. Learning not to learn: Training deep neural networks with biased data. In *Proceedings of the IEEE/CVF Conference on Computer Vision and Pattern Recognition (CVPR)*, June 2019.
- [24] Jonathan Krause, Michael Stark, Jia Deng, and Li Fei-Fei. 3d object representations for fine-grained categorization. In 4th International IEEE Workshop on 3D Representation and Recognition (3dRR-13), Sydney, Australia, 2013.
- [25] Alex Krizhevsky. Learning multiple layers of features from tiny images. *University of Toronto*, 05 2012.
- [26] Yi Li and Nuno Vasconcelos. Repair: Removing representation bias by dataset resampling. In *Proceedings of the IEEE/CVF Conference on Computer Vision and Pattern Recognition (CVPR)*, June 2019.
- [27] Yingwei Li, Qihang Yu, Mingxing Tan, Jieru Mei, Peng Tang, Wei Shen, Alan L. Yuille, and Cihang Xie. Shape-texture debiased neural network training. 2020.
- [28] Sungbin Lim, Ildoo Kim, Taesup Kim, Chiheon Kim, and Sungwoong Kim. Fast autoaugment. In H. Wallach, H. Larochelle, A. Beygelzimer, F. d'Alché-Buc, E. Fox, and R. Garnett, editors, Advances in Neural Information Processing Systems, volume 32. Curran Associates, Inc., 2019.
- [29] Junhyun Nam, Hyuntak Cha, Sungsoo Ahn, Jaeho Lee, and Jinwoo Shin. Learning from failure: De-biasing classifier from biased classifier. In H. Larochelle, M. Ranzato, R. Hadsell, M. F. Balcan, and H. Lin, editors, *Advances in Neural Information Processing Systems*, volume 33, pages 20673–20684. Curran Associates, Inc., 2020.
- [30] Rahaman Nasim, Baratin Aristide, Arpit Devansh, Draxler Felix, Lin Min, Hamprecht Fred, Bengio Yoshua, and Courville Aaron. On the spectral bias of neural networks. In *Proceedings of the 36th International Conference on Machine Learning*, 2019.
- [31] Yuval Netzer, Tao Wang, Adam Coates, Alessandro Bissacco, Bo Wu, and Andrew Ng. Reading digits in natural images with unsupervised feature learning. *NIPS*, 01 2011.
- [32] Anh Nguyen, Jason Yosinski, and Jeff Clune. Deep neural networks are easily fooled: High confidence predictions for unrecognizable images. *IEEE Conference on Computer Vision and Pattern Recognition (CVPR)*, pages 427–436, 12 2014.
- [33] Giambattista Parascandolo, Alexander Neitz, Antonio Orvieto, Luigi Gresele, and Bernhard Schölkopf. Learning explanations that are hard to vary. *CoRR*, abs/2009.00329, 2020.

- [34] Mohammad Pezeshki, Sékou-Oumar Kaba, Yoshua Bengio, Aaron C. Courville, Doina Precup, and Guillaume Lajoie. Gradient starvation: A learning proclivity in neural networks. CoRR, abs/2011.09468, 2020.
- [35] Ilija Radosavovic, Raj Prateek Kosaraju, Ross Girshick, Kaiming He, and Piotr Dollar. Designing network design spaces. In *IEEE/CVF Conference on Computer Vision and Pattern Recognition (CVPR)*, June 2020.
- [36] Marco Ribeiro, Sameer Singh, and Carlos Guestrin. "why should i trust you?": Explaining the predictions of any classifier. In *Proceedings of the 22nd ACM SIGKDD International Conference on Knowledge Discovery and Data Mining*, pages 1135–1144, 08 2016.
- [37] Shiori Sagawa, Pang Wei Koh, Tatsunori B. Hashimoto, and Percy Liang. Distributionally robust neural networks for group shifts: On the importance of regularization for worst-case generalization. *CoRR*, abs/1911.08731, 2019.
- [38] Glenn Shafer, Daniel Kahnerman, Paul Slovic, and Amos Tversky. Judgment under uncertainty: Heuristics and biases. *Journal of the American Statistical Association*, 79:223, 03 1984.
- [39] Christian Szegedy, Vincent Vanhoucke, Sergey Ioffe, Jon Shlens, and ZB Wojna. Rethinking the inception architecture for computer vision. 06 2016.
- [40] Dimitris Tsipras, Shibani Santurkar, Logan Engstrom, Alexander Turner, and Aleksander Madry. Robustness may be at odds with accuracy. In *International Conference on Learning Representations*, 2019.
- [41] Guillermo Valle-Perez, Chico Q. Camargo, and Ard A. Louis. Deep learning generalizes because the parameter-function map is biased towards simple functions. In *International Conference on Learning Representations*, 2019.
- [42] C. Wah, S. Branson, P. Welinder, P. Perona, and S. Belongie. The Caltech-UCSD Birds-200-2011 Dataset. Technical report, 2011.
- [43] Haohan Wang, Zexue He, and Eric P. Xing. Learning robust representations by projecting superficial statistics out. In *International Conference on Learning Representations*, 2019.
- [44] Felix Wichmann, Jan Drewes, Pedro Rosas, and Karl Gegenfurtner. Animal detection in natural scenes: Critical features revisited. *Journal of vision*, 10:6.1–27, 04 2010.
- [45] Saining Xie, Ross Girshick, Piotr Dollar, Z. Tu, and Kaiming He. Aggregated residual transformations for deep neural networks. pages 5987–5995, 07 2017.
- [46] Zhi-Qin J. Xu, Yaoyu Zhang, and Yanyang Xiao. Training behavior of deep neural network in frequency domain. page 264–274, 2019.
- [47] Sangdoo Yun, Dongyoon Han, Seong Joon Oh, Sanghyuk Chun, Junsuk Choe, and Youngjoon Yoo. Cutmix: Regularization strategy to train strong classifiers with localizable features. In *International Conference on Computer Vision (ICCV)*, 2019.
- [48] Sergey Zagoruyko and Nikos Komodakis. Wide residual networks. pages 87.1–87.12, 01 2016.
- [49] Hongyi Zhang, Moustapha Cisse, Yann Dauphin, and David Lopez-Paz. mixup: Beyond empirical risk minimization. 10 2017.
- [50] Yu Zhang, Mark Lewis, Michael Pellon, and Phillip Coleman. A preliminary research on modeling cognitive agents for social environments in multi-agent systems. *AAAI Fall Symposium Technical Report*, pages 116–123, 01 2007.

A More results on conceptual experiments

A.1 More cam visualizations

For better understanding, we plot more examples on cam visualization here.

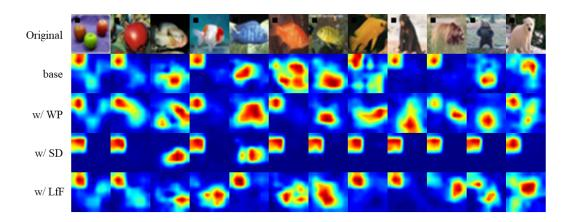


Figure 5: Supplementary cam visualizations on models trained on Shortcut-CIFAR100.

A.2 More experiments results

In the original experiments, we modified the first class in Shortcut-CIFAR100 and modified the other 99 class testing samples in CIFAR99. We extend this experiments by modifying the third class(fish). Specifically, in the revised Shortcut-CIFAR100, only samples of the third class are modified. In the revised CIFAR99, we held out the testing sample of the third class and revise all the testing samples of the remaining 99 classes. The results are presented in the following table.

Table 6: Top-1 accuracy(%) on revised Shortcut-CIFAR100 and revised CIFAR99.
--

Model	revised Shortcut-CIFAR100	revised CIFAR99
ResNet-56	63.57	25.55
ResNet-56 w/ WP	66.75	29.77
ResNet-56 w/ SD [34]	62.76	6.69
ResNet-56 w/ LfF [29]	63.29	27.57

B More questions on designing White Paper Assistance

Q3. Why repeat the process for multiple iterations?

Regarding this question, we answer it with intuitive reasoning and empirical evidence. Intuitively, a biased model cannot be perfectly amended with ease. Take "polishing" as a supportive example. The removal of unintended oxidization requires polishing on the appearance of an item back and forth, until a smoothing finish is accomplished. To verify the intuition, we conduct a controlled trial that we kept P=1 unchanged while modified M from 50 to 500. Aligned with our expectation, more rounds of schemes lead to a better refinement in learning, which results in a better generalization performance. Usually, we find that the performances often get the highest when M is approximately equal to the times real training images are trained per epoch, namely when the amount of training on the white paper is compatible with the amount of training on the real images.

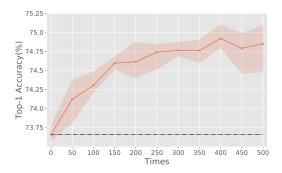


Figure 6: Final test accuracy as a function of iterations that we repeat the process for. The shaded areas represent the minimum and maximum results from 4 runs. Dashed dotted line denotes the baseline accuracy. Our approach receives near optimal performances when the amounts of training on white paper and real images are close to each other(In this case, the times of iteration of real image training for one epoch are 391).

C Explanations on Different Types of Images

Here we provide some further explanations on experiments regarding why choose using the white paper. In these experiments, we kept all the scheme details unchanged but only modified the images fed into the model(as in Algorithm 1, line 7).

Vanilla The baseline settings of training ResNet-56 on CIFAR-100. Gaussian Noise Images randomly sampled from standard normal distribution. Ice-cream Ice-cream images randomly sampled from ImageNet(Ice-cream class, n07614500). CIFAR-10 Images sampled from CIFAR-10.

D More experiments exploring behavior of White Paper Assistance

To begin with, we extended the experiments in Figure 4 (that determine the part that White Paper Assistance has more effect on) to other models. Two models were used to further demonstrate that White Paper Assistance mainly modifies the projection head and has little effect on the classification head of models(Table 7).

Table 7: Results on other architectures to suggest that the modifications of White Paper Assistance mainly happens on the convolutional layers.

Model	Original $C + f$	After White Paper Training $\tilde{\mathcal{C}} + \tilde{f}$	Combination #1 $\mathcal{C} + \tilde{f}$	Combination #2 $\tilde{\mathcal{C}} + f$
ResNet-110	74.18%	1.13%	74.26%	1.10%
Pyramid-110-270	81.31%	1.00%	81.30%	1.00%

In Section 5, we still report that White Paper Assistance would incur smaller changes in parameters and such changes would not devastate the inhere parameter distributions. The observations happen on the last convolutional layer of ResNet-110. Here we present more results about the changes and parameter distributions on other layers in Figure 7.

E Implementation Details

We describe the training implementation settings in detail.

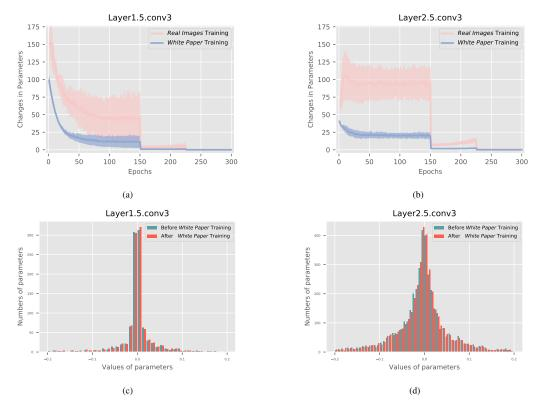


Figure 7: **Behavior of White Paper Assistance on other convolutional layer (a,b)** Changes in parameters of real images training and white paper training on other convolutional layers. The shaded areas indicate the standard deviations across 4 independent trails. **(c,d)** Parameter distributions before and after White Paper Assistance conducted on other convolutional layers of ResNet-110 at epoch 100.

E.1 Classification

CIFAR-100 For ResNet, SeResNet and ResNext, we set the number of training epochs to 300. The learning rate were set to 0.1 and was decaying by the factor of 0.1 at epoch 150 and 225. We used SGD optimizer, and the minibatch size, momentum, weight decay were set to 128, 0.9, and 0.0001, respectively. When training, we set $P = 1, \lambda = 1$.

For Wide ResNet, we changed the training epochs to 200. Then the learning rate was decaying by the factor of 0.2 at epoch 60, 120, 160, respectively. When training, we set $P = 1, \lambda = 0.5$.

For DenseNet, we changed the mini-batch size to 64 following the common practice. When training, we set $P=1, \lambda=1$.

For PyramidNet, the learning rate rose to 0.25 and we set $P = 1, \lambda = 0.5$ when training.

For all the experiments on CIFAR-100, we adopted the standard data augmentation techniques including Horizontal Flipping and Random Cropping.

CIFAR-10 We adopted the same training strategy as on CIFAR100.

SVHN We held all the hyper-parameters unchanged but did not adopt any data augmentation techniques. When training, we set $P = 1, \lambda = 0.1$.

tiny-ImageNet We adopted the same training strategy as on CIFAR100 except that we changed the mini-batch size to 256.

On fine-grained benchmark datasets, we trained ResNet-50 from scratch and set the training epochs to 300 to ensure convergence. The learning rate was set to 0.1 and decayed by 0.1 at epoch 150, 225. The mini-batch size, momentum, and weight decay were set to 16, 0.9, and 0.0001, respectively. The following contents move on to discuss the data augmentation techniques we used.

CUB-200-2011 and Standford Cars For these two datasets, we first resized images to 600×600 and cropped them to 448×448 . Then we adopted the Random Horizontal Flipping.

Standford Dogs For the Standford Dogs, we resized images to 256×256 and cropped them to 224×224 . Then we also adopted the Random Horizontal Flipping.

E.2 Imbalanced Classification

Both Long-tailed CIFAR-100 and CIFAR-10 follow an exponential decay in sample size across different classess. The ratio ρ is used to denote the ratio between sample sizes of the most frequent and least frequent class. Figure 8 depicts the sample distributions of Long-tailed CIFAR-100.

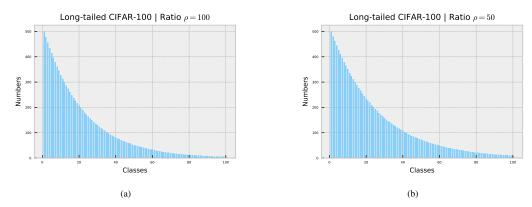


Figure 8: Number of training examples per class in Long-tailed CIFAR-100.

For implementation details, we adopted the same setting as those suggested in [2].⁴

F White Paper Assistance leads to further improvements over other techniques.

The experiments presented here are designed to pinpoint the compatibility of WP. Consequently, we highlight that achieving state-of-the-art results is not the objective. As reported in Table 8, our approach consistently makes further improvements. When combined with Mixup, we set $P=1, \lambda=1$. For Autoaugment, we adopted the implementation of publicly available code.⁵ When training, we set $P=1, \lambda=1.5$. For FastAutoaugment, we adopted the implementation of publicly available code ⁶ and set $P=1, \lambda=1$. For label smooth, we set the smoothing parameter to 0.1 and set $P=1, \lambda=1$.

G Metrics and Comprehensive Results on Robustness

To evaluate the performance of White Paper Assistance on robustness to common corruptions, we refer to the metrics used in tiny-ImageNet-C. Specifically, when evaluating performances of baselines, we took four trained classifiers f trained with vanilla settings. Then we tested the classifier on each corruption type c at each level of severity $s \in \{1, 2, 3, 4, 5\}$. We used $E_{s,c}^f$ to denote the top-1 error

⁴https://github.com/kaidic/LDAM-DRW

 $^{^{5}} https://github.com/DeepVoltaire/AutoAugment/blob/master/autoaugment.py \\$

⁶https://github.com/ildoonet/cutmix/blob/master/autoaug/archive.py

Table 8: Top-1 error rates(%) over different techniques.

Method	vanilla	+ White Paper Assistance
ResNet-110 + White Paper Assistance	23.65 ± 0.09	-
ResNet-110 + Mixup	22.13 ± 0.10	21.80 ± 0.23
ResNet-110 + AutoAugment ResNet-110 + FastAutoAugment	21.70 ± 0.03 22.46 ± 0.05	$ \begin{array}{r} 21.12 \pm 0.29 \\ 21.73 \pm 0.15 \end{array} $
ResNet-110 + Label Smoothing	24.68 ± 0.07	23.41 ± 0.07

rates. Then the average corruption error of all baseline models in corruption c should be:

$$CE_c = \frac{1}{4 \times 5} \sum_{f=1}^{4} \sum_{s=1}^{5} E_{s,c}^f$$
 (2)

Then we aggregated all the CE_c to compute the mean corruption error values to all the corruption:

$$mCE = \frac{1}{15} \sum_{c=1}^{15} CE_c = \frac{1}{4 \times 5 \times 15} \sum_{c=1}^{15} \sum_{f=1}^{4} \sum_{s=1}^{5} E_{s,c}^f$$
 (3)

Here, we report the results of all the models tested in Table 9.

Table 9: Comprehensive corruption error results of baseline and White Paper Assistance on single model. "Clean" here denote the top-1 error rate of the model on the clean version of tiny-ImageNet.

				NOISE			BL	UR			WE	EATHER			DIGI	TAL	
Model	Clean	avgCE	gaussian	shot	impulse	defocus	glass	motion	zoom	snow	frost	fog	brightness	contrast	elastic	pixelate	jpeg
ResNet-110	37.41	77.29	82.03	77.89	81.07	86.28	83.91	79.92	83.91	77.05	72.83	73.29	69.23	87.70	75.32	62.31	66.68
ResNet-110	37.21	78.41	84.16	80.99	81.85	85.84	83.97	80.27	83.56	78.72	75.51	75.16	69.13	88.97	75.35	64.96	67.75
ResNet-110	37.90	78.76	83.01	79.60	81.85	87.18	84.29	81.52	85.53	78.51	74.85	74.07	70.95	88.56	76.53	66.37	68.63
ResNet-110	38.11	78.81	83.50	79.98	82.10	87.67	84.90	81.60	85.60	78.18	75.28	76.38	70.14	89.60	76.05	64.11	67.08
ResNet-110+WP	35.39	76.01	81.08	76.86 78.58 78.08 77.78	80.00	85.16	82.78	79.41	82.90	74.85	72.31	73.09	66.74	87.63	73.14	60.73	63.44
ResNet-110+WP	35.60	75.66	82.84		80.38	83.34	82.55	76.86	80.69	75.37	71.43	71.92	66.05	87.65	72.45	61.12	63.70
ResNet-110+WP	35.76	76.28	82.77		81.56	84.73	83.24	78.36	82.06	76.17	72.73	72.55	65.57	87.12	72.32	61.27	64.64
ResNet-110+WP	35.56	75.55	81.80		79.81	83.91	82.50	77.67	81.84	74.84	71.54	71.34	65.54	86.88	72.38	62.03	63.41

H Effects of Parameters

We evaluated the effect of probability P and strength λ when training ResNet-56 in CIFAR-100 using the aforementioned settings. We first inspected the performances for different choices of $P \in \{0, 0.2, 0.4, 0.6, 0.8, 1\}$ when $\lambda = 1$. Specifically, P = 0 denotes the baseline without applying White Paper Assistance. In Figure 9 (a), we observe that White Paper Assistance consistently achieves a performance boost even in a small participation rate. Then we turned our attention to another hyper-parameter λ that also plays an important role during training. Here we tried different choices with $\lambda \in \{0, 0.2, 0.4, 0.6, 0.8, 1.0, 1.2, 1.4, 1.6, 1.8\}$ while keeping P = 1. Figure 9 (b) characterizes the evolution of performances on varying λ . The best performance can be achieved when λ is set to 1.

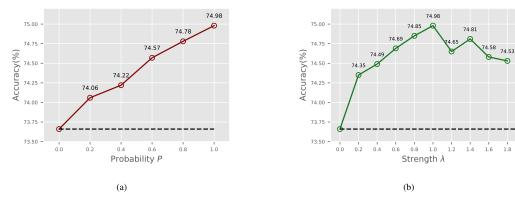


Figure 9: Effects of Probability P and Strength λ .