Inferring Temporal Logic Properties from Data using Boosted Decision Trees

Erfan Aasi¹, Cristian Ioan Vasile², Mahroo Bahreinian¹, and Calin Belta¹

Abstract-Many autonomous systems, such as robots and self-driving cars, involve real-time decision making in complex environments, and require prediction of future outcomes from limited data. Moreover, their decisions are increasingly required to be interpretable to humans for safe and trustworthy coexistence. This paper is a first step towards interpretable learning-based robot control. We introduce a novel learning problem, called incremental formula and predictor learning, to generate binary classifiers with temporal logic structure from time-series data. The classifiers are represented as pairs of Signal Temporal Logic (STL) formulae and predictors for their satisfaction. The incremental property provides prediction of labels for prefix signals that are revealed over time. We propose a boosted decision-tree algorithm that leverages weak. but computationally inexpensive, learners to increase prediction and runtime performance. The effectiveness and classification accuracy of our algorithms are evaluated on autonomousdriving and naval surveillance case studies.

I. INTRODUCTION

To cope with the complexity of robotic tasks, machine learning techniques have been employed to capture their temporal and logical structure from data. The drive to provide interpretable learning-based robot control, where robots can explain their actions and decisions to interact with humans, has led to integration of formal methods and temporal logics [1] in machine learning frameworks [2], [3], [4], [5], [6], [7], [8], [9], [10], [11]. In this paper, we make the first step towards interpretable, real-time, learning based control, by learning temporal logic properties from time-series data and predicting their satisfaction in real-time.

A unique challenge in applying machine learning methods to robotics is that robots must make decisions with partiallyrevealed information. Specifically, robots need to take actions before events are completed. Consider, for example, a selfdriving car that must be able to predict, from the behavior of surrounding cars, whether it needs to stop for crossing pedestrians at the end of a road, when visibility to the end of the road is obstructed. The car should not wait until it is certain of the presence of pedestrians to take action, as it might not be able to avoid them. Moreover, it is also required to explain the decision of whether to stop or not (see Sec. III-A for a detailed account of this scenario). In this paper, we use Signal Temporal Logic (STL) [12] to provide an interpretable output of the learning process. In our framework, the satisfaction of STL formulas can be predicted from data on events that have yet to finish.

Early methods for mining temporal logic properties from data require template formulae [2], [3], [4]. Statistical methods based on simulations of system models are used to determine the parameters of the formulas. In [5], a general supervised learning framework that could infer both the structure and the parameters of a formula from data is presented. The approach is based on lattice search and parameter synthesis, which makes it general, but inefficient. An efficient decision tree-based framework is introduced in [6], and extended to *online learning* in [13], where constraints on formulae structure are imposed in exchange for performance. Other works consider learning temporal logic formulae from positive examples only [7], via clustering [8] (i.e., unsupervised setting), using automata-based methods for untimed specifications [9], [10], and for past-time semantics [11]. Once formulae are generated, monitoring methods [12] are available to assess their satisfaction at runtime. The output of a monitor depends only on the current signal history, and, most of the time, is inconclusive (i.e., it cannot decide either satisfaction or violation). None of these methods leverage available data to predict signal labels ahead of time, and optimize the learned temporal formulae for label prediction. Moreover, the setting that we consider in this paper differs from online learning, where new data instances (signals) are made available one at a time. We are interested in the case where the data samples themselves are incomplete, and revealed over time.

In this paper, we introduce the incremental formula and predictor learning problem for binary classification, where the goal is to generate a pair $(\phi, Pred)$, where ϕ is a STL formula and Pred is a prediction function for ϕ , which together form a classifier of prefix signals. The classifiers have the required logical structure for interpretability, while the satisfaction predictors enable evaluation of signals in real time. To construct such a classifier-predictor pair, we propose a boosted decision-tree (BDT) based approach. Multiple models with weak predictive power and low computational cost are combined to improve prediction accuracy [14]. The weak learning models are bounded-depth decision trees (DT). During learning, data samples (signals) are weighted against the DTs to determine their overall influence on the output of the ensemble, similar to AdaBoost [15]. We propose a heuristic inspired by [16], [17], to decide when to update DT learners as we consider prefix signals of increasing duration. Our boosted algorithm can also be applied to the traditional offline learning. We evaluate the performance of our algorithms in autonomous-driving and naval surveillance scenarios. We show performance gains and increased prediction power compared to baselines from [6].

The main contributions of the paper are: (a) a novel

^{*}This work was partially supported by the NSF under grants IIS-2024606 and IIS-1723995 at Boston University.

¹Erfan Aasi, Calin Belta, and Mahroo Bahreinian are with Boston University, Boston, MA 02215, USA eaasi@bu.edu, cbelta@bu.edu, mahroobh@bu.edu

²Cristian Ioan Vasile is with Lehigh University, Bethlehem, PA 18015, USA cvasile@lehigh.edu

incremental learning problem that provides predictions of labels from prefix signals revealed over time; (b) a new temporal logic inference framework based on BDTs that can be applied for both offline and incremental problems; (c) an exact MILP encoding for computing STL formulas with minimum impurity at the nodes of a decision tree; (d) case studies that highlight the prediction and runtime performance of the proposed learning algorithms in naval docking and autonomous-driving scenarios.

II. PRELIMINARIES

Let \mathbb{R} , \mathbb{Z} , $\mathbb{Z}_{\geq 0}$ denote the sets of real, integer, and nonnegative integer numbers, respectively. With a slight abuse of notation, given $a,b\in\mathbb{Z}_{\geq 0}$ we use $[a,b]=\{t\in\mathbb{Z}_{\geq 0}\mid a\leq t\leq b\}$. The cardinality of a set is denoted by $|\cdot|$. Let $T\in\mathbb{Z}_{\geq 0}$ be a time horizon. A (discrete-time signal) s is a function $s:[0,T]\to\mathbb{R}^n$ that maps each (discrete) time point $t\in[0,T]$ to an n-dimensional vector s(t) of real values. Each component of s is denoted as $s_j,j\in[1,n]$. The prefix of s up to time point t is denoted by s[0:t].

Signal Temporal Logic (STL) was introduced in [12]. Informally, STL formulae used in this paper are made of predicates defined over components of real-valued signals in the form $s_j(t) \sim \pi$, where $\pi \in \mathbb{R}$ is a threshold, and $\sim \in \{\geq, <\}$, connected using Boolean operators, such as \neg , \land , \lor , and temporal operators, such as $\mathbf{G}_{[a,b]}$ (always) and $\mathbf{F}_{[a,b]}$ (eventually). The semantics are defined over signals. For example, formula $\mathbf{G}_{[3,6]}s_3 < 1$ means that, for all times 3,4,5,6, component s_3 of a signal s is less than 1, while formula $\mathbf{F}_{[3,10]}\mathbf{G}_{[0,2]}s_2 > 4$ expresses that at some time between 3 and 10, $s_2(t)$ becomes larger than 4 and remains larger than 4 for at least 3 consecutive time points.

STL has both qualitative (Boolean) and quantitative semantics. We use $s(t) \models \phi$ to denote Boolean satisfaction at time t, and $s \models \phi$ as short for $s(0) \models \phi$. The quantitative semantics is given by a robustness degree (function) [18] $\rho(s,\phi,t)$, which captures the degree of satisfaction of a formula ϕ by a signal s at time t. Positive robustness ($\rho(s,\phi,t) \geq 0$) implies Boolean satisfaction $s(t) \models \phi$, while negative robustness ($\rho(s,\phi,t) < 0$) implies violation. For brevity, we use $\rho(s,\phi) = \rho(s,\phi,0)$.

The horizon $hrz(\phi)$ of a STL formula ϕ is the minimum amount of time necessary to decide its satisfaction. For example, the horizons of the two formulas given above are 6 and 12, respectively. Weighted STL (wSTL) [19] is an extension of STL that has the same qualitative semantics as STL, but has weights associated with the Boolean and temporal operators, which modulate its robustness degree. In this paper, we restrict our attention to a fragment of wSTL with weights on conjunctions only. For example, the wSTL formula $\phi_1 \wedge^{\alpha} \phi_2$, $\alpha = (\alpha_1, \alpha_2) \in \mathbb{R}^2_{>0}$, denotes that ϕ_1 and ϕ_2 must hold with priorities α_1 and α_2 .

Parametric STL (PSTL) [2] is an extension of STL, where the endpoints a,b of the time intervals in the temporal operators and the thresholds π in the predicates are parameters. The set of all possible valuations of all parameters in a PSTL formula ψ is called the parameter space, and is denoted by Θ . A particular valuation is denoted by $\theta \in \Theta$, and the corresponding formula by ψ_{θ} .

III. PROBLEM FORMULATION

A. Motivating Example

Consider an autonomous vehicle (referred to as *ego*) driving in the urban environment shown in Fig. 1. The scenario contains a pedestrian and another car, which is assumed to be driven by a "reasonable" human, who obeys traffic laws and common-sense driving rules. Ego and the other car are in different, adjacent lanes, moving in the same direction on an uphill road. We assume that the other car is ahead of ego. The vehicles are headed towards an intersection without any traffic lights. There is an unmarked cross-walk at the end of the road before the intersection. When the pedestrian crosses the street, the other car brakes to stop before the intersection. If the pedestrian does not cross, the other car keeps moving without decreasing its velocity.

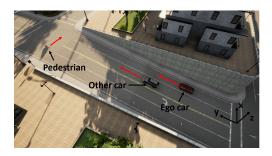


Fig. 1. Autonomous-driving scenario implemented in CARLA [20]

We assume that ego does not have a clear line-of-sight to the pedestrian crossing the street at the intersection, because of the other car and because of the uphill shape of the road. The goal is to develop a method allowing ego to infer whether a pedestrian is crossing the street by observing the behavior (e.g., position and velocity over time) of the other car.

We assume that labeled behaviors (labels indicate whether a pedestrian is crossing or not) are available, and we formulate the problem as a two-class classification problem. First, we develop a method that infers an STL formula that classifies whole trajectories (i.e, from their initial time to their final common horizon). Second, motivated by the fact that we want to eventually use such classifiers for real-time control, we propose a method that learns both a formula and a satisfaction predictor during the execution. Using this, we will be able to predict the label of an evolving behavior. For example, ego will be able to make online predictions of whether a pedestrian is crossing by observing the behavior of the other car.

B. Problem Statement

Let $C = \{C_n, C_p\}$ be the set of possible classes, where C_n and C_p are the labels for the negative and positive classes, respectively. We consider a labeled data set with N data samples as $S = \{(s^i, l^i)\}_{i=1}^N$, where s^i represents the i^{th} signal and $l^i \in C$ is its label.

Problem 1 (Formula Learning): Given a labeled data set $S=\{(s^i,l^i)\}_{i=1}^N,$ find an STL formula ϕ that minimizes the

Misclassification Rate $MCR(\phi)$ defined below:

$$\frac{\left|\left\{s^{i}\mid(s^{i}\models\phi\wedge l^{i}=C_{n})\vee(s^{i}\nvDash\phi\wedge l^{i}=C_{p})\right\}\right|}{N}\tag{1}$$

Problem 1, considered in [6], [5], evaluates the classification formula ϕ over whole signals from their start to the horizon T. In contrast, we want to capture prediction performance on prefix signals that have yet to reach the horizon T. This *incremental* requirement is formalized below.

Problem 2 (Formula and Predictor Learning): Given a labeled data set $S = \{(s^i, l^i)\}_{i=1}^N$, find an STL formula ϕ and a satisfaction predictor $Pred(s[0:t], \phi)$, such that the Incremental Misclassification Rate $IMCR(\phi, Pred)$ defined as

$$\frac{1}{T} \sum_{t=1}^{T} \frac{|\{s^{i} \mid (Pred(s^{i}[0:t], \phi) = C_{p} \wedge l^{i} = C_{n}) \vee N}{N}$$

$$\frac{(Pred(s^{i}[0:t], \phi) = C_{n} \wedge l^{i} = C_{p})\}|}{N}$$
(2)

is minimized, where Pred maps prefix signals $s^i[0:t]$ to a label C_n or C_p that represents the satisfaction prediction of $s^i[0:t]$ with respect to ϕ .

Discussion: In both Problems 1 and 2, formula ϕ is learnt offline from a batch of labelled signals. The main difference between the learning algorithms solving Problems 1 and 2 is their usage after learning, i.e, during deployment. A formula ϕ learnt using Problem 1 can classify a signal s only if the signal is known all the way to the final time T, i.e. s[0:T]. However, $(\phi, Pred)$ that solves Problem 2 classifies signals that evolve in time. In other words, at every t, a class prediction is made for s[0:t].

To illustrate these ideas, consider the autonomous driving example from Sec. III-A. Data collection for both Problems 1 and 2 is performed off-line using simulations, real footage from traffic-light cameras, or ego's on-board sensors. During deployment, ego can only use the motion (position, velocity) history of the other car up to current time t to infer the presence of a pedestrian. Based on the prediction, ego can decide whether to slowdown or stop. Thus, the earlier good predictions are made, the more time the controller has to compute safe plans. Good predictions in this case are captured by the misclassification rate at each time t.

IV. SOLUTION TO PROBLEM 1

In this section, we propose a solution to Pb. 1 based on BDTs. Our algorithm grows multiple binary DTs based on AdaBoost [15] that combines weak learners trained on weighted data samples. Weights represent difficulty of correct classification. After training a weak learner, the weights of correctly classified samples are decreased and weights of misclassified samples increased.

In Sec. IV-A and IV-B, we introduce the BDT construction and computation of single DT methods, respectively. We describe methods' meta parameters in Sec. IV-C. We pose the computation of decision queries associated with trees' nodes as an optimization problem in Sec. IV-D, and propose a MILP approach to solve them exactly. Lastly, we explain translation of computed BDTs to STL formulas in Sec. IV-E.

A. Boosted Decision Tree Algorithm

The BDT algorithm in Alg. 1 is based on the AdaBoost method. The algorithm takes as input the labeled data set S, the weak learning model \mathcal{A} , and the number of learners (trees) B. In our approach, the weak learning model \mathcal{A} is the binary DT algorithm Alg. 2.

Algorithm 1 Boosted Decision Tree (BDT) Algorithm

```
1: Input: S = \{(s^i, l^i)\}_{i=1}^N, A, B

2: Output: final classifier f_T(\cdot)

3: Initialize: \forall (s, l) \in S : D_1((s, l)) = 1/|S|

4: for b = 1, ..., B:

5: A(S, D_b) \Rightarrow \text{DT classifier } f_b

6: \epsilon_b \leftarrow \sum_{(s, l) \in S} D_b((s, l)) \cdot \mathbf{1}[l \neq f_b(s)]

7: \alpha_b \leftarrow \frac{1}{2} \ln (\frac{1}{\epsilon_b} - 1) \in \mathbb{R}

8: D_{b+1}((s, l)) \propto D_b((s, l)) \exp(-\alpha_b \cdot l \cdot f_b(s))

9: return f_{total}(s) = \text{sign}(\sum_{b=1}^B \alpha_b \cdot f_b(s))
```

Initially, all data samples are weighted equally (line 3). The algorithm iterates over the number of trees (line 4). At each iteration, the weak learning algorithm \mathcal{A} constructs a single decision tree f_b based on data set S and current samples' weights D_b (line 5). Next, the weighted misclassification error of the constructed tree ϵ_b is computed (line 6) that determines the weight of the current tree α_b (line 7). At the end of each iteration, the samples' weights are updated and normalized (denoted by ∞) based on the performance of the current tree (line 8). The final output is computed as $f_{total}(\cdot)$ (line 9) that assigns a label to each data sample based on the weighted majority vote over all the DTs. For simplicity, we abuse notation and consider $C_p=1$ and $C_n=-1$, such that $f_b(\cdot)\in\{-1,1\}$ for all $b\in[1,B]$.

B. Single Decision Tree Construction

Decision trees (DTs) [21], [22] are sequential decision models with hierarchical structures. In our framework, DTs operate on signals with the goal of predicting their labels. Their construction is summarized in Alg. 2, and is similar to [6]. However, we modify Alg. 2 to use weighted impurity measures (see Sec. IV-C) based on sample weights D that modulate the computation of nodes (lines 5,7), and partitioning of node data (line 9).

Algorithm 2 Parameterized single decision tree A

```
1: Meta-Parameters: \mathcal{P}, \mathcal{J}, stop

2: Input: S = \{(s^i, l^i)\}_{i=1}^N, \phi^{path}, h, D

3: Output: sub-tree \mathcal{T}

4: if stop(\phi^{path}, h, S) then

5: \mathcal{T} \leftarrow leaf(arg \max_{c \in C} \{p(S, c, D; \phi^{path})\})

6: return \mathcal{T}

7: \phi^* = \underset{\psi \in \mathcal{P}, \theta \in \Theta}{\operatorname{argmax}} \mathcal{J}(S, partition(S, D, \psi_{\theta} \wedge \phi^{path}))

8: \mathcal{T} \leftarrow non\_terminal(\phi^*)

9: S_{\mathcal{T}}^*, S_{\mathcal{L}}^* \leftarrow partition(S, D, \phi^{path} \wedge \phi^*)

10: \mathcal{T}.left \leftarrow \mathcal{A}(\phi^{path} \wedge \phi^*, S_{\mathcal{T}}^*, D, h + 1)

11: \mathcal{T}.right \leftarrow \mathcal{A}(\phi^{path} \wedge \phi^*, S_{\mathcal{L}}^*, D, h + 1)

12: return \mathcal{T}
```

To limit the size and complexity of DTs, we consider three meta-parameters in Alg. 2: (1) PSTL primitives \mathcal{P} capturing possible ways to split the data at each node, (2) impurity measures \mathcal{J} to select the best primitive at each node, and (3) stop conditions stop to limit the DTs' growth. The meta-parameters are explained in Sec. IV-C.

Alg. 2 is recursive, and takes as input (1) the set of labeled signals S reaching the node. (2) the path formula ϕ^{path} from the root to the node (explained in Sec. IV-E), (3) the depth h from the root to the node, and (4) the samples' weights D computed in Alg. 1. First, the stop conditions stop are checked (line 4). If they are satisfied, a single leaf is returned marked with label c (line 5) according to its classification performance (explained in IV-C.2). Otherwise, the impurity optimization problem is solved over all primitives and their valuations to find the best STL primitive ϕ^* (line 7), see Sec. IV-D. Next, data set S is partitioned according to the path formula $\phi^{path} \wedge \phi^*$ (line 9), and the algorithm is reiterated for the left and right sub-trees (lines 10-11) with their corresponding partitioned data and depth h + 1. For simplicity, we group signals with zero robustness with respect to ϕ^* in S_{\top}^* , and consider them satisfying.

C. Meta Parameters

1) PSTL primitives \mathcal{P} : The splitting rules at each node are simple PSTL formulas, called *primitives*, of two types [6]: first-order primitives \mathcal{P}_1 : $\mathbf{G}_{[t_0,t_1]}(s_j \sim \pi)$, $\mathbf{F}_{[t_0,t_1]}(s_j \sim \pi)$; and second order primitives \mathcal{P}_2 : $\mathbf{G}_{[t_0,t_1]}(\mathbf{F}_{[0,t_3]}(s_j \sim \pi))$, $\mathbf{F}_{[t_0,t_1]}(\mathbf{G}_{[0,t_3]}(s_j \sim \pi))$. Decision parameters for \mathcal{P}_1 are (t_0,t_1,π) , and for \mathcal{P}_2 are (t_0,t_1,t_3,π) .

 (t_0,t_1,π) , and for \mathcal{P}_2 are (t_0,t_1,t_3,π) . 2) Impurity measure \mathcal{J} : We use Misclassification Gain (MG) impurity measure [21] as a criterion to select the best primitive at each node. Given a finite set of signals S, an STL formula ϕ , and the subsets of S that are partitioned based on ϕ as S_{\top} , $S_{\perp} = partition(S, \phi)$, we have:

$$MG(S, \{S_{\top}, S_{\bot}\}) = MR(S) - \sum_{\bigotimes \in \{\top, \bot\}} p_{\bigotimes} MR(S_{\bigotimes})$$
 (3)

$$MR(S) = \min(p(S, C_p; \phi), p(S, C_n; \phi)), \tag{4}$$

where the p parameters are the partition weights of the signals based on their labels and formula ϕ . In the canonical definition of impurity measures [23], these are

$$p_{\otimes} = \frac{|S_{\otimes}|}{|S|}, \, \otimes \in \{\top, \bot\}, \quad p(S,c;\phi) = \frac{|\{(s^i,l^i) \,|\, l^i = c\}|}{|S|}.$$

We extend the robustness-based impurity measures in [6] to account for the sample weights D_b from the BDT algorithm. The boosted impurity measures are defined by partition weights

$$p_{\otimes} = \frac{\sum_{(s^{i}, l^{i}) \in S_{\otimes}} D_{b}((s^{i}, l^{i})) \cdot r(s^{i}, \phi)}{\sum_{(s^{i}, l^{i}) \in S} D_{b}((s^{i}, l^{i})) \cdot |r(s^{i}, \phi)|}, \quad \otimes \in \{\top, \bot\}$$

$$p(S, c; \phi) = \frac{\sum_{(s^{i}, l^{i}) \in S, l^{i} = c} D_{b}((s^{i}, l^{i})) \cdot |r(s^{i}, \phi)|}{\sum_{(s^{i}, l^{i}) \in S} D_{b}((s^{i}, l^{i})) \cdot |r(s^{i}, \phi)|}$$
(5)

This formulation also works for other types of impurity measures, such as information and Gini gains [23].

3) Stop Conditions: There are multiple stopping conditions that can be considered for terminating Alg. 2. In this paper, we set the stop conditions to either when the trees

reach a given depth, or all the signals are correctly classified.

D. Optimization

In the optimization problem for selecting the best primitive in Alg. 2, line 7, we use the MG impurity measure in (3) as cost function. The search space covers all candidate primitives and their valuations. Due to the nature of the cost function, nonlinear solvers have been employed in the literature. Here, we propose a novel Mixed-Integer Linear Program (MILP) formulation of the problem. In Sec. VI-B, we compare the MILP formulation with a Particle Swarm Optimization (PSO) [24] implementation.

MILP Formulation: We linearize the MG impurity measure using techniques similar to [25], [26] to formulate a MILP. Note that the first term in (3) only depends on ϕ^{path} and is constant with respect to the primitive of the current node. Thus, maximizing the MG impurity in (3) is equivalent to minimizing the second term

$$\sum_{\varnothing \in \{\top, \bot\}} p_{\varnothing} \cdot MR(S_{\varnothing}) = p_{\top} MR(S_{\top}) + p_{\bot} MR(S_{\bot}), \quad (6)$$

where, for simplicity of notation, we write (4) as $MR(S_{\otimes}) = \min(p_{\otimes,p}, p_{\otimes,n})$ and (5) as

$$p_{\top} = \frac{R_{\top}}{R}, \quad p_{\perp} = \frac{R_{\perp}}{R}, \quad p_{\otimes,p} = \frac{R_{\otimes,p}}{R_{\otimes}}, \quad p_{\otimes,n} = \frac{R_{\otimes,n}}{R_{\otimes}}$$

After simplification, the cost function in (6) becomes

$$\mathcal{J} = \min(R_{\top,p}, R_{\top,n}) + \min(R_{\perp,p}, R_{\perp,n}), \tag{7}$$

where we eliminated the total robustness R in the denominator for numerical stability and efficiency. We write the first element in (7) as $R_{\top,p} = \sum_{s^i \in S_\top, l^i = C_p} D_b^i \ |r^i| = \sum_{s^i \in S, \, l^i = C_p} \max\{D_b^i \ r^i, 0\}$, where $r^i = \rho(s^i, \phi_{path} \land \phi)$ is the robustness of signal s^i , and D_b^i is its weight. Similarly, we have $R_{\top,n} = \sum_{s^i \in S, \, l^i = C_n} \max\{D_b^i \ r^i, 0\}$, while $R_{\perp,p}$ and $R_{\perp,n}$ are negative sums of min terms.

We encode the robustness values r^i of signals as Mixed-Integer Linear Constraints (MILCs)

$$r^{i} = \min\{\rho(s^{i}, \phi_{path}), \rho(s^{i}, \phi)\} = \min\{q^{i}, \gamma^{i}\},$$

where $q^i = \rho(s^i, \phi_{path})$ is a constant with respect to the decision variables Θ associated with ϕ , and $\gamma^i = \rho(s^i, \phi)$.

First-order primitives: We first assume that the first order primitive is $\phi = \mathbf{G}_{[t_0,t_1]} s_\ell^i \geq \pi$, and then we show how the procedure is applied to the other types of primitives.

We have $\gamma^i = \min_{t \in I} \{s^i_\ell(t) - \pi\} = \min_{t \in I} \{s^i_\ell(t)\} - \pi$, $I = [t_0, t_1]$. Denote $w^i_{t_0, t_1} = \min_{t \in I} \{s^i_\ell(t)\}$. Let $\xi_{t_0, t_1} \in \{0, 1\}$ be binary variables associated with integer ranges $[t_0, t_1] \subseteq \mathbb{Z}_{\geq 0}, \ 0 \leq t_0 \leq t_1 \leq T$, where T is the (common) horizon of the signals. We encode the robustness γ^i as

$$\gamma^i = \sum_{t_0,t_1} w_{t_0,t_1} \xi_{t_0,t_1} - \pi, \forall i, \text{ and } \sum_{t_0,t_1} \xi_{t_0,t_1} = 1.$$

Denote by $P(\{s^i\}_i)$ the procedure to compute $\theta^* = \operatorname{argmax}_{\theta \in \Theta} \mathcal{J}(\{s^i\}_i)$ for primitive $\phi_{\theta}^{\mathbf{G}, \geq} = \mathbf{G}_{[t_0, t_1]} s_j^i \geq \pi$. Since

$$\phi_{\theta}^{\mathbf{G},<} = \mathbf{G}_{[t_0,t_1]} s_j^i < \pi = \mathbf{G}_{[t_0,t_1]} (-s_j^i) \ge (-\pi)$$

$$= \mathbf{G}_{[t_0,t_1]} (-s_j^i) \ge \pi' = \phi_{\theta'}^{\mathbf{G},\ge},$$
(8)

we can solve $\theta^* = \arg\max_{\theta \in \Theta} J(\{-s^i\}_i)$ for primitive $\phi_{\theta}^{\mathbf{G},<}$ using the same procedure $P(\cdot)$, i.e., $\theta^* = P(\{-s^i\}_i)$. Furthermore, we have

$$\phi_{\theta}^{\mathbf{F},<} = \mathbf{F}_{[t_0,t_1]} s_j^i < \pi = \neg \mathbf{G}_{[t_0,t_1]} s_j^i \ge \pi = \neg \phi_{\theta}^{\mathbf{G},\ge}, \phi_{\theta}^{\mathbf{F},\ge} = \mathbf{F}_{[t_0,t_1]} s_j^i \ge \pi = \neg \mathbf{G}_{[t_0,t_1]} s_j^i < \pi = \neg \phi_{\theta}^{\mathbf{G},<},$$
(9)

which means that, if we have already computed the parameters for the primitives $\phi_{\theta}^{\mathbf{G},\geq}$ and $\phi_{\theta}^{\mathbf{G},<}$, we do not need to solve separate problems to find the parameters for $\phi_{\theta}^{\mathbf{F},<}$ and $\phi_{\theta}^{\mathbf{F},\geq}$ as they are related to each other according to (9).

Second-order primitives: The MILC encoding of second-order primitives is similar to the first-order ones. Consider the primitive $\phi = \Box_{[t_0,t_1]}(\Diamond_{[0,t_3]}s^i_j \geq \pi)$, and denote $w^i_{t_0,t_1,t_3} = \min_{t \in [t_0,t_1]} \{\max_{t' \in [t,t+t_3]} \{s^i_j(t')\}\}$. Let $\xi_{t_0,t_1,t_3} \in \{0,1\}$ be binary variables associated with integer ranges $[t_0,t_1]([0,t_3]) \subseteq \mathbb{Z}_{\geq 0}, \ 1 \leq t_3 \leq T, \ 0 \leq t_0 \leq t_1 \leq T-t_3$, where T is the (common) horizon of the signals. We encode the robustness γ^i as

$$\gamma^i = \sum_{t_0,t_1,t_3} w_{t_0,t_1,t_3} \xi_{t_0,t_1,t_3} - \pi, \forall i, \text{ and } \sum_{t_0,t_1,t_3} \xi_{t_0,t_1,t_3} = 1$$

The encoding of the other second-order primitives follows similarly to the procedure for first-order primitives.

E. Decision trees to formulas

We use the method from [6], shown in Alg. 3, to convert a DT to an STL formula. The algorithm is invoked from the root, and builds the formula that captures all branches that end in leaves marked C_p .

Algorithm 3 Tree to STL formula - $Tree2STL(\cdot)$

- 1: **Input:** node \mathcal{T} **Output:** STL formula ϕ
- 2: if \mathcal{T} is a leaf and is marked with C_p/C_n then
- 3: return \top/\bot
- 4: $\phi_l = (\mathcal{T}.prim \wedge Tree2STL(\mathcal{T}.left))$
- 5: $\phi_r = (\neg \mathcal{T}.prim \land Tree2STL(\mathcal{T}.right))$
- 6: **return** $\phi = \phi_l \vee \phi_r$

The BDT method returns a set of formulas and associated weights $\{(\phi_b,\alpha_b)\}_{b=1}^B$ used in the weighted majority vote classification scheme. The STL formula $\Phi = \bigwedge_b \phi_b$ is the overall output formula. However, if we use wSTL [19], we can express $\Phi = \bigwedge_b^{\alpha_b} \phi_b$, where the weights are part of the formula.

V. SOLUTION TO PROBLEM 2

Pb. 2 poses two main challenges: (1) ensuring prediction performance on prefix signals completed over time, and (2) avoiding the explosion in computation time due to the incremental requirement. We address both problems by adapting the boosted tree method from Sec. IV. As a departure from boosted methods that consider weak learners trained on the same data set, we create DTs on subsets of prefix signals of increasing duration. Moreover, we adapt an idea from online learning to decide when to add new DTs to the set of weak learners.

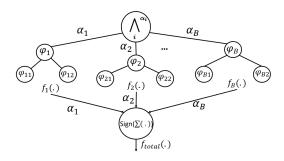


Fig. 2. Illustration of boosted decision tree algorithm. The final classifier f_{total} is the sign of the weighted sum of the DTs' outputs taken as the label. The DTs and weights α_i are translated to a wSTL formula.

It is important to note the difference between the incremental learning problem Pb. 2 and online learning problems [13]. In the latter, the goal is to perform training when samples (labeled signals in this paper) are provided one at the time. Much of the literature is focused on ensuring provable performance with respect to the batch case, where all data is available at once. In contrast, the incremental learning problem Pb. 2 is a supervised binary classification problem, where the samples are all given from the start, but they are evaluated over time. Thus, when deployed, classifiers are able to predict signal labels ahead of their completion time.

A. Incremental Boosted Decision Trees

In Alg. 4, we propose a heuristic BDT algorithm for Pb. 2. The inputs are the entire batch of labeled data S and the single decision tree A (see Alg. 2). The output is a set O of trained trees and their weights. In contrast to Alg. 1, the number of decision trees B is not a tunable parameter, but is determined during training. After initialization of data weights (line 3), the algorithm iterates over each timepoint up to the signals' horizon T (line 4), computes S_t^{par} as the set of prefix signals up to time point t and their labels (line 5). At line 6, we check using createTree() whether S_t^{par} is informative enough to create a tree that achieves good prediction performance for the next timepoints, as the signal traces get complete over time. We detail createTree()below. The rest of Alg. 4 (lines 7- 10) proceeds as Alg. 1, and returns the trained trees and weights \mathcal{O} (line 11). Note that our algorithm avoids the naive, inefficient approaches of training based on all prefixes at once, and generating DTs at every time step.

B. Single Incremental Tree creation

We propose procedure createTree() that checks whether generating a DT from S_t^{par} leads to increased prediction performance. Let $\mathcal{P} \in \{\mathcal{P}_1, \mathcal{P}_2\}$ be the set of primitives, ϕ_ψ^* the STL formula with optimal valuation for $\psi \in \mathcal{P}$, and ψ^* the optimal primitive with respect to MG for S_t^{par} . We say that $\psi \in \mathcal{P} \setminus \{\psi^*\}$ is informative if $MG(S_t^{par}, \phi_\psi^*) - MG(S_t^{par}, \phi_\psi^*) > \epsilon(S_t^{par}, \delta)$, where $(1 - \delta) \in (0, 1)$ is interpreted as the probability that ψ^* is better than ψ with respect to the complete dataset S, and $\epsilon(S_t^{par}, \delta) > 0$ is set as in [27]. If all primitives $\psi \in \mathcal{P} \setminus \{\psi^*\}$ are informative, createTree() returns true. The test is based on a procedure from online learning [13], [16], but applied

Algorithm 4 Incremental Boosted Decision Tree Algorithm

```
1: Input: S = \{(s^i, l^i)\}_{i=1}^N, \mathcal{A}
2: Output: \mathcal{O} = \{(f_b(\cdot), \alpha_b)\}_{b=1}^B
  3: Initialize: \forall (s, l) \in S : D(s, l) = 1/|S|
  4: for t = 1, ..., T:
                  S_t^{par} \leftarrow \{(s^i[0:t], l^i)\}_{i=1}^N
  5:
                  if createTree(S_t^{par}) = True:
  6:
                          Treater recovery

\mathcal{A}(S_t^{par}, D) \Rightarrow f

\epsilon \leftarrow \sum_{(s,l) \in S_t^{par}} D((s,l)) \cdot \mathbf{1}[l \neq f(s)]

\alpha \leftarrow \frac{1}{2} \ln \left(\frac{1}{\epsilon} - 1\right) \in \mathbb{R}

A \leftarrow D((s,l)) \exp \left(-\alpha \cdot l \cdot f(s)\right)

  7:
  8:
  9:
                            D((s,l)) \propto D((s,l)) \exp(-\alpha \cdot l \cdot f(s))
10:
                           \mathcal{O}.append((f,\alpha))
11:
12: return \mathcal{O}
```

to prefix datasets S_t^{par} instead. Since the setup differs, the theoretical results [27] do not necessary hold, but we show the prediction performance empirically in Sec. VI.

C. Satisfaction Predictors

Here we explain how to build predictors that map prefix signals to labels in $\{C_p, C_n\}$. Let $\mathcal{O} = \{(f_b(\cdot), \alpha_b)\}_{b=1}^B$ be the set of DTs and their weights generated by Alg. 4. We translate all DTs to equivalent STL formulae ϕ_b with horizons $hrz(\phi_b)$, using Alg. 3. The *predictor* associated with \mathcal{O} is $\mathcal{M} = \{(M_b(\cdot), hrz(\phi_b))\}_{b=1}^B$, where $M_b(\cdot)$ is a monitor [12] for ϕ_b . The output of the predictor is computed based on the weighted voting of monitors' outputs with random choices in inconclusive cases. Formally, let $t \leq T$ be the current time step, where T is the signals' horizon. The set of active monitors is $\mathcal{M}_t^{act} =$ $\{M_b \mid hrz(\phi_b) \leq t\}$. Thus, the predictor's output is $Pred(s[0:t], \Phi) = sign\left(\sum_{M_b \in \mathcal{M}_t^{act}} \alpha_b \cdot M_b(s[0:t], \phi_b)\right)$ when $\mathcal{M}_t^{act} \neq \emptyset$, and $Pred(s[0:t], \Phi) \sim Ber(0.5)$, where Ber(0.5) are i.i.d. random uniform Bernoulli trials, i.e., fair coin tossing, and $\Phi = \bigwedge_b^{\alpha_b} \phi_b$, see Sec. IV-E. Note that the proposed predictor is tailored for the output of Alg. 4, and may not work with Alg. 1, because formulae are not learned to capture prefix signals. This is shown in the next section.

VI. CASE STUDIES

We demonstrate the effectiveness and computational advantages of our methods with two case studies. The first one is the autonomous-driving scenario from Sec. III-A, where we focus on the interpretability and the prediction power of our algorithms. The second is a naval surveillance problem from [28], [5], where the emphasis is on prediction and runtime performance, compared to [6] as baseline. We also compare PSO and MILP based implementations in the naval case study.

Evaluation. In both cases, we evaluate our offline and incremental algorithms, based on prediction and runtime performance using testing phase MCR and execution time as metrics, computed using k-fold cross validation and PSO. We show the prediction power of the incremental Alg. 4 in comparison with the offline method in Alg. 1 as baselines that we trained on whole signals (non-incremental). Both methods are tested incrementally on prefix signals.

In the test phase of the k-fold cross validation, the MCR and IMCR are computed based on (1), and (2), respectively. However, in the evaluation of the incremental learning method, the monitors may return inconclusive results (neither satisfaction nor violation). In such cases, we assign a value of 0.5 to MCR (or IMCR). We make this convention, because we force offline algorithms to make choices based on i.i.d. fair coin tosses when inconclusive. Similarly, when our predictors are inconclusive we assign 0.5, since the choice is stochastic.

Qualitatively, we show the interpretability of our framework using the generated formulas and their meaning in the case studies. Moreover, in the implementation of incremental learning in both case studies, we interpret how early prediction power is critical for downstream control and decision making.

The execution times are measured based on the system's clock. All computations are done in Python 3 on an Ubuntu 18.04 system with an Intel Core i7 @3.7GHz and 16GB RAM. We use Gurobi [29] to solve the MILPs.

We report results in tables that show number of folds (F), tree depth (D), number of BDTs (# of T), mean testing MCR (MCR M), standard deviation of testing MCR (MCR S), and execution time (R).

A. Autonomous Driving Scenario

This case study is implemented in the CARLA simulator [20] (see Fig. 1). The pedestrian and the other car are both on the same side of the street. The acceleration of both cars is constant, and smaller for ego than the other vehicle. The initial positions and accelerations of the cars are initialized such that there is always a minimum safe distance between them.

The simulation of this scenario ends whenever ego gets closer than 8m to the intersection. We assume ego is able to estimate the relative position and velocity of the other car. The cars move uphill in the y-z plane of the coordinate frame, towards positive y and z directions, with no lateral movement in the x direction. We collected 300 signals with 500 uniform time-samples per trace, where 150 were with and 150 without pedestrians crossing the street.

TABLE I

Case	F	D	# of T	MCR M (%)	MCR S (%)	R
Car	3	1	3	1.66	0.47	6h 42m
Car	5	2	1	1	2	4h 7m
Naval	5	3	4	0.35	0.5	5h
Naval	10	3	3	0.65	1.05	9h 47m

Classification and Prediction Performance: The evaluation of our offline algorithm Alg. 1 is done with 3- and 5-fold cross validation, and the results are reported in the first two rows of Table I. Then, we assess the incremental algorithm Alg. 4, with 3-fold cross validation and depth two for the trees.

The assessment of incremental learning is shown in Fig. 4 on the left. For the offline method (red curve), since the learnt formula's horizon requires the whole trace of the signals, it is not able to predict labels for the signals and the MCR is 50% (IMCR is 49.19%). In the incremental case (blue curve), after the first ~ 50 timepoints, the algorithm is able

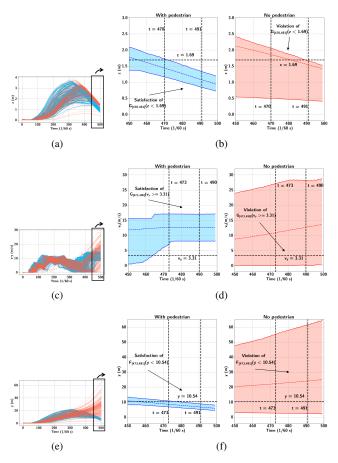


Fig. 3. Representation of the entire signals (left column) and the last 50 timepoints of the signals (middle and right column) in the autonomousdriving scenario. The blue signals on the left and middle column, and the red signals on the left and right column correspond to scenarios with and without pedestrians crossing the street, respectively. All signals are the absolute values of relative distances and velocities. (b), (d), and (f) show the distance in z-direction, velocity in y-direction, and distance in y-direction, respectively. In the middle and right column, the mean of signals and their range (min, max) at each timepoint are shown as colored dash-lines and regions, respectively.

to predict labels for the signals and the MCR drops below 50% (IMCR is 22.08%). Since the representative information within signals is mostly towards end timepoints (see Fig. 3), the MCR does not change significantly until timepoint 400, where it drops drastically and the predictive power of the incremental model increases.

Interpretability: For brevity, we report a learnt formula in one split of the 5-fold cross validation with the offline algorithm: $\phi = (\phi_1 \wedge \phi_2) \vee (\neg \phi_1 \wedge \phi_3)$, where $\phi_1 = \mathbf{G}_{[470,491]}(z < 1.69), \ \phi_2 = \mathbf{G}_{[473,490]}(v_y \geq 3.31)$, and $\phi_3 = \mathbf{F}_{[473,491]}(y < 10.54)$. From Fig. 3, we can see how the learnt formula captures the key features of the signals located mainly near the end timepoints. In English, the formula states that, when a pedestrian crosses the street, the relative distance of the vehicles in the z-direction is below 1.69m during nearly the last 30 timepoints, and the relative velocity in the y-direction is greater than or equal to 3.31m/s.

This is reasonable since the other vehicle is stopped before the intersection, and ego is getting close to the other vehicle.

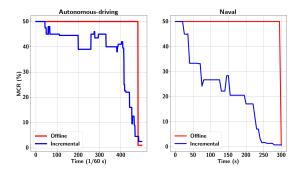


Fig. 4. Evaluation of the incremental learning method. The left and right plots show the performance in autonomous-driving and naval cases, respectively. Both figures show that the incremental learning algorithm (blue) has better prediction performance than the offline learning algorithm (red) evaluated incrementally in the test phase. The IMCR is proportional to the area under the curves.

In the incremental learning evaluation shown in Fig. 4, we can see that the MCR of the incremental algorithm is better than the offline method, which enables ego to decide whether a pedestrian is crossing the street before reaching the intersection. Thus, ego has more time to react and behave safely.

Runtime Performance: The execution time of the offline learning implementations are mentioned in the last column of Table I. The runtime for training of the incremental algorithm is 5 hour and 19 minutes, while for the offline algorithm it is about 7 minutes. Although the incremental method is slower, it is able to predict labels on the fly with better accuracy compared to the offline learning method.

B. Naval Surveillance

The naval surveillance problem was proposed in [5] based on the scenarios from [28] with the goal of detecting anomalous behavior of vessels from their trajectories. Normal trajectories belong to vessels approaching from open sea and heading directly to a harbor. Anomalous trajectories belong to vessels that either veer to another island first and then head to the same harbor, or they approach other vessels midway to the harbor and then veer back to the open sea (see Fig. 5). More details can be found in [5].

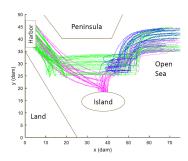


Fig. 5. Naval surveillance scenario [5], where normal trajectories are shown in green, and anomalous ones are shown in blue and magenta.

Classification and Prediction Performance: We evaluate the offline algorithm Alg. 1 with 5- and 10-fold cross validations and the results are represented in the last two rows of Table I. In [6] for 5-fold cross validation and using only

first-order primitives and trees with depth \leq 4, they obtained the mean MCR of 0.4%, and for 10-fold cross validation using only second-order primitives and trees with depth \leq 3, they reached mean MCR of 0.7%. Comparing our results in Table I with [6], our algorithm's relative improvement against the MCR of [6] is 12% in 5-, and 7% in 10-fold cross validations.

The performance of models trained using the offline Alg. 1 and incremental Alg. 4 algorithms is shown in Fig. 4 on the right, where the evaluation was performed incrementally during testing. Similar to the autonomous-driving case, the offline learned models require full signals to compute labels (IMCR is 48.24%), while the incremental models can predict early with much better accuracy (IMCR is 38.34%).

Interpretability: The right plot in Fig. 4 shows that the most important information within the signals is around the middle of the time window. The prediction power of the incremental model increases and its MCR decreases almost linearly. This enables the prediction of anomalous behaviors much earlier than the offline learning method, which provides the opportunity to mitigate the possible damages before it is too late.

Runtime Performance: In the offline learning framework, in [6], the runtime was 16 minutes per split (1h20m in total) for the 5-fold, and 4 hour per split (40h in total) for the 10-fold cross validation. Comparing our results in Table I with [6], and considering the fact that we are using the BDT method, which is a slower algorithm compared to growing a single decision tree, we can conclude that our algorithm scales better with the number of trees. In the incremental learning evaluation, the execution time of the incremental method is 1h7m and the runtime of the offline method is 8 minutes. This confirms the fact that the incremental learning algorithm is slower, but considering its prediction performance mentioned earlier, it is more accurate than the offline learning method.

Optimization and Overfitting: Here we evaluate the proposed MILP formulation in Sec. IV-D, in the offline learning framework using first-order primitives, and compare its results with PSO-based implementations with same initialization for parameters. The results are shown in the table below. We can see that with same set of parameters for each method, the MILP method is slower than the PSO. Moreover, since the MILP finds the globally optimal solution at each node, in trees with higher depth, the MILP implementation is at risk of overfitting. This can be interpreted from the table in the sense that in first and third row with depth = 1, both PSO and MILP have similar mean MCR in training and test phase, but in the second and last row when the trees get more deep (depth = 3), the MILP has mean MCR of 1.45%and PSO has mean MCR of 1.75\% in the training phase and MILP gets less accurate in the test phase than the PSO.

Method	F	D	# of T	MCR M (%)	R
MILP	3	1	1	22.40	1h 7m
MILP	2	3	1	6.90	1h 9m
PSO	3	1	1	22.70	1m 4s
PSO	2	3	1	2.2	1m 35s

VII. CONCLUSION

In this paper, we proposed two boosted decision tree-based algorithms for learning STL specifications as data classifiers. In the first one, referred as offline learning, the whole batch of signals are considered for building decision trees. In the second one, referred as incremental learning, the batch of partial signals that completes incrementally over time are investigated for building the classifiers and making predictions. Our offline method shows better performance in the sense of runtime and misclassification rate compared to the literature works, and the incremental method achieves promising results that are useful for online prediction and anomaly detection on the fly.

REFERENCES

- [1] E. M. Clarke, E. A. Emerson, and A. P. Sistla, "Automatic verification of finite-state concurrent systems using temporal logic specifications," ACM Transactions on Programming Languages and Systems (TOPLAS), vol. 8, no. 2, pp. 244–263, 1986.
- [2] E. Asarin, A. Donzé, O. Maler, and D. Nickovic, "Parametric identification of temporal properties," in *International Conference on Runtime Verification*. Springer, 2011, pp. 147–160.
- [3] X. Jin, A. Donzé, J. V. Deshmukh, and S. A. Seshia, "Mining requirements from closed-loop control models," *IEEE Transactions on Computer-Aided Design of Integrated Circuits and Systems*, vol. 34, no. 11, pp. 1704–1717, 2015.
- [4] B. Hoxha, A. Dokhanchi, and G. Fainekos, "Mining parametric temporal logic properties in model-based design for cyber-physical systems," *International Journal on Software Tools for Technology Transfer*, vol. 20, no. 1, pp. 79–93, 2018.
- Transfer, vol. 20, no. 1, pp. 79–93, 2018.
 [5] Z. Kong, A. Jones, and C. Belta, "Temporal logics for learning and detection of anomalous behavior," *IEEE Transactions on Automatic Control*, vol. 62, no. 3, pp. 1210–1222, 2016.
- [6] G. Bombara, C.-I. Vasile, F. Penedo, H. Yasuoka, and C. Belta, "A decision tree approach to data classification using signal temporal logic," in *Hybrid Systems: Computation and Control*, 2016.
- [7] S. Jha, A. Tiwari, S. A. Seshia, T. Sahai, and N. Shankar, "Telex: learning signal temporal logic from positive examples using tightness metric," *Formal Methods in System Design*, vol. 54, no. 3, pp. 364–387, 2019.
- [8] M. Vazquez-Chanlatte, J. V. Deshmukh, X. Jin, and S. A. Seshia, "Logical clustering and learning for time-series data," in *International Conference on Computer Aided Verification*, 2017, pp. 305–325.
- [9] D. Neider and I. Gavran, "Learning linear temporal properties," in Formal Methods in Computer Aided Design. IEEE, 2018, pp. 1–10.
- [10] Z. Xu, M. Ornik, A. A. Julius, and U. Topcu, "Information-guided temporal logic inference with prior knowledge," in *American Control Conference*, 2019, pp. 1891–1897.
- [11] A. Ketenci and E. A. Gol, "Synthesis of monitoring rules via data mining," in *American Control Conference*, 2019, pp. 1684–1689.
- [12] O. Maler and D. Nickovic, "Monitoring temporal properties of continuous signals," in Formal Techniques, Modelling and Analysis of Timed and Fault-Tolerant Systems. Springer, 2004, pp. 152–166.
- [13] G. Bombara and C. Belta, "Online learning of temporal logic formulae for signal classification," in *European Control Conference*, 2018, pp. 2057–2062.
- [14] R. E. Schapire and Y. Freund, "Boosting: Foundations and algorithms," *Kybernetes*, 2013.
- [15] Y. Freund and R. E. Schapire, "A decision-theoretic generalization of on-line learning and an application to boosting," *Journal of computer* and system sciences, vol. 55, no. 1, pp. 119–139, 1997.
- [16] P. Domingos and G. Hulten, "Mining high-speed data streams," in ACM SIGKDD international conference on Knowledge discovery and data mining 2000, pp. 71–80
- data mining, 2000, pp. 71–80.
 [17] R. Jin and G. Agrawal, "Efficient decision tree construction on streaming data," in ACM SIGKDD international conference on Knowledge discovery and data mining, 2003, pp. 571–576.
- [18] A. Donzé and O. Maler, "Robust satisfaction of temporal logic over real-valued signals," in *International Conference on Formal Modeling and Analysis of Timed Systems*. Springer, 2010, pp. 92–106.
 [19] N. Mehdipour, C.-I. Vasile, and C. Belta, "Specifying user preferences
- [19] N. Mehdipour, C.-I. Vasile, and C. Belta, "Specifying user preferences using weighted signal temporal logic," *IEEE Control Systems Letters*, 2020.

- [20] A. Dosovitskiy, G. Ros, F. Codevilla, A. Lopez, and V. Koltun, "Carla: An open urban driving simulator," preprint arXiv:1711.03938, 2017.
- [21] L. Breiman, J. Friedman, C. J. Stone, and R. A. Olshen, Classification and regression trees. CRC press, 1984.
- [22] B. D. Ripley, Pattern recognition and neural networks. Cambridge university press, 2007.
- [23] L. Rokach and O. Maimon, "Top-down induction of decision trees classifiers - a survey," *IEEE Transactions on Systems, Man, and Cybernetics, Part C*, vol. 35, no. 4, pp. 476–487, 2005.
- [24] J. Kennedy and R. Eberhart, "Particle swarm optimization," in *International Conference on Neural Networks*, vol. 4. IEEE, 1995, pp. 1942–1948.
- [25] S. Sadraddini and C. Belta, "Robust temporal logic model predictive control," in *Annual Allerton Conference on Communication, Control,* and Computing, 2015, pp. 772–779.
- [26] V. Raman, A. Donzé, M. Maasoumy, R. M. Murray, A. Sangiovanni-Vincentelli, and S. A. Seshia, "Model predictive control with signal temporal logic specifications," in *IEEE Conference on Decision and Control*, 2014, pp. 81–87.
- [27] L. Rutkowski, M. Jaworski, L. Pietruczuk, and P. Duda, "A new method for data stream mining based on the misclassification error," *IEEE transactions on neural networks and learning systems*, vol. 26, no. 5, pp. 1048–1059, 2014.
- [28] K. Kowalska and L. Peel, "Maritime anomaly detection using gaussian process active learning," in *International Conference on Information Fusion*, 2012, pp. 1164–1171.
- [29] "Inc. gurobi optimizer reference manual," 2014.