High Accuracy and Low Complexity Frequency Offset Estimation Based on All-Phase FFT for M-QAM Coherent Optical Systems

Qian Li¹, Aiying Yang^{1,*}, Peng Guo¹, Xiangjun Xin²

 Key Laboratory of Photonics Information Technology, Ministry of Industry and Information Technology, School of Optics and Photonics, Beijing Institute of Technology, Beijing 100081, China
 School of Electronic Engineering, Beijing University of Posts and Telecommunications, Beijing 100876, China * yangaiying@bit.edu.cn

Abstract: A low complexity frequency offset estimation algorithm based on all-phase FFT for M-QAM is proposed. Compared with two-stage algorithms such as FFT+CZT and FFT+ZoomFFT, our algorithm can lower computational complexity by 73% and 30% respectively, without loss of the estimation accuracy.

© 2021 The Author(s)

1. Introduction

Digital signal processing (DSP) algorithms can compensate for various types of impairments in coherent optical communication systems [1], thus greatly improving the sensitivity of coherent optical receiver, and can achieve higher spectral efficiency and bit rate transmission combined with high-order modulation format [2], e.g., M-ary quadrature amplitude modulation (M-QAM). The frequency offset estimation (FOE) is a key DSP algorithm to compensate for phase rotation caused by the frequency mismatch between the transmitter and the local oscillator (LO) Lasers. The widely used FOE algorithms can be divided into two categories. The first type relies on differential phase (diff-FOE) [3]. It has relatively low computational complexity, but its accuracy is poor and not suitable for high-order modulation formats such as 64QAM. The other type is based on fast Fourier transform (FFT-FOE) [4]. This algorithm requires a large number of symbols to reach sufficient spectral resolution and results in high complexity. To reduce the complexity, two-stage FOE algorithms, such as CZT or ZoomFFT, are proposed [5, 6]. In these algorithms, the first step of coarse FOE is carried by operating FFT on a few symbols. Then, the CZT or ZoomFFT are used in second step to accurately estimate the frequency offset. However, the computational complexity of CZT or ZoomFFT is still high.

In this letter, we propose an all-phase FFT (apFFT) based FOE algorithm. The apFFT has the advantages of spectrum leakage suppression and high phase estimation accuracy [7]. Our proposed algorithm uses the phase information of apFFT spectrum to correct the measured frequency offset and improves the accuracy of FOE. Simulation results on 28GBaud optical 16/64-QAM transmission systems show that the proposed apFFT based FOE algorithm can achieve high estimation accuracy with lower complexity.

2. Principle of apFFT Based Algorithm

The 4th power of *n*th received M-QAM symbol of coherent signal can be expressed as [4]

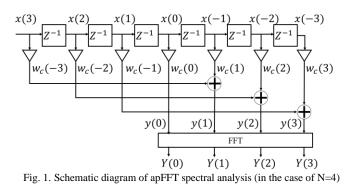
$$S_n^4 = A \exp[4j(2\pi f_d n T_s + \varphi_{l,n})] + e_n \tag{1}$$

where A is a non-zero constant amplitude (e.g. for 16QAM, A = -68); f_d is the frequency offset between the transmitter and the LO; T_s represents the symbol duration; $\varphi_{l,n}$ is the Wiener process phase noise and e_n is a zero-mean process that can be considered as disturbing noise. If the effect of phase noise $\varphi_{l,n}$ on signal spectrum is ignored, it can be regarded as a single frequency complex exponential signal, then we can perform apFFT on the signal.

Fig. 1 shows the schematic diagram of apFFT [7]. A convolution window w_c of length 2N-1 is used to weight the 2N-1 signals before and after the central sample point x(0), then the weighted signals with an interval of N are added to form N signals, and then FFT is performed on these N signals to obtain the apFFT spectrum of the original 2N-1 signals. The apFFT of S_n^4 , denoted by $Y_{ap}(k)$, can be expressed as

$$Y_{ap}(k) = \left[\frac{A}{N} \frac{\sin\left[\pi(4f_d N T_s - k)\right]}{\sin\left[\pi(4f_d T_s - \frac{k}{N})\right]}\right]^2 e^{j\theta_0}$$
(2)

where θ_0 denotes the phase of the central sample point S_0^4 . From (2), a coarse estimate of frequency can be obtained based on the position of apFFT spectrum peak, expressed as $f_{\text{coarse}} = \frac{\hat{k}}{NT_s}$, which is the same as FFT-FOE, but its estimation accuracy is also limited by the picket-fence effect of FFT.



Next, FOE is carried out for the next block of signals with a delay of NT_s seconds (2N-1 signals before and after the central sample point S_N^4), and the phase at the peak of apFFT spectrum is θ_N , which can be expressed as

$$\Theta_N = \Theta_0 + 2\pi \cdot 4f_d N T_s \tag{3}$$

The frequency offset $4f_d$ can be divided into integer and fractional parts according to apFFT spectral resolution $\frac{1}{NT_s}$, and expressed as

$$4f_d = (k_d + \delta) \frac{1}{_{NT_s}}, \ -0.5 < \delta < 0.5$$
(4)

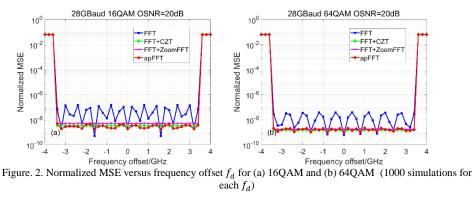
Based on (3) and (4), the estimated value for δ can be described as $\delta = \frac{\theta_N - \theta_0}{2\pi}$. Finally, the frequency offset can be obtained as

$$\hat{f}_d = \frac{1}{4} (f_{\text{coarse}} + \frac{\delta}{NT_s})$$
(5)

3. Proof Results of apFFT Based Algorithm

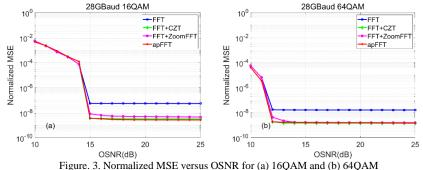
The apFFT based algorithm is verified by a 28Gbaud back to back 16/64-QAM coherent optical communication system build with commerical software VPI Transmission Maker. The laser linewidth of transmitter and LO are set to be 100 kHz. At the coherent receiver side, the FOE is performed with the proposed algorithm. For comparison, the two-stage algorithms, CZT/ZoomFFT are also performed. For the two-stage algorithms, the sample point size of FFT in the first stage, N_1 , is 512 (1024) for 16-QAM (64-QAM), and the sample point size of CZT/ZoomFFT in the second stage, N_2 , is 256 (512) for 16-QAM (64-QAM), which is consistent with the literature [5, 6]. The sample point size of the proposed algorithm is equal to N_1 .

Figs. 2(a) and (b) depict the normalized mean square error (MSE, defined as $E[|(\hat{f}_d - f_d)T_s|^2]$) of different FOE algorithms versus the frequency offset for 16/64-QAM, respectively. The proposed algorithm and the two-stage algorithms have the same estimation range of [-symbol rate/8, +symbol rate/8], i.e. [-3.5 GHz, +3.5 GHz] for 28 Gbaud 16/64-QAM signals. Due to the limited spectral resolution, the single-step FFT-FOE algorithm shows a large fluctuation, while the proposed algorithm and the two-stage algorithms are relatively stable in the whole range of frequency offset, and the normalized MSE reach 3.0×10^{-9} for 16QAM and 1.6×10^{-9} for 64QAM.



Figs. 3(a) and (b) show the normalized MSE of different FOE algorithms as a function of OSNR. For different OSNR, the frequency offset is set from [-3.5 GHz, +3.5 GHz] with an interval of 200MHz. The simulation times for each frequency offset is 1000, so the normalized MSE under each OSNR is obtained by 36000 simulations. The results show that the OSNR threshold for our proposed algorithm and the two-stage algorithms is the same. When

OSNR is greater than the threshold, our proposed algorithm can achieve the same estimation accuracy as the twostage algorithms.



According to the simulation results, the algorithm we proposed can achieve the same performance as the two-stage algorithms. Besides, the computational complexity of the proposed algorithm is lower, which will be discussed in the next.

4. Complexity Analysis

The number of real multiplications (denoted as MUL) for the three FOE algorithms are discussed to compare their complexity. Firstly, the 4th power and FFT of N_1 signals requires $6N_1 + 2N_1 log_2(N_1)$ MUL. Then, the MUL required by N_2 point CZT and ZoomFFT can be expressed as (6) and (7) according to [5, 6], respectively.

$$MUL_{CZT} = \left(\frac{106}{9} + \frac{4}{3}\log_2 L + 2\log_2 N_2\right) \times L + 14 + (-1)^{\log_2 L} - 8N_2 \tag{6}$$

$$MUL_{\text{ZoomFFT}} = 2N_2 log_2 N_2 + 8N_1 \tag{7}$$

where $L = 2^{(\text{nextpow2}(N_1 + N_2 - 1))}$. In comparison, our proposed algorithm only needs $2 \times (2N_1 - 1)$ MUL to window the signal in addition to the FFT and 4th power operations. Table 1 show the complexity of the three FOE algorithms under different parameter settings. Compared with CZT and ZoomFFT, the complexity of our proposed FOE algorithm is reduced by about 73% and 30% for 16QAM and 64QAM signal respectively.

N_1, N_2	MUL _{CZT}	MUL _{ZoomFFT}	MUL _{apFFT}
N ₁ =512, N ₂ =256	52353	20480	14334
N ₁ =1024, N ₂ =512	113563	44032	30718

Table 1. Multiplication Complexity

5. Conclusions

We proposed a low complexity FOE algorithm based on apFFT, which achieves the same estimation accuracy as the two-stage FOE algorithms based on CZT/ZoomFFT. Furthermore, its complexity is reduced by nearly 73% and 30% compared with the CZT and ZoomFFT based algorithms, respectively.

Acknowledgement

This work was supported by the National Natural Science Foundation of China under Grant 61427813, the Open Fund of IPOC (BUPT) under Grant IPOC2018B003.

References

[1] S. J. Savory, "Digital filters for coherent optical receivers," Opt. Express, vol.16, no.2, pp. 804-817, Nov 2007.

[2] P. J. Winzer, "High-spectral-efficiency optical modulation formats," J. Lightw. Technol., vol.30, no.24, pp. 3824-3834, Dec 2012.

[3] Lu. J and Tian. Y, "Frequency Offset Estimation for 32-QAM Based on Constellation Rotation," IEEE Photon. Technol. Lett, vol.29, no.23, pp. 2115-2118, Dec 2017.

[4] J. Xiao and J. Feng, "Low complexity FFT-based frequency offset estimation for M-QAM coherent optical systems," IEEE Photon. Technol. Lett, vol.27, no.13, pp. 1371-1374, July 2015.

[5] H. Leng and S. Yu, "Frequency offset estimation for optical coherent M-QAM detection using chirp z-transform," IEEE Photon. Technol. Lett, vol.24, no.9, pp. 787-789, May 2012

[6] Tang. B and Zhang. J, "Low Complexity Two-stage FOE Using Modified Zoom-FFT for Coherent Optical M-QAM Systems," IEEE Photon. Technol. Lett, vol.32, no.5, pp. 263-266, Mar 2020.

[7] H. Xiang and Z. Wang, "All-Phase Time-Shift Phase Difference Correcting Spectrum Method," Journal of Tianjin University, vol.41, no.7, pp. 815-820, Jul 2008.