ASM2TV: An Adaptive Semi-Supervised Multi-Task Multi-View Learning Framework for Human Activity Recognition

Zekai Chen¹, Xiao Zhang²*, Xiuzhen Cheng²

¹George Washington University zech_chan@gwu.edu ²School of Computer Science and Technology, Shandong University {xiaozhang, xzcheng}@sdu.edu.cn

Abstract

Many real-world scenarios, such as human activity recognition (HAR) in IoT, can be formalized as a multi-task multiview learning problem. Each specific task consists of multiple shared feature views collected from multiple sources, either homogeneous or heterogeneous. Common among recent approaches is to employ a typical hard/soft sharing strategy at the initial phase separately for each view across tasks to uncover common knowledge, underlying the assumption that all views are conditionally independent. On the one hand, multiple views across tasks possibly relate to each other under practical situations. On the other hand, supervised methods might be insufficient when labeled data is scarce. To tackle these challenges, we introduce a novel framework ASM2TV for semi-supervised multi-task multiview learning. We present a new perspective named gating control policy, a learnable task-view-interacted sharing policy that adaptively selects the most desirable candidate shared block for any view across any task, which uncovers more fine-grained task-view-interacted relatedness and improves inference efficiency. Significantly, our proposed gathering consistency adaption procedure takes full advantage of large amounts of unlabeled fragmented time-series, making it a general framework that accommodates a wide range of applications. Experiments on two diverse real-world HAR benchmark datasets collected from various subjects and sources demonstrate our framework's superiority over other state-of-the-arts. The detailed codes are available at https://github.com/zachstarkk/ASM2TV.

Introduction

In IoT mobile sensing world, with the rapidly growing volume of Internet-connected sensory devices, the IoT generates massive data characterized by its velocity in terms of spatial and temporal dependency (Mahdavinejad et al. 2018). The sensing data collected from heterogeneous devices are multiple modalities, and multi-task multi-view learning (M2TVL) provides a useful paradigm. For instance, in human activity recognition (HAR), sensor monitoring data from various on-body positions can be multi-view. M2TVL aims to improve accuracy by learning multiple objectives of tasks with multiple shared view features collected from diverse sources simultaneously (Caruana 1998; He and Lawrence 2011). Compared with single-task multiview learning, the M2TVL paradigm can further improve the training efficiency and reduce inference cost while promoting the generalization effect (Baxter 1997; Ruder 2017; Wu, Zhan, and Jiang 2018; Sun et al. 2020) by learning shared representations across related tasks and views.

When addressing M2TVL in mobile sensing problems, we encounter several challenges. (1) Since both views and tasks can be either heterogeneous or homogeneous, one instinctive question is which views should share across which tasks under what circumstances to avoid harmful interference or negative transfer (Kang, Grauman, and Sha 2011; Standley et al. 2020) and optimally reinforce the positive learning. Most prior works (Zhang and Huan 2012; Jin et al. 2013, 2014; Lu et al. 2017) utilized soft-sharing constraints and considered each view separately by dividing the M2TVL problem into multiple multi-task learning problems under different views while ignoring the more fine-grained task-view-interacted relatedness. (2) Also, as the total number of views and tasks grows, the computation cost proliferates, making the soft-sharing scheme more computationally limited. (3) Moreover, obtaining labeled data in the real mobile sensing world is costly, while the unlabeled data is prevalent and easily accessible (Mahdavinejad et al. 2018). Thus, a semi-supervised learning approach is strongly preferred to utilize these unlabeled data adequately.

Along this line, we propose a novel semi-supervised multi-task multi-view learning framework ASM2TV to address the above problems (see Figure 1). Considering computation efficiency, we inherit the spirit of the hardparameter sharing. Unlike previous M2TVL hard-sharing schemes, we pre-define a set of commonly shared bottoms composed of hidden layers for tasks across all views instead of designing specific shared layers for each view. The main idea is to learn an adaptive gating control policy that determines which shared block should be open-gated and others are closed for any view across any task. In other words, the model can adaptively learn what views across which tasks should share common knowledge via the same block to gain the maximum positive transfer benefits. We also design a regularization term that encourages each view-specific function to agree with the view-fusion function as much as possible. Considering most sensor devices generate data con-

^{*}corresponding author

Copyright © 2022, Association for the Advancement of Artificial Intelligence (www.aaai.org). All rights reserved.

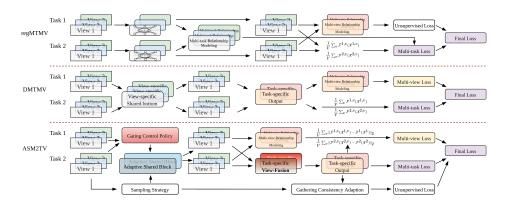


Figure 1: An overview of our framework by comparing with other approaches. For simplicity, we consider an M2TVL scenario with two tasks consisted of three views each. Early M2TV methods use the soft-sharing (e.g., regMTMV) via controlling the similarity between functions built on top of each view across each task. Recent methods such as DMTMV applies the hard-sharing mechanism to share initial bottom layers across tasks under every single view. However, these typical M2TV methods focus modeling relationship on either tasks or views separately while ignoring the task-view-specific relatedness. In our proposed ASM2TV, we design an adaptive gating control policy that learns to determine which views across which tasks should share information to maximize the positive transfer gain combined with a new multi-view regularization based on the view-fusion block. Also, we devise a novel gathering consistency adaption algorithm for semi-supervised learning to take full advantage of unlabeled fragmented time series.

tinuously and intermittently, we devise a gathering consistency adaption algorithm for semi-supervised learning on fragmented time series. Based on a particular sampling strategy concerning the temporal data characteristics, we further combine it with the consistency training (Bachman, Alsharif, and Precup 2014; Rasmus et al. 2015; Laine and Aila 2017; Xie et al. 2020) for unsupervised learning. Additionally, a task-dependent uncertainty modeling strategy is applied to prevent unsupervised loss from being trivial. The main contributions of our work are as follows:

- We propose a novel multi-task multi-view learning framework *ASM2TV* that automatically learns the sharing schemes across different views and tasks to strengthen the positive learning.
- We design a novel regularization term to enforce models built on every view to agreeing with the view-fusion function, which further benefits the global optimization.
- We devise the gathering consistency adaption algorithm combined with a task-dependent uncertainty modeling strategy for semi-supervised learning on fragmented time series. It flexibly takes advantage of a large amount of unlabeled data, making our *ASM2TV* a general framework for a wide range of applications.

Related Work

Multi-Task Learning. MTL aims to improve the generalization and performance by weighing the training knowledge among multiple tasks (Zhang et al. 2018). Traditionally, MTL can model the relationship structures among multiple tasks, for example, the fully connected structure (Evgeniou and Pontil 2004), tree structure (Kim and Xing 2010), or network structure (Chen et al. 2012). The existing methods of MTL have often been partitioned into two groups with a familiar dichotomy: hard parameter sharing vs. soft parameter sharing. Hard parameter sharing is the practice of

sharing model weights between multiple tasks, so that each weight is trained to jointly minimize multiple loss functions (Huang et al. 2015; Kokkinos 2017; Ranjan, Patel, and Chellappa 2019; Bilen and Vedaldi 2016). Under soft parameter sharing, different tasks have individual task-specific models with separate weights, but the distance between the model parameters of different tasks is added to the joint objective function, such as Cross-stitch (Misra et al. 2016), Sluice (Ruder et al. 2019) and NDDR (Gao et al. 2019), consist of a network column for each task, and define a mechanism for feature sharing between columns.

Multi-Task Multi-View Learning. The research on multi-task multi-view learning has attracted wide attention in recent years. GraM2 (He and Lawrence 2011) proposed a graph-based framework, in which an effective algorithm was proposed to optimize the framework. However, GraM2 can only deal with the non-negative feature values. The reg-MVMT (Zhang and Huan 2012) algorithm was proposed based on the idea of co-regularization, assuming that different view of prediction models should be consistent. Along this line, a more generalized algorithm CSL-MTMV (Jin et al. 2013) was proposed based on the assumption that multiple related tasks with the same view should be shared in the low-dimensional common subspace. MAMUDA (Jin et al. 2014) was proposed for heterogeneous tasks, in which the shared structure and task-specific structures can be combined into a unified formulation. DMTMV (Wu, Zhan, and Jiang 2018) was a multi-task multi-view learning framework including shared feature network, specific feature network, and task network. Nevertheless, these methods assume independence among views and tasks, which is improper in many real-life scenarios. Therefore, we aim to propose a new framework to address these problems.

Human Activity Recognition. The existing approaches for sensor based HAR usually adopted kinds of deep learn-

ing techniques, for instance, LSTM learners (Guan and Plötz 2017) or combinations of recurrent models and CNN networks (Yao et al. 2017a)(Ma et al. 2019) (Chen et al. 2018). However, none of the previous methods addressed HAR from a semi-supervised multi-task multi-view learning perspective, which is the focus of our work.

ASM2TV: Adaptive Semi-Supervised Multi-Task Multi-View Learning

Given a set of T tasks with each task containing V different views, we define $\mathcal{X}^{t,v}$ as the original inputs from v-th view in t-th task. We aim to seek an adaptive sharing scheme that best describes the internal task-view-interacted relatedness (Jin et al. 2014; Lu et al. 2017) instead of investigating task-task or view-view association. From the perspective of hard-sharing, we seek to know which views should be shared across which tasks to optimally augment the positive learning while avoiding the negative transfer (Kang, Grauman, and Sha 2011; Standley et al. 2020). The computation efficiency for scalable M2TVL is also considered as we mainly target IoT mobile computing scenarios.

Task-View-Interacted Gating Control Policy

Following the spirit of hard-parameter sharing, we predefine a set of initially shared blocks (or shared bottoms) for any input from each view and task to potentially execute or share across (see Figure 2). We use a random categorical variable $\mathbf{z}^{t,v}$ that determinates whether blocks are opengated to any inputs $\mathcal{X}^{t,v}$ from the v-th view of the t-th task. It can also be viewed as a soft-clustering process since similar representations attempt to share across the same block (see Figure 4). As long as the learned pattern produce **posi**tive feedback, different views across all tasks would be encouraged to share with each other, making it no longer limited to knowledge sharing under the same view. Inspired by (Maddison, Tarlow, and Minka 2014; Jang, Gu, and Poole 2017), we adopt the Gumbel-Softmax Sampling technique to optimize our gating control policy jointly with the model parameters θ through standard backpropagation. Instead of constructing a policy network to form a specific policy for each input mini-batch, we employ a universal learnable policy to make structural decisions to evade the explosion of parameter complexity restricted by the computation resources.

Gumbel-Softmax Sampling Trick. The sampling process of discrete data from a categorical distribution is originally non-differentiable, where typical backpropagation in deep neural networks cannot be conducted. (Maddison, Tarlow, and Minka 2014; Jang, Gu, and Poole 2017) proposed a differentiable substitution of discrete random variables in stochastic computations by introducing Gumbel-Softmax distribution, a continuous distribution over the simplex that can approximate samples from a categorical distribution. In our gating control policy with a total number of N candidate shared blocks, we let $\mathbf{z}^{t,v}$ be the gating control variable for inputs $\mathcal{X}^{t,v}$ with open-gate probabilities for each block as $\pi_1^{t,v}, \dots, \pi_N^{t,v}$, where $\mathcal{X}^{t,v}$ are inputs from the v-th view of the t-th task and $\pi_i^{t,v}, \forall i \in \{1, \dots, N\}$ represents the

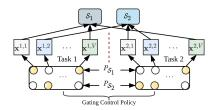


Figure 2: Suppose we have two tasks consisted of V views each and two shared blocks S_1 and S_2 . Our gating control policy's main idea is to use the Gumbel-Softmax Sampling strategy to sample a random categorical vector for determining which views across which tasks to share through the same shared block. For $\mathbf{x}^{1,v}$, since $\mathcal{P}_{S_1} > \mathcal{P}_{S_2}$ (yellow circles), the first shared block will be chosen to execute.

probability that the *i*-th shared block would be open to $\mathcal{X}^{t,v}$. Similarly, by Gumbel-Max trick, we can sample any block's open-or-not gating strategy $z^{t,v}$ for inputs $\mathcal{X}^{t,v}$ with:

$$z^{t,v} = \arg\max(\log \pi_i^{t,v} + g_i^{t,v}) \tag{1}$$

where g_i, \dots, g_N are i.i.d samples drawn from a standard Gumbel distribution which can be easily sampled using inverse transform sampling by drawing $u \sim \text{Uniform}(0, 1)$ and computing $g = -\log(-\log u)$. We further substitute this arg max operation, since it is not differentiable, with a SOFTMAX reparameterization trick, also known as Gumbel-Softmax trick, as:

$$z_i^{t,v} = \frac{\exp((\log \pi_i^{t,v} + g_i^{t,v})/\tau)}{\sum_{j=1}^N \exp((\log \pi_j^{t,v} + g_j^{t,v})/\tau)}$$
(2)

where $i \in \{1, \dots, N\}$ and τ is the temperature parameter to control Gumbel-Softmax distribution's smoothness, as the temperature τ approaches 0, the Gumbel-Softmax distribution becomes identical to the one-hot categorical distribution. As the randomness of g is independent of π , we can now directly optimize our gating control policy using standard gradient descent algorithms.

View-Fusion for Co-Regularization. Existing anproaches attempt to tackle the M2TV problem as multiple multi-task learning problems from different views, underlying the assumption that all views are conditionally independent (Zhang and Huan 2012; Jin et al. 2013, 2014; Wu, Zhan, and Jiang 2018). If we let \mathcal{F}^{v} represent the view function built on view v, a typical final model obtained on one task t is the average of prediction results from all views (also see Figure 1) as $\mathcal{F}(\mathcal{X}) = \frac{1}{V} \sum_{v=1}^{V} \mathcal{F}^{v}(\mathcal{X}^{v})$, where V is the total number of views, \mathcal{X} is the original multi-task multi-view inputs, and \mathcal{X}^{v} is the set of features containing data from all tasks under view v. Unlike the above, we encourage the function built on each view to agreeing with the view-fusion module compiled on merged views. In our work, we use a specific feedforward linear layer as the view-fusion block to merge multiple views by taking all views concatenated. Thus, we design a regularization term as:

$$\mathcal{L}_f = \sum_t \sum_v \frac{1}{V} \| \mathcal{F}^{t,v}(\mathcal{X}^{t,v}) - \mathcal{F}^t(\mathcal{X}^t) \|_2$$
(3)

where $\mathcal{F}^{t,v}$ is the task-view-specific model function for inputs $\mathcal{X}^{t,v}$ from the *v*-th view of *t*-th task, \mathcal{F}^t is the viewfusion function for inputs \mathcal{X}^t from task *t* with all views merged.

Semi-Supervised Learning for Time Series

Considering temporal data characteristics from mobile sensors, we argue that the time series should always reflect an individual's coherent and unified physical status within a relatively short interval. Thus, we expect adjacent sub time series within the same time interval (aka. from internal time interval) to obtain similar representations. In contrast, time series distant from each other (aka. from external time interval) may obtain distinctive representations.

Algorithm 1: Semi Supervised Multi-Task Multi-View Learning for Fragmented Time Series with Gathering Consistency Adaption Input: Labeled multi-task multi-view time series data \mathcal{X}_s , unlabeled data \mathcal{X}_u , number of tasks T, model \mathcal{F} with parameters θ , adaption steps K, supervised loss \mathcal{L}_s , unsupervised loss \mathcal{L}_u , unsupervised loss coefficient λ , uncertainty weights parameter α_t , β_t for any task t, learning rate η

Output: Model parameters θ'

1: Let $t \in \{1, \cdots, T\}$ represents the specific task code, the current

2: Initialization θ and $\{\beta_t\}$

3: while Training do

- 4: Let $\mathbf{x}_s = {\mathbf{x}_s^t}$ be a mini-batch of \mathcal{X}_s
- For all tasks, randomly select subseries of X_u from the internal time slot as original unlabeled inputs x_u = {x^t_u}_{t∈{1,...,T}} for reference
- For all tasks, select other subseries of X_u uniformly at random from the internal time slot for K times as x̂_u = {x̂_{u,1}, · · · , x̂_{u,K}}, in which for ∀k ∈ {1, · · · , K}, x̂_{u,k} = {x̂^t_{u,k}}_{t∈{1,...,T}}
- 7: For all tasks, select two subseries from the external time slot, one before the internal and one after, as $\tilde{\mathbf{x}}_u = { \{ \tilde{\mathbf{x}}_{u,1}, \tilde{\mathbf{x}}_{u,2} \} }$, where $\tilde{\mathbf{x}}_{u,i} = { \{ \tilde{\mathbf{x}}_{u,1}^t \}_{t \in \{1, \dots, T\}}, \forall i \in [1, 2] }$

8: $[\mathbf{y}_s, \hat{\mathbf{y}}_u, \tilde{\mathbf{y}}_u] \leftarrow \mathcal{F}(\mathbf{x}_s, \hat{\mathbf{x}}_u, \tilde{\mathbf{x}}_u; \theta)$

- 9: $\mathbf{y}_u \leftarrow \mathcal{F}(\mathbf{x}_u; \tilde{\theta}), \tilde{\theta}$ is a hard copy of θ
- 10: Update \mathcal{L}_u based on Eq. 6
- 11: $\mathcal{J}(\theta) \leftarrow \mathcal{L}_s(\mathcal{X}_s; \theta) + \lambda \mathcal{L}_u(\mathcal{X}_u; \theta, \tilde{\theta})$
- 12: $\theta' \leftarrow \theta \eta \nabla_{\theta} \mathcal{J}(\theta)$
- 13: end while

Gathering Consistency Adaption. To accommodate this principle to mobile sensing time series, we proposed this gathering consistency adaption algorithm, as described in Algorithm 1 and Figure 3, for semi-supervised learning. We utilize an original sampling strategy combined with the consistency training (Bachman, Alsharif, and Precup 2014; Laine and Aila 2017; Franceschi, Dieuleveut, and Jaggi 2019; Xie et al. 2020) on numerous unlabeled time series to constrain model predictions to be invariant to similar inputs with inevitable noise while sensitive to essential differentiation. Let \mathcal{X}_s and \mathcal{X}_u represents the overall labeled data and unlabeled data, respectively. We split any given long time series from \mathcal{X}_{μ} into multiple fragmented time series for convenience. Intuitively, for every training step, the chosen fragmented sequence is viewed as an internal time slot while other sequences are external time slots. We first select a random subseries \mathbf{x}_u within the internal time slot as the original reference. We then uniformly select multiple random subseries $\{\hat{\mathbf{x}}_{u,1}, \cdots, \hat{\mathbf{x}}_{u,K}\}$ as a set of similar but

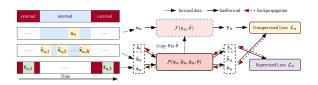


Figure 3: The semi-supervised learning framework shown in Algorithm 1

naturally noisy samples compared to \mathbf{x}_u within the same internal time interval for consistency regularization. Finally, we also randomly select two other subseries $\{\tilde{\mathbf{x}}_{u,1}, \tilde{\mathbf{x}}_{u,2}\}$ from the external slots, respectively before and after the internal slot in time for inconsistency differentiation. Therefore, we name this approach as gathering consistency adaption since it is a cumulative loss adaption process, including consistency and inconsistency training. In this case, we apply KL-DIVERGENCE as the divergence metric between any pair of probability distributions $\mathcal{D}(P_{\theta}(y|x_u) || P_{\theta}(y|\hat{x}_u, \tilde{x}_u))$. Figure 3 is a visualization of the semi-supervised learning architecture.

We calculate a cumulative loss through multiple adaption steps, yet the KL-DIVERGENCE is still too trivial to use directly. Also, the loss between different representations can effortlessly dominate the loss between similar ones. To tackle this challenge, we extend the task-dependent uncertainty modeling approach inspired by (Kendall, Gal, and Cipolla 2018).

Task-Dependent Uncertainty Modeling. (Kendall, Gal, and Cipolla 2018) derived a multi-task loss function based on maximizing the Gaussian likelihood with homoscedastic uncertainty for weighting losses in multi-task learning. Specifically, for a given multi-task model \mathcal{F} with parameters θ , it leads to an overall minimization loss objective function as:

$$\mathcal{L}(\theta, \sigma_1, \sigma_2) \propto \frac{1}{2\sigma_1^2} \mathcal{L}_1(\theta) + \frac{1}{2\sigma_2^2} \mathcal{L}_2(\theta) + \log \sigma_1 \sigma_2 \quad (4)$$

where \mathcal{L}_1 and \mathcal{L}_2 are the loss functions for task 1 and 2, underlying the assumption that the prediction probabilities of any given model denote to a Gaussian distribution with mean given by the model output and an observation noise scalar σ :

$$P_{\theta}(y|\mathcal{F}(x)) = \mathcal{N}(\mathcal{F}(x), \sigma^2) \tag{5}$$

Intuitively, if one particular task's noise effect enlarges, the overall loss for that task would be balanced adaptively to prevent other tasks training from being dominated. In our consistency adaption procedure, the divergence distance between any pair of probability distributions genuinely denotes the Gaussian distribution following the fact that most of the time series are with Gaussian white noise (Mahdavinejad et al. 2018), especially for the IoT sensing data. As a result, the assumption above matches the facts, which makes the uncertainty modeling approach for multi-task semi-supervised loss suitable in this case. We let α_t and β_t (which are equivalent to $2 \log \sigma_t$) be the learnable noise parameter for consistency loss and discrimination loss of task t, respectively. Thus, the minimization objective function

Table 1: Prediction results on **RealWorld-HAR** (8 tasks 7 views) with best model performance in bold and second-best results with underlines. *ASM2TV* generally achieves the best performance and prediction results on all metrics across all exhibited tasks. $\Delta_{\mathcal{T}}$ represents the improvement percentage compared to the second-best approach for all tasks. Our framework achieves a significant improvement compared to other state-of-the-arts.

Proband	Metrics	Supervised Models		Semi-Supervised Models				$\Delta \uparrow$	
		DeepSense	IteMM	DMTMV	reg-MTMV	CSL-MTMV	MFMs	Ours	(%)
	Acc	0.5667	0.2465	0.6937	0.5312	0.5337	0.6932	0.7915	14.10%
\mathcal{T}_1	M-F1	0.4949	0.2639	0.6762	0.5317	0.5121	0.6816	0.7612	11.68%
	W-F1	0.5361	0.2571	0.6678	0.5211	0.5313	0.6994	0.7493	7.13%
	Avg	0.5326	0.2558	0.6792	0.5280	0.5257	0.6914	0.7673	10.989
\mathcal{T}_2	Acc	0.7131	0.3841	0.8361	0.7649	0.7745	0.8237	0.8659	5.12%
	M-F1	0.6353	0.4532	0.7031	0.7505	0.7614	0.8127	0.8662	6.58%
	W-F1	0.7076	0.4319	0.7851	0.7694	0.7794	0.8263	0.8416	1.85%
	Avg	0.6853	0.4231	0.7748	0.7616	0.7718	0.8209	0.8579	4.51%
\mathcal{T}_3	Acc	0.5829	0.2633	0.7374	0.6962	0.7362	0.7945	0.8474	6.66%
	M-F1	0.4659	0.2798	0.7381	0.6986	0.7276	0.7545	0.8073	7.00%
	W-F1	0.5412	0.2726	0.7343	0.6832	0.7306	0.7497	0.7875	5.04%
	Avg	0.5300	0.2719	0.7366	0.6927	0.7315	0.7662	0.8141	6.24%
\mathcal{T}_4	Acc	0.7046	0.2793	0.7222	0.5287	0.5291	0.6891	0.7911	9.54%
	M-F1	0.5631	0.3479	0.6557	0.5279	0.5193	0.6429	0.7152	9.07%
	W-F1	0.6743	0.3034	0.6961	0.5295	0.5279	0.6632	0.7583	8.94%
	Avg	0.6473	0.3102	0.6913	0.5287	0.5254	0.6651	0.7549	9.19%
\mathcal{T}_5	Acc	0.5020	0.2991	0.7461	0.5068	0.518	0.657	0.8163	9.41%
	M-F1	0.4867	0.3741	0.7458	0.4735	0.4742	0.6411	0.7815	4.79%
	W-F1	0.4714	0.3269	0.7388	0.4674	0.478	0.6429	0.7665	3.75%
	Avg	0.4867	0.3334	0.7436	0.4826	0.4901	0.6470	0.7881	5.99%
\mathcal{T}_6	Acc	0.6798	0.3689	0.8329	0.726	0.7264	0.8066	0.8161	-2.029
	M-F1	0.6771	0.451	0.793	0.6781	0.6784	0.7461	0.7581	-4.409
	W-F1	0.6743	0.4287	0.7873	0.6713	0.6819	0.755	0.7619	-3.239
	Avg	0.6771	0.4162	0.8044	0.6918	0.6956	0.7692	0.7787	-3.199
\mathcal{T}_7	Acc	0.4883	0.302	0.7481	0.6597	0.6619	0.7263	0.7921	5.88%
	M-F1	0.4675	0.3672	0.6941	0.6263	0.626	0.689	0.7181	3.46%
	W-F1	0.4466	0.3175	0.703	0.6196	0.6349	0.6926	0.7374	4.89%
	Avg	0.4675	0.3289	0.7151	0.6352	0.6409	0.7026	0.7492	4.77%
\mathcal{T}_8	Acc	0.6170	0.2916	0.7234	0.675	0.6752	0.7587	0.7707	6.54%
	M-F1	0.6019	0.3584	0.7043	0.6407	0.6413	0.6433	0.6843	-2.849
	W-F1	0.5867	0.2994	0.712	0.6412	0.6697	0.6607	0.7309	2.65%
	Avg	0.6019	0.3165	0.7132	0.6523	0.6621	0.6876	0.7286	2.16%

Table 2: Our ASM2TV framework averaged prediction results over all metrics across all tasks compared with other methods on **GLEAM** dataset.

	Model	$\Delta_{Acc} \uparrow (\%)$	$\Delta_{M-F1} \uparrow$ (%)	$\Delta_{W-F1} \uparrow (\%)$	$\Delta_{\#Params} \downarrow$ (%)
Supervised	DeepSense IteMM DMTMV	0.7216 0.3969 0.8443	0.7016 0.3859 0.8209	0.7116 0.3985 0.8397	10M
Semi-Supervised	regMVMT CSL-MTMV MFMs ASM2TV (ours)	0.7432 0.7721 <u>0.8515</u> 0.9742	0.7297 0.7507 <u>0.8209</u> 0.9401	0.7401 0.7685 <u>0.8468</u> 0.9464	-0% -0% -0% -47%

becomes:

$$\mathcal{L}_{u}(\theta, \alpha, \beta) = \sum_{t}^{T} \sum_{k}^{K} e^{-\alpha_{t}} \mathbb{E}[\log P_{\tilde{\theta}}(y_{1} | \mathbf{x}_{u}^{t}) - \log P_{\theta}(\hat{y}_{2} | \hat{\mathbf{x}}_{u,k}^{t})] + \alpha_{t} + \sum_{t}^{T} \sum_{i=1}^{2} -e^{-\beta_{t}} \mathbb{E}[\log P_{\tilde{\theta}}(y_{1} | \mathbf{x}_{u}^{t}) - \log P_{\theta}(\tilde{y}_{2} | \hat{\mathbf{x}}_{u,i}^{t})] + \beta_{t} \quad (6)$$

As the consistency loss is more trivial than the differentiation loss, the learnable variance scalar may also become smaller for the consistency piece. In contrast, the weights for the consistency part increase, which lowers the risk of being dominated by other significant task losses.

Experiments

In this section, we conduct experiments on two realworld human activity recognition datasets to show that our model outperforms many strong M2TV baselines, meanwhile maintaining a low-memory footprint for computation efficiency.

Datasets and Descriptions

We evaluate our framework using two real-world human activity recognition (HAR) datasets, namely RealWorld-HAR (Sztyler and Stuckenschmidt 2016), this data set covers various mobile sensor level data of the activities (e.g., climbing stairs down and up, jumping, etc.) of fifteen probands (or subjects) each for 10 minutes roughly. We take each proband as a separate task with different on-body positions (e.g., chest, forearm, etc.) recognized as different views. GLEAM (Rahman et al. 2015), this dataset is a head-motion-tracking dataset collected with Google Glass with the labeled data from the head-mounted sensor that can be used to recognize eating and other activities, and ultimately to assist individuals with diabetes. We also take each subject as an individual task, and each sensor is recognized as a single view. For both datasets, we consecutively split the original multivariate time series into multiple fragmented time series. Each piece lasts only 5 seconds to meet the requirements of instant response under most mobile computing scenarios. For data split, we uniformly separate the time series in a consecutive manner for each specific activity of each subject, such that we can make sure to predict each category sufficiently. For example, for subject A, we chronologically select the 10% continuous series as labeled data for training, 40% as unlabeled data, 10% data with the label for validation, and the rest labeled 40% series for testing. Noticeably, the split strategy is applied to each activity of each subject consistently. We then transformed each time series into sliding windows with a length of 5 seconds to meet the requirements of instant response under most mobile computing scenarios. Such that, we can utilize a semi-supervised learning approach to evaluate the effectiveness.

Baselines and Metrics

We compare our method with the following baselines. First, we consider using **DeepSense** (Yao et al. 2017b), a deep learning model designed for time-series mobile sensing data, as a single-task baseline where we train each task separately. IteM2 (He and Lawrence 2011) is a transductive algorithm, and it can only handle non-negative feature values. When applying the IteM2 algorithm to some of our datasets that have negative feature values, we add a positive constant to guarantee the non-negativity; regMVMT algorithm (Zhang and Huan 2012) is an inductive algorithm, which assumes all tasks should be similar to achieve a good performance; CSL-MTMV is an inductive M2TVL algorithm (Jin et al. 2013) that assumes the predictions of different views within a single task are consistent; MFMs is a multilinear factorization model proposed by (Lu et al. 2017) which can learn the task-specific feature map. DMTMV (Wu, Zhan, and Jiang 2018) is a deep multi-task multi-view method to learn nonlinear feature representations and classifier in a unified framework, which can also learn task relationships in nonlinear models.

To investigate the performance of models, we adopt accuracy (Acc), macro-F1 score (M-F1), and weighted-F1 (W-F1) score on the test data as the evaluation metrics. The larger value of each metric indicates better performance.

Experiment Settings


We apply the basic feedforward multilayer perceptron (MLP) as the backbone for each task-specific and view-specific layer. The shared blocks are also composed of primary linear hidden layers. We use the CROSS ENTROPY as the supervised loss for human activity classification. The unsupervised loss can be viewed as an extension of KL-DIVERGENCE loss. We use Adam as the optimizer for all deep neural network-based models and set the initial learning rate to $3e^{-4}$ with a weight decay of $1e^{-6}$. Specifically, an upsampling strategy is applied to overcome the label imbalance problem. We utilize a dropout strategy for all deep neural networks with a dropout rate of 0.5 to prevent overfitting. For more setting details, readers may refer to the supplementary materials.

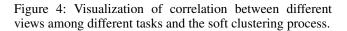
	Model	$\Delta_{Acc} \uparrow (\%)$	$\Delta_{M-F1} \uparrow (\%)$	$\Delta_{W-F1} \uparrow (\%)$	$\Delta_{\#Params}$ (%)
Supervised	DeepSense IteMM DMTMV	0.5988 (-) -49% <u>25%</u>	0.5760 (-) -49% 24%	0.5797 (-) -48% 25%	10M (-) -20%
Semi-Supervised Semi-Supervised ASM2TV (ours)		7% 8% 24% 46%	6% 11% <u>25%</u> 43%	6% 10% <u>26%</u> 43%	-0% -0% -0% - 47%

Table 3: Overview of comparison on **RealWorld-HAR**. We additionally exhibit average prediction results of all tasks and display the overall improvement percentage through all quantitative metrics and model space complexity ($\Delta_{\#Params}$). Generally, our *ASM2TV* can achieve over 40% significant improvements on all metrics compared to a single-task model using 47% fewer model parameters.

	Model	$\Delta_{Acc} \uparrow (\%)$	$\Delta_{M-F1} \uparrow (\%)$	$\Delta_{W-F1} \uparrow$ (%)	$\Delta_{\#Params} \downarrow$ (%)
	DeepSense	-	-	-	-
Supervised	IteMM	-45%	-45%	-44%	-
-	DMTMV	17%	17%	18%	-20%
	regMVMT	3%	4%	4%	-0%
o . o	CSL-MTMV	7%	7%	8%	-0%
Semi-Supervised	MFMs	18%	17%	19%	-0%
	ASM2TV (ours)	35%	34%	33%	-47%

Table 4: Overview of comparison on **GLEAM** (10 tasks 6 views). Generally, ASM2TV can achieve over 30% significant improvements on all metrics compared to a single-task model using 47% fewer model parameters.





Experimental Results

Quantitative Results Table 1, 2, 3 and 4 show the quantitative results under three metrics for our framework and all the other competitive approaches on two datasets RealWorld-HAR and GLEAM. We report all metrics and relative performance of four tasks (eight tasks in total but we only exhibit four due to space limitation) in RealWorld-HAR learning scenario (see Table 1) and report a comparative performance improvements results with the single-task baseline (DeepSense) in percentage on both two datasets (see Table 3 and Table 4). For more details, one may refer to the supplementary material for a full version. Specifically, we have few following observations: 1) Our ASM2TV generally achieves the best prediction performance on all metrics across all tasks under two different learning scenarios or two human action recognition datasets. 2) IteM2 is an early transductive M2TV algorithm based on graphs, originally designed for binary classification problems. It can only handle positive feature values, making it difficult to predict complex real-life mobile sensing time series data. 3) We apply the DeepSense model as the single-task learning baseline for all tasks with 10M model parameters in total and compare all the other M2TV models with it. As we discussed in Section, M2TV learning methods such as regMTMV, CSL-MTMV, and MFMs all utilize the soft-sharing mechanisms by constraining either the similarity or parameter consistency between tasks or views by keeping every model or function built on each task and each view. Thus, these models have a relatively larger parameter space since they hold the same amount of parameters as needed for singletask learning. Astonishingly, our ASM2TV inherits the spirit of hard-sharing, which achieves over 40% overall improvements across all metrics while only using 47% fewer parameters than the single-task learning baseline. 4) The MFMs approach generally reaches the second-best prediction results other than our framework. It is mainly due to MFMs can model a high-dimension-interacted relationship instead




Figure 5: Ablation studies.

of either task-specific only or view-specific only relationship, using the factorization machine. However, the huge computation cost limits its power in many mobile computing scenarios.

Soft-Clustering Process. We visualize the gating control policy logits (probabilities of open-gated for each candidate shared block) to demonstrate that this process can learn a task-view-interacted relatedness in terms of softly clustering different views from different tasks (see Figure 4). From Figure 4(a), different on-body positions (or views) have been automatically clustered into three groups learned by the policy. Among which, the head, chest, and waist have been clustered into S_1 , the upper arm and forearm have been clustered into \mathcal{S}_2 and the rest parts are assigned into the last group. To demonstrate the meaningfulness of the correlation between different body parts, we also display the Dynamic Time Wrapping (DTW) distance under each specific view between two randomly selected tasks. We find that this distance pattern under the head, chest, and waist is guite similar, and two observations provide a resembling conclusion.

Ablation Studies. We further investigate the influence of how 1) the number of shared blocks, 2) the ratio of unlabeled data to labeled data, and 3) our gathering consistency adaption can potentially affect the model performance (see Figure 5). We have several interesting observations: 1) The overall model performance generally reaches the best when the number of shared blocks attend to 4, roughly half of the total number of views. We hypothesize that our gating control policy can find a smaller, trainable, and optimal sub-M2TV network that needs fewer shared blocks to achieve a relatively good performance rather than building a sharing scheme across tasks under every specific view. 2) For semisupervised learning, as the proportion of unlabeled data enlarges, the model performance eventually reaches the maximum at around 4, indicating the amount of unlabeled data is four times more than labeled data. It further demonstrates our framework's effectiveness, especially under scenarios where unlabeled data is way more than labeled data such as mobile sensing in IoT. 3) Figure 5(c) illustrates how our framework performs with or without the gathering consistency adaption procedure. It can also be viewed as supervised learning against semi-supervised learning. Our GCA procedure dramatically improves the overall prediction results by combing the unsupervised loss from fragmented time series.

Deep Insights In this work, we aimed to propose a unified framework to solve the HAR problem from a different perspective: multi-task multi-view and *generalize it to a wide range of mobile sensing time series applications*. Consequently, we consider HAR as a proper **representative** as we also discussed in Section that we target mobile/IoT

sensing scenarios. That is also why our semi-supervised *gathering consistency adaption* algorithm also targets **fragmented time series**. Though we believe our proposed *sharing* scheme can be well generalized to many different scenarios, including both classification and regression datasets as MFMs (Lu et al. 2017) listed, we chose to work solving HAR as the primary path of our extended research journey in multi-task multi-view learning. Our next move would be to extend our approach to evaluate more tasks such as news classification, sentiment analysis, and regression to demonstrate its effectiveness.

It is imperative to handle HAR problems from the multitask multi-view learning perspective. Because even for the same activity, the inherent patterns won't be consistent for all subjects due to the demographics. As we discussed in the Section, the heterogeneity among different views across tasks causes negative transfer if we learn a general model using all subjects. It is also why the single model DeepSense performs relatively worse than the other M2TV learning methods in Table 1. Besides, the probability density function of this Gumbel-softmax concrete distribution is eventually a log-convex function of $\mathcal{X}^{t,v}$, which can be proved to be convergent. Once it is optimized, the sampling result for each view across each task would be steady, such that the choice won't be random. Additionally, the proposed gating control policy is a global learnable policy meaning it is only a $V \times N$ matrix, where V is the number of views and N is the number of shared blocks. The parameters of this matrix are trivial compared to the network architecture such that it won't cause extra redundancy. Once it is optimized, all the inputs from the same view of all tasks would select the same block to execute.

Conclusion

In this work, we presented a novel semi-supervised multitask multi-view learning framework that adaptively decided which views across which tasks should share common knowledge using the gating control policy. We further showed that this gating control policy can also be viewed as a soft clustering function for different views across different tasks. Our experimental results demonstrated its superiority by achieving the best model performance with considerably fewer model parameters than the other state-of-the-arts in the M2TVL field. Moreover, we introduced a novel semisupervised learning method, namely gathering consistency adaption, to assist the model training on fragmented time series and enhance the overall model performance by combining the unsupervised loss. Moving forward, we would like to extend our ASM2TV to a more fine-grained architecturewise approach and explored other deep learning acceleration techniques to make our framework more efficient for mobile computing.

Acknowledgement

This work was supported in part by the National Natural Science Foundation of China under Grant 62072279, in part by Shandong Provincial Natural Science Foundation of China under Grant ZR2021QF044.

References

Bachman, P.; Alsharif, O.; and Precup, D. 2014. Learning with Pseudo-Ensembles. In *NeurIPS*, 3365–3373.

Baxter, J. 1997. A Bayesian/Information Theoretic Model of Learning to Learn via Multiple Task Sampling. *Mach. Learn.*, 28(1): 7–39.

Bilen, H.; and Vedaldi, A. 2016. Integrated perception with recurrent multi-task neural networks. In Lee, D. D.; Sugiyama, M.; von Luxburg, U.; Guyon, I.; and Garnett, R., eds., Advances in Neural Information Processing Systems 29: Annual Conference on Neural Information Processing Systems 2016, December 5-10, 2016, Barcelona, Spain, 235–243.

Caruana, R. 1998. Multitask Learning. In *Learning to Learn*, 95–133.

Chen, K.; Yao, L.; Wang, X.; Zhang, D.; Gu, T.; Yu, Z.; and Yang, Z. 2018. Interpretable parallel recurrent neural networks with convolutional attentions for multi-modality activity modeling. In 2018 International Joint Conference on Neural Networks (IJCNN), 1–8. IEEE.

Chen, X.; Lin, Q.; Kim, S.; Carbonell, J. G.; Xing, E. P.; et al. 2012. Smoothing proximal gradient method for general structured sparse regression. *The Annals of Applied Statistics*, 6(2): 719–752.

Evgeniou, T.; and Pontil, M. 2004. Regularized multi-task learning. In *SIGKDD*, 109–117.

Franceschi, J.; Dieuleveut, A.; and Jaggi, M. 2019. Unsupervised Scalable Representation Learning for Multivariate Time Series. In *NeurIPS*, 4652–4663.

Gao, Y.; Ma, J.; Zhao, M.; Liu, W.; and Yuille, A. L. 2019. NDDR-CNN: Layerwise Feature Fusing in Multi-Task CNNs by Neural Discriminative Dimensionality Reduction. In *IEEE Conference on Computer Vision and Pattern Recognition, CVPR 2019, Long Beach, CA, USA, June 16-20, 2019*, 3205–3214. Computer Vision Foundation / IEEE.

Guan, Y.; and Plötz, T. 2017. Ensembles of deep lstm learners for activity recognition using wearables. *Proceedings of the ACM on Interactive, Mobile, Wearable and Ubiquitous Technologies*, 1(2): 11.

He, J.; and Lawrence, R. 2011. A Graphbased Framework for Multi-Task Multi-View Learning. In *ICML*, 25–32.

Huang, J.; Feris, R. S.; Chen, Q.; and Yan, S. 2015. Cross-Domain Image Retrieval with a Dual Attribute-Aware Ranking Network. In 2015 IEEE International Conference on Computer Vision, ICCV 2015, Santiago, Chile, December 7-13, 2015, 1062–1070. IEEE Computer Society.

Jang, E.; Gu, S.; and Poole, B. 2017. Categorical Reparameterization with Gumbel-Softmax. In *ICLR*.

Jin, X.; Zhuang, F.; Wang, S.; He, Q.; and Shi, Z. 2013. Shared Structure Learning for Multiple Tasks with Multiple Views. In *ECML/PKDD*, volume 8189, 353–368.

Jin, X.; Zhuang, F.; Xiong, H.; Du, C.; Luo, P.; and He, Q. 2014. Multi-task Multi-view Learning for Heterogeneous Tasks. In *CIKM*, 441–450.

Kang, Z.; Grauman, K.; and Sha, F. 2011. Learning with Whom to Share in Multi-task Feature Learning. In *ICML*, 521–528.

Kendall, A.; Gal, Y.; and Cipolla, R. 2018. Multi-Task Learning Using Uncertainty to Weigh Losses for Scene Geometry and Semantics. In *CVPR*, 7482–7491.

Kim, S.; and Xing, E. P. 2010. Tree-guided group lasso for multi-task regression with structured sparsity. In *ICML*, volume 2, 1.

Kokkinos, I. 2017. UberNet: Training a Universal Convolutional Neural Network for Low-, Mid-, and High-Level Vision Using Diverse Datasets and Limited Memory. In 2017 *IEEE Conference on Computer Vision and Pattern Recognition, CVPR 2017, Honolulu, HI, USA, July 21-26, 2017*, 5454–5463. IEEE Computer Society.

Laine, S.; and Aila, T. 2017. Temporal Ensembling for Semi-Supervised Learning. In *ICLR*.

Lu, C.; He, L.; Shao, W.; Cao, B.; and Yu, P. S. 2017. Multilinear Factorization Machines for Multi-Task Multi-View Learning. In *WSDM*, 701–709.

Ma, H.; Li, W.; Zhang, X.; Gao, S.; and Lu, S. 2019. AttnSense: multi-level attention mechanism for multimodal human activity recognition. In *Proceedings of the 28th International Joint Conference on Artificial Intelligence*, 3109– 3115. AAAI Press.

Maddison, C. J.; Tarlow, D.; and Minka, T. 2014. A* Sampling. In *NeurIPS*, 3086–3094.

Mahdavinejad, M. S.; Rezvan, M.; Barekatain, M.; Adibi, P.; Barnaghi, P. M.; and Sheth, A. P. 2018. Machine learning for Internet of Things data analysis: A survey. *CoRR*, abs/1802.06305.

Misra, I.; Shrivastava, A.; Gupta, A.; and Hebert, M. 2016. Cross-Stitch Networks for Multi-task Learning. In *CVPR*, 3994–4003.

Rahman, S. A.; Merck, C. A.; Huang, Y.; and Kleinberg, S. 2015. Unintrusive eating recognition using Google Glass. In *9th ICPCTH*, 108–111.

Ranjan, R.; Patel, V. M.; and Chellappa, R. 2019. Hyper-Face: A Deep Multi-Task Learning Framework for Face Detection, Landmark Localization, Pose Estimation, and Gender Recognition. *IEEE Trans. Pattern Anal. Mach. Intell.*, 41(1): 121–135.

Rasmus, A.; Berglund, M.; Honkala, M.; Valpola, H.; and Raiko, T. 2015. Semi-supervised Learning with Ladder Networks. In *NeurIPS*, 3546–3554.

Ruder, S. 2017. An Overview of Multi-Task Learning in Deep Neural Networks. *CoRR*, abs/1706.05098.

Ruder, S.; Bingel, J.; Augenstein, I.; and Søgaard, A. 2019. Latent Multi-Task Architecture Learning. In *The Thirty-Third AAAI Conference on Artificial Intelligence, AAAI 2019, The Thirty-First Innovative Applications of Artificial Intelligence Conference, IAAI 2019, The Ninth AAAI Symposium on Educational Advances in Artificial Intelligence, EAAI 2019, Honolulu, Hawaii, USA, January 27 - February 1, 2019, 4822–4829.* AAAI Press. Standley, T.; Zamir, A. R.; Chen, D.; Guibas, L. J.; Malik, J.; and Savarese, S. 2020. Which Tasks Should Be Learned Together in Multi-task Learning? In *ICML*, volume 119, 9120–9132.

Sun, X.; Panda, R.; Feris, R.; and Saenko, K. 2020. AdaShare: Learning What To Share For Efficient Deep Multi-Task Learning. In *NeurIPS*.

Sztyler, T.; and Stuckenschmidt, H. 2016. On-body localization of wearable devices: An investigation of position-aware activity recognition. In 2016 IEEE International Conference on Pervasive Computing and Communications, 1–9.

Wu, Y.; Zhan, D.; and Jiang, Y. 2018. DMTMV: A Unified Learning Framework for Deep Multi-task Multi-view Learning. In *ICBK*, 49–56.

Xie, Q.; Dai, Z.; Hovy, E. H.; Luong, T.; and Le, Q. 2020. Unsupervised Data Augmentation for Consistency Training. In *NeurIPS*.

Yao, S.; Hu, S.; Zhao, Y.; Zhang, A.; and Abdelzaher, T. 2017a. Deepsense: A unified deep learning framework for time-series mobile sensing data processing. In *Proceedings of the 26th International Conference on World Wide Web*, 351–360. International World Wide Web Conferences Steering Committee.

Yao, S.; Hu, S.; Zhao, Y.; Zhang, A.; and Abdelzaher, T. F. 2017b. DeepSense: A Unified Deep Learning Framework for Time-Series Mobile Sensing Data Processing. In *WWW*, 351–360.

Zhang, J.; and Huan, J. 2012. Inductive multi-task learning with multiple view data. In *SIGKDD*, 543–551.

Zhang, X.; Li, W.; Nguyen, V.; Zhuang, F.; Xiong, H.; and Lu, S. 2018. Label-Sensitive Task Grouping by Bayesian Nonparametric Approach for Multi-Task Multi-Label Learning. In *IJCAI*, 3125–3131.

Appendix

Datasets and Descriptions

RealWorld-HAR. The data set¹ covers acceleration, GPS, gyroscope, light, magnetic field, and sound level data of the activities climbing stairs down and up, jumping, lying, standing, sitting, running/jogging, and walking of fifteen subjects (age 31.9±12.4, height 173.1±6.9, weight 74.1±13.8, eight males and seven females). We select 4 males and 4 females out of the 15 subjects for experiments. For each activity, we recorded simultaneously the acceleration of the body positions chest, forearm, head, shin, thigh, upper arm, and waist. Each subject performed each activity roughly 10 minutes except for jumping due to the physical exertion (1.7 minutes). Concerning male and female, the amount of data is equally distributed. Each movement was recorded by a video camera to facilitate the usage. Since we treat the seven different on-body positions as seven views, we then have 8 tasks with 7 views defined on this dataset.

GLEAM. Basic features 2 hours of high resolution activity data for each of 38 participants as they walk, talk, and eat meals, collected with Google Glass². The labeled data from this head-mounted sensor can be used to recognize eating and other activities, and ultimately to assist individuals with chronic disease (e.g. insulin dosing and glucose testing reminders for people with diabetes). Head movement has been underappreciated as a data source for eating and activity recognition, so this study aims to address this by creating a public data resource that contains labeled data from human head movement. Data was collected from all of Glass's sensors (accelerometer, gravity, linear acceleration, rotation, gyroscope, magnetic field, and light). The table on the following page gives brief descriptions of the sensors. We aimed to record data at a resolution of 200 milliseconds. However, due to some system processes and their higher priorities, data recording was occasionally preempted so the median interval between recordings was 395 milliseconds. We treat each sensor as each single view, thus we have a total of 38 tasks with 6 views each defined on this dataset.

Experimental Settings

For IteM2, we set α , a taskNum-by-viewNum matrix, $\alpha_{task,view}$ is set to 1 in the original paper, μ a vector of μ for each task, in which $\mu_{task} = 0.01$ in the as set originally; the number of iteration steps is set to 100; for CSL-MTMV, b is set to 1, the number of iterations is 10, the dimension of shared low dimensional feature space is set to 20, task relation regularization parameter α is set to 0.01, β is set to 0.01, γ is also set to 0.01; for regMTMV, it has the same parameter settings with CSL-MTMV; for MFMs, λ and γ are the regularization parameters, and λ is set to $1e^{-3}$, γ is set to $1e^{-3}$, the dimension of latent factors R = 20, learning rate is initialized by 0.1, $\sigma = 1$, the maximum number of iterations are all set to 200. For DMTMV, we set batch size to 512, learning rate to 0.1, and a regularization parameter λ to $1e^{-6}$. For our ASM2TV, we set the batch size of labeled train data as 16, 24 for unlabeld data and 32 for evaluation and test data. For any deep neural network based approaches, we use Pytorch³ as our coding framework. We conduct all experiments on a single NVIDIA Tesla P100 GPU.

¹https://sensor.informatik.uni-mannheim.de/#dataset_realworld

²http://www.healthailab.org/data.html ³https://pytorch.org