# SELF-CITATION ANALYSIS USING SENTENCE EMBEDDINGS

 Athanasios Lagopoulos School of Informatics
Aristotle University of Thessaloniki Thessaloniki, Greece lathanag@csd.auth.gr  Grigorios Tsoumakas School of Informatics
Aristotle University of Thessaloniki Thessaloniki, Greece greg@csd.auth.gr

#### ABSTRACT

The purpose of citation indexes and metrics is intended to be a measure for scientific innovation and quality for researchers, journals, and institutions. However, those metrics are often prone to abuse and manipulation by excessive and unethical self-citations induced by authors, reviewers, editors, or journals. Identifying whether there are or not legitimate reasons for self-citations is normally determined during the review process, where the participating parts may have intrinsic incentives, rendering the legitimacy of self-citations, after publication, questionable. In this paper, we conduct a large-scale analysis of journal self-citations while taking into consideration the similarity between a publication and its references. Specifically, we look into PubMed Central articles published since 1990 and compute similarities of article-reference pairs using sentence embeddings. We examine journal self-citations with an aim to distinguish between justifiable and unethical self-citations.

Keywords Self-citation · Semantic similarity · Sentence embedding

#### **1** Introduction

Different forms of self-citation can be observed in scientific publishing. Direct self-citation, where authors cite their previous work, are the ones most associated with the term. Co-author and collaborative self-citation come as an extension to direct self-citation adding more complexity to the self-citation network. Coercive citation, where reviewers ask authors to include references to their work, are considered the most difficult to detect, and along with the journal/institution self-citations they complete the list of the most common types of self-citation [Ioannidis, 2015].

The scientific impact of an individual, an institution, or a publisher is typically determined by quantitative metrics and indices [Wren and Georgescu, 2020]. Citation count is the prevalent metric of recognition in science, while qualitative metrics are discarded as hard to formulate and employ [Fortunato et al., 2018]. Promotions and awards are granted to highly cited researchers, and journals with high impact factors are considered to be the most appealing and prestigious ones. Yet, most of the metrics such as citation count, h-index, and impact factor do not investigate self-citations. Thus, efforts to game or hack such metrics are made to increase the visibility of a research piece and consequently to act as advertisement and recognition for the author/publisher/institution [Szomszor et al., 2020, Copiello, 2019].

Self-citation, and especially excessive self-citation, are usually conceived by researchers as an unethical practice. However, recklessly criticizing self-citations is unfitting to the research community. Authors usually utilize their prior work to develop novel approaches and a high self-citation ratio (i.e. the number of self-citations to the total number of citations) may signify their part in science. Meanwhile, in narrow field journals, self-citations are fundamental and sometimes necessary [Szomszor et al., 2020]. The legitimacy of self-citation should be questioned when patterns are identified and dubiously relevant or completely irrelevant references are included [Humphrey et al., 2019, Wren et al., 2019].

Peer review is the process responsible for checking the validity of self-citations, but it has been judged for bias, inconsistency, corruption, and reluctance on raising concerns on single incidents [Thombs et al., 2015, Wren and Georgescu, 2020, Martin, 2013]. Different suggestions for transparency have been made, such as stricter review rules and open peer reviews, but pros and cons are still debated. From the scope of metrics, austere measures are employed with the complete removal of self-citations which can be useful only for extreme cases [Ioannidis, 2015].

This paper introduces a novel way for detecting potentially unethical self-citations based on the semantic similarity of a publication and its references. The underlying assumption is that articles mostly reference other articles that research related subjects and belong to the same field of study. State-of-the-art sentence embeddings are adopted to estimate the similarity of article-reference pairs. A large-scale analysis of journal self-citations on articles indexed by PubMed shows promising results on detecting unethical practices incited by journals. Our method does not blindly punish self-citations. Moreover, we introduce the ReLy (Relevance Legitimacy) score that influences the self-citation ratio of a publication by considering the semantic similarity of publication-reference pairs. A list of more than 3800 journals with their ReLy score is made publicly available for further analysis.

The rest of the paper is structured as follows. After a discussion of the related work and sentence embeddings in Section 2, we present our methodology in Section 3. In Section 4, we demonstrate and discuss the results of our analysis. Finally, we identify the limitations of this study and conclude by drawing future directions in Sections 5 and 6, respectively.

# 2 Related Work

We first provide related studies that analyze self-citations in academic publishing and then a brief introduction to word and sentence embeddings that we use in our analysis.

# 2.1 Self-citation Analysis

Several research papers and reports have been published in the past analyzing self-citation networks and their impact on scientometrics and research visibility. Early studies were focused on author self-citations and the motivation behind them [Bonzi and Snyder, 1991], their regularities [Aksnes, 2003, Glänzel et al., 2004], their influence on academic indicators [Fowler and Aksnes, 2007, Glänzel and Thijs, 2004a, van Raan, 2008], and their influence on credibility and recognition in academic publishing [Hyland, 2003]. Moreover, several studies extended those concerns to co-author self-citations [Glänzel and Thijs, 2004b, Schubert et al., 2006, Costas et al., 2010, Lin and Huang, 2012, Peroni et al., 2020].

Most of the above studies were concerned with defining self-citations and the incentive behind them. Recent studies focus more on detecting self-citations [Yang et al., 2016] and their manipulation techniques, not only by authors [Fong and Wilhite, 2017], but also by journals [Heneberg, 2016] or even countries [Di Iorio et al., 2019, Baccini et al., 2019, Seeber et al., 2019, Peroni et al., 2020]. To that extend, some studies have performed simulations [Bartneck and Kokkelmans, 2011, López-Cózar et al., 2012], many proposed new metrics, indices [Flatt et al., 2017, Majeed et al., 2019, Ioannidis et al., 2019, Ioannidis and Thombs, 2019, Kacem et al., 2020, Simoes and Crespo, 2020] or graphical procedures [Szomszor et al., 2020], and others looked into the direct impact on publications' visibility [González-Sala et al., 2019, Copiello, 2019].

Furthermore, several studies have centered their attention on journal self-citation. Gazni and Didegah [2020] analyzed the journal self-citation trends from 1975 to 2017 and contrasted them with the usefulness of self-citation indicators. Other studies examined the issue of coercive citations [Wren et al., 2019, Humphrey et al., 2019], which are the hardest to detect. Their focus was on gathering opinions on that matter [Wilhite and Fong, 2012], manually looking at the extend of the issue [Thombs et al., 2015] and automatically detecting journals with classification methods [Yu et al., 2014].

Finally, few studies have looked into the context surrounding self-citations. Zhou et al. [2020] probed into the motives and context of citations by examining them via the lenses of polarity, density, and location in the text. Gálvez [2017] empirically studied the role of author self-citations as a mechanism of knowledge diffusion. He compared the semantic content shared between the article and the (non-)self-citations using Latent Dirichlet Allocation (LDA). He concludes that authors do not cite themselves in an irrelevant way and they usually cite articles close to their content. To our knowledge, this is the only study that makes use of semantic information to analyze self-citations.

# 2.2 Word and Sentence Embeddings

In the past decade, word embeddings have gained great attention within the Natural Language Processing (NLP) area due to their high performance in different tasks. The term word embeddings was first introduced by Bengio et al. [2003], but it was much later that they were established as a powerful tool [Collobert and Weston, 2008]. Finally, it was the introduction of word2vec [Mikolov et al., 2013] and the rapid expansion in computational power that brought word embeddings into the mainstream.

Word embeddings are based on the idea that contextual information alone constitutes an important representation of linguistic terms. Words that occur in similar contexts tend to have similar meanings. This link between similarity in

how words are distributed and what they mean is called the distributional hypothesis. In the most basic form, their architecture constitutes of a logistic regression model that distinguishes between neighboring context words (positive examples) and randomly sampled words in the lexicon (negative examples). The learned weights of the model are then used as the embeddings. Thus, words are represented as semantically rich *n*-dimensional vectors which can then be used in a vast range of NLP applications. A detailed description of such architecture is out of the scope of this study.

The success of word2vec urged the scientific community to expand these architectures remarkably achieving state-ofthe-art results in many NLP tasks such as word similarity, word analogy, text classification, and others. Some of the most used architectures are Glove [Pennington et al., 2014], fastText [Bojanowski et al., 2017] and architectures that use transformers, such as BERT [Devlin et al., 2018] and GPT [Radford et al., 2018], which achieve impressive results in question answering and machine translation, among other tasks.

In the meantime, several sentence embedding techniques were developed to eliminate the need for semantically meaningful representations for not just words but also phrases and documents. Most of the proposed approaches, combine word embeddings or expand them to sentence embeddings [Le and Mikolov, 2014, Kusner et al., 2015, Arora et al., 2017, Conneau et al., 2017, Pagliardini et al., 2017, Reimers and Gurevych, 2019]. Sentence embeddings achieve state-of-the-art results in semantic textual similarity tasks, natural language inference, and even in movie and product review classification tasks. Our work explores the use of sentence embeddings to capture the semantic similarity of articles found in the biomedical literature with the aim to analyze journal self-citations.

# 3 Methodology

This section presents our methodology for analyzing journal self-citations based on semantic similarity. First, we present the dataset we use. Then, we give details on journal self-citation in our dataset and finally we introduce the ReLy (Relevance Legitimacy) score.

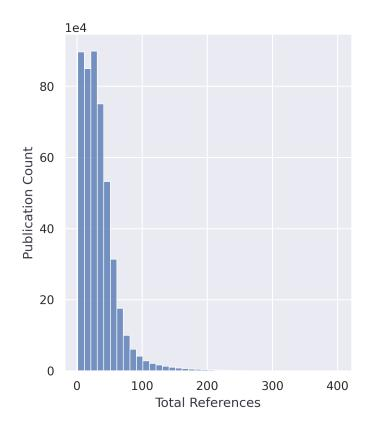


Figure 1: The distribution of publications to total references. There are 1,425 publications with more than 400 references reaching a high of 4,925 references (PMID:9729611). Clipped graph (max total references: 400, bin width: 10)

#### 3.1 Data

For our analysis, we use the articles indexed by PubMed. The 2020 PubMed annual baseline<sup>1</sup> consists of more than 30 million publications from which about 5.5 million also contain their references. Abstracts are available for more than two thirds of the dataset (about 20 million). We narrow down our analysis to articles published since 1990, which limits our dataset to 4,764,686 publications with references. From those, only 368,480 (7.7%) lack an abstract. On average, each publication references 33.2 other publications indexed by PubMed. Figure 1 shows the distribution of total references per publication. In total, there are 158,084,383 references, from which 14,973,672 have unique identifiers. While we limit our analysis to specific dates we include referenced publications before 1990.

Furthermore, in this dataset, 14,451 unique ISSN identifiers indicate the number of journals in our dataset. The number of publications in these journals ranges from just 1 to more than 200k (i.e PLoS ONE). In this analysis, we consider journals with 100 or more publications, where each publication has at least 10 references. The eligible journals are 3,886 and have 3,810,943 publications. We believe that the journals selected for analysis should have a sufficient number of publications, in order to be able to draw meaningful results. The limit in the number of references was used because some publications only have very few indexed references in PubMed compared to the actual number of references. Figure 2 shows the bivariate distribution of the journal total publications and average references per publication. We notice the majority of journals, regardless of their publications count, reference on average 10-70 other publications while journals with higher reference count have noticeably fewer total publications.

We index our dataset using the Elastic Search Engine. A snapshot of the index containing all the data of the analysis is available upon request. The index includes the full PubMed baseline.

#### 3.2 Journal Self-Citation

We consider as a *journal self-citation* or *journal self-reference* the reference to a publication that has been published by the same journal as the publication that the reference originates from. We compute self-citations for each publication

<sup>1</sup>https://www.nlm.nih.gov/databases/download/pubmed\_medline.html

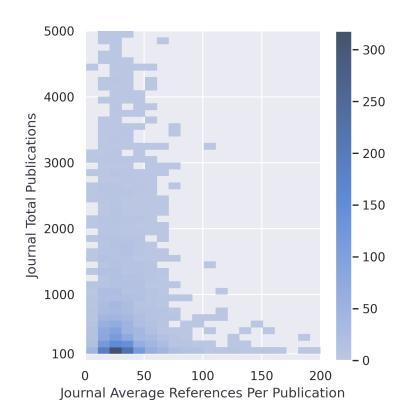


Figure 2: The bivariate distribution of journal total publications and average references per publication. Clipped graph (max total publications: 5000, avg reference per publication: 200, bin width (x,y): 10, 100)

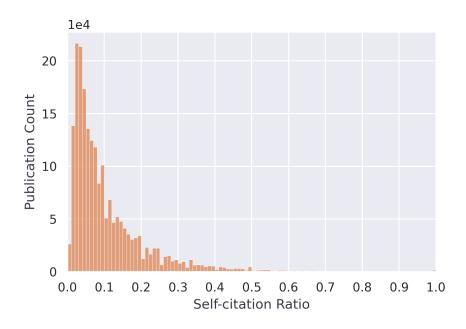


Figure 3: The distribution of the publications and their self-citation ratio. Only publication with more than 10 references and at least one self-citation are included (bin width: 0.01).

in our dataset. In total, there are 7,588,074 journal self-citations, which correspond to 4,9% of the total references (154,498,212). The number of unique publications with journal self-citations is 2,866,071. Furthermore, these publications have an average of 1.9 self-citations and a ratio of self-citations to total references of 5.7\%. 2,079,446 (53% of the publication have at least one journal self-citation. Figure 3 shows the distribution of the publications and their self-citation ratio.

We further compare self-citations across journals. Figure 4 shows the journals distribution and their self-citation ratio. The majority of journals (75.2%) have a self-citation rate < 5% while 962 journals have a higher self-citation rate, reaching a maximum of 58.6% (ISSN: 0022-5002). Only 9 journals have a self-citation rate of 0.

#### 3.3 ReLy Score

As mentioned earlier, blindly punishing self-citations does not correspond to the reality of citation hacking. Hence, we introduce the ReLy (Relevance Legitimacy) score, which influences the self-citation ratio by using the similarity of publication-reference pairs to measure the relevancy of self-citations to the publication. The score is based upon the idea that publication-reference pair similarities should have approximately the same value, regardless if they are self- or non-self- citations. A low similarity between the publication and a self-citation, when compared to the other references, may indicate an irrelevant reference and question its legitimacy. In this study we use the ReLy score to quantify this influence at journal level, however, it can easily be adapted to other types of self-citations.

We, first, compute the semantic similarity of a publication-reference pair by extracting semantic vectors of both the publication and the reference. The two vectors are extracted using the BioSentVec [Chen et al., 2019] sentence embedding model on the title and/or abstract of each publication. The BioSentVec model was used due to its state-of-the-art results on biomedical sentence similarity tasks. The cosine similarity of the vectors is then estimated. Thus, the similarity of a publication-reference pair is:

$$sim(p,r) = cos(\vec{p},\vec{r})$$

where p(r) is the publication (reference),  $\vec{p}(\vec{r})$  its vector as extracted by the BioSentVec model, and -1 < sim(p, r) < 1 since BioSentVec embeddings have both positive and negative values.

For each publication p we compute its average similarity with its references:

$$sim(p,R) = \frac{\sum_{r \in R} sim(p,r)}{|R|}$$
(1)

where R is the set of references. Consequently, we can compute the average similarity of self-citations (SCs) and non-self citations (NSCs):

$$sim(p, SC) = \frac{\sum_{r \in SC} sim(p, r)}{|SC|}$$
$$sim(p, NSC) = \frac{\sum_{r \in NSC} sim(p, r)}{|NSC|}$$

where SC and NSC are the sets of self-citations and non-self-citations respectively.

Finally, we define the ReLy score for a publication p as the difference of the NSC and SC similarities multiplied by the self-citation ratio of the publication. The ReLy score is computed as follows:

$$\operatorname{ReLy}_{p} = \begin{cases} \frac{|SC_{p}|}{|NSC_{p}|} \left( sim(p, NSC) - sim(p, SC) \right) & |NSC| > 0\\ 1 & |NSC| = 0 \end{cases}$$
(2)

The notion behind this score is that the self-citation ratio of a publication is influenced by the difference of the average similarity of the publication's SCs and the publication's NSCs. In case where all references are self-citations (i.e. |NSC| = 0 and |SC| = |R|) the score is set to 1. If there are no self-citations the score is set to 0. A ReLy score close to 0 indicates that SCs are relevant to the publication and legitimate references. A positive score implies that SCs are irrelevant to the publication and possibly illegitimate references. A negative value, i.e SCs are very similar to the publication, may indicate plagiarism, but this case is left for future investigation.

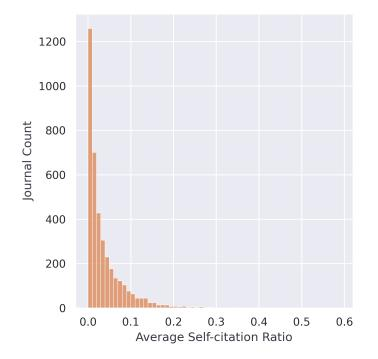


Figure 4: The distribution of the journals and their self-citation ratio. Only publications with more than 10 references are included. Publications with 0 self-citations are also included. (bin width: 0.01).

We can also compute the ReLy score of a journal J by averaging its publications' ReLy score:

$$\operatorname{ReLy}(J) = \frac{\sum_{\forall p \in J} C \times \operatorname{ReLy}_p}{|J|}$$
(3)

where |J| is the number of publications in a journal and C is a constant used for scaling. In our study, C = 100 is used.

The ReLy score can easily be adapted to other cases of self-citation since it is only based on what we consider self-citation. Therefore, for author self-citation we only need to define the SC and NSC sets of the corresponding publication.

Computing the Pearson correlation shows a negative moderate correlation (-0.4049) between the average self-citation ratio and the average ReLy score of a journal.

## 4 Results

This section presents the results of our analysis in the compiled dataset using the semantic similarity between publication and its references and the proposed ReLy score. Since the evaluation of the legitimacy of a reference is a laborious procedure and can't be implemented in large scale we look into different cases by sampling publications with low and high semantic similarity.

#### 4.1 Semantic Similarity

As a first step, we look into the semantic similarity variations between SCs and NSCs of all the publications in our dataset using equation 1. Figure 5 shows the distribution of the publications found in our dataset and the average semantic similarity of SCs and NSCs. We notice that SCs have higher similarity to the publication than NSCs. This higher average semantic similarity of SCs is expected since most of the journals concern a specific science field and their publications usually feature similar topics. However, by looking at the semantic difference between NSCs and SCs (i.e. sim(p, NSC) - sim(p, SC)) per publication we find that 513,394 (24.8%) publications have a difference higher than zero and 133,421 (6.4%) publications a difference higher than 0.1. While this is a hint of possible non-relevant references included in a publication, no patterns can be identified.

Therefore, we further look into the semantic difference between references at journal level. Figure 6 shows the average semantic difference of journal publications between their NSCs and SCs excluding publications without SCs. Some of the journals in this analysis constantly display semantic differences between NSCs and SCs in their publications. Nevertheless, averaging the similarities of the publications and then again averaging the difference between NSCs and SCs can be misleading. Thus, we look into 5 journals with the highest semantic differences. The journals' ISSNs (SC ratio<sup>2</sup>) are 0091-7451 (2.3%), 2228-6497 (6.4%), 0091-679X (4.8%), 0009-2665 (2.4%), and 2162-1918 (3.9%).

By looking further into journals' articles we noticed that the 0091-7451 and 0091-679X journals have their highest semantic differences on self-citations that are usually review publications or publications with very broad range title (i.e."DNA transformation"). In case of the 2228-6497 journal, all the self-citations with very low similarity were not only journal self-citations but also author self-citations with the same group of others to be part of every publication. Finally, journals 2162-1918 and 0009-2665 while they include SCs to publications with very low similarity, we were unable to determine their legitimacy since our knowledge is out of the context of those journals. Most of their SCs are referring to review articles.

Manually checking for relevant references in publications of a journal is a difficult and time-consuming task. However, by sampling extreme cases of semantic similarity between publications and references we came across some interesting discoveries. We strongly believe that leveraging text representations that hold semantic information can help institutions, authors, and publishers mark potentially illegitimate references of publications and journals. In addition, such models can both used in past and future publications. In past publications, by carrying out analysis on bibliographic sources and in future publications, by verifying the legitimacy of a reference through automatically checking its relevancy to the authoring text. Different thresholds can be drawn by publishers to accommodate such procedures.

#### 4.2 ReLy Score

We look further into the semantic similarity of publications and references by computing the ReLy score of all the publications (equation 2) and journals (equation 3) in our dataset. Figure 7 shows the ReLy score for all publications

<sup>&</sup>lt;sup>2</sup>Only on publication with at least one SC.

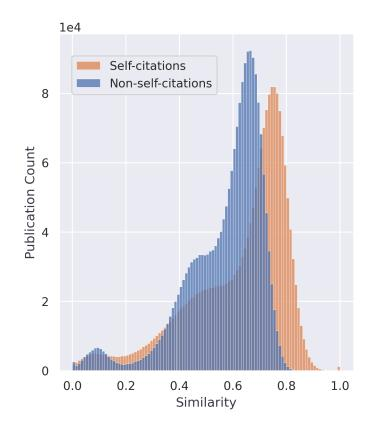


Figure 5: The distribution of the publications and their average semantic similarity with their SCs and NSCs. Publications without SCs are excluded (bin width: 0.01).

that have at least one journal SC. The score is multiplied by C = 100 for comparison reasons. The minimum ReLy score is  $\approx -0.7501(-75.01)$  and the maximum is 1.0 (100.0) where all references are SCs. If we don't include such publications<sup>3</sup> the maximum score is  $\approx 0.4803(48.03)$ . There are 5363 publications with scores less than -10 and 2129 publications with scores greater than 10. Both publication sets show very high SC ratios with 0.6079 and 0.9213 respectively.

Publications with extreme low ReLy score should suggest that besides the very high self-citation ratio their SCs are very semantically similar to the publication itself, which may pinpoint cases of plagiarism. We manually look at publications with extreme low (< -10.0) ReLy score and sample 5 publications from the 50 publications with the lowest ReLy score. 4 out of 5 publications sampled were from "Acta crystallographica. Section E, Structure reports online" journal which publishes articles on crystal structures and have very similar or almost identical text for different structures. The last publications. Furthermore, we also sampled 10 more publications with lower SC ratios, < 70% and < 50%, since the above top-50 had all a ratio above 80%. The common element between the publications was that their SCs were referring to very similar research, as in the case above. For example, publications on different doses of a drug were tested (Journal of pharmacopuncture), description of genome sequences (Standards in genomic sciences), or series of evaluation publications (Deutsches ärzteblatt international and Dermatologic Surgery). Additionally, we found a couple of cases where the semantic similarity of a reference was very low due to the absence of abstract text.

On the contrary, publications with extreme high ReLy score should imply that they contain a very high ratio of SCs, but also semantically different references to the publication itself. We manually look at publications with extreme high (> 10.0) ReLy score and sample 5 publications from the top-50 publications with the highest score. 3 out of 5 publications were either characterized as introductory journal articles or editorials. The SCs of one publication were referring to articles of a journal's monograph published in 1943 and, finally, we couldn't determine any specific issues from the last publication sampled due to limited knowledge on the subject (Review on Global health, science and

<sup>&</sup>lt;sup>3</sup>Publications with all their references as SCs are excluded since in most cases there were missing references not indexed in PubMed

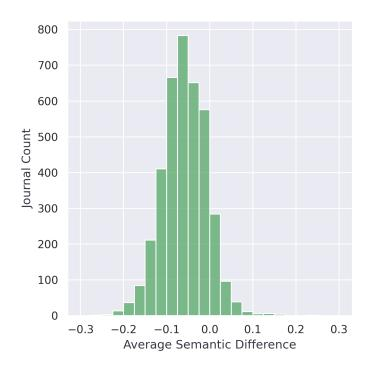


Figure 6: The distribution of the journals and their average semantic difference between NSCs and SCs of their publications (bin width: 0.05).

practice journal). As in the case above, we also sampled 10 more publications with lower SC ratios, < 70% and < 50%, to remove any uncertainty about the results of ReLy score with a high SC ratio. Similar cases of publication were discovered, with the most common ones being introductory journal articles, editorials, SCs to specific projects, or SCs to very old publications. Furthermore, we discovered two publications where most of its SCs were to publications including the same author(s), and in one of them, the SCs were also published at the same journal issue.

All in all, the above observations disclose some very interesting cases of possibly illegitimate SCs such as references to editorials and introductory articles. Such cases have also been researched in the past [Heneberg, 2014, Ioannidis, 2015, Waltman, 2016, Heneberg, 2016]. However, by employing the semantic similarity or the ReLy score we can distinguish the legitimacy of such publications more easily and on a large scale without punishing all the publications that belong to those categories. Moreover, we can also uncover cases of malpractice in citations between project publications, very old publications, and citation networks between authors if we further look into those instances using semantic similarity as guidance.

To conclude, we also look into journals using the ReLy score (equation 3). Figure 8 shows the ReLy score for all journals and their publications that have at least one journal SC, excluding the publications with SC ratio = 1.0. The average score is -0.4566 and there are 41 journals with a ReLy > 0.5, reaching a high of 2.4406. The top-5 journals with the highest ReLy are 0100-3984, 2319-4170, 2255-4971, 1750-0680, 1735-4587. By exploring the publications within the journals we notice that many of the articles included are editorials as also observed before. Also, 3 out of 5 journals are national journals. Finally, many of the publications examined journal SCs were also author SCs.

While ReLy score can determine excessive self-citation malpractice of journals it also allows checking for misconduct cases at publication level. By making publicly available the data of this analysis we believe such cases can be disclosed by researchers of each specialization. We provide the full list of journals with their average semantic similarity and ReLy score in a public repository<sup>4</sup> along with all the publications and their computed similarities.

# **5** Limitations

The limitations of this study are mainly associated with the data used for our analysis. First, the citation network is limited to the publication indexed by PubMed and to publications whose references are available. Thus, publications

<sup>&</sup>lt;sup>4</sup>https://github.com/intelligence-csd-auth-gr/rely

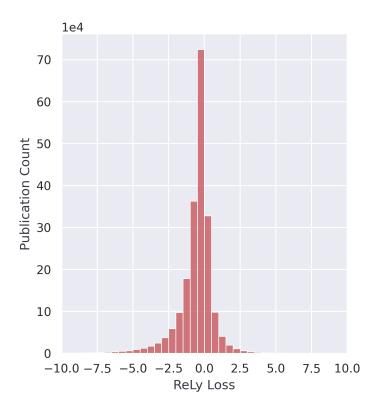


Figure 7: The distribution of the publications and their ReLy score. Clipped graph (-10.0 < ReLy < 10.0, bin width: 0.5)

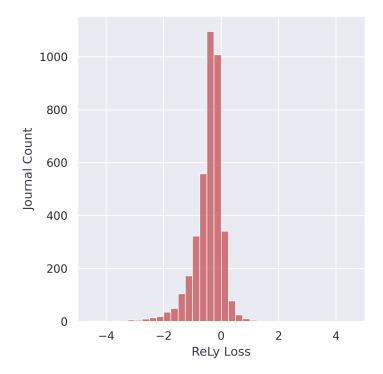


Figure 8: The distribution of the journals and their ReLy score. Clipped graph (-5.0 < ReLy < 5.0, bin width: 0.25)

may reference articles that are not available in our analysis and the set of a journal's publication may not be complete. Secondly, all the citations included are from the biomedical literature. Thirdly, studies originating in and funded by countries other than the U.S will likely be under-represented in the PMC citation network, as also remarked by Wren et al [Wren and Georgescu, 2020]. Lastly, some limitations are identified by the use of the sentence embedding model. Specifically, in cases where the abstract is missing from a publication, the similarity score tends to be lower.

## 6 Conclusion & Future Work

In this study, we performed a large-scale analysis of journal self-citations in publications indexed by PubMed. We introduce a semantic similarity measure of publication-reference pairs to distinguish legitimate and illegitimate self-citation. The proposed ReLy score does not blindly punish self-citations but influences the self-citation ratio of a publication based on the semantic similarity of its references. We use state-of-the-art sentence embeddings trained on the biomedical literature for text representation. In our analysis, we present the different distributions of the proposed measures and analyze specific cases of possible malpractices. The data used in this analysis are made publicly available for further analysis.

In the future, we plan on extending our research on other types of self-citations such as author self-citations. We also intend to minimize the limitation as much as possible by incorporating more databases and investigating potential drawbacks of the sentence embedding model used.

## Acknowledgment

This research is co-financed by Greece and the European Union (European Social Fund- ESF) through the Operational Programme Human Resources Development, Education and Lifelong Learning in the context of the project Strengthening Human Resources Research Potential via Doctorate Research (MIS-5000432), implemented by the State Scholarships Foundation (IKY).

# References

- John P.A. Ioannidis. A generalized view of self-citation: Direct, co-author, collaborative, and coercive induced self-citation, jan 2015. ISSN 18791360.
- Jonathan D Wren and Constantin Georgescu. Detecting potential reference list manipulation within a citation network. *bioRxiv*, page 2020.08.12.248369, 2020. doi:10.1101/2020.08.12.248369.
- Santo Fortunato, Carl T Bergstrom, Katy Börner, James A Evans, Dirk Helbing, Staša Milojević, Alexander M Petersen, Filippo Radicchi, Roberta Sinatra, Brian Uzzi, et al. Science of science. *Science*, 359(6379), 2018.
- Martin Szomszor, David A. Pendlebury, and Jonathan Adams. How much is too much? The difference between research influence and self-citation excess. *Scientometrics*, 123(2):1119–1147, 2020. ISSN 15882861. doi:10.1007/s11192-020-03417-5.
- Sergio Copiello. On the skewness of journal self-citations and publisher self-citations: Cues for discussion from a case study. *Learned Publishing*, 32(3):249–258, may 2019. ISSN 17414857. doi:10.1002/leap.1235.
- Christopher Humphrey, Oxana Kiseleva, and Thomas Schleicher. A Time-Series Analysis of the Scale of Coercive Journal Self-Citation and its Effect on Impact Factors and Journal Rankings. *European Accounting Review*, 28(2): 335–369, 2019. ISSN 14684497. doi:10.1080/09638180.2018.1470019.
- Jonathan D Wren, Alfonso Valencia, and Janet Kelso. Reviewer-coerced citation: Case report, update on journal policy and suggestions for future prevention, 2019. ISSN 14602059.
- Brett D. Thombs, Alexander W. Levis, Ilya Razykov, Achyuth Syamchandra, Albert F.G. Leentjens, James L. Levenson, and Mark A. Lumley. Potentially coercive self-citation by peer reviewers: A cross-sectional study. *Journal of Psychosomatic Research*, 78(1):1–6, 2015. ISSN 18791360. doi:10.1016/j.jpsychores.2014.09.015.
- Ben R Martin. Whither research integrity? plagiarism, self-plagiarism and coercive citation in an age of research assessment, 2013.
- Susan Bonzi and Herbert Snyder. Motivations for citation: A comparison of self citation and citation to others. *Scientometrics*, 21(2):245–254, 1991.

Dag W Aksnes. A macro study of self-citation. Scientometrics, 56(2):235-246, 2003.

W. Glänzel, B. Thijs, and B. Schlemmer. A bibliometric approach to the role of author self-citations in scientific communication. *Scientometrics*, 59(1):63–77, 2004. doi:10.1023/B:SCIE.0000013299.38210.74. cited By 112. James Fowler and Dag Aksnes. Does self-citation pay? Scientometrics, 72(3):427–437, 2007.

- Wolfgang Glänzel and Bart Thijs. The influence of author self-citations on bibliometric macro indicators. *Scientometrics*, 59(3):281–310, 2004a.
- Anthony FJ van Raan. Self-citation as an impact-reinforcing mechanism in the science system. *Journal of the American Society for Information Science and Technology*, 59(10):1631–1643, 2008.
- Ken Hyland. Self-citation and self-reference: Credibility and promotion in academic publication. *Journal of the American Society for Information Science and technology*, 54(3):251–259, 2003.
- Wolfgang Glänzel and Bart Thijs. Does co-authorship inflate the share of self-citations? *Scientometrics*, 61(3):395–404, 2004b.
- András Schubert, Wolfgang Glänzel, and Bart Thijs. The weight of author self-citations. a fractional approach to self-citation counting. *Scientometrics*, 67(3):503–514, 2006.
- Rodrigo Costas, Thed van Leeuwen, and María Bordons. Self-citations at the meso and individual levels: effects of different calculation methods. *Scientometrics*, 82(3):517–537, 2010.
- Wen-Yau Cathy Lin and Mu-Hsuan Huang. The relationship between co-authorship, currency of references and author self-citations. *Scientometrics*, 90(2):343–360, 2012.
- Silvio Peroni, Paolo Ciancarini, Aldo Gangemi, Andrea Giovanni Nuzzolese, Francesco Poggi, and Valentina Presutti. The practice of self-citations: a longitudinal study. *Scientometrics*, pages 1–30, 2020.
- Dong-Hui Yang, Xin Li, Xiaoxia Sun, and Jie Wan. Detecting impact factor manipulation with data mining techniques. *Scientometrics*, 109(3):1989–2005, 2016.
- Eric A Fong and Allen W Wilhite. Authorship and citation manipulation in academic research. *PloS one*, 12(12): e0187394, 2017.
- Petr Heneberg. From excessive journal self-cites to citation stacking: Analysis of journal self-citation kinetics in search for journals, which boost their scientometric indicators. *PloS one*, 11(4):e0153730, 2016.
- Angelo Di Iorio, Silvio Peroni, and Francesco Poggi. Open data to evaluate academic researchers: an experiment with the italian scientific habilitation. *arXiv preprint arXiv:1902.03287*, 2019.
- Alberto Baccini, Giuseppe De Nicolao, and Eugenio Petrovich. Citation gaming induced by bibliometric evaluation: A country-level comparative analysis. *PLoS One*, 14(9):e0221212, 2019.
- Marco Seeber, Mattia Cattaneo, Michele Meoli, and Paolo Malighetti. Self-citations as strategic response to the use of metrics for career decisions. *Research Policy*, 48(2):478–491, 2019.
- Christoph Bartneck and Servaas Kokkelmans. Detecting h-index manipulation through self-citation analysis. *Scientometrics*, 87(1):85–98, 2011.
- Emilio Delgado López-Cózar, Nicolas Robinson-Garcia, and Daniel Torres-Salinas. Manipulating google scholar citations and google scholar metrics: Simple, easy and tempting. *arXiv preprint arXiv:1212.0638*, 2012.
- Justin W Flatt, Alessandro Blasimme, and Effy Vayena. Improving the measurement of scientific success by reporting a self-citation index. *Publications*, 5(3):20, 2017.
- Fiaz Majeed, Muhammad Shafiq, Amjad Ali, Muhammad Awais Hassan, Syed Ali Abbas, Mohammad Eid Alzahrani, Muhammad Qaiser Saleem, Hannan Bin Liaqat, Akber Gardezi, and Azeem Irshad. Self-citation analysis on google scholar dataset for h-index corrections. *IEEE Access*, 7:126025–126036, 2019.
- John PA Ioannidis, Jeroen Baas, Richard Klavans, and Kevin W Boyack. A standardized citation metrics author database annotated for scientific field. *PLoS biology*, 17(8):e3000384, 2019.
- John PA Ioannidis and Brett D Thombs. A user's guide to inflated and manipulated impact factors. *European journal of clinical investigation*, 49(9):e13151, 2019.
- Ameni Kacem, Justin W Flatt, and Philipp Mayr. Tracking self-citations in academic publishing. *Scientometrics*, pages 1–9, 2020.
- Nadia Simoes and Nuno Crespo. Self-citations and scientific evaluation: Leadership, influence, and performance. *Journal of Informetrics*, 14(1):100990, 2020.
- Francisco González-Sala, Julia Osca-Lluch, and Julia Haba-Osca. Are journal and author self-citations a visibility strategy? *Scientometrics*, 119(3):1345–1364, 2019.
- Ali Gazni and Fereshteh Didegah. Journal self-citation trends in 1975–2017 and the effect on journal impact and article citations. *Learned Publishing*, 2020.

Allen W Wilhite and Eric A Fong. Coercive citation in academic publishing. Science, 335(6068):542–543, 2012.

- Tian Yu, Guang Yu, and Ming-Yang Wang. Classification method for detecting coercive self-citation in journals. *Journal of Informetrics*, 8(1):123–135, 2014.
- Lina Zhou, Uchechukwuka Amadi, and Dongsong Zhang. Is self-citation biased? an investigation via the lens of citation polarity, density, and location. *Information Systems Frontiers*, 22(1):77–90, 2020.
- Ramiro H Gálvez. Assessing author self-citation as a mechanism of relevant knowledge diffusion. *Scientometrics*, 111 (3):1801–1812, 2017.
- Yoshua Bengio, Réjean Ducharme, Pascal Vincent, and Christian Janvin. A neural probabilistic language model. *The journal of machine learning research*, 3:1137–1155, 2003.
- Ronan Collobert and Jason Weston. A unified architecture for natural language processing: Deep neural networks with multitask learning. In *Proceedings of the 25th international conference on Machine learning*, pages 160–167, 2008.
- Tomas Mikolov, Kai Chen, Greg Corrado, and Jeffrey Dean. Efficient estimation of word representations in vector space. arXiv preprint arXiv:1301.3781, 2013.
- Jeffrey Pennington, Richard Socher, and Christopher D Manning. Glove: Global vectors for word representation. In *Proceedings of the 2014 conference on empirical methods in natural language processing (EMNLP)*, pages 1532–1543, 2014.
- Piotr Bojanowski, Edouard Grave, Armand Joulin, and Tomas Mikolov. Enriching word vectors with subword information. *Transactions of the Association for Computational Linguistics*, 5:135–146, 2017.
- Jacob Devlin, Ming-Wei Chang, Kenton Lee, and Kristina Toutanova. Bert: Pre-training of deep bidirectional transformers for language understanding. *arXiv preprint arXiv:1810.04805*, 2018.
- Alec Radford, Karthik Narasimhan, Tim Salimans, and Ilya Sutskever. Improving language understanding by generative pre-training. *OpenAI*, 2018.
- Quoc Le and Tomas Mikolov. Distributed representations of sentences and documents. In *International conference on machine learning*, pages 1188–1196. PMLR, 2014.
- Matt Kusner, Yu Sun, Nicholas Kolkin, and Kilian Weinberger. From word embeddings to document distances. In *International conference on machine learning*, pages 957–966. PMLR, 2015.
- Sanjeev Arora, Yingyu Liang, and Tengyu Ma. A simple but tough-to-beat baseline for sentence embeddings. *International Conference on Learning Representations*, 2017.
- Alexis Conneau, Douwe Kiela, Holger Schwenk, Loic Barrault, and Antoine Bordes. Supervised learning of universal sentence representations from natural language inference data. *arXiv preprint arXiv:1705.02364*, 2017.
- Matteo Pagliardini, Prakhar Gupta, and Martin Jaggi. Unsupervised learning of sentence embeddings using compositional n-gram features. *arXiv preprint arXiv:1703.02507*, 2017.
- Nils Reimers and Iryna Gurevych. Sentence-bert: Sentence embeddings using siamese bert-networks. arXiv preprint arXiv:1908.10084, 2019.
- Qingyu Chen, Yifan Peng, and Zhiyong Lu. Biosentvec: creating sentence embeddings for biomedical texts. In 2019 IEEE International Conference on Healthcare Informatics (ICHI), pages 1–5. IEEE, 2019.
- Petr Heneberg. Parallel worlds of citable documents and others: Inflated commissioned opinion articles enhance scientometric indicators. *Journal of the Association for Information Science and Technology*, 65(3):635–643, 2014.
- Ludo Waltman. A review of the literature on citation impact indicators. Journal of informetrics, 10(2):365–391, 2016.