arXiv:2105.01299v2 [cs.CV] 5 May 2021

LAFFNet: A Lightweight Adaptive Feature Fusion Network for Underwater Image Enhancement

Hao-Hsiang Yang¹, Kuan-Chih Huang¹ and Wei-Ting Chen^{1,2}

Abstract-Underwater image enhancement is an important low-level computer vision task for autonomous underwater vehicles and remotely operated vehicles to explore and understand the underwater environments. Recently, deep convolutional neural networks (CNNs) have been successfully used in many computer vision problems, and so does underwater image enhancement. There are many deep-learning-based methods with impressive performance for underwater image enhancement, but their memory and model parameter costs are hindrances in practical application. To address this issue, we propose a lightweight adaptive feature fusion network (LAFFNet). The model is the encoder-decoder model with multiple adaptive feature fusion (AAF) modules. AAF subsumes multiple branches with different kernel sizes to generate multiscale feature maps. Furthermore, channel attention is used to merge these feature maps adaptively. Our method reduces the number of parameters from 2.5M to 0.15M (around 94% reduction) but outperforms state-of-the-art algorithms by extensive experiments. Furthermore, we demonstrate our LAFFNet effectively improves high-level vision tasks like salience object detection and single image depth estimation.

I. INTRODUCTION

Underwater image enhancement aims to restore clear images from underwater images and is a challenging task because underwater images usually suffer from severe quality degradation due to light absorption and scattering in the water medium. Additionally, visually-guided robots and autonomous underwater vehicles rely on this enhancement technique to observe regions of interest for some high-level computer vision tasks like underwater docking [1], an inspection of submarine cables and wreckage [2], salience objection detection [3], and other operational decisions effectively, as shown in Fig. 1. According to [4], [5], the physical model of an underwater image can be described as:

$$I_c = J_c e^{-\beta_c^D (v_D)_z} + B_c^\infty (1 - e^{-\beta_c^B (v_B)_z})$$
(1)

where c represents each of the RGB color channels, I_c is the captured image in underwater mediums, J_c is the clear image that needs to be recovered, z is the imaging range, B_c^{∞} the wideband veiling light; β_c^D and β_c^B are attenuation coefficients related to direct signal and backscatter, respectively. Vector v_D and v_B are related to the coefficients β_c^D and β_c^B . Since multiple mapping solutions are possible from a single underwater image to clear images, underwater image enhancement is an ill-posed problem.




Fig. 1. Underwater image enhancement aims to reconstruct a clear image from the underwater image. This technique is important for autonomous underwater vehicles to implement some high-level computer vision tasks precisely. (a) Original image. (b) Salience object detection [3] of (a). (c) Enhanced image generated by our algorithm. (d) Salience object detection of (c).

Albeit of its ill-posedness, many efforts on developing visual priors capture deterministic and statistical properties of underwater images [6], [7], [8], [9]. These methods estimate B_c^{∞} based on specific priors and solve J_c eventually. However, utilizing these methods may result in disagreeable artifacts because their handcrafted visual priors from human assumptions cannot always hold in various real-world images. Instead of adopting handcrafted visual priors, recently, deep convolutional neural networks have been successfully used in many computer vision problems [10], [11], [12], [13], and so does underwater image [14], [15], [16], which achieves real improvement against conventional prior-based methods. Therefore, in this paper, we also develop a CNN model to tackle underwater image enhancement. The previous deep-learning-based works have obtained outstanding performance; however, they are impracticable for real-world robot applications due to limited computing resources like memory size and parameters on robotic systems.

We observe most neural network models for low-level vision like image denoising and image dehazing [17], [18], [19] tend to employ the encoder-decoder structure that contains down-sampling and up-sampling operations. Downsampling in the model diminishes feature maps but increases the receptive field to extract multi-scale features. Then upsampling is applied to magnify the diminished feature maps and reconstruct clear images. Though down-sampling does not take more parameters but discard certain information. On the other hand, up-sampling methods like transposed convolution [20] and pixel shuffle [21] for precise estimation take not only more computational efforts but also more parameters in the model. To address this issue, we abandon the down-sampling and up-sampling in our model and propose an adaptive feature fusion (AFF) module. A feature map is passed through the AAF module consisting of multiple convolution kernels to obtain feature maps with

¹ASUS Intelligent Cloud Services, Asustek Computer Inc. Taipei, 112019, Taiwan (danny1_yang, kuanchih_huang, jimmy10_chen)@asus.com

²Graduate Institute of Electronics Engineering, National Taiwan University, Taipei 106, Taiwan

multi-scale semantic information. Furthermore, the channel attention mechanism is employed to distribute the weights of three feature maps adaptively. Besides the AAF module, we also use residual modules [22] that alleviate the difficulty of vanishing gradient in deep neural networks. Overall, our lightweight adaptive feature fusion network (LAFFNet) is based on the U-Net [23], [24], [25] and consists of these two modules. Furthermore, to decrease parameters in the model, we do not apply compact convolutions but simply reduce the channels of all convolution, and the model still achieves good performance.

We make the following contributions in this paper:

- we propose the novel lightweight model contains AFF modules, which generate different scale feature maps and effectively fuse them with channel attention. The LAFFNet is a deep end-to-end trainable neural network without assuming any restrictions on attenuation coefficients and wideband veiling light. Furthermore, Our method reduces the number of parameters from 2.5M to 0.15M (around 94% reduction).
- We conduct several experiments and experimental results prove that our LAFFNet achieves much more accurate performance than previous state-of-the-art methods on EUVP [26] and UFO-120 [16] datasets.
- Additionally, we perform salience object detection
 [3] and single image depth estimation [27] on our enhanced images and obtain better results, which is significant for marine robots.

We organized our paper as follows. Section II provides brief reviews of related works like underwater image enhancement and feature fusion in neural networks. In Section III, we describe the proposed network with the AFF module and loss function Additionally, the analysis of our meteork is provided . In Section IV, experimental results of ablation studies and performance compared with conventional methods are described. We also demonstrate our model can be efficiently incorporated into other high-level vision systems to obtain better performance. Section V is the conclusion.

II. RELATED WORKS

A. Underwater Image Enhancement

The methods of underwater image enhancement are divided into prior-based and learning-based. Because of the high similarity between the underwater image enhancement model and the haze model [28], many methods based on dehazed models are proposed to tackle underwater images. For example, Dark Channel Prior (DCP) [6] is the most widely popular algorithm for image dehazing. The DCP depends on the assumption that hazy images consist of pixels that have very low intensities (close to zero) at least one color channel. In [29], blurriness prior (BP) is proposed according to the observation which the deeper the scene depth is, the more blurred the underwater object. Then BP is utilized to estimate scene depth and reconstruct clear images. Furthermore, image blurring and light absorption (IBLA) [7] extended BP is developed to estimate more accurate underwater scene depth and background light and enhanced underwater images under different types of complicated scenes. Despite acquiring a series of success, these visual prior methods are not robust to deal with various situations like the unconstrained environment in the wild. In view of the prevailing success of deep learning in computer vision [10], and robotic navigation [30] tasks and the availability of large image datasets, many deep-learning-based methods are proposed.

In [15], WaterNet utilizes an encoder-decoder network and a novel fusion-based strategy to reconstruct a clear image from an underwater image directly. In [16], DEEP SESR incorporates dense residual-in-residual sub-networks to facilitate multi-scale hierarchical feature learning for both enhancement and salience object prediction. Recently, several generative adversarial networks (GAN) [31] based underwater image enhancement models which generate realistic images have obtained impressive results from both unpaired [14] and paired [26] training. In [14], Fabbri et al. propose U-GAN by the popular CycleGAN [32] approach, which desires to translate an image from one arbitrary domain X to another arbitrary domain Y without pre-defined image pairs. In [26], FUnIE-GAN is proposed. Authors introduce a fullyconvolutional conditional GAN-based model for underwater image enhancement and formulate a multi-modal objective function to train the model. However, GAN-based methods are prone to training instability and time-consuming; hence it is necessary to tune a careful hyper-parameter. Furthermore, the generated images tend to consist of spatially inconsistent stylizations with undesirable artifacts. Due to these challenges, the end-to-end neural network is selected in our task. We also add various modules to improve performance.

B. Feature Fusion in Neural Networks

Feature fusion eases the difficulty of training networks with hundreds of layers and improves the robustness and accuracy of the network. In [33], Inception is proposed to summarize feature maps from different scale convolutions. ResNet [22] introduces an identity skip connection which alleviates the difficulty of vanishing gradient in deep neural network and allows network learning deeper feature representations. DenseNet [34] strengthens feature propagation and encourages feature reuse to substantially reduce the number of parameters. Though these models obtain impressive improvement, these methods directly add multiple feature maps without considering the weights of each feature map. Thus, the attention mechanism is proposed to attend to some important parts. In [35], SENet introduces a channelattention mechanism by adaptively recalibrating the channel feature responses. Furthermore, the attention mechanism is widely applied for various image processing tasks like image denoising [36], [37], image deraining [38] and so on. Similarly, our AFF module contains channel attention to control the weights of different multi-scale feature maps adaptively.

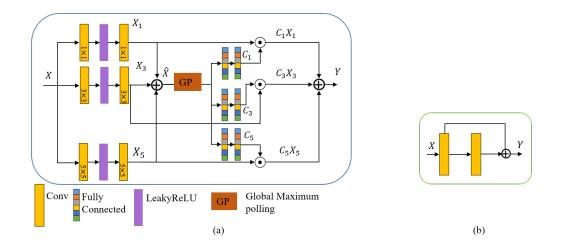


Fig. 2. The proposed AFF module and the residual module in our model. (a) AFF module. Digits in convolution are the kernel size of each convolution. (b) the residual module.

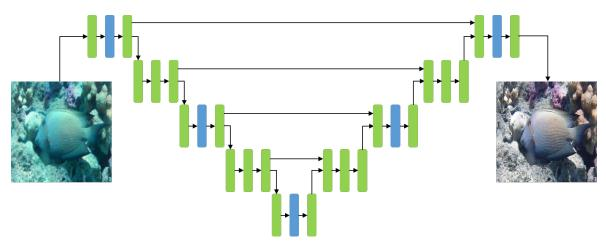


Fig. 3. The overall LAFFNet that is based on U-Net subsumes nine local blocks. Blue blocks are AFF modules, and green blocks are residual modules. Five local blocks contain the AFF module, and the rest local blocks contain three residual modules.

TABLE I
THE PARAMETERS OF ALL COMPONENTS IN THE LAFFNET.

Name	Input Size	Output Size	Parameters
$Conv_{1\times 1}^2$	$256\times256\times16$	$256\times256\times16$	$1 \times 1 \times 16 \times 16 + 1 \times 1 \times 16 \times 16$
$Conv_{3\times 3}^2$	$256\times256\times16$	$256\times256\times16$	$3 \times 3 \times 16 \times 16 + 3 \times 3 \times 16 \times 16$
$Conv_{5\times 5}^2$	$256\times256\times16$	$256\times256\times16$	$5 \times 5 \times 16 \times 16 + 5 \times 5 \times 16 \times 16$
Summation	$256\times256\times16$	$256\times256\times16$	0
GP	$256\times 256\times 16$	$1 \times 1 \times 16$	0
fc_i^2	$1 \times 1 \times 16$	$1 \times 1 \times 16$	$16 \times 16 + 16 \times 16$

III. PROPOSED METHODS

Our LAFFNet is the encoder-decoder structure and subsumes two main blocks: the AFF module and the residual module. The architecture of LAFFNet is shown in Fig. 3. We describe these two modules before elaborate on the whole network. Furthermore, we also provide a detailed analysis of our LAFFNet. Finally, the loss function is described to train the proposed model.

A. Adaptive Feature Fusion and Residual Module

An AFF module is a computational unit that is constructed upon a transformation mapping an intermediate feature map

 $X \in R^{H \times W \times C}$ to a feature map $Y \in R^{H \times W \times C}$ and plotted in Fig. 1(a). Given an intermediate feature map $X \in R^{H \times W \times C}$, the two-layered 1×1 , 3×3 and 5×5 convolution units are connected to obtain three various scale feature maps, and the relationship is written as:

$$X_1 = Conv_{1\times 1}^2(X), X_3 = Conv_{3\times 3}^2(X), X_5 = Conv_{5\times 5}^2(X)$$
(2)

where subscripts $i \in 1, 3, 5$ mean the size of convolutional kernels is $i \times i$. It is noted that we denote the two-layered convolution as $Conv^2$. Three feature maps are then merged

from multiple branches via an element-wise summation:

$$\ddot{X} = X_1 + X_3 + X_5 \tag{3}$$

Then we transform \hat{X} into the channel-wise tensor by simply using global maximum pooling and two sequential fullyconnected layers for three feature maps, and the formula can be expressed as:

$$C_i = fc_i^2(GP(\hat{X})) \tag{4}$$

where GP is global maximum pooling, fc_i^2 means two sequential fully-connected layers for different feature maps, and $C_i \in R^{1 \times 1 \times C}$. The C_1 , C_3 , and C_5 are three channelwise tensors for the precise and adaptive selections. Finally, the output Y is the summation of $C_1 \otimes X_1$, $C_3 \otimes X_3$ and $C_5 \otimes X_5$:

$$Y = C_1 \otimes X_1 + C_3 \otimes X_3 + C_5 \otimes X_5 \tag{5}$$

where \otimes is channel-wise multiplication. The details of the AAF module are listed in Table 1. This module subsumes three two-layered convolutions with different sizes, global maximum pooling, and three two-layered fully connected layers. The channel numbers of two-layered convolutions are 16, which is very lightweight.

The second component is the residual module. This module consists of two convolutional (*Conv*) layers. Given an intermediate feature map $X \in R^{H \times W \times C}$, the final output $Y \in R^{H \times W \times C}$ is written as:

$$Y = Conv(Conv(X)) + X$$
(6)

Comparing to the conventional CNN, residual layers are intelligently learned residual functions with reference to layer inputs, instead of learning whole functions [22]. This reformulation makes the training process effective, especially in the event of deeper networks. Both modules are employed to construct the LAFFNet and shown in Fig. 2.

B. Network Architecture

Our network is based on the U-Net that is widely used for image processing [17], speech enhancement [25], and so on. As shown in Fig. 3, a sequence of residual modules and AFF modules consecutively connects, which aims at learning the feature map between I_c and J_c . Similar to U-Net, our model equips the skip-connection between corresponding structure channels, and the entire network is divided into nine local blocks. The first five local blocks are encoder parts that serve as the multi-level information extractor, and the rest four blocks are decoder parts that fuse information to reconstruct clear images. All local blocks in the LAFFNet subsume three modules. The 1^{st} , 3^{rd} , 5^{th} , 7^{th} and 9^{th} local blocks consist of an AFF module between two residual modules. The rest local blocks are stacks of three residual modules.

Analysis of the Lightweight Model: To design the lightweight model, many methods like depth-wise convolution [39] and knowledge distillation [40] are proposed. Nevertheless, in this paper, we do not employ these methods but just reduce the channel in convolutions. According to

[41], the authors indicate redundancy in feature maps is an important characteristic of those successful CNNs but increases both model parameters and computational cost. Furthermore, unlike high-level computer vision tasks, such as recognition, and detection, the underwater image enhancement task does not require the high dimensional feature. Thus, reducing the channel in the convolutions is feasible to design the lightweight network for underwater image enhancement. We empirically set the channel of both modules as 16. Our LAFFNet takes 0.15M parameter, and GFLOPs is 9.77, which is lightweight and compact for underwater robotic application.

C. Loss Function

To train our LAFFNet, we apply three loss functions. First, existing approaches have proven that adding an L_1 loss to the loss function enables the network to learn to sample from a globally similar space in an L_1 sense [42]. In our implementation, the Charbonnier loss [43], that is a robust L_1 loss, is selected as the objective function and expressed as:

$$L_{Cha}(J_c, \hat{J}_c) = \sqrt{(J_c - \hat{J}_c)^2 + \epsilon^2}$$
 (7)

where J_c and \hat{J}_c mean the ground truth and predicted clear images, respectively, and ϵ is a very tiny constant (e.g., 10^{-3}). This loss function is robust to handle outliers and stable during training. It is noted when ϵ is 0, Eq.(7) is an L1 loss. Second, local structures and details are important factors to be taken into consideration while enhancing underwater images. To measure these factors, the similarity index (SSIM) loss proposed by [44] is added to the objective function. SSIM of x and y is defined as:

$$SSIM(x,y) = \frac{(2\mu_x\mu_y + C_1)(2\sigma_{xy} + C_2)}{(\mu_x^2 + \mu_y^2 + C_1)(\sigma_x^2 + \sigma_y^2 + C_2)}$$
(8)

where μ and σ represent the means, standard deviation, and covariance of images, while C_1 and C_2 are the variables to stabilize the division. The loss function for the SSIM can be written as follows:

$$L_{SSIM}(J_c, \hat{J}_c) = 1 - \text{SSIM}(J_c, \hat{J}_c)$$
(9)

The third loss is perceptual loss [45] that reconstructs images with high-level semantic features. The perceptual loss is expressed as:

$$L_{Per}(J_c, \hat{J}_c) = |(VGG(J_c) - VGG(\hat{J}_c)|$$
(10)

where VGG is the classical VGG-19 [46] network and $|\cdot|$ is the absolute value. Combining L_{Cha} , L_{SSIM} and, L_{Per} the overall loss function is written as:

$$L_{Total} = \lambda_1 L_{cha} + \lambda_2 L_{SSIM} + \lambda_3 L_{Per}$$
(11)

where λ_1 , λ_2 and λ_3 are scaling coefficients to adjust the importance of the respective loss components. In practice, we tune their values as hyper-parameters.




Fig. 4. Qualitative comparison for underwater image enhancement performance of LAFFNet with existing solutions and SOTA models on the EUVP and UFO-120 datasets: DCP [6], ILBA [7], U-GAN [14], WaterNet [15], FUNIE-GAN [26] and Deep SESR [16].

IV. EXPERIMENTAL RESULTS

A. Dataset and Experimental Setup

In this work, we adopt the UFO-120 [16] and EUVP [26] datasets for evaluation. The UFO-120 dataset contains over 1500 samples for training and validation, and another 120 for testing. On the other hand, there are 12K training and validation samples and 515 samples for evaluation in the EUVP dataset. During training, images are resized to 240×320 and 256×256 , which follows the protocol in [16]. λ_1 , λ_2 and λ_3 are set 1, 1.1 and 0.1 in our experiments. Adam [47] is used as an optimization algorithm with a mini-batch size of 5. We set the initial learning rate as 0.001 and divide it by 10 after 30 epochs. The models are trained for 200 iterations. For the EUVP dataset, we adopt the model trained on UFO-120 and fine-tune it. We implement entire experiments by the PyTorch framework and train on NVIDIA GeForce GTX 2080 graphics cards.

B. Underwater Image Enhancement Results

Peak Signal-to-Noise Ratio (PSNR), Structural Similarity (SSIM), and Underwater Image Quality Measure (UIQM) [48] are chosen as objective metrics for quantitative evaluation. We select six state-of-the-art works to make fair comparisons with our method. The six comparative methods are DCP [6], IBLA [7], Water-Net [15], U-GAN [14], FUnIE-GAN [26] and Deep SESR [16]. The first two methods are prior-based methods, and the others are deep-learning-based methods, as introduced in Section II. The model parameter, GFLOPS, average PSNR and SSIM are presented in Table II. For convenience, some metrics are cited from [16]. The proposed method outperforms the state-of-the-art

methods. Furthermore, our model takes the least parameters and GFLOPs, which demonstrates feature fusion is beneficial for lightweight networks.

Some enhanced images are plotted in Fig. 4. Enhancement results estimated by prior based methods [6] [7] fall short in hue rectification and contain some color distortions in some regions. Compared with state-of-the-art, the proposed method has the best performance in terms of water removal and artifact/distortion suppression (see, e.g., Fig. 4 (h)).

Furthermore, we calculate the average UIQM of enhanced images. UIQM is the linear combination of UICM, UISM, and UIConM [48]. UICM, which quantifies the degradation caused by light absorption, is defined by the statistics of the differences between red-green and yellow-blue planes. UISM depends on the strength of Sobel edges computed on each colour channel independently; whereas UIConM is calculated by the logAMEE operation [49], which is considered consistent with human visual perception in low light conditions. The relationship of four metrics is written as:

$$UIQM = 0.028 \times UICM + 0.295 \times UISM + 3.375 \times UIConM$$
(12)

We list all average metrics of enhanced images in Table III. Though the proposed network does not obtain the best performance on UICM and UIConM, our model has the highest UIQM overall.

C. Ablation Study

We analyze the advantage of the residual module, the AFF module, and the perceptual loss. The experimental results tested on UFO-120 are shown in Table IV. Firstly, in index-1, we replace proposed modules with vanilla convolutions. Its

TABLE II

The model parameter, GFLOPS, average PSNR and SSIM values of enhanced results on the EUVP and UFO-120 datasets. We represent the best two results in red and blue colors. PSNR and SSIM scores are shown as mean $\pm \sqrt{variance}$.

			EUVP		UFO120	
	GFLOPs	# Model param	PSNR	SSIM	PSNR	SSIM
DCP [6]			17.55 ± 2.8	0.69 ± 0.07	18.20 ± 3.1	0.71 ± 0.06
IBLA [7]			18.83 ± 4.5	0.70 ± 0.15	17.50 ± 5.2	0.65 ± 0.17
WaterNet [15]	142.9	1.09M	20.14 ± 2.3	0.68 ± 0.18	22.46 ± 1.9	0.79 ± 0.05
U-GAN [14]	18.14	38.7M	23.67 ± 1.5	0.67 ± 0.11	23.45 ± 3.1	0.80 ± 0.08
FUnIE-GAN [26]	10.23	7.01M	26.78 ± 1.1	0.86 ± 0.05	25.15 ± 2.3	0.82 ± 0.08
Deep SESR [16]	146.1	2.46M	25.25 ± 2.1	0.75 ± 0.07	27.15 ± 3.2	0.84 ± 0.03
Ours	9.771	0.15M	28.42 ± 4.0	0.87 ± 0.07	28.94 ± 2.6	0.86 ± 0.04

TABLE III AVERAGE UICM, UISM, UICONM AND UIQM RESULTS ON ENHANCED

IMAGES.

	UICM	UISM	UIConM	UIQM
DCP [6]	6.781	4.005	0.056	1.575
ILBA [7]	7.892	4.389	0.123	1.958
U-GAN [14]	6.052	5.120	0.224	2.483
WaterNet [15]	6.736	5.292	0.212	2.511
FUnIE-GAN [26]	7.040	5.606	0.185	2.514
Deep SESR [16]	5.975	5.211	0.260	2.638
Ours	6.502	6.724	0.258	3.092

performance is unsatisfying and only achieves 25.89 PSNR score and 0.84 SSIM score. Secondly, in index-2, when using residual modules, the performance is improved by 2.41 and up to 28.30. Thirdly, in index-3, the extra AFF modules are added, and the PSNR score is improved by 0.47. Finally, in index-4, we add perceptual loss to our objective function; the PSNR and SSIM are further improved by 0.17 and 0.01, respectively. This demonstrates the effectiveness of our modules and perceptual loss.

TABLE IV The ablation study shows the effeteness of the residual module, the AFF module, and the perceptual loss.

	Index	Res	AFF	Per	PSNR	SSIM
ſ	1				25.89	0.84
ſ	2	\checkmark			28.30	0.85
ſ	3	\checkmark	\checkmark		28.77	0.85
ſ	4	\checkmark	\checkmark		28.94	0.86

D. Pre-processing for High-level Vision Tasks

Due to the lightweight architecture, our LAFFNet can potentially be incorporated into other high-level vision systems. For example, we study problems of salience object detection [3] and single image depth estimation [27] in underwater environments. Because underwater images can blur objects and scenes, the performance of salience object detection and single image depth estimation degrades in the water. Fig. 5 shows the visual results of salience object detection by combining with the BASNet [3], and single image depth estimation by [27]. It is obvious that the green and blue hue degrades the performance of the two tasks. For example, the predicted depth on original images cannot separate the fish




Fig. 5. Examples of underwater image enhancement for salience object detection and single image depth estimation on real-world underwater images. (a) Original images. (b) Salience object detection and single depth image estimation result on (a). (c) Enhanced images by our LAFFNet. (d) Salience object detection and single depth image estimation result on (c).

and the background. On the other hand, the performance of salience detection and depth estimation on enhanced images provide a significant improvement over identical models.

V. CONCLUSIONS

This work introduces a lightweight underwater image enhancement method for constrained computing resources in marine robots called LAFFNet. This model abandons downsampling and up-sampling and contains adaptive feature fusion modules to extract multi-scale features and aggregate them by channel attention. We also decrease the channel of convolutions to design the lightweight model, so the overall model has approximately 0.15M parameters, which is less and faster than other state-of-the-art models. Several experimental results on multiple datasets [26], [16] present that our LAFFNet outperforms other state-of-the-art methods. We also implement ablation studies to show the contributions of each proposed module. Moreover, due to the generality and lightweight architecture, we demonstrate our LAFFNet to improve high-level vision tasks like salience object detection and single image depth estimation. In the future, we will combine our model with other autonomous underwater vehicles and remotely operated vehicle to implement complex tasks. Furthermore, we will investigate the ability of our model on different enhanced tasks like image desnowing [50] and image dehazing [51] for different robotic applications.

REFERENCES

- P. W. Kimball, E. B. Clark, M. Scully, K. Richmond, C. Flesher, L. E. Lindzey, J. Harman, K. Huffstutler, J. Lawrence, S. Lelievre, *et al.*, "The artemis under-ice auv docking system," *Journal of Field Robotics*, 2018.
- [2] B. Bingham, B. Foley, H. Singh, R. Camilli, K. Delaporta, R. Eustice, A. Mallios, D. Mindell, C. Roman, and D. Sakellariou, "Robotic tools for deep water archaeology: Surveying an ancient shipwreck with an autonomous underwater vehicle," *Journal of Field Robotics*, 2010.
- [3] X. Qin, Z. Zhang, C. Huang, C. Gao, M. Dehghan, and M. Jagersand, "Basnet: Boundary-aware salient object detection," in *Proceedings of the IEEE Conference on Computer Vision and Pattern Recognition*, 2019.
- [4] D. Akkaynak and T. Treibitz, "A revised underwater image formation model," in *Proceedings of the IEEE conference on computer vision* and pattern recognition, 2018.
- [5] D. Akkaynak and T. Treibitz, "Sea-thru: A method for removing water from underwater images," in *Proceedings of the IEEE conference on computer vision and pattern recognition*, 2019.
- [6] K. He, J. Sun, and X. Tang, "Single image haze removal using dark channel prior," *IEEE transactions on pattern analysis and machine intelligence*, 2011.
- [7] Y.-T. Peng and P. C. Cosman, "Underwater image restoration based on image blurriness and light absorption," *IEEE transactions on image* processing, 2017.
- [8] P. Drews, E. Nascimento, F. Moraes, S. Botelho, and M. Campos, "Transmission estimation in underwater single images," in *Proceedings* of the IEEE international conference on computer vision workshops, 2013.
- [9] A. Galdran, D. Pardo, A. Picón, and A. Alvarez-Gila, "Automatic red-channel underwater image restoration," *Journal of Visual Commu*nication and Image Representation, 2015.
- [10] J.-H. Huang, C.-H. H. Yang, F. Liu, M. Tian, Y.-C. Liu, T.-W. Wu, I. Lin, K. Wang, H. Morikawa, H. Chang, *et al.*, "Deepopht: Medical report generation for retinal images via deep models and visual explanation," in *Proceedings of the IEEE Winter Conference* on Applications of Computer Vision, 2021.
- [11] Y.-C. Liu, H.-H. Yang, C.-H. H. Yang, J.-H. Huang, M. Tian, H. Morikawa, Y.-C. J. Tsai, and J. Tegner, "Synthesizing new retinal symptom images by multiple generative models," in *Asian Conference* on Computer Vision, 2018.
- [12] H.-H. Yang, W.-T. Chen, H.-L. Luo, and S.-Y. Kuo, "Multi-modal bifurcated network for depth guided image relighting," in *Proceedings* of the IEEE Conference on Computer Vision and Pattern Recognition Workshops (CVPRW), 2021.
- [13] H.-H. Yang, W.-T. Chen, and S.-Y. Kuo, "S3Net: A single stream structure for depth guided image relighting," in *Proceedings of the IEEE Conference on Computer Vision and Pattern Recognition Workshops* (CVPRW), 2021.
- [14] C. Fabbri, M. J. Islam, and J. Sattar, "Enhancing underwater imagery using generative adversarial networks," in *IEEE International Confer*ence on Robotics and Automation (ICRA), 2018.
- [15] C. Li, C. Guo, W. Ren, R. Cong, J. Hou, S. Kwong, and D. Tao, "An underwater image enhancement benchmark dataset and beyond," *IEEE Transactions on Image Processing*, 2019.
- [16] M. J. Islam, P. Luo, and J. Sattar, "Simultaneous Enhancement and Super-Resolution of Underwater Imagery for Improved Visual Perception," in *Robotics: Science and Systems (RSS). ArXiv:2002.01155*, 2020.
- [17] H.-H. Yang and Y. Fu, "Wavelet u-net and the chromatic adaptation transform for single image dehazing," in *IEEE International Conference on Image Processing (ICIP)*, 2019.
- [18] W.-T. Chen, J.-J. Ding, and S.-Y. Kuo, "Pms-net: Robust haze removal based on patch map for single images," in *Proceedings of the IEEE Conference on Computer Vision and Pattern Recognition*, 2019.
- [19] H.-H. Yang, C.-H. H. Yang, and Y.-C. J. Tsai, "Y-net: Multi-scale feature aggregation network with wavelet structure similarity loss function for single image dehazing," in *IEEE International Conference* on Acoustics, Speech and Signal Processing (ICASSP), 2020.
- [20] H. Gao, H. Yuan, Z. Wang, and S. Ji, "Pixel transposed convolutional networks," *IEEE transactions on pattern analysis and machine intelligence*, 2019.
- [21] W. Shi, J. Caballero, F. Huszár, J. Totz, A. P. Aitken, R. Bishop, D. Rueckert, and Z. Wang, "Real-time single image and video superresolution using an efficient sub-pixel convolutional neural network,"

in Proceedings of the IEEE conference on computer vision and pattern recognition, 2016.

- [22] K. He, X. Zhang, S. Ren, and J. Sun, "Deep residual learning for image recognition," in *Proceedings of the IEEE conference on computer* vision and pattern recognition, 2016.
- [23] O. Ronneberger, P. Fischer, and T. Brox, "U-net: Convolutional networks for biomedical image segmentation," in *International Conference on Medical image computing and computer-assisted intervention*, 2015.
- [24] C.-H. H. Yang, Y.-C. Liu, P.-Y. Chen, X. Ma, and Y.-C. J. Tsai, "When causal intervention meets adversarial examples and image masking for deep neural networks," in *IEEE International Conference on Image Processing (ICIP)*, 2019.
- [25] C.-H. Yang, J. Qi, P.-Y. Chen, X. Ma, and C.-H. Lee, "Characterizing speech adversarial examples using self-attention u-net enhancement," in *IEEE International Conference on Acoustics, Speech and Signal Processing (ICASSP)*, 2020.
- [26] M. J. Islam, Y. Xia, and J. Sattar, "Fast underwater image enhancement for improved visual perception," *IEEE Robotics and Automation Letters*, 2020.
- [27] W. Yin, Y. Liu, C. Shen, and Y. Yan, "Enforcing geometric constraints of virtual normal for depth prediction," in *Proceedings of the IEEE International Conference on Computer Vision*, 2019.
- [28] E. J. McCartney, "Optics of the atmosphere: scattering by molecules and particles," *New York, John Wiley and Sons, Inc., 1976. 421 p.*, 1976.
- [29] Y.-T. Peng, X. Zhao, and P. C. Cosman, "Single underwater image enhancement using depth estimation based on blurriness," in *IEEE International Conference on Image Processing (ICIP)*, 2015.
- [30] C.-H. H. Yang, I. Hung, T. Danny, Y. Ouyang, and P.-Y. Chen, "Causal inference q-network: Toward resilient reinforcement learning," arXiv preprint arXiv:2102.09677, 2021.
- [31] I. Goodfellow, J. Pouget-Abadie, M. Mirza, B. Xu, D. Warde-Farley, S. Ozair, A. Courville, and Y. Bengio, "Generative adversarial nets," in Advances in neural information processing systems, 2014.
- [32] J.-Y. Zhu, T. Park, P. Isola, and A. A. Efros, "Unpaired imageto-image translation using cycle-consistent adversarial networks," in *Proceedings of the IEEE international conference on computer vision*, 2017.
- [33] C. Szegedy, W. Liu, Y. Jia, P. Sermanet, S. Reed, D. Anguelov, D. Erhan, V. Vanhoucke, and A. Rabinovich, "Going deeper with convolutions," in *Proceedings of the IEEE conference on computer* vision and pattern recognition, 2015.
- [34] G. Huang, Z. Liu, L. Van Der Maaten, and K. Q. Weinberger, "Densely connected convolutional networks," in *Proceedings of the IEEE conference on computer vision and pattern recognition*, 2017.
- [35] J. Hu, L. Shen, and G. Sun, "Squeeze-and-excitation networks," in Proceedings of the IEEE conference on computer vision and pattern recognition, 2018.
- [36] W.-T. Chen, S.-Y. Yuan, G.-C. Tsai, H.-C. Wang, and S.-Y. Kuo, "Color channel-based smoke removal algorithm using machine learning for static images," in *IEEE International Conference on Image Processing (ICIP)*, 2018.
- [37] G.-C. Tsai, W.-T. Chen, S.-Y. Yuan, and S.-Y. Kuo, "Efficient reflection removal algorithm for single image by pixel compensation and detail reconstruction," in *IEEE International Conference on Digital Signal Processing (DSP)*, 2018.
- [38] H.-H. Yang, C.-H. H. Yang, and Y.-C. F. Wang, "Wavelet channel attention module with a fusion network for single image deraining," in *IEEE International Conference on Image Processing (ICIP)*, 2020.
- [39] A. G. Howard, M. Zhu, B. Chen, D. Kalenichenko, W. Wang, T. Weyand, M. Andreetto, and H. Adam, "Mobilenets: Efficient convolutional neural networks for mobile vision applications," arXiv preprint arXiv:1704.04861, 2017.
- [40] G. Hinton, O. Vinyals, and J. Dean, "Distilling the knowledge in a neural network," arXiv preprint arXiv:1503.02531, 2015.
- [41] K. Han, Y. Wang, Q. Tian, J. Guo, C. Xu, and C. Xu, "Ghostnet: More features from cheap operations," in *Proceedings of the IEEE Conference on Computer Vision and Pattern Recognition*, 2020.
- [42] P. Isola, J.-Y. Zhu, T. Zhou, and A. A. Efros, "Image-to-image translation with conditional adversarial networks," in *Proceedings of* the IEEE conference on computer vision and pattern recognition, 2017.
- [43] J. T. Barron, "A general and adaptive robust loss function," in

Proceedings of the IEEE Conference on Computer Vision and Pattern Recognition, 2019.

- [44] H. Zhao, O. Gallo, I. Frosio, and J. Kautz, "Loss functions for image restoration with neural networks," *IEEE Transactions on Computational Imaging*, 2016.
- [45] J. Johnson, A. Alahi, and L. Fei-Fei, "Perceptual losses for realtime style transfer and super-resolution," in *European conference on computer vision*, 2016.
- [46] K. Simonyan and A. Zisserman, "Very deep convolutional networks for large-scale image recognition," arXiv preprint arXiv:1409.1556, 2014.
- [47] D. P. Kingma and J. Ba, "Adam: A method for stochastic optimization," arXiv preprint arXiv:1412.6980, 2014.
- [48] K. Panetta, C. Gao, and S. Agaian, "Human-visual-system-inspired underwater image quality measures," *IEEE Journal of Oceanic Engineering*, 2015.
- [49] K. Panetta, S. Agaian, Y. Zhou, and E. J. Wharton, "Parameterized logarithmic framework for image enhancement," *IEEE Transactions* on Systems, Man, and Cybernetics, Part B (Cybernetics), 2010.
- [50] W.-T. Chen, H.-Y. Fang, J.-J. Ding, C.-C. Tsai, and S.-Y. Kuo, "Jstasr: Joint size and transparency-aware snow removal algorithm based on modified partial convolution and veiling effect removal," in *European Conference on Computer Vision*, 2020.
- [51] W.-T. Chen, H.-Y. Fang, J.-J. Ding, and S.-Y. Kuo, "Pmhld: Patch map based hybrid learning dehazenet for single image haze removal," *IEEE Transactions on Image Processing*, 2020.