On the Safety Implications of Misordered Events and Commands in IoT Systems

Furkan Goksel^{*§¶}, Muslum Ozgur Ozmen^{†§}, Michael Reeves[†], Basavesh Shivakumar[†] and Z. Berkay Celik[†]

*Middle East Technical University, furkan.goksel@metu.edu.tr

[†]Purdue University, {mozmen, reeves17, bammanag, zcelik}@purdue.edu

Abstract—IoT devices, equipped with embedded actuators and sensors, provide custom automation in the form of IoT apps. IoT apps subscribe to events and upon receipt, transmit actuation commands which trigger a set of actuators. Events and actuation commands follow paths in the IoT ecosystem such as sensor-toedge, edge-to-cloud, and cloud-to-actuator, with different network and processing delays between these connections. Significant delays may occur especially when an IoT system cloud interacts with other clouds. Due to this variation in delays, the cloud may receive events in an incorrect order, and in turn, devices may receive and actuate misordered commands. In this paper, we first study eight major IoT platforms and show that they do not make strong guarantees on event orderings to address these issues. We then analyze the end-to-end interactions among IoT components, from the creation of an event to the invocation of a command. From this, we identify and formalize the root causes of misorderings in events and commands leading to undesired states. We deploy 23 apps in a simulated smart home containing 35 IoT devices to evaluate the misordering problem. Our experiments demonstrate a high number of misordered events and commands that occur through different interaction paths. Through this effort, we reveal the root and extent of the misordering problem and guide future work to ensure correct ordering in IoT systems.

I. INTRODUCTION

Commodity IoT systems are mainly composed of sensors, actuators, edge devices, and clouds. Actuators enact changes in the physical space through commands, and sensors report changes in the physical space through events [1]. The edge forms a bridge between the cloud and IoT devices translating local wireless communication (e.g. zigbee and bluetooth) to traditional packet switched networks. The cloud maintains the state of the IoT devices and provides interfaces for automated control of actuators through IoT apps. IoT apps are simple programs used to create automation. An app subscribes to sensor events (e.g. motion-active) or other common events (e.g. voice or button pushes), and actuates a set of devices when an event is received [2]. For instance, an app locks the door when a user taps an icon through their mobile device.

Misordering Problem. Events and actuation commands have different processing time and network latency while traversing diverse IoT components. For instance, in its simplest form, a sensor transmits an event to the edge, the edge then transmits

-	_	_	_	_	→	•					<u> </u>
•	e ₁	e ₂	a ₁	a ₂	time		e ₂	e ₁	a ₁	a ₂	time
	_	_	_	_	→						<u> </u>
	e ₁	e ₂	a ₂	a ₁	time		e ₂	e1	a ₂	a ₁	time
	e ₁	a ₁	e ₂	a ₂	time		e ₂	a ₂	e ₁	a ₁	time
e _i : Event i a _i : Actuation command i											

Fig. 1. Possible arrival time of events (e_1, e_2) to the cloud and actuation commands to the actuators (a_1, a_2) (An app subscribed to e_1 actuates a_1 , and another app subscribed to e_2 actuates a_2).

it to the cloud. The cloud processes the event to find the apps subscribed to it, obtains the actuation commands by checking apps' event handler methods, and sends the actuation commands to the edge. Lastly, the edge sends the commands to the actuators. The "misordering" problem arises when the events arrive at the cloud in different orders, which further causes devices to actuate out of order. Even if events arrive at the cloud in the correct order, corresponding actuation commands may still arrive at the actuators in a wrong order. To illustrate, the cloud receives events from two different sensors (e_1 and e_2). It then sends two separate actuation commands to the devices that two apps subscribed to these events $(app_1 \rightarrow a_1 \text{ and } app_2)$ \rightarrow a₂). The only guarantee provided by an IoT system is e₁ must happen before a_1 and e_2 must happen before a_2 since the events trigger the actuation commands. This guarantee leads to six possible sequences that consist of different event and actuation command orders, as illustrated in Figure 1.

This observation causes two possible issues: (1) undesired device states, and (2) logging the events incorrectly. First, the misordered events invoke actuation commands in an incorrect order, causing undesired final system states. For example, a user gives a "turn oven on" (a_1) command through a voice-enabled device (e1). After a short period of time, the user gives another voice command (e₂), "turn oven off" (a₂). The user's desired state is where a_1 happens before a_2 so that the oven is turnedoff. Yet, e_2 arrives to the cloud before e_1 and the commands arrive at the oven in the wrong order. The oven's end state becomes on, which is not desired or expected. Second, the misordered IoT device states logged in the cloud (a) misguide users and (b) poison learning systems. To illustrate the first case, a user sends an "unlock-door" command through a mobile device. Once it is executed, the door reports its "door-unlocked" state to the cloud. Soon after, the user sends a "lock-door" command and upon completion, the door similarly reports a

[§]contributed equally.

[¶]All works were done during this author's research internship at Purdue University.

THE EVENT AND ACTUATOR COMMAND ORDERING GUARANTEE PROVIDED BY IOT PROGRAMMING PLATFORMS.						
I	oT Platform	Order Guarantee	Developer Advice	Details		
	Amazon IoT	×	1	"The accuracy of the timestamp that event occurred is +/- 2 minutes" [3]		
General	Google IoT	X V		"The order in which messages are received by subscribers is not guaranteed" [4]		
	Microsoft IoT	×	1	"The Azure event grid does not support ordering of events" [5]		
	OpenHAB	в 🗡		There is no mention on order event guarantees [6], however advice is present [7]		
SmartHome	SmartThings	×	×	"The platform follows eventually consistent programming, meaning that responses to a request for a value in IoT apps will eventually be the same, but in the short term they might differ" [8]		
	IFTTT X		×	"Action conflicts resulting in non-deterministic event orderings were detected in previous work		
Trigger-Action	Microsoft Power Automate X		1	"Microsoft Power Automate implements a simple FIFO queue so that only a single event executes in parallel, but does not handle out of order events." [10]		
	Zappier	×	1	"Zapier does not guarantee order on race conditions: In the best case the last event run will error, but you could also execute duplicate events" [11]		

 TABLE I

 The event and actuator command ordering guarantee provided by IoT programming platforms.

"door-locked" state. The "door-locked" and "door-unlocked" states may not arrive at the cloud in the right order, leaving the door's end state on the cloud as "unlocked". For the second case, there are systems that leverage correlations among sensor and actuator states to perform specific tasks, such as activity recognition [12], physical event verification [13], IoT device pairing [14], [15], and anomaly detection [16], [17], [18]. The misordered device states logged at the cloud may naturally poison the system logs, and a model trained on misordered logs may yield inaccurate results.

Challenges of the Misordering Problem in IoT. Although event ordering is well-studied in wireless sensor networks and distributed systems [19], [20], [21], IoT introduces unique challenges that hinder the seamless adoption of existing techniques. First, merely ensuring the event order does not guarantee the correct order of actuation commands in IoT deployments (See Figure 1), possibly leaving the system in unsafe states. Second, IoT systems often interact with devicevendor and trigger-action clouds to connect different services together. To detail, an IoT cloud sends a request to a specific device-vendor cloud (e.g., Philips) to actuate devices. For instance, a voice-command directing to turn off the lights first arrives at the cloud, which converts speech into text to identify the user's intent. It then transmits the turn-off intent to the device-vendor cloud, which directly sends the turn-off command to the lights. As another example, a user uses a trigger-action rule to connect the IoT platform with another service, e.g., a user installs a trigger-action rule to log power meter states to a Google spreadsheet file [22]. In these cases, the processing time and network latency between different system components become unpredictable, which increases the number of incorrectly ordered events and actuation commands.

Our Contributions. In this paper, we analyze the event and command misordering problem in centralized IoT systems. First, we present our study on the official documentations of eight popular IoT programming platforms to identify how they handle the misordering problem. We then study the interactions among IoT components and apps to analyze the possible communication paths an event may take to result in an actuation command's execution. Through this, we identify and formalize the root causes of incorrect order of events and actuation commands leading to undesired states. Specifically, we take into account single or multiple actuators being invoked by single or multiple event sources, as well as the temporal and logical

relations among different actuators. Lastly, we evaluate the extent of the misordering problem in a simulated smart home containing 15 different actuators and 7 sensors, as a total of 35 IoT devices, automated by 23 apps. The apps are triggered by different events such as voice or mobile applications, and they interact with different clouds. Over three different experiments, we set delays between IoT components collected from real world data and simulate the apps to identify undesired device states. We found through these experiments that on average, 13.5% of events are received in an incorrect order by the user IoT cloud, and 29.8% of actuation commands are received in an incorrect order by actuators.

II. IOT PLATFORM STUDY

We present a study of eight popular IoT programming platforms, three general-purpose (Amazon IoT [23], Google IoT [24], and Microsoft IoT [25]), two smart home (Open-HAB [26], and SmartThings [27]), and three trigger-action (IFTTT [28], Microsoft Power Automate [29], and Zapier [30]). We studied their official documentations to identify whether they guarantee event ordering and provide developers advice to solve the misordering problem in their system design. The most recent results are presented in Table I. We found that the ordering guarantee is on a best-effort basis, meaning that none of the IoT platforms guarantee ordered event delivery. For instance, Amazon IoT documentation says that accuracy of the timestamp that an event occurred is ± 2 minutes [3]. Some platforms, however, guide developers to address the misordering problem at the application level. For instance, Microsoft IoT suggests using a monotonically increasing sequence number to ensure the latest event is processed from a single event source [5]. However, their statement does not detail how to integrate a unique sequence number for each device, does not guarantee the order of actuation commands from multiple sources, and does not consider the interactions among different IoT system components. Lastly, some developers suggest workarounds for the misordering problem in official community forums. For instance, an OpenHAB developer states, write some rules to cache up the [events] for a hundred msec or so, use the timestamp from persistence to determine the actual order they were sent and process them in order [7].

III. IOT SYSTEM ANALYSIS

We present the interactions among IoT components (Section III-A), introduce the root causes of the undesired states

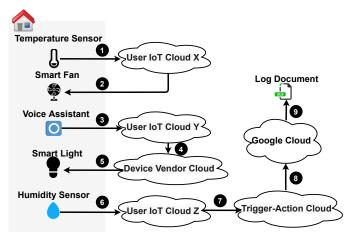


Fig. 2. Illustration of different network paths taken by events and actuation commands in an IoT system.

due to misordered events and commands (Section III-B), and formalize the identified root causes (Section III-C).

A. System Component Interactions

An actuation command can be invoked in an IoT system in three different ways: (1) A sensor event generated due to an environmental change is sent to an edge device. (2) A user sends an event via a mobile or desktop app provided by an IoT programming platform. (3) A user creates a "voice" event through a voice-enabled device. When the user IoT cloud receives an event from these sources, it first logs the event with the local cloud time. It then checks whether an app or a set of apps is subscribed to the event and determines if device actuation is required. If the cloud determines no actuation is required, the operation terminates within the user IoT cloud. If actuations are required, there are often three possible interaction paths, as illustrated in Figure 2, and detailed below.

Case 1- The user IoT cloud generates actuation commands within itself, meaning it does not interact with other clouds. The cloud obtains the actuators by checking the apps' event handler methods to find the apps subscribed to the event. It then transmits an actuation command to the actuator through the edge device. For instance, a temperature sensor reports its measurements to the cloud through an edge device (①). The user IoT cloud then identifies an app subscribed to the temperature changes, which turns on a smart fan. Therefore, the cloud sends the "smart-fan-on" command to the edge, and the edge transmits it to the smart fan (②).

Case 2- The user IoT cloud sends a request to the device vendor cloud to handle the actuation command requests. For this, the user IoT cloud forwards the actuation command to a specific device-vendor cloud, which directly issues the actuation commands to the devices. This design is often used to delegate device management to the vendors and, in some cases, device-vendors desire to control their proprietary devices [23]. For instance, a user gives the "turn on light" command to the voice assistant, which transmits the command to the user IoT cloud (3). The user IoT cloud converts the voice to speech and identifies the user's intent. It then sends the command to the

device vendor cloud (e.g., Philips Hue) (4), which directly communicates to the light device to turn it on (5).

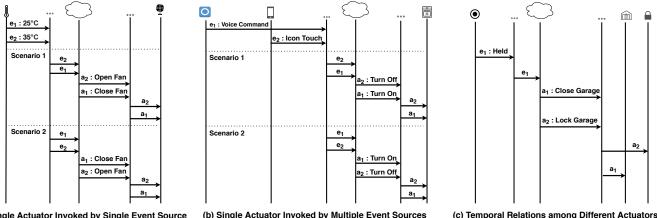
Case 3- Users often authorize third-party services such as trigger-action platforms (e.g., IFTTT and Zapier) to connect different services and for data visualization and energy management. In these cases, the user IoT cloud transmits an event to the trigger action cloud when a specific event arrives, or the triggeraction cloud periodically polls the user IoT cloud to identify events. The trigger-action cloud then checks whether a user has a rule subscribed to that event. It then sends an actuation command to the other vendor clouds or user IoT cloud based on the actuation. To illustrate, consider a trigger-action rule that logs the humidity sensor readings to the Google spreadsheet. The humidity sensor measurements are first transmitted to the user IoT cloud (6), and the user IoT cloud then transmits the measurements to the trigger-action cloud (1). Trigger-action cloud sends a request to the Google Cloud (8), which saves the humidity measurement to the spreadsheet file $(\mathbf{9})$.

B. Event and Command Misordering

Sensor events may arrive at the cloud in a different order than they were created. This causes the cloud to issue actuation commands in the wrong order, leading to different device states other than the desired ones. Even if the sensor events arrive at the cloud correctly, the commands may still arrive at the actuators in the wrong order. Below, we identify the root causes of incorrect event and command orders leading to undesired states by studying their relations with IoT apps.

Single Actuator Invoked by a Single Event Source. We analyze multiple actuation commands issued to an actuator through a single event source. When the actuation commands are the same, multiple commands are idempotent, resulting in the desired system state. For instance, multiple "oven-on" commands sent through a mobile app leave the oven in an "on" state regardless of their order. Yet, if the commands are different, undesired system states may occur. To illustrate, consider an app that turns off a smart fan when the temperature is $< 30^{\circ}$ C and turns it on when the temperature is $> 30^{\circ}$ C (See Figure 3 (a)). Here, we show two possible scenarios when the temperature sensor sends 25°C and 35°C consecutively in a short time window. In the first scenario, two measurements arrive at the cloud and are logged in the wrong order. The cloud then sends actuation commands based on the time the events are received. Thus, the commands arrive at the actuators in the wrong order. In the second scenario, though the sensor events arrive at the cloud correctly, the commands arrive at actuators in the wrong order. In both cases, the fan operates in a "fan-on" state rather than the desired "fan-off" state.

Single Actuator Invoked by Multiple Event Sources. We consider different actuation commands given to a single actuator by multiple different event sources. If different sensor events invoke the same actuation commands, the cloud may log the events in the incorrect order, yet the actuator's end state is consistent. However, if the event sequence invokes different actuation commands, the actuator might receive it in the incorrect order. For instance, a user turns on and off a smart



(a) Single Actuator Invoked by Single Event Source (b) Single Actuator Invoked by Multiple Event Sources (c) Temp Fig. 3. Illustration of root causes of undesired system states.

oven through two event sources, from a voice assistant and a mobile app (See Figure 3 (b)). The user first sends an oven-on command through voice and uses the mobile app to turn it off after a short time. Thus, the user's desired state is "oven-off". However, the events may arrive in the cloud in the wrong order causing the actuation commands received by actuators in the wrong order. Although the events arrive at the cloud in the correct order, the delay between the cloud and oven may still change the order of the actuation commands. Both scenarios leave the oven in an undesired "oven-on" state.

Temporal/Logical Relations among Different Actuators. We study the order of actuation commands issued to multiple actuators, in contrast to a single actuator, invoked by single or multiple events. Incorrect ordering of actuation commands to multiple actuators leads to undesired states if there is a temporal/logical relationship between commands. For instance, an app's "close the sliding garage door" and "lock the garage door" commands must be transmitted in the correct order (See Figure 3 (c)). If the order changes, the garage door will attempt to lock before it is closed. This may leave the door opened or unlocked, creating unsafe conditions. Here, two separate actuators, a smart lock, and a smart garage door opener, are responsible for performing these actions.

C. Formalizing the Misordering Problem

We formalize each of the three issues introduced in Section III-B. Formal representation enables us to easily identify misordered events and actuation commands at each cloud and device (See Section V). We define the messages starting from an event and ending as an actuation command with the tuple $m = \langle s, e, a, c, ts, ta \rangle$. An event is represented with a source s and an event e, an actuation command is represented with an actuator a and a command c, ts is the time the event physically occurs, and ta is the time actuation command is received at the actuator. Misordering problems occur when a sequence of messages are transmitted, $\mathbf{M} = \{m_1, \ldots, m_n\}$.

P₁: Single Actuator Invoked by a Single Event Source. P₁ occurs when there exist at least two tuples m_i and m_j in M, such that they have the same event source and actuator, different actuation commands, and there is a discrepancy in the time sensor events are generated, and actuation commands are received. P_1 is expressed as follows:

$$\exists \mathtt{m}_{\mathtt{i}}, \mathtt{m}_{\mathtt{j}} \in \mathbf{M}: \ \mathtt{s}_{\mathtt{i}} = \mathtt{s}_{\mathtt{j}} \land \mathtt{a}_{\mathtt{i}} = \mathtt{a}_{\mathtt{j}} \land \mathtt{c}_{\mathtt{i}} \neq \mathtt{c}_{\mathtt{j}} \land \mathtt{t}\mathtt{s}_{\mathtt{i}} > \mathtt{t}\mathtt{s}_{\mathtt{j}} \land \mathtt{t}\mathtt{a}_{\mathtt{i}} < \mathtt{t}\mathtt{a}_{\mathtt{j}}$$

 P_2 : Single Actuator Invoked by Multiple Event Sources. P_2 occurs when two tuples differ in event sources, have the same actuators with different actuation commands, and the order sensor events occur is different than the order actuation commands are received. P_2 is expressed as follows:

$$\exists \mathtt{m}_{i}, \mathtt{m}_{j} \in \mathbf{M}: \ \mathtt{s}_{i} \neq \mathtt{s}_{j} \land \mathtt{a}_{i} = \mathtt{a}_{j} \land \mathtt{c}_{i} \neq \mathtt{c}_{j} \land \mathtt{t}\mathtt{s}_{i} > \mathtt{t}\mathtt{s}_{j} \land \mathtt{t}\mathtt{a}_{i} < \mathtt{t}\mathtt{a}_{j}$$

P₃: **Temporal Relations among Different Actuators.** If two actuators have temporal relations, misordering causes problems regardless of the events. P₃ is expressed as follows:

$$\exists \mathtt{m}_{\mathtt{i}}, \mathtt{m}_{\mathtt{j}} \in \mathbf{M}: \ \mathtt{a}_{\mathtt{i}} \neq \mathtt{a}_{\mathtt{j}} \land \mathtt{t}\mathtt{s}_{\mathtt{i}} > \mathtt{t}\mathtt{s}_{\mathtt{j}} \land \mathtt{t}\mathtt{a}_{\mathtt{i}} < \mathtt{t}\mathtt{a}_{\mathtt{j}}$$

IV. SMART HOME DEPLOYMENT

Testbed Environment. We evaluate the misordering problem in a simulated smart home containing 15 different actuators and 7 sensors, as a total of 35 IoT devices (See Figure 4). We deploy 23 apps to automate the devices. The apps include popular apps from IFTTT and SmartThings markets [31], [32], and have diverse functionalities that encompass various real-life use cases. Table II presents the apps' IDs, descriptions, events, actuations, and communication paths from event creation to device actuation. For instance, app M₁ turns on and turns off the oven when the mobile app's icon is tapped. The path for M₁ is mobile app \rightarrow user IoT cloud \rightarrow edge device \rightarrow smart oven. This enables us to capture different communication paths between different IoT components.

Implementation. We conduct the simulations in Ubuntu 20.04 OS running on 16 GB DDR3 RAM, 4 Processor cores. We convert the IFTTT rules and SmartThings apps to Python to work within the simulated home. Each edge device, cloud and IoT device is a separate process that communicates with each other over HTTP or the MQTT protocol. The edge device communicates with the user IoT cloud and IoT devices through the Mosquitto MQTT broker V 1.6.8. IoT devices and clouds use the Python 3.0 Paho MQTT Client while the edge device is the MQTT Broker (server). Vendor clouds and the actuators

 TABLE II

 Descriptions of IoT apps installed in the house (Figure 4).

	DESCRIPTIONS OF TOT APPS INSTALLED IN THE HOUSE (FIGURE 4).							
ID	App Description	Event	Actuation	Message Path				
M ₁ *	Start or stop the smart oven through the mobile application.	Icon Click	Smart Oven	Mobile App \rightarrow User IoT Cloud \rightarrow Edge \rightarrow Actuator				
M_2^{\dagger}	Turn the smart plug on or off through the mobile application.	Icon Click	Smart Plug	Mobile App \rightarrow User IoT Cloud \rightarrow Edge \rightarrow Actuator				
M*	When an icon is clicked on the mobile application, first unlock then open	Icon Click	Garage Door	Mobile App \rightarrow User IoT Cloud \rightarrow Edge \rightarrow Actuator				
_	the garage door, or first close and then lock the garage door.		Garage Lock	Mobile App \rightarrow User IoT Cloud \rightarrow Edge \rightarrow Actuator				
M_4^{\star}	Close or open the window through the mobile application.	Icon Click	Window	Mobile App \rightarrow User IoT Cloud \rightarrow Edge \rightarrow Actuator				
TA_1^*	Save periodic temperature sensor measurements to Google Spreadsheet.	Temp. Sensor	Google Spreadsheet					
TA_2^*	Activate the camera when there is a motion-active event, otherwise deactivate the camera.	Motion Sensor	Smart Camera	$\begin{array}{l} {\rm Sensor} \rightarrow {\rm Edge} \rightarrow {\rm User} \ {\rm IoT} \ {\rm Cloud} \rightarrow {\rm IFTTT} \ {\rm Cloud} \rightarrow \\ {\rm User} \ {\rm IoT} \ {\rm Cloud} \rightarrow {\rm Edge} \rightarrow {\rm Actuator} \end{array}$				
TA3	Stop the smart fan when temperature is below a user-specified threshold.	Temp. Sensor	Smart Fan	Sensor \rightarrow Edge \rightarrow User IoT Cloud \rightarrow IFTTT Cloud \rightarrow User IoT Cloud \rightarrow Edge \rightarrow Actuator				
TA_4^{\dagger}	Turn on the Hue light when the doorbell rings.	Doorbell	Philips Hue Light	$Sensor \rightarrow Edge \rightarrow User \text{ IoT Cloud} \rightarrow IFTTT \text{ Cloud} \rightarrow Hue \text{ Cloud} \rightarrow Actuator$				
TA_5^{\dagger}	Turn on the Hue light when there is a motion-active event.	Motion Sensor	Philips Hue Light	$Sensor \rightarrow Edge \rightarrow User \text{ IoT Cloud} \rightarrow IFTTT \text{ Cloud} \rightarrow Hue \text{ Cloud} \rightarrow Actuator$				
$TA_6^{*\dagger}$	Set or clear the thermostat through the IFTTT mobile application.	Icon Click	Smart Thermostat	Mobile App \rightarrow IFTTT Cloud \rightarrow User IoT Cloud \rightarrow Edge \rightarrow Actuator				
IoT ₁ *	Open window when smoke is detected, otherwise close the window.	Smoke Sensor	Window	Sensor \rightarrow Edge \rightarrow User IoT Cloud \rightarrow Edge \rightarrow Actuator				
IoT ₂ *	Start the smart fan when temperature is above a user-specified threshold.	Temp. Sensor	Smart Fan	Sensor \rightarrow Edge \rightarrow User IoT Cloud \rightarrow Edge \rightarrow Actuator				
ToT	Activate the security alarm when all users leave the house, otherwise deactivate it.	Presence Sensor	Smart Alarm	Sensor \rightarrow Edge \rightarrow User IoT Cloud \rightarrow Edge \rightarrow Actuator				
	-	Presence Sensor	Smart / Marin	Sensor \rightarrow Edge \rightarrow User IoT Cloud \rightarrow Edge \rightarrow Actuator				
IoT4		Motion Sensor	Smart Lock	$Sensor \rightarrow Edge \rightarrow User \ IoT \ Cloud \rightarrow Edge \rightarrow Actuator$				
IoT ₅	Lock or unlock the door through the voice-assistant.	Google Assistant	Smart Lock	$\text{Voice Assistant} \rightarrow \text{Google Cloud} \rightarrow \text{User IoT Cloud} \rightarrow \text{Edge} \rightarrow \text{Actuator}$				
IoT ₆		Button	Smart Lock	$Sensor \rightarrow Edge \rightarrow User \ IoT \ Cloud \rightarrow Edge \rightarrow Actuator$				
IoT ₇ *	Turn the Hue light on and off with a button click.	Button	Philips Hue Light	Sensor \rightarrow Edge \rightarrow User IoT Cloud \rightarrow Hue Cloud \rightarrow Actuator				
IoT ₈	When the door is open turn on the Hue light, otherwise turn off the Hue light.	Contact Sensor	Philips Hue Light	Sensor \rightarrow Edge \rightarrow User IoT Cloud \rightarrow Hue Cloud \rightarrow Actuator				
IoT ₉	When power consumption exceeds a user-specified threshold, turn off the plug	Power Meter	Smart Plug	$Sensor \rightarrow Edge \rightarrow User \ IoT \ Cloud \rightarrow Edge \rightarrow Actuator$				
IoT [†]	When the window is open stop the thermostat, otherwise start the thermostat.	Contact Sensor	Smart Thermostat	$Sensor \rightarrow Edge \rightarrow User \ IoT \ Cloud \rightarrow Edge \rightarrow Actuator$				
IoT	When there is a motion-active event, turn on the thermostat, otherwise turn it off.	Motion Sensor	Smart Thermostat	$Sensor \rightarrow Edge \rightarrow User \text{ IoT Cloud} \rightarrow Edge \rightarrow Actuator$				
IoT [*]	Close or open the window shade through the switch.	Switch	Window Shade	Sensor \rightarrow Edge \rightarrow User IoT Cloud \rightarrow Edge \rightarrow Actuator				
TOT*	Open the valve (take the moving sprinkler up or down) when the button is pushed,	Button	Buried Sprinkler	$Sensor \to Edge \to User \ IoT \ Cloud \to IFTTT \ Cloud \to IoT \ Cloud \to Edge \to Actuator$				
10113	start or stop the irrigation when the button is held.	Button	System	$Sensor \rightarrow Edge \rightarrow User \text{ IoT Cloud} \rightarrow IFTTT \text{ Cloud} \rightarrow \text{ IoT Cloud} \rightarrow Edge \rightarrow \text{ Actuator}$				

* indicates the app is used in Experiment 1, † indicates the app is used in Experiment 2, and * indicates the app is used in Experiment 3 in Section V.

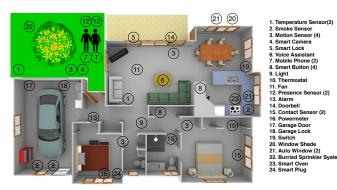


Fig. 4. The simulated smart home used in our experiments.

TABLE III MEAN AND STANDARD DEVIATIONS OF PROCESSING TIME AND NETWORK LATENCY (SECS) BETWEEN IOT COMPONENTS.

Connection	Mean (sec) \pm std (sec)		
IoT Devices \leftrightarrow Edge Device	0.056 ± 0.007		
IoT Devices ↔ Vendor Cloud	1.4 ± 0.3		
Edge Device \leftrightarrow User IoT Cloud	1.5 ± 0.4		
Edge Device \leftrightarrow Vendor Cloud	1.5 ± 0.4		
Mobile App \leftrightarrow User IoT Cloud	1.5 ± 0.4		
Mobile App ↔ Trigger-action Cloud	2.5 ± 0.5		
User IoT Cloud ↔ Trigger-action Cloud	2.5 ± 0.5		
User IoT Cloud \leftrightarrow Vendor Cloud	1.5 ± 0.4		

connected to these clouds (e.g., Hue light) communicate over HTTP using the Python 3.0 HTTP servers module. We set MQTT Quality of Service to 2, the highest level, that ensures each message is received once. Additionally, we implement a logger to log sensor and actuator states in each component, used to evaluate the number of misordered events and commands.

Delays among IoT Components. We use delays recorded among real IoT components from previous works [33], [34]. These works study the response time of typical home IoT devices when multiple clouds interact with each other, such as user IoT and IFTTT clouds. Table III shows the mean and

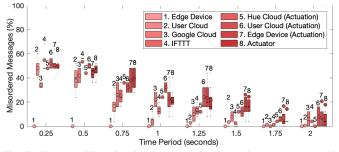


Fig. 5. Exp. 1 - The misordered event and command percentage at each entity. Each bar represents min/max/mean/median of the percentages. Mean is marked (\circ) and median is marked (-).

std of delays in seconds. The high and unreliable delays stem from (1) remote clouds that incur high round-trip time delays, (2) events traversing across multiple proprietary vendor clouds, (3) authentication overhead from TLS connections, and (4) the processing time overhead at the clouds due to the app and device identification [33]. In our experiments, we randomly sample the delays from a Gaussian distribution using the mean and standard deviation of delays between each component.

V. EVALUATION

We separately evaluate each type of misordering problem (P_1, P_2, P_3) that we formally introduced in Section III in 3 respective experiments. In each experiment, we deploy a different set of apps in the house (Marked with $*, \dagger, \star$ in Table II). We simulate the smart home when each app's event source generates 50 consecutive events and over 8 different time intervals: $0.25, 0.5, \ldots, 2$ seconds. These parameters are selected to conduct a stress test evaluating the misordering problem's extent under varying time intervals. Finally, we analyze the misordered message (sensor events and actuation commands) rate at each component along the messages' path.

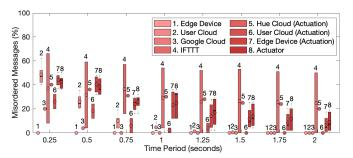


Fig. 6. Exp. 2 - The misordered event and command percentage at each entity.

Experiment-1 (P_1). We select 8 apps from Table II (Marked with *), each following different paths after an event occurs. We execute apps individually where consecutive events cause contradicting commands. For instance, app M_4 triggers 50 consecutive "open-window" and "close-window" icon-click events (with different delays) from the mobile app.

Figure 5 presents the percentage of misordered messages that arrive at each entity in an app's communication path. When the time between two consecutive messages (i.e., time period) is 0.25 seconds, on average, 48% of the events arrive misordered to the user IoT cloud. This leads to an on average 50.3% misordered actuation commands resulting in undesired system states. For instance, 48% of the actuation commands from IoT_5 (that controls the door's lock and unlock actuations) arrive to the actuator in an incorrect order. This causes discrepancies between the user's expected state (locked) and the true device state (unlocked), creating unsafe conditions with potentially disastrous consequences (e.g., allowing a burglar to enter the home). As expected, the rate of misordered messages decreases as the time between two consecutive messages increases.

Experiment-2 (P_2). We identify the actuators that are controlled by multiple apps and conduct simulations with these apps (Marked with † in Table II). Particularly, we have identified five actuators, smart alarm, smart lock, Hue light, smart plug and smart thermostat, controlled by multiple apps. In each simulation, event sources of these apps send out different consecutive events. For instance, IoT_4 , IoT_5 and IoT_6 all control the door lock. Hence, we simulate these apps together, where an event of IoT_4 is followed by an event of IoT_5 and then IoT_6 , and each event is sent 50 times. The apps' events are selected such that they result in contradicting actuation commands, such as locking and unlocking the door.

Figure 6 shows the percentage of misordered messages with different time periods at each device and cloud. On average, when the time period is 0.5 seconds, 26.1% of the events that arrive at the user cloud, 31.5% of the events that arrive at the IFTTT cloud, and 38.6% of the commands that arrive at the actuators are misordered. For instance, the door's smart lock may be left at an unexpected state due to the misorderings of the multiple events from IoT_4 , IoT_5 and IoT_6 . We observe that the misordered message percentage at the IFTTT cloud significantly differs. This is due to different paths an event may follow based on the apps. For instance, two of the apps that control the Hue Light do not include the IFTTT cloud on their paths, whereas the other two do. This causes additional

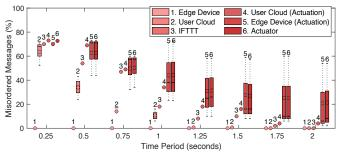


Fig. 7. Exp. 3 - The misordered event and command percentage at each entity.

delays for half of the events, resulting in a high number of misordered messages at the IFTTT cloud and the actuator. **Experiment-3** (P₃). We have manually determined three groups of actuators with temporal relations: (1) The garage door should be closed first and then locked; and unlocked first and then opened (App M₃). (2) The valve should be opened first, and then the irrigation should be started; and the irrigation should be stopped first, and then the valve should be closed (App IoT₁₃). (3) The window shades should be opened first, and then windows should be opened; and the windows should be closed first, and then shades should be closed (App M₄, IoT₁₂). We trigger events in the correct temporal order and check the percentage of misordered events and actuation commands.

Figure 7 presents the misordered event and command rates. We observe the highest number of misordered messages at this experiment, compared to the initial two experiments. This is because either the same event causes multiple actuations that must be received in a correct order or the paths that multiple actuators' actuation commands follow are different. For instance, the "icon-click" event of M_3 causes two actuations, opening/closing the garage door and locking/unlocking it. Since a single event causes two actuations simultaneously, 63% of these commands are misordered on average over different time periods. These misordered messages cause safety issues when the garage door receives the lock command before close, since the lock may prevent the door from closing.

VI. RELATED WORK

Most attempts to achieve time-ordered events in distributed systems and wireless sensor networks (WSNs) capture event dependencies and ordering through Lamport timestamps [35], vector clocks [36], and consensus-based approaches [37]. These systems mainly focus on a different problem that aims to manage dependencies by initiating schemes (e.g., happensbefore relation, vector timestamps) within each independent distributed system, and track them by monitoring the communication of the internal components. The TMOS system ensures sensor event ordering in WSNs by leveraging a group based protocol [19]. However, this cannot not be seamlessly applied to IoT since it relies on a globally synchronized clock among the devices, which is an open research problem in IoT [38]. In distributed systems, more concern falls around total order involving multicast applications of publish/subscribe paradigms [20] and event dependency graphs [39]. While their main concern is efficient and expected receipt of messages, these works do not account for maintaining the expected final system states. Additionally, there have been efforts to sort messages in event-time order to guarantee the correct event arrival for the edge and cloud [21], [40], [41], [42], [43]. Yet, these approaches are not sufficient to guarantee the order of actuation commands' execution as they only ensure the event orders at the cloud side and not the resulting actuation of an event in a physical system.

VII. CONCLUSION

As long as varied processing time and network latency continue to occur among different IoT components, misordered event sequences will occasionally occur. Thus, with more devices and clouds working in conjunction, misordered event sequences may have compounding negative impacts resulting in undesired system states. In this paper, we thoroughly studied the misordering problem in centralized IoT systems. Our experiments showed that on average 29.8% of the actuation commands are received in an incorrect order and they cause undesired system states. Our findings encourage future work that respects the constraints of IoT devices to ensure correct event and actuation command ordering in IoT deployments.

REFERENCES

- M. O. Ozmen, X. Li, A. C.-A. Chu, Z. B. Celik, B. Hoxha, and X. Zhang, "Discovering physical interaction vulnerabilities in IoT deployments," *arXiv preprint arXiv:2102.01812*, 2021.
- [2] Z. B. Celik, P. McDaniel, and G. Tan, "Soteria: Automated IoT safety and security analysis," in USENIX ATC 18, 2018.
- [3] "Amazon AWS IoT documentation: Lifecycle events," https://tinyurl.com/qqmgg5f, 2020, [Online; accessed 04-February-2020].
- [4] "Ordering messages," https://cloud.google.com/pubsub/docs/ordering, 2020, [Online; accessed 07-March-2020"].
- [5] "React to IoT hub events by using event grid to trigger actions," https://tinyurl.com/uu4goh5, 2020, [Online; accessed 03-October-2020"].
- [6] "openHAB: Event admin service," https://tinyurl.com/vgfeq7h, 2020, [Online; accessed 27-March-2020].
- [7] "openHAB: Rule scheduling and execution order," https://tinyurl.com/w4q8kfl, 2020, [Online; accessed 27-March-2020].
- [8] "Smartthings documentation: Architecture," https://tinyurl.com/ttj22mn, 2020, [Online; accessed 27-March-2020].
- [9] Q. Wang, P. Datta, W. Yang, S. Liu, A. Bates, and C. Gunter, "Charting the atack surface of trigger-action IoT platforms," 2019.
- [10] "Microsoft power automate: Running one instance of a flow at the same," https://tinyurl.com/y6dbmue8, 2020, ["Online; accessed 07-March-2020"].
- [11] "How to get started with delay by zapier," https://zapier.com/help/doc/how-get-started-delay-zapier, 2020, ["Online; accessed 07-March-2020"].
- [12] J. Han, S. Pan, M. K. Sinha, H. Y. Noh, P. Zhang, and P. Tague, "Smart home occupant identification via sensor fusion across on-object devices," *ACM Transactions on Sensor Networks (TOSN)*, 2018.
- [13] S. Birnbach, S. Eberz, and I. Martinovic, "Peeves: Physical event verification in smart homes," in ACM SIGSAC Conference on Computer and Communications Security (CCS), 2019.
- [14] S. Mirzadeh, H. Cruickshank, and R. Tafazolli, "Secure device pairing: A survey," *IEEE Communications Surveys & Tutorials*, 2013.
- [15] J. Han, A. J. Chung, M. K. Sinha, M. Harishankar, S. Pan, H. Y. Noh, P. Zhang, and P. Tague, "Do you feel what i hear? enabling autonomous IoT device pairing using different sensor types," in *IEEE Symposium on Security and Privacy (S&P)*, 2018.
- [16] H. R. Ghaeini, D. Antonioli, F. Brasser, A.-R. Sadeghi, and N. O. Tippenhauer, "State-aware anomaly detection for industrial control systems," in ACM Symposium on Applied Computing, 2018.

- [17] H. R. Ghaeini, M. Chan, R. Bahmani, F. Brasser, L. Garcia, J. Zhou, A.-R. Sadeghi, N. O. Tippenhauer, and S. Zonouz, "Patt: Physics-based attestation of control systems," in *International Symposium on Research* in Attacks, Intrusions and Defenses (RAID), 2019.
- [18] A. K. Sikder, L. Babun, H. Aksu, and A. S. Uluagac, "Aegis: a contextaware security framework for smart home systems," in *Proceedings of* the 35th Annual Computer Security Applications Conference, 2019.
- [19] K. Römer, "Temporal message ordering in wireless sensor networks," in *IFIP Mediterranean Workshop on Ad-Hoc Networks*, 2003.
- [20] K. Zhang, V. Muthusamy, and H. Jacobsen, "Total order in contentbased publish/subscribe systems," in *IEEE International Conference on Distributed Computing Systems*, 2012.
- [21] T. Onishi, J. Michaelis, and Y. Kanemasa, "Recovery-conscious adaptive watermark generation for time-order event stream processing," in *IEEE/ACM International Conference on Internet-of-Things Design and Implementation (IoTDI)*, 2020.
- [22] Z. B. Celik, P. McDaniel, G. Tan, L. Babun, and A. S. Uluagac, "Verifying Internet of Things safety and security in physical spaces," *IEEE Security* & *Privacy*, 2019.
- [23] "Amazon web services IoT," https://aws.amazon.com/iot/, 2020, [Online; accessed 19-October-2020"].
- [24] "Google cloud IoT," https://cloud.google.com/solutions/iot/, 2020, [Online; accessed 19-October-2020"].
- [25] "Microsoft azure the Internet of Things (IoT) can be at your fingertips with IoT services from microsoft." https://azure.microsoft.com/enus/product-categories/iot/, 2020, [Online; accessed 19-October-2020"].
- [26] "openhab a vendor and technology agnostic open source automation software for your home," https://www.openhab.org/, 2020, [Online; accessed 3-October-2020"].
- [27] "Samsung smartthings," https://www.smartthings.com/, 2020, [Online; accessed 19-October-2020"].
- [28] "IFTTT: If this then that," https://ifttt.com/, 2020, [Online; accessed 19-October-2020"].
- [29] "Microsoft power automate easily create automated workflows," https://flow.microsoft.com/, 2020, [Online; accessed 19-October-2020"].
- [30] "Zapier zapier is the extra team member at our agency linking our systems together and managing the push and pull of data." https://zapier.com/, 2020, [Online; accessed 19-October-2020"].
- [31] Z. B. Celik, L. Babun, A. K. Sikder, H. Aksu, G. Tan, P. McDaniel, and A. S. Uluagac, "Sensitive information tracking in commodity IoT," in USENIX Security, 2018.
- [32] Z. B. Celik, G. Tan, and P. D. McDaniel, "Iotguard: Dynamic enforcement of security and safety policy in commodity IoT," in NDSS, 2019.
- [33] H. Lee, H. Mun, and Y. Lee, "Comparing response time of home IoT devices with or without cloud," in *IEEE International Conference on Consumer Electronics (ICCE)*, 2020.
- [34] X. Mi, F. Qian, Y. Zhang, and X. Wang, "An empirical characterization of iftt: Ecosystem, usage, and performance," in *Internet Measurement Conference*, 2017.
- [35] L. Lamport and C. Time, "The ordering of events in a distributed system," *Communications of the ACM*, 1978.
- [36] C. Fidge, "Logical time in distributed computing systems," *Computer*, 1991.
- [37] L. Schenato and F. Fiorentin, "Average timesynch: A consensusbased protocol for clock synchronization in wireless sensor networks," *Automatica*, 2011.
- [38] S. K. Mani, R. Durairajan, P. Barford, and J. Sommers, "A system for clock synchronization in an Internet of Things," 2018.
- [39] R. Escriva, A. Dubey, B. Wong, and E. G. Sirer, "Kronos: The design and implementation of an event ordering service," in *Proceedings of the Ninth European Conference on Computer Systems*, 2014.
- [40] C. Correia, M. Correia, and L. Rodrigues, "Omega: a secure event ordering service for the edge," in *IEEE/IFIP International Conference* on Dependable Systems and Networks (DSN), 2020.
- [41] T. Akidau, R. Bradshaw, C. Chambers, S. Chernyak, R. J. Fernández-Moctezuma, R. Lax, S. McVeety, D. Mills, F. Perry, E. Schmidt, and S. Whittle, "The dataflow model: A practical approach to balancing correctness, latency, and cost in massive-scale, unbounded, out-of-order data processing," *Proceedings of the VLDB Endowment*, 2015.
- [42] K. M. M. Thein, "Apache Kafka," International Journal of Scientific Engineering and Technology Research, 2014.
- [43] K. Wang and Y. Yu, "A query matching mechanism over out of order event stream in IoT," *International Journal of Ad Hoc and Ubiquitous Computing*, 2013.