# Hand Gesture Recognition Based on a Nonconvex Regularization

Jing Qin

Department of Mathematics University of Kentucky Lexington, KY 40506, USA jing.qin@uky.edu Joshua Ashley and Biyun Xie Department of Electrical and Computer Engineering University of Kentucky Lexington, KY 40506, USA {jaas224,biyun.xie}@uky.edu

Abstract—Recognition of hand gestures is one of the most fundamental tasks in human-robot interaction. Sparse representation based methods have been widely used due to their efficiency and low demands on the training data. Recently, nonconvex regularization techniques including the  $\ell_{1-2}$  regularization have been proposed in the image processing community to promote sparsity while achieving efficient performance. In this paper, we propose a vision-based hand gesture recognition model based on the  $\ell_{1-2}$  regularization, which is solved by the alternating direction method of multipliers (ADMM). Numerical experiments on binary and gray-scale data sets have demonstrated the effectiveness of this method in identifying hand gestures.

*Index Terms*— Hand gesture recognition, human-robot interaction, sparsity, nonconvex regularization, alternating direction method of multipliers

## I. INTRODUCTION

Human-robot interaction has become a popular research topic which can be integrated into and revolutionize almost every aspect of our lives. Similar to human-human interaction, there are many ways for humans to express their intentions or emotions in human-robot interaction, which can be classified into two categories: verbal and nonverbal communications [1]. Nonverbal communication further includes facial expressions [2], gestures [3], proxemics [4], and eye gazes [5]. Verbal communication has the advantage of simplicity, convenience, and clearness. Nonverbal communication, however, is an essential interaction way for scenarios where verbal communication is not available, such as noisy environments and long-range interaction [6]. Even when verbal communication is available, nonverbal communication can also be used as a considerable augmentation of verbal communication, which will make the interaction more lively. A socially intelligent robot typically has the capacity of understanding human intentions through nonverbal communication to improve the effectiveness, efficiency, and human-friendless in human-robot interaction. In particular, hand gestures serve as a natural and intuitive way to assist interaction between humans and robots. Therefore, recognition of hand gestures plays a key role in a variety of human-robot interaction applications.

There are mainly two types of hand gesture recognition. For the first type, glove-based hand gesture recognition, hand gestures are recorded using a data glove, and the position of each finger joint can be obtained accordingly. For the other type, vision-based hand gesture recognition, hand gestures are captured using cameras. Compared with data gloves, camera-based capture systems are much cheaper and easier to use. Besides, wearing gloves will cause difficulty for some hand operations, such as clenching fists. In this paper, we will focus on vision-based hand gesture recognition.

In pattern recognition, sparse representation has shown its great power in compressing and processing high-dimensional data. Specifically, we assume that the object to be recognized can be sparsely represented as a linear combination of atoms in a redundant dictionary, which implies a large portion of coefficients are zeros. In order to find this sparse representation, we can resort to sparsity based regularization techniques. For example,  $\ell_1$ -regularization has been applied to dictionary-based action recognition [7] and its local version has been proposed for gesture recognition [8]. Sparsity-based methods typically improve interpretability and compressibility of data, which enable detection discriminative and avoid over-fitting. Recently, the nonconvex  $\ell_{1-2}$  regularization has shown to promote higher sparsity and achieve better performance than its  $\ell_1$  counterpart in image reconstruction [9], [10] and in logistic regression [11]. In light of this, we propose a novel  $\ell_{1-2}$ -regularized hand gesture recognition model, which is then solved by applying the alternating direction method of multipliers (ADMM). Each resultant subproblem has a closed-form solution which leads to computational efficiency. Note that the proposed sparsity-based model is not a trivial generalization of that in [12], which considers an inequality constrained  $\ell_1$ -minimization problem different from our proposed model. In addition, we will take advantage of various features, including binary segmented images, histograms of oriented gradients (HOG) [13] and local binary patterns (LBP) [14]. HOG uses the distribution of intensity gradients along various orientations to describe local object appearance and shape within an image. By contrast, LBP exploits local binary patterns over an image. In pattern recognition, HOG and LBP have been shown to be effective and robust feature descriptors for object detection [15]. To verify the effectiveness of the proposed method, we test two sets of hand gesture images in binary or gray scales. Performance of the method in terms of recognition rate and running time under various settings of training samples are reported. We also make discussions on parameter selection, cell size in HOG and LBP, identification metric, and comparison between  $\ell_1$  and  $\ell_{1-2}$ .

The rest of this paper is organized as follows. In Section II, we provide a brief introduction of sparse representation based models. In Section III, we propose a novel hand gesture recognition algorithm based on the nonconvex  $\ell_{1-2}$  regularization. Numerical experiments on two realistic data sets of hand gestures and the results are discussed in Section IV. Finally, conclusions of this research and future work are presented in Section V.

#### **II. SPARSE REPRESENTATION BASED MODELS**

Throughout the paper, we use boldface lowercase letters to denote vectors and boldface uppercase letters to denote matrices. For  $p \in \mathbb{N}$ , the  $\ell_p$ -norm of a vector  $\mathbf{x} \in \mathbb{R}^n$  is defined as  $\|\mathbf{x}\|_p = (\sum_{i=1}^n |x_i|^p)^{1/p}$ .

Assume that a test vector  $\mathbf{b} \in \mathbb{R}^m$  can be sparsely represented as a linear combination of columns in a dictionary  $\Phi$ , i.e., there exists  $\mathbf{x} \in \mathbb{R}^n$  with small  $\|\mathbf{x}\|_0$  such that  $\mathbf{b} = \Phi \mathbf{x}$ . Here  $\|\mathbf{x}\|_0$  is the number of nonzero components in  $\mathbf{x}$  and can describe the sparsity of the vector  $\mathbf{x}$ . Since the dictionary is redundant, the image size is much smaller than the number of images in the dictionary, i.e.,  $m \ll n$ , which results in infinitely many solutions to the linear system  $\Phi \mathbf{x} = \mathbf{b}$ . To guarantee a unique solution, we consider the  $\ell_0$  minimization problem of the form

$$\min_{\mathbf{x}\in\mathbb{R}^n} \|\mathbf{x}\|_0 \quad \text{s.t.} \quad \Phi\mathbf{x} = \mathbf{b}$$

However, this problem is NP-hard which can be relaxed to the convex  $\ell_1$  minimization

$$\min_{\mathbf{x}\in\mathbb{R}^n} \|\mathbf{x}\|_1 \quad \text{s.t.} \quad \Phi\mathbf{x} = \mathbf{b}$$

To further enforce sparsity on the solution, we consider the  $\ell_{1-2}$  minimization

$$\min_{\mathbf{x}\in\mathbb{R}^n} \|\mathbf{x}\|_{1-2} \quad \text{s.t.} \quad \Phi\mathbf{x} = \mathbf{b},\tag{1}$$

where  $\|\mathbf{x}\|_{1-2} = \|\mathbf{x}\|_1 - \beta \|\mathbf{x}\|_2$ . It has empirically shown that the choice of  $\beta$  does not make significant impact on the performance. Thus we fix  $\beta = 1$  to reduce the number of tuning parameters throughout the paper. Note that  $\ell_{1-2}$  is not a vector norm in  $\mathbb{R}^n$  since the triangle inequality and positive definiteness cannot be guaranteed. Connections and comparisons between the  $\ell_{1-2}$  regularization and its  $\ell_1$  counterpart can be referred to [10], [11].

#### **III. PROPOSED METHOD**

Recognition of hand gestures plays an important role in the human-robot interaction. In particular, vision-based recognition methods aim to identify the gesture pattern from a dictionary (also known as library) of images that is most similar to the test image. Each hand image in the dictionary is called an *atom*.

## A. Dictionary Construction

There are many types of dictionaries that can be used for gesture recognition, where each atom can characterize one or multiple features of an image. One simple example is to use binary segmented images as atom images which separates the hand from the background. However, once we reshape each image as a column vector, a sparse representation of atoms may not be sufficient to describe the image geometric information. To further take local geometry into consideration, we can create a dictionary of HOG or LBP features (see Section IV for more details).

In the continuous setting, each image can be considered as a function  $f: \Omega \to \mathbb{R}$  where  $\Omega \subseteq \mathbb{R}^2$  is a closed set with Dirichlet type of boundaries, e.g.,  $\Omega = [a, b] \times [c, d]$ . Suppose that f can be sparsely represented by the set of atoms  $\{v_1, \ldots, v_n\}$  where each atom image  $v_i: \Omega \to \mathbb{R}$ , meaning that coefficients  $c_1, \ldots, c_n$  exist with f(x, y) = $\sum_{i=1}^n c_i v_i(x, y)$  and the number of nonzero coefficients  $c_i$ 's is small. If we restrict the domain of this function on a grid, then sparse representation of a discrete image in terms of discrete atoms still holds locally which implies that sparse representation in the feature space can still be preserved. In this work, we adopt three types of dictionaries using binary or gray-scale segmented images, HOG and LBP features.

# B. $\ell_{1-2}$ -Regularized Recognition Method

Starting from this section, we will consider discrete images, i.e., each image is treated as a matrix. Given n atoms of size  $\sqrt{m} \times \sqrt{m}$ , we reshape each image as a column vector by columnwise stacking and then concatenate them to form a dictionary  $D = [\mathbf{d}_1, \ldots, \mathbf{d}_n] \in \mathbb{R}^{m \times n}$ . Similarly, the test image **b** is reshaped as a column vector.

Suppose there are L classes in the dictionary D corresponding to L gestures, i.e., the dictionary D can be partitioned as  $D = \bigcup_{i=1}^{L} D_i$  each  $D_i \in \mathbb{R}^{m \times n_i}$  such that  $D_i$  and  $D_j$  have disjoint columns for  $i \neq j$  and  $n_1 + \ldots + n_L = n$ . Without loss of generality, let **A** be one such sub-dictionary  $D_i$ . If the partition is not available, we can apply fast data clustering algorithms such as k-means.

Next, we intend to find a sparse representation of the test data **b** with respect to the dictionary **A**, i.e., finding **x** with the smallest number of nonzero elements such that  $\mathbf{Ax} = \mathbf{b}$ . First, we normalize the columns of A so that every column has a unit  $\ell_2$ -norm. Then we consider the  $\ell_{1-2}$ -regularized sparse recovery model

$$\min_{\mathbf{x}} \frac{1}{2} \|\mathbf{A}\mathbf{x} - \mathbf{b}\|_{\mathbf{2}}^{2} + \lambda \|\mathbf{x}\|_{\mathbf{1-2}}.$$
 (2)

Here  $\lambda > 0$  is a regularization parameter. Different from the linear constrained model (1), the unconstrained model (2) considers the presence of noise. By the change of variable, (2) can be written as

$$\min_{\mathbf{x},\mathbf{y}} \frac{1}{2} \|\mathbf{A}\mathbf{x} - \mathbf{b}\|_{\mathbf{2}}^{2} + \lambda \|\mathbf{y}\|_{\mathbf{1-2}} \quad \text{s.t.} \quad \mathbf{x} = \mathbf{y}.$$

To solve this minimization problem, we define the augmented

Lagrange function as follows

$$\mathcal{L} = \frac{1}{2} \|\mathbf{A}\mathbf{x} - \mathbf{b}\|_{2}^{2} + \lambda \|\mathbf{y}\|_{1-2} + \frac{\rho}{2} \|\mathbf{x} - \mathbf{y} + \widehat{\mathbf{y}}\|_{2}^{2}$$

Here  $\rho > 0$  is a tuning parameter which controls the convergence speed. Following the framework of ADMM, we alternate the minimization of  $\mathcal{L}$  with respect to x and y, respectively. Notice that the subproblem  $\operatorname{argmin}_{\mathbf{x}} \mathcal{L}$  is a least-square problem which can be converted to solving its normal equation. Hence we obtain the following updating scheme

$$\begin{cases} \mathbf{x} \leftarrow (\mathbf{A}^{T}\mathbf{A} + \rho \mathbf{I})^{-1} (\mathbf{A}^{T}\mathbf{b} + \rho(\mathbf{y} - \widehat{\mathbf{y}})); \\ \mathbf{y} \leftarrow \operatorname{prox}_{\theta \| \cdot \|_{1-2}} (\mathbf{x} + \widehat{\mathbf{y}}); \\ \widehat{\mathbf{y}} \leftarrow \mathbf{x} - \mathbf{y} + \widehat{\mathbf{y}}, \end{cases}$$
(3)

where  $\theta = \frac{\lambda}{\rho}$ . To accelerate the computation, we apply the Cholesky factorization of the matrix  $\mathbf{A}^{T}\mathbf{A} + \rho \mathbf{I} = \mathbf{L}\mathbf{L}^{T}$  with  $\mathbf{L}$  a lower triangular matrix and thereby the update of  $\mathbf{x}$  becomes

$$\mathbf{x} \leftarrow \mathbf{L}^{-\mathbf{T}}(\mathbf{L}^{-1}(\mathbf{A}^{\mathbf{T}}\mathbf{b} + \rho\mathbf{y} - \rho\widehat{\mathbf{y}})).$$
(4)

where  $\mathbf{L}^{-1}$  is the inverse of the matrix  $\mathbf{L}$ , and  $\mathbf{L}^{-T}$  is the transpose of  $\mathbf{L}^{-1}$ . Moreover, the proximal operator of a function f is defined as  $\operatorname{prox}_{f}(\mathbf{v}) = \operatorname{argmin}_{\mathbf{u}} \frac{1}{2} ||\mathbf{u} - \mathbf{v}||_{2}^{2} + f(\mathbf{u})$ . Note that the proximal operator of  $\ell_{1-2}$  can be expressed as [11]:

$$\operatorname{prox}_{\theta \|\cdot\|_{1-2}}(\mathbf{x} + \widehat{\mathbf{y}}) = \mathbf{z} + \frac{\theta \mathbf{z}}{\|\mathbf{z}\|_{2}},$$
(5)

where  $\mathbf{z} = \operatorname{shrink}(\mathbf{x} + \widehat{\mathbf{y}}, \theta)$  and the shrinkage operator is defined componentwise

$$[\operatorname{shrink}(\mathbf{u},\mu)]_i = \operatorname{sign}(u_i) \max\{|u_i| - \mu, 0\}$$

for i = 1, 2, ..., n. Here  $u_i$  is the *i*-th component of the vector **u**. The algorithm terminates if either the relative change of two consecutive estimates of **x** reaches the preassigned tolerance, i.e.,

$$\|\mathbf{x}^{(j+1)} - \mathbf{x}^{(j)}\|_2 / \|\mathbf{x}^{(j)}\|_2 < tol$$
(6)

where  $\mathbf{x}^{(j)}$  is the estimate of  $\mathbf{x}$  after j iterations, or the maximal number of allowed iterations is achieved. From this step, we get the optimal coefficient vector  $\mathbf{x}^*$  of  $\mathbf{b}$  with respect to the dictionary  $\mathbf{A}$ . Furthermore, we let  $\mathbf{x}_i^*$  be the solution to (2) when  $\mathbf{A} = \mathbf{D}_i$ .

To identify the most similar gesture class, we adopt two types of identification metrics for classification. One metric uses the  $\ell_2$ -norm residual for each class given by

$$r_i(\mathbf{b}) = \|\mathbf{b} - D_i \mathbf{x}_i^*\|_2, \quad i = 1, \dots, L,$$
 (7)

where  $\mathbf{x}_i^*$  is obtained in the previous set with  $\mathbf{A} = \mathbf{D}_i$ . Alternatively, we compare the cosine similarity between  $\mathbf{b}$  and  $D_i \mathbf{x}_i^*$  and define the identification metric as

$$r_i(\mathbf{b}) = 1 - \cos(\mathbf{b}, D_i \mathbf{x}_i^*), \quad i = 1, \dots, L.$$
(8)

Here cosine similarity is defined as  $\cos(\mathbf{u}, \mathbf{v}) = \frac{\|\mathbf{u}\|_2 \cdot \|\mathbf{v}\|_2}{\langle \mathbf{u}, \mathbf{v} \rangle}$ where  $\langle \cdot, \cdot \rangle$  is the dot product of two vectors. Finally, we predict the class that **b** belongs to by finding the minimum identification metric

$$identity(\mathbf{b}) := \underset{1 \le i \le L}{\operatorname{argmin}} r_i(\mathbf{b}).$$
 (9)

Other similarity metrics could be used to define  $r_i(\mathbf{b})$  while it may take more computational time. The entire algorithm is summarized in Algorithm 1, which can be extended to recognize multiple test data points in parallel.

# Algorithm 1 Nonconvex $\ell_{1-2}$ -Regularized Recognition

**Inputs**: a dictionary with partition  $D = \bigcup_{i=1}^{L} D_i$ , test data **b**, parameters  $\lambda, \rho > 0$ , maximum number of inner loops  $N_{in}$ , tolerance tol for the stopping criterion Outputs: class label of b for i = 1, 2, ..., L do Initialize  $\mathbf{x} = \mathbf{0}$ for  $j = 1, 2, ..., N_{in}$  do Update x via (4) Update  $\mathbf{y} = \operatorname{prox}_{\theta \parallel \cdot \parallel_{1-2}} (\mathbf{x} + \widehat{\mathbf{y}})$  via (5)  $\widehat{\mathbf{y}} \leftarrow \mathbf{x} - \mathbf{y} + \widehat{\mathbf{y}}$ Exit the inner loop if (6) is met. end for  $\mathbf{x}_i^* = \mathbf{x}$ Calculate  $r_i(\mathbf{b})$  via (7) or (8). end for Find the class label of b via (9).

# IV. NUMERICAL EXPERIMENTS

In this section, we will test the proposed Algorithm 1 on one binary and one gray-scale data sets of hand gesture images. To quantify the performance, we use the recognition rate that is defined as the ratio of the correctly recognized labels out of the entire test set. To make comparison fair, we randomly select the test and atom images from the data set and take the average performance of 50 trials by default. There are three types of feature vectors being used: (1) raw feature vectors that are generated by reshaping each image as a vector via column-wise stacking; (2) reshaped HOG feature vectors with the cell size  $k \times k$ ; (3) reshaped LBP feature vectors with the cell size  $k \times k$ . Both HOG and LBP extractions are implemented in Matlab. By default, the parameters of Algorithm 1 are set as  $\rho = 1000, \lambda = 1$ . The maximum number of inner loops is set as 20 and the tolerance in (6) is  $tol = 10^{-4}$ . The cell size for both HOG and LBP is set as k = 8. Note that even with the same cell size, HOG and LBP features do not have the same dimension. All experiments were run in Matlab R2019a on a desktop computer with Intel CPU i9-9960X RAM 64GB and GPU Dual Nvidia Quadro RTX5000 with Windows 10 Pro.

## A. Experiment 1: Binary Data

The first set of data is downloaded from [16]. Specifically, there are three hand gestures in the database: fist, open-hand, and two-finger, which have 2003, 2010 and 2005 images, respectively. Each image is binary of the size  $150 \times 150$ . We

select 10 images randomly from each gesture class and select Nt images from the rest as the atoms in the test dictionary. Fig. 1 displays one sample image for each type of gestures.


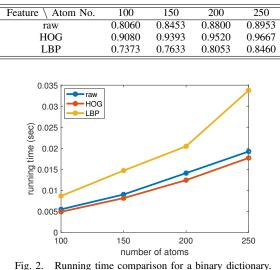


Fig. 1. Sample images in a binary dictionary. From left to right: fist, open hand, two fingers.

We set the number of atoms in the test dictionary as Nt =100, 150, 200, 250, respectively. The recognition rates for all cases are shown in Table I. One can see that HOG type of features yields the best performance. In the meanwhile, since each image is piecewise constant with limited texture-like patterns, LBP performs the worst which agrees with the fact that LBP features favor the texture patterns [17]. When the number of atoms is larger than 300, the proposed method can achieve almost perfect recognition. Comparison of average running time for each case is shown in Fig. 2. With the fixed cell size  $8 \times 8$ , the dimension of each HOG feature is 10404 while 19116 for that of each LBP feature which explains why LBP spends the most running time.

TABLE I RECOGNITION RATES ON A BINARY DICTIONARY.



B. Experiment 2: Gray-Scale Data

In the second experiment, we download the HGM-4 multi-cameras dataset [18] from https://data. mendeley.com/datasets/jzy8zngkbg/1.In particular, we choose five classes of images corresponding to the hand gestures that express the five letters: A, B, C, D and W. Each class of the original database has 40 atom images, each of size  $160 \times 90$ . To ensure a sparse representation of atoms from the dictionary, we generate 67 additional images corresponding to those five gestures using a Logitech RGB webcam of resolution  $1280 \times 720$ . A simple interface is

developed to allow a user to classify and record gestures on their own using this webcam. All gestures are done with a whiteboard backdrop to reduce noise and help normalize the dataset. One set of such high-resolution images are shown in Fig. 3. All newly generated images are resized to  $160 \times 90$ . Thus far, we get a dataset with five classes, and the numbers of images within each class are distributed as 54, 52, 54, 54, 53. Furthermore, we expand the dataset by making four types of image rotations for each image in Matlab: clockwise/counterclockwise rotation by one/two degrees. Image rotation is illustrated in Fig. 5. Note that rotation could bring zero boundary artifacts for large angles. Next we randomly select 10 test images from each class, and randomly select Nt atom images from the rest of the class to form a test dictionary. We select Nt = 50, 100, 150, 200. A collection of five test gray-scale images are shown in Fig. 4. In Table II, we list recognition rates for various numbers of atoms in each class of the dictionary using various types of features. One can see that HOG performs best most of the time and has a great advantage for small training sets. Raw feature in gray scale performs slightly better than LBP in this case due to the limited texture-like patterns. If the number of atoms is larger than 250, then all those three features yield almost perfect recognition. Running time for each test case is illustrated in Fig. 6. With the fixed cell size  $8 \times 8$ , HOG feature vector has the smallest dimension among all the three feature types which indicates HOG takes the least running time and yields the best performance on average.

TABLE II

RECOGNITION RATES ON A GRAY-SCALE DICTIONARY.

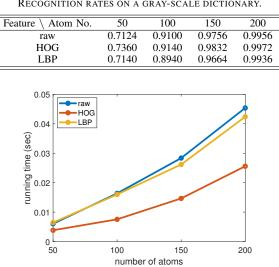


Fig. 6. Running time comparison for a gray-scale dictionary.

## C. Discussions

In this section, we discuss selection of parameters, cell size in HOG/LBP feature extraction and identification criteria. In addition, we make a remark about the comparison of  $\ell_1$  and  $\ell_{1-2}$  in our method.

Parameter Selection: In Algorithm 1,  $\lambda$  is a regularization parameter which controls the balance between the data fidelity and the sparsity. The larger the parameter  $\lambda$  is, higher sparsity is enforced to the desired vector x but with larger



(a) A (b) B (c) C (d) D (e) W Fig. 3. Sample gesture images. The gestures from left to right correspond to the letters: A, B, C, D and W.




Fig. 4. Sample raw images in the gray-scale dictionary. The gestures from left to right correspond to the letters: A, B, C, D and W.




Fig. 5. Image rotation. From left to right: original image, rotated by  $1^{\circ}$ ,  $-1^{\circ}$ ,  $2^{\circ}$  and  $-2^{\circ}$ . Positive angles correspond to counterclockwise rotation and negative angles correspond to clockwise rotation.

residual error. In other words, if the test image is very similar to one atom in the test dictionary, then we could choose a large value for  $\lambda$ . In the x-update (4),  $\rho$  can be set as a large number to penalize the high sparsity so that the objective function decays fast. The number of inner loops could be set to be a small integer when it decays fast. Further, if the background is not removed, then the recognition could be sensitive to the parameter selection. As one illustrative example, Fig. 7 has the ground truth gesture "D" which can be mistakenly recognized as "C" with HOG/LBP features of cell size  $16 \times 16$  unless we choose the parameters  $\lambda = \rho = 1$  and  $N_{in} = 100$ . Here we use the HGM-4 database as in Section IV-B with 200 images in each class. In this case, we can either preprocess the test image by removing the background or tune parameters carefully.



Fig. 7. One example that is sensitive to parameter selection.

Cell Size in HOG and LBP: The cell size in HOG and LBP feature extraction influences the running time of Algorithm 1 and its performance on parameter-sensitive test images, e.g., Fig. 7. There is a trade-off between computational cost and recognition accuracy. Large cell sizes will yield low-dimensional features and thereby alleviate the computational burden, which however may cause inaccuracies in local description and reduce the recognition rate. Dimensions for various types of features in our experiments are listed in Table III. A cell of size  $k \times k$  for both HOG and LBP features in the range  $8 \sim 28$  works in most situations.

TABLE III DIMENSIONS OF VARIOUS FEATURE VECTORS

k	8	12	16	20			
image size $150 \times 150$							
HOG	10404	4356	2304	1296			
LBP	19116	8496	4779	2891			
image size $160 \times 90$							
HOG	6840	2592	1296	756			
LBP	12980	5369	2950	1888			

*Identification Metric:* Two types of identification metrics are introduced in the paper, including  $\ell_2$ -norm based residual (7) and cosine similarity based metric (8). According to our numerical experiments, these two metrics achieve almost the same recognition performance. However, it is worth noting that (7) may result in a very large number while (8) is always between 0 and 1. To avoid numerical instability

issues, (8) could be a top choice.

*Comparison of*  $\ell_1$  *and*  $\ell_{1-2}$  *regularizations:* The  $\ell_{1-2}$ regularization  $\|\cdot\|_1 - \beta \|\cdot\|_2$  can be reduced to the  $\ell_1$ regularization when  $\beta = 0$ , and it is also related to the iterative reweighted  $\ell_1$  (IRL1) [19], [20] by choosing a special weighting scheme. Our vast experiments have shown that  $\ell_{1-2}$  regularization performs slight better than  $\ell_1$  in the same algorithmic framework especially with LBP features. For instance, Table IV shows the recognition rates for Algorithm 1 with  $\ell_1$  and  $\ell_{1-2}$  regularizations and LBP features using the same data and parameter setting as in Section IV-B. This phenomenon can be interpreted by the fact that both regularizations could lead to the solutions with same sparsity level, which will not significantly impact the recognition. Nevertheless,  $\ell_{1-2}$  will converge to a local minimizer faster than  $\ell_1$  and thus is more efficient when only a few training data is available.

TABLE IV RECOGNITION RATE COMPARISON FOR  $\ell_1$  and  $\ell_{1-2}$ 

Atom No.	50	100	150	200
$\ell_1$	0.6620	0.8940	0.9640	0.9920
$\ell_{1-2}$	0.6640	0.8980	0.9640	0.9940

#### V. CONCLUSIONS AND FUTURE WORK

Vision-based hand gesture recognition has been widely in a lot of human-robot interaction applications. When there are only a limited number of training samples available, it becomes challenging to accurately detect the class of a given hand gesture image. In this paper, we propose a novel hand gesture recognition approach based on the nonconvex  $\ell_{1-2}$  regularization to improve the performance. Compared to the  $\ell_1$ -regularization,  $\ell_{1-2}$ -regularization in the form of the difference of two vector norms can further promote sparsity which can enhance the prediction accuracy and/or achieve fast convergence to a local minimizer. To solve the  $\ell_{1-2}$ -regularized recognition model, we apply the ADMM framework which leads to two subproblems at each iteration. One subproblem is a least-square problem that has a closedform solution by solving its normal equation. The other is reduced to the proximal operator of the  $\ell_{1-2}$  regularizer which can be expressed by the shrinkage operator. To make the proposed method robust, we consider three types of features, including raw images in either binary or gray scale, HOG and LBP features. Numerical experiments on two data sets with various settings have shown the proposed effectiveness. In the future work, we will explore hybrid types of features by concatenating multiple features such as fusion of HOG and LBP, compare  $\ell_1$  and  $\ell_{1-2}$  regularizations in more settings, and extend the proposed framework to solve other related recognition problems, e.g., arm gesture recognition.

#### ACKNOWLEDGMENTS

The research of Qin is supported by the NSF grant DMS-1941197 and the research of Ashley and Xie is supported by Woodrow W. Everett, Jr. SCEEE Development Fund in cooperation with the Southeastern Association of Electrical Engineering Department Heads.

#### REFERENCES

- A. Aly and A. Tapus, "A model for synthesizing a combined verbal and nonverbal behavior based on personality traits in human-robot interaction," in 2013 8th ACM/IEEE International Conference on Human-Robot Interaction (HRI), 2013, pp. 325–332.
- [2] M. Wu, W. Su, L. Chen, Z. Liu, W. Cao, and K. Hirota, "Weightadapted convolution neural network for facial expression recognition in human-robot interaction," *IEEE Transactions on Systems, Man, and Cybernetics: Systems*, 2019.
- [3] J.-Y. Chang, A. Tejero-de Pablos, and T. Harada, "Improved optical flow for gesture-based human-robot interaction," in 2019 International Conference on Robotics and Automation (ICRA), 2019, pp. 7983– 7989.
- [4] P. Patompak, S. Jeong, I. Nilkhamhang, and N. Y. Chong, "Learning proxemics for personalized human–robot social interaction," *International Journal of Social Robotics*, pp. 1–14, 2019.
- [5] A. Saran, S. Majumdar, E. S. Short, A. Thomaz, and S. Niekum, "Human gaze following for human-robot interaction," in 2018 IEEE/RSJ International Conference on Intelligent Robots and Systems (IROS), 2018, pp. 8615–8621.
- [6] P. Baratini, C. Morand, and N. M. Robertson, "A proposed gesture set for the control of industrial collaborative robots," in 2012 IEEE RO-MAN: The 21st IEEE International Symposium on Robot and Human Interactive Communication, 2012, pp. 132–137.
- [7] Q. Qiu, Z. Jiang, and R. Chellappa, "Sparse dictionary-based representation and recognition of action attributes," in 2011 International Conference on Computer Vision. IEEE, 2011, pp. 707–714.
- [8] Y. He, G. Li, Y. Liao, Y. Sun, J. Kong, G. Jiang, D. Jiang, B. Tao, S. Xu, and H. Liu, "Gesture recognition based on an improved local sparse representation classification algorithm," *Cluster Computing*, vol. 22, no. 5, pp. 10935–10946, 2019.
- [9] P. Yin, Y. Lou, Q. He, and J. Xin, "Minimization of ℓ<sub>1−2</sub> for compressed sensing," *SIAM Journal on Scientific Computing*, vol. 37, no. 1, pp. A536–A563, 2015.
- [10] Y. Li, J. Qin, Y.-L. Hsin, S. Osher, and W. Liu, "s-SMOOTH: Sparsity and Smoothness Enhanced EEG Brain Tomography," *Frontiers in neuroscience*, vol. 10, 2016.
- [11] J. Qin and Y. Lou, " $L_{1-2}$  Regularized Logistic Regression," in 2019 53rd Asilomar Conference on Signals, Systems, and Computers. IEEE, 2019, pp. 779–783.
- [12] W. Miao, G. Li, Y. Sun, G. Jiang, J. Kong, and H. Liu, "Gesture recognition based on sparse representation," *International Journal of Wireless and Mobile Computing*, vol. 11, no. 4, pp. 348–356, 2016.
- [13] M. R. William T. Freeman, "Orientation Histograms for Hand Gesture Recognition," MERL - Mitsubishi Electric Research Laboratories, Cambridge, MA 02139, Tech. Rep. TR94-03, Dec. 1994. [Online]. Available: https://www.merl.com/publications/TR94-03/
- [14] T. Ojala, M. Pietikäinen, and D. Harwood, "A comparative study of texture measures with classification based on featured distributions," *Pattern recognition*, vol. 29, no. 1, pp. 51–59, 1996.
- [15] M. Ghorbani, A. T. Targhi, and M. M. Dehshibi, "HOG and LBP: Towards a robust face recognition system," in 2015 Tenth International Conference on Digital Information Management (ICDIM). IEEE, 2015, pp. 138–141.
- [16] S. Goyal, "Hand gesture recognition database," 2020. [Online]. Available: https://www.kaggle.com/ds/625998
- [17] T. J. Alhindi, S. Kalra, K. H. Ng, A. Afrin, and H. R. Tizhoosh, "Comparing LBP, HOG and deep features for classification of histopathology images," in 2018 international joint conference on neural networks (IJCNN). IEEE, 2018, pp. 1–7.
- [18] V. T. Hoang, "HGM-4: A new multi-cameras dataset for hand gesture recognition," *Data in Brief*, vol. 30, p. 105676, 2020.
- [19] E. J. Candes, M. B. Wakin, and S. P. Boyd, "Enhancing sparsity by reweighted  $\ell_1$  minimization," *Journal of Fourier analysis and applications*, vol. 14, no. 5-6, pp. 877–905, 2008.
- [20] W. Guo, Y. Lou, J. Qin, and M. Yan, "A novel regularization based on the error function for sparse recovery," *Journal of Scientific Computing*, vol. 87, no. 1, pp. 1–22, 2021.