A Comprehensive Attempt to Research Statement Generation

Wenhao Wu and Sujian Li

Key Laboratory of Computational Linguistics, MOE, Peking University {waynewu, lisujian}@pku.edu.cn

Abstract

For a researcher, writing a good research statement is crucial but costs a lot of time and To help researchers, in this paper, effort. we propose the research statement generation (RSG) task which aims to summarize one's research achievements and help prepare a formal research statement. For this task, we conduct a comprehensive attempt including corpus construction, method design, and performance evaluation. First, we construct an RSG dataset with 62 research statements and the corresponding 1,203 publications. Due to the limitation of our resources, we propose a practical RSG method which identifies a researcher's research directions by topic modeling and clustering techniques and extracts salient sentences by a neural text summarizer. Finally, experiments show that our method outperforms all the baselines with better content coverage and coherence¹.

1 Introduction

A research statement is a summary of research achievements and a proposal for future research. A research statement can assist in a job application and position promotion for an applicant. However, writing a research statement is tricky and requires much effort and time to collect evidence and summarize achievements from a lot of academic papers. Thus, we propose the task of automatic research statement generation (RSG), which aims to aid a researcher in preparing a formal research statement. In this paper, we mainly focus on automatically summarizing one's achievements, which constitutes the main content of a research statement, according to his/her publications.

Here, the RSG task takes multiple academic papers as the input and a brief overview of one's achievements as the output, which is similar to the multi-document summarization (MDS) task. Different from the general-purpose MDS, which is usually oriented with one event and conducted on the news datasets (Yasunaga et al., 2017; Gupta and Siddiqui, 2012), the RSG task focuses on multiple research directions and summarizes their content. Figure 1 shows a part of a real research statement and three papers. From this figure, we can see that Paper A and Paper B belong to the direction of *topic segmentation* and *Paper C* belongs to the direction of deep learning. The corresponding research statement describes the work in the two directions which have involved the three papers. At the same time, it is difficult for the RSG task to collect a sizeable corpus for model supervision as only a few senior researchers would like to release their research statements. Thus, in such a low-resource scenario of RSG, two key problems are faced with: (1) How to well represent papers and group them into different research directions; (2) How to get some salient sentences and organize them with better coherence for describing each research direction.

According to the analysis above, in this paper, we propose a practical RSG method which exploits unsupervised techniques to determine a researcher's main research directions and then summarizes his/her achievements for each direction with the help of external resources. Specifically, to well represent the papers, we adopt the unsupervised neural topic model to explore the latent topic representations of text. Based on the topic representation, we cluster the papers into several directions using the affinity propagation (AP) clustering method, because this method does not require to predefine the number of clusters. To identify one's achievements, we adopt the BERT-based method BERTSUM trained on an external scientific summarization corpus to pick out the sentences which are essential to expressing one's achievements in all directions. Finally, we reorder the selected sentences

¹We release our RSG dataset and benchmark method at an anonymity link.

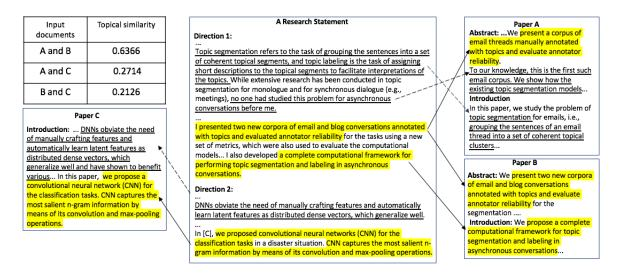


Figure 1: Illustration of a part of a research statement which involves two directions and the corresponding three papers. **Paper A** and **B** belong to **Direction 1** and **Paper C** belongs to **Direction 2**. The highlighted text and directed edges intuitively show the relations between the directions and the papers.

based on their topic representations to promote the coherence of the generated statement.

We also crawled and compiled a dataset of 62 statements with the corresponding 1,203 publications for the RSG task. With this corpus, we evaluate our proposed benchmark method. Our main contributions are summarized as follows:

- We first propose the research statement generation task which can help an applicant prepare his/her formal research statement.
- We design a benchmark method which can automatically determine one's main research directions and summarize one's achievements for each direction.
- We build a small dataset of RSG which is helpful to the research in the field.

2 RSG Task Definition and Dataset

2.1 Task Definition

In this work, we define the RSG task as generating a research statement according to a set of papers. Formally, for a researcher A with a paper set containing n_A papers $P_A = \{p_1, p_2, p_3, \dots p_{n_A}\}$, the RSG task aims to output the statement R_A . Then, RSG can be formalized as the function $R_A = f(P_A)$. To the best of our knowledge, we are the first to formally propose the RSG task.

2.2 Dataset Construction

As the first attempt at RSG, we collect and compile a dataset mainly for evaluation. It is difficult to construct such a corpus because only a small number of researchers post their research statements online, and their published papers scatter in different conferences and journals some of which may be inaccessible. We have collected 110 research statements written by different researchers using search engines. In these statements, some of them are not suitable for our task; for example, the master students' statements for Ph.D. applications only contain a small number of publications and mainly focus on future plans. After we remove all the informal or unqualified statements manually, only 62 research statements are kept and belong to different research fields of computer science, including Natural Language Processing (NLP), Information Security, etc. We use a Java library Cermine (Tkaczyk et al., 2015) to convert the PDF files into the XML format for getting high-quality texts. Next, based on the content of each statement, we use a crawler to automatically search for the corresponding papers which appear in the reference list of each statement and download them.

Our final RSG dataset contains 62 research statements written by 62 distinct researchers with their corresponding 1,203 publications. On average, each statement is composed of 89.4 sentences or 1,967 words. To add an explanatory note, the scale of our corpus is not large, but is comparable to that of some multi-document summarization (MDS) datasets such as DUC or TAC MDS corpus each of which is not up to 50 topics with the average of 25 documents per topic (Hoa, 2006; Dang

Section	R-L	R-2	R-1	Sentence Ratio
fullPaper ¹	pprox 0.98	0.9984	0.9999	75.41
Abs+Intro	0.7491	0.2950	0.7630	9.38
Abs	0.4757	0.1280	0.4878	1.48

 Table 1: Information coverage of different sections

 over research statements

and Owczarzak, 2008, 2009), whose small scale is mainly caused by costly manual summarization of multiple documents. In addition, compared to previous MDS task with much shorter reference summary (a maximum of 250 words), RSG requires to output a longer overview and is more challenging.

3 Analysis of Research Statements

We analyze the content coverage of each research statement over its corresponding paper set. Through this analysis, we explore the upper bound of extractive methods and provide more inspiration for further research.

As we know, the content of a research statement is not necessarily covered by the corresponding research papers. In many statements, researchers may summarize their contributions using new words which are different from those in the papers. Noticing the possible lack of information that exists in the research papers, we are curious about the effectiveness of using the extractive method.

Here we concatenate certain parts of papers as a forged research statement similar to (Verma and Lee, 2017) and use ROUGE Recall to evaluate information coverage over the ground-truth statement. We also define the metric of Sentence Ratio which calculates the ratio between the sentence numbers of the forged statement and the ground truth. High ROUGE scores with a low Sentence *Ratio* is the ideal result. Usually, we seek a balance between the ROUGE and Sentence Ratio. From the results in Table 5, we can see that the combination of full papers (fullpaper) nearly covers all the unigrams and bi-grams of the statements but the Sentence Ratio is very high. Meanwhile, All the abstract plus introduction sections (Abs+Intro) contain about 80% of the unigrams on average, and the Sentence Ratio is about 1:9.38. Compared to Abs+Intro, it is more difficult to use full paper (with Sentence Ratio of 1:75) as the source text for sentence selection. Combining all the abstracts (Abs) only covers less than a half of the unigrams in the statement and cannot provide enough information for further summarization. Thus, Abs+Intro can be seen as a balance to serve as the source text for RSG. It is also noted that Abs+Intro performs

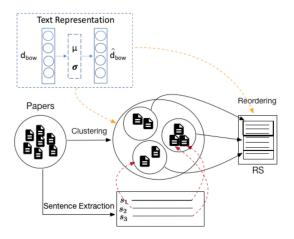


Figure 2: Overall Architecture of Our RSG Method.

poorly with respect to ROUGE-2, meaning that many ground-truth sentences do not directly come from these two parts. This conforms to our statistics: 15.2% of ground-truth sentences come from the abstracts, 25.3% from the Introduction sections and 59.5% from other sections. This means only using the content of Abstract and Introduction as source text also limits the upper bound of our extractive method. How to make full use of other sections will a future focus.

4 Our RSG Method

The overall architecture of our RSG method is shown in Figure 2. First, we adopt the neural topic model (NTM) to represent text based on which we cluster papers into different research directions, and select and order the sentences which can summarize the achievements.

4.1 Topic Representation of Text

A research statement is concisely organized by research directions each of which is composed of papers involving similar fine-grained topics. For example, papers in the direction of text generation may involve the topics like *seq2seq methods* or abstractive summarization. With such idea, we explore topic modeling methods and adopt the variational autoencoder based neural topic model (NTM) (Miao et al., 2017) to discover latent topics which are derived from word co-occurrence. Compared to previous Bayesian topic models such as LDA (Blei et al., 2003), NTM does not rely on much expertise involvement such as predefining many prior hyper-parameters, but provides parameterisable distributions which permit training by backpropagation.

We predefine K fine-grained latent topics and represent each document as a distribution over the K topics by NTM.

As in Figure 2, for each document with a bag of words d_{bow} as input, the neural topic model uses the neural perceptrons to separately encode it into two prior parameters μ and σ :

$$\mu = ReLu(W_1^T d_{bow}), \sigma = ReLu(W_2^T d_{bow})$$
(1)

where W_1 and $W_2 \in \mathbb{R}^{V \times H}$ represent the parameters of two different neural perceptrons, V is the vocabulary size and H is the dimension of the prior parameters. Similar to LDA, we assume each topic is represented as a distribution ϕ over words and each document in the corpus is represented as a Kdim topic mixture distribution θ . Following (Miao et al., 2017) we construct θ by Gaussian softmax:

$$z \sim N(\mu, \sigma^2), \theta = softmax(W_t^T z)$$
 (2)

where $W_t \in \mathbb{R}^{H \times K}$ is a linear transformation and z is sampled from normal distribution according to μ and σ^2 . The decoding process reconstructs the input as \hat{d}_{bow} by projecting the topic mixture distribution θ through topic-word distribution ϕ :

$$\hat{d}_{bow} = \phi^T \theta \tag{3}$$

Here, $\phi \in R^{K \times V}$ is a learnable parameter. For training, we apply VAE's loss function using reconstruction result and prior parameters according to (Miao et al., 2017). Finally, with NTM we can get a topic representation for each document.

4.2 Research Direction Determination by Clustering Papers

To automatically determine which research directions a researcher have made achievements in, we choose to cluster the papers based on their topic representations derived from NTM, with the assumption that documents in the same direction should share similar distributions over latent topics.

The number of research directions varies from researcher to researcher, and is usually proportional to the number of the published papers. Here we apply Affinity Propagation (AP) (Frey and Dueck, 2007), a non-parametric clustering algorithm, to cluster a researcher's papers. Unlike the widely used K-means clustering method, AP does not require a predefined number of clusters and thus the number of research directions can be determined automatically.

The AP approach is based on similarities between data points. We measure the similarity of two different documents by their topical distributions. Formally, for two documents d_1 and d_2 , with their corresponding topic representations θ_1 and θ_2 , we define their topical similarity as :

$$T_{sim}(d_1, d_2) = \theta_1^T \theta_2 \tag{4}$$

In this way, papers with similar topic distribution tend to belong to a same research direction.

4.3 Sentence Extraction and Statement Generation

Here, we adopt the state-of-the-art summarization method to extract important sentences and reorder them according to their research directions to compose of the final research statement. Specifically, we use the state-of-the-art extractive summarization method BERTSUM (Liu, 2019) which applies BERT (Devlin et al., 2018) to encode each sentence and calculate its salience score. Since such neural network-based summarization models are data-hungry and need thousands of documents and their summaries for training, direct training with our RSG dataset suffers from severe data sparsity problem. Thus, it is important to obtain a large summarization dataset, which is composed of scientific publications, for training. Fortunately, Collins et al. (2017) have recently released a dataset CSPub-Sum for scientific summarization, which is created by exploiting the existing resource ScienceDirect². Then, we use CSPubSum to train BERTSUM with the cross-entropy loss.

To extract important sentences which can reflect a researcher's main contributions, we regard the set of published papers as one whole document and segment it into sentences. Then, we apply the trained BERTSUM model to rank the salience of each sentence. With the salience scores, we apply the Maximum Marginal Relevance (MMR) method (Carbonell and Goldstein, 1998) to reduce redundancy while maintaining to include the most salient sentences into the statement.

After sentence selection, we organize the selected sentences into different research directions as illustrated in Algorithm 1. Here, we restore the sentence to its original paper and utilize the research direction of the paper as the research direction of the sentence. To reorder the sentences in each research direction, first, we gather sentences from the same paper and sort them by their appearing orders in the paper. Second, we randomly

²www.sciencedirect.com

Algorithm 1: Sentence reordering for a				
cluster				
Data: Input Cluster-Paper set $C = (P_1, P_2,)$; Paper-sentence set $P_i = (s_{i,1}, s_{i,2})$ contains selected sentences Result: Ordered sentence set R				
1 def Coherency(P_a, P_b): 2 \lfloor return $T_{sim}(P_a[-1], P_b[1]);$				
3 Sort sentences in every P_i by their orders in original document;				
4 Randomly select m_{th} set P_m in C; 5 Add all sentences in P_m to R;				
6 Del P_m in C ;				
7 while C not empty do				
8 Find $P_K \in C$ maximize Coherence (P_m, P_k) ;				
9 Add sentences in P_K to R ;				
$P_m = P_K;$				
11 Del P_k from C ;				

select one paper and sort its sentences as the first ones in this direction, as we think that a statement can start from summarizing any one paper. Next, we order the papers in this direction by greedily choosing the paper which has the maximum topical similarity with the last ordered paper. If one paper is ordered at an earlier position, its selected sentences will also appear at the earlier positions in the statement. At last, we compose all the ordered sentence sequences of all research directions into the final statement.

It is noted that we adopt the summarization technique in sentence extraction and then order the extracted sentences according to their research directions which are determined by document clustering method. An alternative method is to first extract important sentences and then cluster them. We do not adopt the alternative method because research directions should be determined by the content of papers, but not by sentences. Another alternative method is to extract important sentences for each direction respectively. This method is not adopted because our preliminary experiments show that the clustering error may be propagated to the extraction step and degrade the whole performance. Overall, our method is a practical solution to the RSG task at the limitation of our resources.

5 Experiments

5.1 Experiment Setup

For the neural topic model, we select a vocabulary list of 2,000 most frequent words after removing the stop words. We set the latent topic number to 100 and use Adam optimizer for training. For sentence extraction, we fine-tune BERTSUM on 'bert-base-uncased'. Using the crawler script for getting the CSPubSum corpus (Collins et al., 2017), we get 8,953 scientific publications for train-

	Paper#/statement		statement Len.			
	avg	max	min	avg	max	min
Evaluation	17.4	66	6	1912	6141	120
Test	21.4	127	5	2023	5731	536

Table 2: Statistics of RSG Data

ing BERTSUM³. Our RSG dataset is divided into 31 statements with the corresponding papers for validation and the rest 31 for test. In this work, we only use the text from the *Abstract* and *Intro-duction* parts of the papers to generate the research statements. Table 2 shows the data statistics.

5.2 Automatic Evaluation Metric

For a fair comparison, we set the length limit of the generated statement to 500 words as Sun et al. (2019) suggested that it is unfair to use ROUGE-F to evaluate summaries with different lengths. The metrics below are used to automatically compare our method with the baselines.

ROUGE. We follow the evaluation way of long text generation (Liu et al., 2018) and only apply ROUGE-L (Lin, 2004) to measure the informativeness of the generated statements.

BERT-S. We use $BERTSORE^4$ (Zhang et al., 2019) to evaluate semantic similarity of the generated statements with their references. XLNet (Yang et al., 2019) based BERTSORE⁵ is applied here.

Entity Recall (ER). We design a new metric ER to measure the overlap percentage of scientific terms that appear both in the reference and generated statements, as a good generated statement should share more common scientific terms with the reference. To extract scientific terms, we use the NER model Scibert⁶ (Beltagy et al., 2019), which is pretrained on scientific corpus and tuned on the NER dataset SciERC (Luan et al., 2018).

We use the AP method to determine the research directions. To evaluate its performance, we adopt the Davies-Bouldin Index (DBI): a commonly used clustering evaluation metric. A lower DBI value means that the model can better separate the clusters. That is, the papers being clustered into the same research direction are more similar and different directions are well separated.

³BERTSUM achieves outstanding performance as 0.47, 0.24 and 0.43 in ROUGE-1,2,L respectively on the CSPubSum test set of 149 publications after trained for approximately 30 minutes on a single NVIDIA 1080Ti

⁴https://github.com/Tiiiger/bert_score

⁵The default BERT based BERTSORE has the restriction of 512 words for the input length.

⁶https://github.com/allenai/scibert

Model	ROUGE-L	Bert-S	ER
ORACLE	52.67	72.17	15.4
Random	24.12	57.98	2.26
Multi-Lead	25.20	60.01	3.92
TextRank	25.39	60.12	3.47
LexRank	25.72	59.31	3.34
SUMO	25.32	59.61	4.15
Ours _{-MMR}	27.67	60.74	4.81
Ours	27.74	60.77	4.96

Table 3: Automatic Evaluation of Methods

5.3 Human Evaluation Metric

Since it is difficult to automatically evaluate text organization and language quality, we also manually measure the generated statements. Here we choose two metrics of content coverage and text coherence. Content coverage (CC) measures whether the research statement describes all the research directions discussed in the reference statement by providing concise and informative sentences. Text coherence (TC) mainly evaluates whether the research statement is well-organized in different directions and whether the text describing each research direction is coherent. Three volunteers with academic background in computer science score the statements from $1 \sim 10$ for each metric. The higher the score, the better the statement is.

5.4 Method Analysis

To evaluate our RSG method, we test each module by comparing with some representative baselines.

Summarizer Module

We first evaluate the summarizing module. Ours is our adopted summarizer which is trained on CSPub-Sum. textitORACLE greedily selects the the sentences that are most similar to the ground-truth statements, and can be seen as the upper bound of an extractive method for RSG. The **Random** method randomly selects some sentences from the papers as the statement. *Multi-Lead* picks out the lead sentences from each paper's abstract and combines them into a research statement. *TextRank* (Mihalcea and Tarau, 2004) and *LexRank* (Erkan and Radev, 2004) are two unsupervised extractive summarization methods which are based on sentence similarity and graph-based ranking algorithms.

SUMO is a recent supervised extractive summarization model, which induces a sentence-level tree structure for one document and predicts the root

	DBI
AP	0.4099
AP(tf-idf)	1.0905
AP(BERT)	1.1452
K-Means(K=2)	0.4325
K-Means(K=3)	0.4927
K-Means(K=4)	0.4867
K-Means(K=5)	0.5892

 Table 4: Comparison of clustering methods with the DBI metric

node as the summary based on the Transformer architecture (Liu et al., 2019). We also train *SUMO* on CSPubSum.

Table 3 shows the results of all methods with respect to ROUGE-L, BERT-S and ER. As we expect, *Random* performs the worst among all the methods. Especially, its low ER value implies its negligence of extracting important scientific terms. Unlike *Lead-3* which extracts the first 3 sentences and achieves a good performance on news summarization, the performance of *Multi-Lead* on RSG is mediocre, though much better than *Random*. This implies that abstracts contain more useful information than the other parts of papers, but the first sentences from abstracts usually talk about some general background and may cause redundancy when summarizing papers with similar topics.

We also observe that the supervised model *SUMO* performs almost on a par with the two unsupervised methods *TextRank* and *LexRank* with regard to ROUGE-L and BERT-S, but better on the ER metric. We infer that *SUMO* may benefit from supervision of CSPubSum which can help to capture more scientific terms, while *TextRank* and *LexRank* score sentences based on sentence similarity which do not distinguish between scientific and non-scientific terms. Our method unsurprisingly performs better than *SUMO*, showing the power of BERT in text representation. From the bottom block of Table 3, we can also find that MMR can improve the overall performance by penalizing redundancy.

Through model comparison, we can see that our method is an acceptable and practical solution to the RSG task, though its overall performance is still far from *ORACLE* and can be further improved.

Clustering Module

We also perform extra evaluations on our clustering module. As the AP clustering method automati-

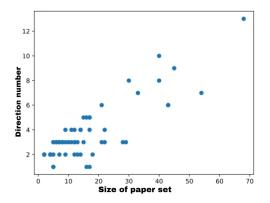


Figure 3: Statistics of research directions by AP clustering method

Model	CC	TC
Abs-Comb	6.17	4.83
Ours	6.08	5.92
w/o reordering	6.08	4.92
+w/o clustering	5.92	4.50

Table 5: Human evaluation on sentence clustering and reordering

cally determine the number of research directions for each researcher, we show the statistics of research directions as in Figure 3. We can see that the researcher with more papers tends to be involved in more research directions and most researchers have less than 6 directions. We use the DBI metric to compare the performance of some typical clustering methods to verify the effectiveness of choosing AP clustering with topical similarity (AP). AP(tfidf) and AP(BERT) uses tf-idf and BERT (without fine-tuning) representations for similarity computation respectively. K-Means methods with different K values are also used for comparison. From Table 4, we can find that K-Means tends to keep the cluster number between 2 and 4, which is consistent with the clustering results by AP. AP with topical similarity achieves the best performance, indicating that it is effective to automatically determine the cluster number and topical representation is suitable to similarity measurement in our task.

Further, we conduct human evaluation to measure the effects of the clustering and reordering modules. The results are shown in Table 5, A strong baseline is named **Abs-Comb** which combines all the corresponding abstracts into a research statement. For the fairness of comparison, we use our model to extract sentences until we have the same number of sentences as **Abs-Comb**. w/o




Figure 4: Case study of research statement generation

reordering only removes the sentence reordering process which orders sentences from different papers and +w/o clustering further removes the clustering module. Concerning the metric of content coverage (CC), all the models perform nearly the same. Abs-Comb can cover a little more content than our method while sacrificing text coherence(TC). For example, similar sentences may appear several times in the results of **Abs-Comb**. We can also see that text coherence has dropped considerably from 5.92 to 4.92 without reordering. Without clustering, the performance continues to decline from 6.08 to 5.92 in CC and from 4.92 to 4.50 in TC, meaning that clustering is helpful to organizing the sentences. It is interesting that +w/o clustering does not reduce the selected sentences but makes a worse impression in content coverage compared to the results with clustering.

5.5 Case Study

We illustrate two intuitive examples to show the performance of our RSG method. Figure 4 displays a part of the system generated statement as well as the corresponding human statement. The human statement contains three sentences summarized from three papers with two contributions which are highlighted by different colors. We can observe that our model has selected three sentences which can cover the contributions included in the human statement. That is, our extractive method can well pick out the researchers' contributions from the papers. Meanwhile, our method is limited to losing some content generalized by the researchers (e.g., the first sentence in the human statement).

Figure 5 shows an example of two sentence sequences before and after text reordering which in-




Figure 5: Case study of text reordering.

volves the research direction of *PCA*. The first sentence s_{-1} , which is the last sentence of the paper P_1 , describes the disadvantages of *convex techniques*. Without reordering, this sentence is randomly succeeded by the first sentence of paper P_2 which discusses application in *convex techniques* given the topical similarity of the two sentences is 0.17. After reordering, $[P_1,s_{-1}]$ is right before the first sentence of paper P_3 which talks about a method that the author proposed to solve the disadvantages of *convex techniques*. This example shows that text reordering based on topical similarity can well improve the text coherence.

6 Related Work

Research statement generation is closely related to MDS techniques and should also care for the characteristics of scientific publications.

6.1 Multi-Document Summarization

MDS is pioneered by the work of (McKeown and Radev, 1999) and other early notable work includes (McKeown et al., 1999; Radev et al., 2004). For a long time, the mainstream MDS methods have been extraction based ones (Wan et al., 2007; Cao et al., 2015; Peyrard and Eckle-Kohler, 2017) which produce a summary by directly selecting a number of important sentences from multiple input documents. Usually, these models are composed of the two steps of sentence scoring and sentence ordering which are based on various kinds of machine learning techniques. Redundancy is one of the major problems in MDS and a well-known method for this problem is Maximal Marginal Relevance (Carbonell and Goldstein, 1998) and also recent DPP based methods (Kulesza and Taskar, 2011; Cho et al., 2019). With the development of sequenceto-sequence neural networks, some studies have attempted abstractive methods on MDS (Zhang et al., 2018; Lebanoff et al., 2018) and a large

news dataset Multi-News (Fabbri et al., 2019) has been proposed. New MDS tasks like generating Wikipedia pages (Liu et al., 2018; Liu and Lapata, 2019; Li et al., 2020) and unsupervised abstractive MDS (Chu and Liu, 2018; Bražinskas et al., 2019) also attract much attention.

6.2 Scientific Summarization

There are two types of summarization tasks for scientific publications: article abstract generation and citation-based summarization (Cohan and Goharian, 2017). Article abstract generation aims to generate a summary for the article which may be better than the original abstract (Elkiss et al., 2008). Recently, some large dataset like CSPubSum (Collins et al., 2017), PubMed and arxiv (Cohan et al., 2018) for scientific publication summarization have build scientific publication summarization. The citationbased summarization method aims to summarize the content of a set of citations to a referenced article (Qazvinian and Radev, 2008; Qazvinian et al., 2013). How to make use of citation to supplement the statement will be our future consideration.

7 Conclusion and Future Work

In this paper, we propose the research statement generation (RSG) task which aims to summarize one's research achievements and help prepare a formal research statement. For the RSG task, we propose a feasible method which uses topic modeling and AP clustering method to determine research directions and BERT-based summarization method to extract salient sentences. Our method is a first attempt on the RSG task and expects to inspire more efficient methods for reducing the efforts of writing a research statement.

In future work, we will conduct further research in two aspects. First, we will explore abstractive methods to further improve RSG performance. Second, we will introduce more evidence about a researcher's contributions such as personal information and citations.

Acknowledgements

References

- Iz Beltagy, Kyle Lo, and Arman Cohan. 2019. Scibert: A pretrained language model for scientific text. In *Proceedings of the 2019 Conference on Empirical Methods in Natural Language Processing and the 9th International Joint Conference on Natural Language Processing (EMNLP-IJCNLP)*, pages 3606–3611.
- David M Blei, Andrew Y Ng, and Michael I Jordan. 2003. Latent dirichlet allocation. *Journal of machine Learning research*, 3(Jan):993–1022.
- Arthur Bražinskas, Mirella Lapata, and Ivan Titov. 2019. Unsupervised multi-document opinion summarization as copycat-review generation. *arXiv preprint arXiv:1911.02247*.
- Ziqiang Cao, Furu Wei, Li Dong, Sujian Li, and Ming Zhou. 2015. Ranking with recursive neural networks and its application to multi-document summarization. In *Twenty-ninth AAAI conference on artificial intelligence*.
- Jaime G Carbonell and Jade Goldstein. 1998. The use of mmr and diversity-based reranking for reodering documents and producing summaries.
- Sangwoo Cho, Logan Lebanoff, Hassan Foroosh, and Fei Liu. 2019. Improving the similarity measure of determinantal point processes for extractive multi-document summarization. *arXiv preprint arXiv:1906.00072*.
- Eric Chu and Peter J Liu. 2018. Meansum: a neural model for unsupervised multi-document abstractive summarization. *arXiv preprint arXiv:1810.05739*.
- Arman Cohan, Franck Dernoncourt, Doo Soon Kim, Trung Bui, Seokhwan Kim, Walter Chang, and Nazli Goharian. 2018. A discourseaware attention model for abstractive summarization of long documents. arXiv preprint arXiv:1804.05685.
- Arman Cohan and Nazli Goharian. 2017. Scientific article summarization using citation-context and article's discourse structure. *arXiv preprint arXiv:1704.06619*.

- Ed Collins, Isabelle Augenstein, and Sebastian Riedel. 2017. A supervised approach to extractive summarisation of scientific papers. *arXiv preprint arXiv:1706.03946*.
- Hoa Trang Dang and Karolina Owczarzak. 2008. Overview of the tac 2008 update summarization task. In *TAC*.
- Hoa Trang Dang and Karolina Owczarzak. 2009. Overview of the tac 2009 summarization track. In *proceedings of the Text Analysis Conference*.
- Jacob Devlin, Ming-Wei Chang, Kenton Lee, and Kristina Toutanova. 2018. Bert: Pre-training of deep bidirectional transformers for language understanding. arXiv preprint arXiv:1810.04805.
- Aaron Elkiss, Siwei Shen, Anthony Fader, Güneş Erkan, David States, and Dragomir Radev. 2008.
 Blind men and elephants: What do citation summaries tell us about a research article? *Journal* of the American Society for Information Science and Technology, 59(1):51–62.
- Günes Erkan and Dragomir R Radev. 2004. Lexrank: Graph-based lexical centrality as salience in text summarization. *Journal of artificial intelligence research*, 22:457–479.
- Alexander R Fabbri, Irene Li, Tianwei She, Suyi Li, and Dragomir R Radev. 2019. Multi-news: a large-scale multi-document summarization dataset and abstractive hierarchical model. *arXiv* preprint arXiv:1906.01749.
- Brendan J Frey and Delbert Dueck. 2007. Clustering by passing messages between data points. *science*, 315(5814):972–976.
- Virendra Kumar Gupta and Tanveer J Siddiqui. 2012. Multi-document summarization using sentence clustering. In 2012 4th International Conference on Intelligent Human Computer Interaction (IHCI), pages 1–5. IEEE.
- TD Hoa. 2006. Overview of duc 2006. In Document Understanding Conference.
- Alex Kulesza and Ben Taskar. 2011. Learning determinantal point processes.
- Logan Lebanoff, Kaiqiang Song, and Fei Liu. 2018. Adapting the neural encoder-decoder framework from single to multi-document summarization. *arXiv preprint arXiv:1808.06218*.

- Wei Li, Xinyan Xiao, Jiachen Liu, Hua Wu, Haifeng Wang, and Junping Du. 2020. Leveraging graph to improve abstractive multidocument summarization. *arXiv preprint arXiv:2005.10043*.
- Chin-Yew Lin. 2004. Rouge: A package for automatic evaluation of summaries. In *Text summarization branches out*, pages 74–81.
- Peter J Liu, Mohammad Saleh, Etienne Pot, Ben Goodrich, Ryan Sepassi, Lukasz Kaiser, and Noam Shazeer. 2018. Generating wikipedia by summarizing long sequences. *arXiv preprint arXiv:1801.10198*.
- Yang Liu. 2019. Fine-tune bert for extractive summarization. *arXiv preprint arXiv:1903.10318*.
- Yang Liu and Mirella Lapata. 2019. Hierarchical transformers for multi-document summarization. *arXiv preprint arXiv:1905.13164*.
- Yang Liu, Ivan Titov, and Mirella Lapata. 2019. Single document summarization as tree induction. In Proceedings of the 2019 Conference of the North American Chapter of the Association for Computational Linguistics: Human Language Technologies, Volume 1 (Long and Short Papers), pages 1745–1755.
- Yi Luan, Luheng He, Mari Ostendorf, and Hannaneh Hajishirzi. 2018. Multi-task identification of entities, relations, and coreference for scientific knowledge graph construction. *arXiv preprint arXiv:1808.09602*.
- Kathleen McKeown, Judith L Klavans, Vasileios Hatzivassiloglou, Regina Barzilay, and Eleazar Eskin. 1999. Towards multidocument summarization by reformulation: Progress and prospects.
- Kathleen McKeown and Dragomir R Radev. 1999. Generating summaries of multiple news articles. *Advances in automatic text summarization*, pages 381–389.
- Yishu Miao, Edward Grefenstette, and Phil Blunsom. 2017. Discovering discrete latent topics with neural variational inference. In *Proceedings* of the 34th International Conference on Machine Learning-Volume 70, pages 2410–2419. JMLR. org.

- Rada Mihalcea and Paul Tarau. 2004. Textrank: Bringing order into text. In *Proceedings of the* 2004 conference on empirical methods in natural language processing.
- Maxime Peyrard and Judith Eckle-Kohler. 2017. Supervised learning of automatic pyramid for optimization-based multi-document summarization. In *Proceedings of the 55th Annual Meeting of the Association for Computational Linguistics* (Volume 1: Long Papers), pages 1084–1094.
- Vahed Qazvinian and Dragomir R Radev. 2008. Scientific paper summarization using citation summary networks. In *Proceedings of the* 22nd International Conference on Computational Linguistics-Volume 1, pages 689–696. Association for Computational Linguistics.
- Vahed Qazvinian, Dragomir R Radev, Saif M Mohammad, Bonnie Dorr, David Zajic, Michael Whidby, and Taesun Moon. 2013. Generating extractive summaries of scientific paradigms. *Journal of Artificial Intelligence Research*, 46:165– 201.
- Dragomir R Radev, Hongyan Jing, Małgorzata Styś, and Daniel Tam. 2004. Centroid-based summarization of multiple documents. *Information Processing & Management*, 40(6):919–938.
- Simeng Sun, Ori Shapira, Ido Dagan, and Ani Nenkova. 2019. How to compare summarizers without target length? pitfalls, solutions and re-examination of the neural summarization literature. In *Proceedings of the Workshop on Methods for Optimizing and Evaluating Neural Language Generation*, pages 21–29.
- Dominika Tkaczyk, Paweł Szostek, Mateusz Fedoryszak, Piotr Jan Dendek, and Łukasz Bolikowski. 2015. Cermine: automatic extraction of structured metadata from scientific literature. *International Journal on Document Analysis and Recognition (IJDAR)*, 18(4):317–335.
- Rakesh M. Verma and Daniel Lee. 2017. Extractive summarization: Limits, compression, generalized model and heuristics. *CoRR*, abs/1704.05550.
- Xiaojun Wan, Jianwu Yang, and Jianguo Xiao. 2007. Manifold-ranking based topic-focused multi-document summarization. In *IJCAI*, volume 7, pages 2903–2908.

- Zhilin Yang, Zihang Dai, Yiming Yang, Jaime Carbonell, Russ R Salakhutdinov, and Quoc V Le. 2019. Xlnet: Generalized autoregressive pretraining for language understanding. In Advances in neural information processing systems, pages 5754–5764.
- Michihiro Yasunaga, Rui Zhang, Kshitijh Meelu, Ayush Pareek, Krishnan Srinivasan, and Dragomir Radev. 2017. Graph-based neural multi-document summarization. *arXiv preprint arXiv:1706.06681*.
- Jianmin Zhang, Jiwei Tan, and Xiaojun Wan. 2018. Towards a neural network approach to abstractive multi-document summarization. *arXiv preprint arXiv:1804.09010*.
- Tianyi Zhang, Varsha Kishore, Felix Wu, Kilian Q Weinberger, and Yoav Artzi. 2019. Bertscore: Evaluating text generation with bert. arXiv preprint arXiv:1904.09675.

A Example Appendix

This is an appendix.