Learning deep autoregressive models for hierarchical data

Carl R. Andersson * Niklas Wahlström * Thomas B. Schön *

* Department of information technology, Uppsala University, Sweden, (email: carl.andersson;niklas.wahlstrom;thomas.schon@it.uu.se)

Please cite this version:

Carl R. Andersson, Niklas Wahlström, Thomas B. Schön. Learning deep autoregressive models for hierarchical data. In *Proceedings of 19th IFAC Symposium on System Identification (SYSID)*, Padova, Italy (online), 2021.

@inproceedings{CarlAndersson2021,

author	=	{Carl R. Andersson and Niklas Wahlstr\"{o}m and Thomas Bo Sch\"{o}n},
title	=	{Learning deep autoregressive models for hierarchical data},
booktitle	=	{Proceedings of 19th IFAC Symposium on System Identification (SYSID)},
address	=	{Padova, Italy (online)},
year	=	{2021}
1		

Abstract: We propose a model for hierarchical structured data as an extension to the stochastic temporal convolutional network. The proposed model combines an autoregressive model with a hierarchical variational autoencoder and downsampling to achieve superior computational complexity. We evaluate the proposed model on two different types of sequential data: speech and handwritten text. The results are promising with the proposed model achieving state-of-the-art performance.

Learning deep autoregressive models for hierarchical data

Carl R. Andersson * Niklas Wahlström * Thomas B. Schön *

* Department of information technology, Uppsala University, Sweden, (email: carl.andersson;niklas.wahlstrom;thomas.schon@it.uu.se)

Abstract: We propose a model for hierarchical structured data as an extension to the stochastic temporal convolutional network. The proposed model combines an autoregressive model with a hierarchical variational autoencoder and downsampling to achieve superior computational complexity. We evaluate the proposed model on two different types of sequential data: speech and handwritten text. The results are promising with the proposed model achieving state-of-the-art performance.

Keywords: Deep learning, variational autoencoders, nonlinear systems

1. INTRODUCTION

System identification and sequence modeling with deep learning are two different research areas that essentially solve the same problem, to model a sequence, $y_{1:T}$, for predictive purposes. Even though the methods are very similar there are differences when it comes to what kind of data the method typically is applied to. Whereas system identification traditionally has focused on systems with relatively short memory and small datasets (e.g. systems on the nonlinear benchmark website (Schoukens, 2020)), deep learning has focused on the opposite, i.e. systems with long memory and larger datasets (e.g. text modeling). This dichotomy is not a product of any fundamental difference in methodology, but rather an effect of the rapid advancement in computational power that has accompanied the advancements in deep learning.

Neural networks are by no means new to the system identification community, they have in fact a rather rich history (Sjöberg et al., 1995). What deep learning brought with it was instead a new paradigm of model design and implicit regularization. Whereas the system identification community typically view neural networks as black box function approximators, the deep learning community instead augment how these black box models are built up and adapt them to the data, e.g. long-short term memory (LSTM) models (Hochreiter and Urgen Schmidhuber, 1997), convolutional neural networks (CNN) (Krizhevsky et al., 2012) and temporal convolutional networks (TCN). A very prominent example of the connection between model and data structure is indeed deep CNNs applied to images, where the model mirrors the hierarchical composition of natural images and locality of low-level features (LeCun et al., 2015) while highlevel features are represented in a downsampled image. Such hierarchical composition can also be seen in many sequential datasets, e.g. language modeling, handwritten text modeling (see Figure 1a), human motion tracking or other systems of (hierarchical) switching nature where the high-level features

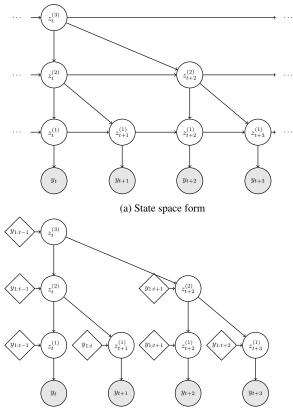
yesterday called on 11. M	om hosulo hu mibres. Me
forward proved too much f	we com of franch enough
something the question h	worden had winsdob WSa
synchronously and Then liker	nktyjlionarn owitherntr
perfect stone flower +	leaging the shierth agrig-
Jean-Luc Godard's disappoints	(- leareril aromas aussile
(a) Dataset samples	(b) Generated samples

Fig. 1. An illustration of samples from the dataset and generated samples from our model for the IAM-OnDB dataset (Liwicki and Bunke, 2005).

evolve at a slower pace than low-level features (Chung et al., 2016; Koutník et al., 2014).

In the light of this we propose a sequential hierarchical latent variable model, represented in Figure 2a, that focus on modeling multiscale hierarchically structured sequential data. This can seen as an extension the Stochastic TCN (Aksan and Hilliges, 2019) which also uses a sequential hierarchical latent variable model although without the multiscale property. The latent variables $z = \{z_{1:T}^{(l)}\}$ are structured sequentially with hierarchical layers, where layer l is downsampled with a factor $S^{(l)}$. To facilitate training we propose to relax the state space formulation similarly to Aksan and Hilliges (2019). see Figure 2b. With this we get a deep sequential model that exploits the hierarchical nature of the data similarly to how a deep convolutional network exploits the nature of images. We realize the model using a combination of a Wavenet model (Van Den Oord et al., 2016) for the sequential component with a hierarchical variational autoencoder (Rezende et al., 2014; Kingma and Welling, 2014) for the latent variables. We employ the proposed model on two different datasets and show that by including the prior information of the hierarchical nature of the data we can improve the model in terms of both parameter effectiveness and computational complexity.

^{*} This research was financially supported by the projects *Learning flexible* models for nonlinear dynamics (contract number: 2017-03807) by the Swedish Research Council, by Al4Research at Uppsala University and by Kjell och Märta Beijer Foundation.



(b) Autoregressive form

Fig. 2. Two versions of a hierarchical generative model for sequential data, y, on state space form (top) and autoregressive form (bottom), with latent variables, z. $z^{(2)}$ updates only every other timestep and $z^{(3)}$ updates only every forth.

2. BACKGROUND

In this section we will introduce and give some background on the components needed to realize the proposed model.

2.1 Temporal convolutional network

The temporal Convolutional Network (TCN) is a type of nonlinear autoregressive (NARX) model that makes use of a deep autoregressive neural network model. Bai et al. (2018) observe that these autoregressive models are easier to train, less sensitive to hyperparameter selection and in many circumstances achieves superior results, compared to deterministic state space models, i.e. LSTMs and RNNs. This can partly be explained by the efficient implementation, both computationally and parameterwise, of the autoregressive neural networks here realized with convolutions.

The depth of the TCN is achieved by stacking multiple affine transformations intertwined with activation functions. Each affine transformation/activation function pair can be expressed with

$$h_t = \phi(x_{t-k:t-1}),\tag{1}$$

where ϕ combines an affine transformation and a nonlinear activation function of the regression vector, $x_{t-k:t-1}$. The notation $x_{i:j}$ denotes the sequence of x from i to j. An alternative formulation of this is to view the entire $h_{1:T}$ as a convolution between ϕ and the input $x_{1:T}$. The width of this convolution filter, k, corresponds to the so called the *receptive field* of the convolution. We use the notation

$$h_{1:\mathrm{T}} = f(\mathrm{Conv}(x_{1:\mathrm{T}})),\tag{2}$$

where Conv stands for the affine transformation and f is an activation function.

The dilated convolution (Van Den Oord et al., 2016) is an option to the convolution that sets some of the parameters in the affine transformation to zero. With a dilation rate μ only every μ :th element in the affine transformation is nonzero. By convention k denotes the number of effective parameters in this transformation. Thus, this increase the receptive field of the filter to $k\mu$. By stacking several dilated convolutions with exponentially increasing dilation rate it is possible to produce a model with exponentially long memory (exponentially large respective field) with a linear increase in the number of parameters (Yu and Koltun, 2016). The parameters of the affine transformation are the parameters.

2.2 Wavenet

One of the most prominent TCNs is Wavenet (Van Den Oord et al., 2016). Wavenet is built up of stacked so-called Wavenet blocks, where each block consists of a residual connection and an identity connection (inspired by ResNet (He et al., 2016)). Each residual connection in turn consists of a sequence of: a dilated convolution, a gate-like activation function, and a final 1×1 convolution. An 1×1 convolution is a type of convolution that only operates locally (the filter has size 1). The Wavenet block can be summarized as

WavenetBlock $(x_{1:T}) = x_{1:T} +$

$$\operatorname{Conv}_{1\times 1}(\operatorname{tanh}(\operatorname{Conv}(x_{1:\mathrm{T}})) \odot \sigma(\operatorname{Conv}(x_{1:\mathrm{T}}))), \quad (3)$$

where \odot denotes element-wise multiplication and σ denotes the sigmoid activation function.

When merging two data sequences with the Wavenet model Van Den Oord et al. (2016) proposed to consider one of the sequences as the main sequence $(x_{1:T})$ and the other as a conditional sequence $(c_{1:T})$. The two sequences are concatenated (in feature space) forming a new stream and this is used as input to the residual network. The identity connection only passes $x_{1:T}$ forward. Thus, a conditional Wavenet block can be written as,

$$\operatorname{Conv}_{1\times 1}(\operatorname{tanh}(\operatorname{Conv}([x_{1:\mathrm{T}}, c_{1:\mathrm{T}}])) \odot \sigma(\operatorname{Conv}([x_{1:\mathrm{T}}, c_{1:\mathrm{T}}]))),$$
(4)

where $[\cdot]$ denotes concatenation in the feature dimension. When stacking several such blocks together, all blocks share the same conditioning sequence. Lai et al. (2018) with Stochastic Wavenet and later Aksan and Hilliges (2019) extended these models to also include latent variables similar to the proposed model.

2.3 Variational autoencoder

A common approach for latent variables in deep learning is to use variational autoencoders (VAE) (Rezende et al., 2014; Kingma and Welling, 2014). This section aims to introduce the notation we use in this paper and for a more in depth and pedagogical description of the VAE see Kingma and Welling (2019). The idea of a VAE is to model the distribution of y with a generative model as

$$p(y) = \mathbb{E}\left[p(y \mid z)p(z)\right],\tag{5}$$

with

$$p(y \mid z) = \mathcal{N}(y \mid \mu_y(z), \Sigma_y(z)),$$

$$p(z) = \mathcal{N}(z \mid 0, \mathbf{I}),$$

where $\mu_y(z)$ and $\Sigma_y(z)$ are modeled as neural networks.

In the VAE setting the expectation in (5) is estimated with Monte Carlo samples and (amortized) variational inference. The variational inference is done by introducing a parameterized approximate posterior distribution, q,

$$q(z) = \mathcal{N}(z \,|\, \mu_q(y), \Sigma_q(y)),$$

where $\mu_q(y)$ and $\Sigma_q(y)$ are also modeled as neural networks. It is also possible to condition the VAE on some arbitrary data, c, in which case the prior is similarly expressed with neural networks,

$$p(z \mid c) = \mathcal{N}(z \mid \mu_p(c), \Sigma_p(c)).$$
(6)

The approximate posterior q(z) and the generative distribution will then also depend on c.

Using this approximate posterior and Jensen's inequality, we can bound the log-likelihood from below. This gives us the evidence lower bound (ELBO)

 $\mathcal{L}_{\text{ELBO}}(y;\theta) = \mathbb{E}_q \left[\log p(y \mid z) \right] - D_{\text{KL}} \left(q(z) \mid \mid p(z) \right), \quad (7)$ where D_{KL} denotes the Kullback-Lieber divergence and θ are the parameters of both the approximative posterior and the generative model. The expectation here is evaluated with respect to q and it is most commonly approximated with a single Monte Carlo sample. The ELBO objective is used to update both the parameters of the generative model and the approximate posterior.

The variational RNN (VRNN) (Chung et al., 2015), stochastic RNN (SRNN) (Fraccaro et al., 2016) and STORN (Bayer and Osendorfer, 2014) are all examples of VAEs that have been adapted to sequential data. The core of these models is an RNN which is extended with a latent variable. These models require a backward flow for inference which is implemented by an RNN running backwards in time.

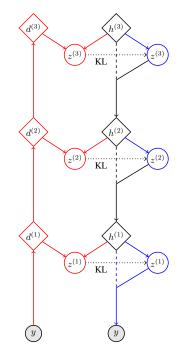
2.4 Hierarchical variational autoencoders

A hierarchical variational autoencoder extends the VAE by introducing hierarchically stacked latent variables, $\{z^{(l)}\}_{l=1}^{L}$, in L layers. The use of stacked latent variables was proposed along with the original variational autoencoder, though with small improvements compared to the single layer VAE. The hierarchical models were later improved by Sønderby et al. (2016) with the so called ladder VAE, where the approximate posterior is linked to the generative distribution (see Figure 3a). This idea has since then proved to be fertile ground for numerous other architectures, e.g. ResNet VAE (Kingma et al., 2016), BIVA (Maaløe et al., 2019) and NVAE (Vahdat and Kautz, 2020).

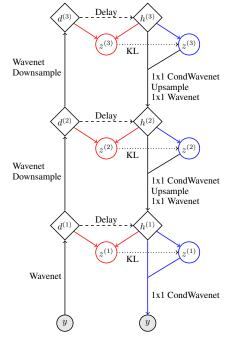
The approximate posterior's dependence on y is implemented by extracting a bottom-up hierarchy of features, $d^{(l)}$, where each successive layer of features depends on the previous layer, $d^{(l-1)}$. The link between the generative and the approximate posterior distribution has proven to be essential for efficient training of these models. Although, the implementation details for this link varies it can represented as Figure 3a in that the posterior also depends on the extracted features $h^{(l)}$ from the generative model. The parameters of the approximate posterior are optimized jointly with the parameters of the generative model.

3. MODEL

In our model we combine temporal convolutional networks and striding as building blocks to instantiate Figure 2b. We combine



(a) Hierarchical VAE. The vertical dashed line was not present in the original ladder VAE (Sønderby et al., 2016) but it was used in the ResNet VAE (Kingma et al., 2016).



(b) The proposed model, the horizontal dashed line enables the useful autoregressive relationship.

Fig. 3. Approximative posterior model, generative model and common features for hierarchical VAEs (a) and our model (b). The dotted line encodes the KL divergence between the prior distribution and the approximate posterior. Note that during likelihood evaluation $z^{(l)}$ is sampled from the posterior.

this with a hierarchical VAE where we condition the latent states on the previously observed data in an autoregressive fashion, as visualized in Figure 4a. Analogously to the hierarchical VAE, the model can roughly be split into to a bottom-up (from data to more abstract features) and a top-down (from abstract features to predictions) network (Maaløe et al., 2019). The autoregressive features will also be used as features for the approximate posterior, inspired by the work of Aksan and Hilliges (2019) which this work extends.

The bottom-up network produces a set of features that is divided into hierarchical layers. This network also downsamples the signal in between every layer to capture the multiscale property of the model. To avoid excessive cluttering we use the notation $d^{(l)} = d_{1:S^{(l)}:T}^{(l)}$ to denote the bottom-up features which have been downsampled by a total factor of $S^{(l)}$. The downsample is implemented inside the first WavenetBlock function where the residual connection simply uses strided convolutions and the identity connection use the average. We use superscript D to denote Wavenet with downsampling.

$$d^{(1)} = \text{Wavenet}(y), \tag{8a}$$

$$d^{(l)} = \text{Wavenet}^{\mathsf{D}}(d^{(l-1)}), \qquad l \neq 1.$$
 (8b)

The features of the top-down network, $h^{(l)} = h_{1:S^{(l)}:T}^{(l)}$, follows the hierarchical VAE with an additional conditioning and upsampling. The conditioning is performed by concatenating the output from the previous hierarchical layer, which we denote $g^{(l)} = g_{1:S^{(l)}:T}^{(l)}$, with the delayed features of the bottom-up network, followed by a 1×1 convolution

$$h^{(l)} = \text{Wavenet}_{1 \times 1}([g^{(l)}, \text{Delay}(d^{(l)})]), \qquad l \neq L, \quad (9a)$$

$$h^{(L)} = Wavenet_{1 \times 1}(Delay(d^{(L)})),$$
(9b)

where $[\cdot]$ denotes concatenation in feature domain. The Delay function delays $d^{(L)}$ one step at the current downsample level and prepends zeros, i.e.

$$Delay(d_{1:S:T}) = [0, d_{1:S:T-S}],$$
(10)

here the concatenation is done in time domain. Finally Wavenet_{1×1} denotes a Wavenet where all the dilated convolutions are replaced with 1×1 convolutions.

The prior distribution for the latent variable is given by

$$p(z^{(l)} \mid h^{(l)}) = \mathcal{N}\left(z^{(l)} \middle| \begin{array}{l} \mu = \operatorname{Conv}_{1 \times 1}(h^{(l)}), \\ \Sigma = \operatorname{diag}(\operatorname{softplus}(\operatorname{Conv}_{1 \times 1}(h^{(l)}))^2) \end{array}\right), \quad (11)$$

Finally, the output of the top-down layer is calculated as,

$$g^{(0)} = \text{CondWavenet}_{1 \times 1}(h^{(1)}, z^{(1)}), \qquad (12a)$$
$$u^{(l-1)} = \text{CondWavenet}^{U}(h^{(l)}, z^{(l)}), \quad l \neq 1 \qquad (12b)$$

$$g^{(l-1)} = \text{CondWavenet}_{1 \times 1}^{\mathsf{D}}(h^{(l)}, z^{(l)}), \ l \neq 1,$$
(12b)

thus, the latent variables are used as a conditioning sequence in the Wavenet. The Upsampling here, CondWavenet^U, is similar to the downsample made as a part of the Wavenet. The identity connection is hear upsampled with nearest neighbor and the residual with strided transpose convolutions. The predictive distribution is chosen as $p(y | \text{Conv}_{1 \times 1}(g^{(0)}))$. The shape of the predictive distribution is chosen with respect to the problem – Gaussian for real valued data and Bernoulli for binary data or mixtures thereof.

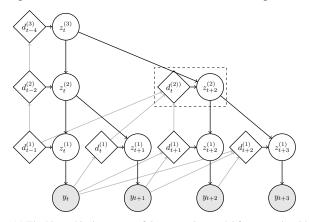
The approximate posterior is expressed using the previously defined features $d^{\left(l\right)}$ and $h^{\left(l\right)}$ as

$$q(z^{(l)}) = \mathcal{N}\left(z^{(l)}\Big|_{\Sigma = \text{diag}(\text{softplus}(\text{Conv}_{1 \times 1}([h^{(l)}, d^{(l)}])^2))\right).$$
(13)

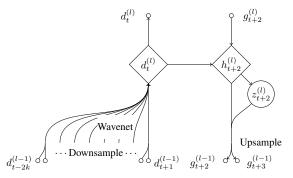
We do not calculate q as a combination of p and another normal distribution, as advocated by Sønderby et al. (2016) and Aksan and Hilliges (2019). Instead q is parameterized independently of the common features, similar to Kingma et al. (2016).

Figures 4a and 4b visualize the model in an alternative fashion compared to Figure 3b. Figure 4a resolves the temporal dimension and Figure 4b visualizes a hierarchical layer locally in time. The parameters of this model (both the generative model and the approximate posterior) are the parameters for the Wavenets, the Convolutional layers, the Upsample layers and the Downsample layers.

Although the stochastic TCN (STCN) (Aksan and Hilliges, 2019) is very related to our model, there are some distinctions. We generalize the STCN with the hierarchical VAE in favor of the Ladder VAE and also extend it by incorporating multiple timescales. Aksan and Hilliges (2019) argue that their model expresses multiple timescales but we disagree since it is missing the downsampling and upsampling steps. Indeed, the deeper features of the STCN gathers information from a larger receptive field. However, these features do only affect the current time step and are not shared between different timesteps.



(a) The hierarchical structure of the generative model for a sample with four timesteps. This structure repeats to the right for longer sequences. The gray arrows corresponds to the bottom-up paths. Note that the ds are delayed with $S^{(l)}$.



(b) A close-up of the dashed square in Figure 4a for the generative model. Here r is the receptive field of the Wavenet model. In this instance $S^{(l)} = 2$.

Fig. 4. An alternative description of the generative part of the model in Figure 3b where the temporal dimension is explicitly shown.

4. EXPERIMENTS

We conduct experiments on two hierarchically structured sequential datasets, raw waveform speech (Blizzard) and handwritten text (IAM-OnDB). For all experiments we use linear free bits (see Appendix A) and the Adam optimizer with an exponentially decaying learning rate of $5 \cdot 10^{-4}$. For free bits we used a scheme to smoothly decay the threshold of free bits exponentially over the course of training at a rate of halving the threshold every 300 000 iterations. We train for 100 epochs and do not see any tendencies of overfitting on the training data. Finally, each bottom-up Wavenet consists of four Wavenet blocks and each top-down constsits of two Wavenet blocks. The number of Wavenet blocks are thus the same in the bottom-up and the top-down networks. For exact hyperparameter settings and additional implementation details we refer to the appendix and code ¹.

Blizzard is a raw waveform speech dataset that originates from the 2013 Blizzard challenge (Karaiskos and Vasilis, 2013). The raw signal is split into 0.5 second (8 000 samples) long sequences. We experiment by dividing these sequences into frames of 200 samples down to 2 to really enable the long memory requirements and hierarchical decomposition of the data. Previous research on this dataset used frames of 200 samples. Additionally, we remove some artifacts from the mp3 decoding that appear before and after every sequence. The remaining preprocessing is performed according to Aksan and Hilliges (2019).

The smaller framesize increases the computational complexity of the model compared to that of the STCN if we were to use the same number of filters. We compensate for this by decreasing the number of filters in our model for layers with small l compared to those of the STCN. This way the computational complexity is approximately the same for the all of proposed models as for the (moderate) STCN, while at the same time using significantly fewer parameters. In the case of frame width of 200 we keep all the filters the same size which to be comparable with STCN.

The ELBO evaluated on test data for the Blizzard dataset is presented in Table 1. Our model without striding is essentially a reimplementation of STCN using the model setup described in this paper. As a control experiment we also report the result with our model without the stochastic latent variables (i.e. only deterministic autoregressive). However, this control showed instabilities and eventually diverged so we report the best fit we got before it diverged. This divergence might be an indication that the latent variables are somehow regularizing the model. In Table 2 we also report the amount of information that is used in the KL-term for the different layers. Results show that KL units on all levels are being used.

IAM-OnDB (Liwicki and Bunke, 2005) is a handwritten text dataset where every sample consists of the pen position (\mathbb{R}^2) and a binary variable indicating whether the pen was lifted after this position or not. We use the same preprocessing as Chung et al. (2015) and Aksan and Hilliges (2019). However, we noted that the discretization of the pen position in some cases led to models that greatly overestimated the likelihood fit to the data. To cope with these discretization artifacts we added artificial uniform measurement noise to the pen position.

Samples from the model trained on IAM-OmDB (Figure 1) shows complex sequences were it is even possible to recognize a few words. However, the added noise means that the likelihood estimates of the model are not easily comparable with previous results on this dataset.

Table 1. Average ELBO per sequence comparison for speech with varying frame width (FW) and with and without down-/upsampling (multiscale).

Model	Blizzard
RNN (GMM) (Chung et al., 2015)	7413
Wavenet (GMM) Aksan and Hilliges (2019)	8190
VRNN (GMM) (Chung et al., 2015)	\approx 9392
SRNN (Fraccaro et al., 2016)	≥ 11991
Z-Forcing (Goyal et al., 2017)	$\geq \! 15430$
STCN (Moderate) (Aksan and Hilliges, 2019)	≥ 16288
STCN (Large) (Aksan and Hilliges, 2019)	$\geq \! 17670$
Our model, FW=200	>13 645
Our model, FW=200 w/o multiscale	≥ 15746
Our model, FW=25	$\geq \! 17060$
Our model, FW=25 w/o multiscale	≥ 16562
Our model, FW=2	$\geq \! 18809$
Our model, FW=2 w/o multiscale	≥ 18372
Our model, FW=2 w/o latent variables	18 5 2 3

5. CONCLUSION AND FUTURE WORK

In this paper we argue that a deep learning model is not that different from a structured autoregressive model. However, the philosophy behind the model and the problems it is applied to, are significantly different from a typical system identification model. The model we proposed has shown to model hierarchically structured data very well while at the same time being more parameter efficient compared to existing models. We hypothesize that the proposed model exploit the hierarchical nature of the sequential data similar to how the CNN exploits the hierarchical structure in image data.

The proposed model is in principle not limited to onedimensional temporal data. Similar to PixelVAE (Gulrajani et al., 2017), our model can be applied to images or even video. Investigating whether the promising results of this model transfers into other regimes of hierarchically structured data is an interesting avenue for future work. Another area for further experiments is to apply the model to other hierarchically structured data discussed in the introduction, one such example is pose and orientation estimation from inertial sensors (Kok et al., 2017).

Table 2. Average KL-divergence per layer on the Blizzard dataset where KL1 corresponds to the layer closest from the data.

Model	KL1	KL2	KL3	KL4	KL5
FW=200	1	8	4	4	75
FW=200 w/o multiscale	49	34	48	146	143
FW=25	235	45	44	67	102
FW=25 w/o multiscale	321	127	488	543	180
FW=2	629	49	45	35	58
FW=2 w/o multiscale	204	210	158	209	50

ACKNOWLEDGMENT

We thank Joakim Jaldén's group at KTH, Royal Institute of Technology, Stockholm, for lending computational power.

REFERENCES

Aksan, E. and Hilliges, O. (2019). STCN: Stochastic Temporal Convolutional Networks. In *International Conference on Learning Representations*.

¹ https://github.com/carl-andersson/MS-STCN

- Bai, S., Kolter, J.Z., and Koltun, V. (2018). An Empirical Evaluation of Generic Convolutional and Recurrent Networks for Sequence Modeling. URL http://arxiv.org/ abs/1803.01271.
- Bayer, J. and Osendorfer, C. (2014). Learning Stochastic Recurrent Networks. URL http://arxiv.org/abs/ 1411.7610.
- Bowman, S.R., Vilnis, L., Vinyals, O., Dai, A., Jozefowicz, R., and Bengio, S. (2016). Generating Sentences from a Continuous Space. In *Conference on Computational Natural Language Learning*.
- Chung, J., Ahn, S., and Bengio, Y. (2016). Hierarchical Multiscale Recurrent Neural Networks. URL http:// arxiv.org/abs/1609.01704.
- Chung, J., Kastner, K., Dinh, L., Goel, K., Courville, A., and Bengio, Y. (2015). A Recurrent Latent Variable Model for Sequential Data. In Advances in Neural Information Processing Systems.
- Fraccaro, M., Sønderby, S.K., Paquet, U., and Winther, O. (2016). Sequential Neural Models with Stochastic Layers. In *Advances in Neural Information Processing Systems*. Curran Associates, Inc.
- Goyal, A., Sordoni, A., Maluuba, M., Côté, M.A., Rosemary, N., Mila, K., Montréal, P., and Bengio, Y. (2017). Z-Forcing: Training Stochastic Recurrent Networks. URL https:// arxiv.org/abs/1711.05411.
- Gulrajani, I., Kumar, K., Ahmed, F., Taiga, A.A., Visin, F., Vazquez, D., and Courville, A. (2017). PixelVAE: A Latent Variable Model for Natural Images. In *International Conference on Learning Representations*.
- He, K., Zhang, X., Ren, S., and Sun, J. (2016). Deep Residual Learning for Image Recognition. In Conference on Computer Vision and Pattern Recognition.
- Hochreiter, S. and Urgen Schmidhuber, J. (1997). Long Short-Term Memory. *Neural Computation*, 9.
- Karaiskos, S.K. and Vasilis (2013). The Blizzard Challenge 2013. In *Blizzard Challenge workshop*.
- Kingma, D.P. and Welling, M. (2014). Auto-Encoding Variational Bayes. In *International Conference on Learning Representations*.
- Kingma, D.P. and Welling, M. (2019). An Introduction to Variational Autoencoders. *Foundations and Trends in Machine Learning*.
- Kingma, D.P., Salimans, T., Jozefowicz, R., Chen, X., Sutskever, I., and Welling, M. (2016). Improved Variational Inference with Inverse Autoregressive Flow. In *Advances in Neural Information Processing Systems*.
- Kok, M., Hol, J.D., and Schön, T.B. (2017). Using inertial sensors for position and orientation estimation. *Foundations and Trends*® *in Signal Processing*.
- Koutník, J., Greff, K., Gomez, F., and Schmidhuber, J. (2014). A clockwork RNN. In *International Conference on Machine Learning*.
- Krizhevsky, A., Sutskever, I., and Hinton, G.E. (2012). ImageNet Classification with Deep Convolutional Neural Networks. In *Advances in Neural Information Processing Systems*.
- Lai, G., Li, B., Zheng, G., and Yang, Y. (2018). Stochastic WaveNet: A Generative Latent Variable Model for Sequential Data. URL https://arxiv.org/abs/1806.06116.
- LeCun, Y., Bengio, Y., Hinton, G., Y., L., Y., B., and G., H. (2015). Deep learning. *Nature*, 521.
- Liwicki, M. and Bunke, H. (2005). IAM-OnDB an On-Line English Sentence Database Acquired from Handwritten Text

on a Whiteboard. In International Conference on Document Analysis and Recognition.

- Maaløe, L., Fraccaro, M., Liévin, V., and Winther, O. (2019). BIVA: A Very Deep Hierarchy of Latent Variables for Generative Modeling. URL https://arxiv.org/abs/ 1902.02102.
- Paszke, A., Gross, S., Chintala, S., Chanan, G., Yang, E., DeVito, Z., Lin, Z., Desmaison, A., Antiga, L., and Lerer, A. (2017). Automatic differentiation in pytorch. In Advances in Neural Information Processing Systems, Workshop Autodiff.
- Rezende, D.J., Mohamed, S., and Wierstra, D. (2014). Stochastic Backpropagation and Approximate Inference in Deep Generative Models. In *International Conference on Machine Learning*.
- Schoukens, M. (2020). Nonlinear benchmark website. URL http://www.nonlinearbenchmark.org.
- Sjöberg, J., Zhang, Q., Ljung, L., Benveniste, A., Delyon, B., Glorennec, P.Y., Hjalmarsson, H., and Juditsky, A. (1995). Nonlinear black-box modeling in system identification: a unified overview. *Automatica*, 31.
- Sønderby, C.K., Raiko, T., Maaløe, L., Sønderby, S.K., and Winther, O. (2016). Ladder Variational Autoencoders. In *Advances in Neural Information Processing Systems*.
- Vahdat, A. and Kautz, J. (2020). NVAE: A deep hierarchical variational autoencoder. In *Neural Information Processing Systems*.
- Van Den Oord, A., Dieleman, S., Zen, H., Simonyan, K., Vinyals, O., Graves, A., Kalchbrenner, N., Senior, A., and Kavukcuoglu, K. (2016). WaveNet: A Generative Model for Raw Audio. URL https://arxiv.org/abs/1609. 03499.
- Yu, F. and Koltun, V. (2016). Multi-scale context aggregation by dilated convolutions. In *International Conference on Learning Representations*.

Appendix A. HYPERPARAMETERS AND IMPLEMENTATION DETAILS

Code is implemented in Pytorch (Paszke et al., 2017). All experiments are done with a Titan Xp except the final experiment on the Blizzard dataset which was done with a Tesla V100.

A.1 Hyperparmeters

This section specifies the hyperparameters for the different models used. All models consists of 5 hierarchical layers. However the number of filters are chosen to match that the computational load/number of parameters in STCN.

Blizzard: The Wavenets in the bottom-up network consists of 5 Wavenet blocks with kernel size 2 and the Wavenets in the topdown network consts of 2 Wavenet Blocks each. The dilation rates for the bottom-up networks where chosen as [1, 2, 4, 8, 16]when not using downsampling and []1, 1, 1, 1, 1] otherwise. An exception to this is for frame widths 25 and 2 with downsampling as the topmost bottom-up layer then uses [1, 2, 4, 8, 16]

Frame width 200 and multiscale 256 filters in all convolutions with 64 latent variables for each VAE layer and timestep. The downsampling is [1, 2, 2, 2, 1] for the VAE layers respectively and the predictive distribution is chosen as a mixture of 10 Gaussians.

Frame width 200 and NO multiscale 256 filters in all convolutions with 64 latent variables for each VAE layer and timestep. The downsampling rate is [1, 1, 1, 1, 1] for the VAE layers respectively and the predictive distribution is chosen as a mixture of 10 Gaussians.

Frame width 25 and multiscale [96, 128, 192, 256, 256] filters the convolutions in respective VAE layer and [24, 32, 48, 64, 64] latent variables for each VAE layer and timestep. The downsampling rate is [1, 2, 2, 2, 1] for the VAE layers respectively and the predictive distribution is chosen as a mixture of 10 Gaussians.

Frame width 25 and NO multiscale 96 filters for all the convolutions in respective VAE layer and 24 latent variables for each VAE layer and timestep. The downsampling rate is [1, 1, 1, 1, 1] for the VAE layers respectively and the predictive distribution is chosen as a mixture of 10 Gaussians.

Frame width 2 and multiscale [26, 58, 128, 256, 256] filters the convolutions in respective VAE layer and [1, 5, 25, 64, 64] latent variables for each VAE layer and timestep. The downsampling rate is [1, 5, 5, 4, 1] for the VAE layers respectively and the predictive distribution is chosen as a mixture of 2 Gaussians.

Frame width 2 and NO multiscale 26 filters for all the convolutions in respective VAE layer and 1 latent variables for each VAE layer and timestep. The downsampling rate is [1, 1, 1, 1, 1] for the VAE layers respectively and the predictive distribution is chosen as a mixture of 2 Gaussians.

The number of filter for each examples is chosen to keep the computational complexity equal to that of the moderate STCN.

IAM-OnDB The Wavenets in the bottom-up network consists of 4 Wavenet blocks with kernel size 2 and the Wavenets in the top-down network consts of 2 Wavenet Blocks each. The dilation rates for the bottom-up networks where chosen as [1, 1, 1, 1, 1] except for the topmost layer where we used [1, 2, 4, 8]. 64 filters in all convolutions with [8, 8, 8, 4, 2] latent variables for VAE layer respectively and timestep. The downsampling is

[1, 2, 2, 2, 1] for the VAE layers respectively and the predictive distribution is chosen as a mixture of 10 Gaussians and a Bernoulli for the pen up event.

A.2 Predictive distributions

The final distribution is parameterized as $p(y | z^{(1)}) = p(y | \text{Conv}_{1 \times 1}(g^{(0)}))$ Let us denote the features $\text{Conv}_{1 \times 1}(g^{(0)})$ with η for some clarity, we also denote the dimension of y with p.

A.2.0.1. Gaussian We parameterize the final prediction the same way as the latent variables. The features η is split up into mean features, η_{μ} and standard deviation features, η_{σ} . In addition to what is mentioned in the paper we clamp the standard deviation of the Gaussian distribution between 10^{-3} and 5, both for the final prediction and the latent variables. The distribution is thus given of

$$p(y | z^{(1)}) = \mathcal{N}(y | \eta_{\mu}, \text{softmax}(\text{Clamp}(\eta_{\sigma}, 10^{-3}, 5.0))^2),$$
(A.1)

and the dimension of η must thus be 2p.

A.2.0.2. Bernoulli For the Bernoulli distribution we simply parameterize with the logits which is equal to η . The dimension for η is thus p.

A.2.0.3. Mixtures For mixture distributions with n_c components we split η into n_c weight parameters and the rest to parameterize the n_c base distributions. The weight parameters are interpreted as the logit weights. The dimension for η in this case is $2pn_c + n_c$ for the Gaussian mixture model and $pn_c + n_c$ for the Bernoulli mixture model.

A.3 Posterior collapse

Without any additional tricks, the hierarchical VAE suffers from *posterior collapse*, a state during the optimization where the model gets stuck in a local minimum and the KL units do not transfer any information (Sønderby et al., 2016; Kingma et al., 2016; Goyal et al., 2017; Bowman et al., 2016). This state can be circumvented through a number of different strategies, e.g. *KL-annealing* (Sønderby et al., 2016; Bowman et al., 2016), *free bits* (Kingma et al., 2016) or auxiliary loss functions as in Z-forcing (Goyal et al., 2017).

To avoid posterior collapse we use an alternative to free bits (Kingma et al., 2016). The ordinary free bits sets a minimum value of how low the KL units can be minimized by altering the ELBO objective Equation (7) to

$$\mathcal{L}_{FB} = \mathop{\mathbb{E}}_{q} \log p(y \mid z) - \sum_{i} \max(D_{KL}(q(z_i) \mid p(z_i)), \lambda),$$
(A 2)

where λ denotes the free bits threshold and *i* iterates through all latent variables, *z*. To smoothen the transition from where the threshold is active to where it is not, we propose a linear

smoothing of the free bits objective. Hence, we define linear free bits

$$\mathcal{L}_{\text{LFB}} = \underset{q}{\mathbb{E}} \log p(y \mid z) - \sum_{i} \Psi\left(\min\left(\frac{D_{\text{KL}}\left(q(z_{i}) \mid | p(z_{i})\right)}{\lambda}, 1\right)\right) D_{\text{KL}}\left(q(z_{i}) \mid | p(z_{i})\right),$$
(A.3)

where $\Psi(\cdot)$ is a stop gradient function that ensures that no gradient information is passed through the function in the backward pass while acting as the identity function in the forward pass.