Automatic Description Construction for Math Expression via Topic Relation Graph

Ke Yuan, Zuoyu Yan, Yibo Li, Liangcai Gao, Zhi Tang

Wangxuan Institute of Computer Technology, Peking University, Beijing, 100080, China

{yuanke, yanzuoyu3, yiboli, glc, tangzhi}@pku.edu.cn

Abstract. Math expressions are important parts of scientific and educational documents, but some of them may be challenging for junior scholars or students to understand. Nevertheless, constructing textual descriptions for math expressions is nontrivial. In this paper, we explore the feasibility to automatically construct descriptions for math expressions. But there are two challenges that need to be addressed: 1) finding relevant documents since a math equation understanding usually requires several topics, but these topics are often explained in different documents. 2) the sparsity of the collected relevant documents making it difficult to extract reasonable descriptions. Different documents mainly focus on different topics which makes model hard to extract salient information and organize them to form a description of math expressions. To address these issues, we propose a hybrid model (MathDes) which contains two important modules: Selector and Summarizer. In the Selector, a Topic Relation Graph (TRG) is proposed to obtain the relevant documents which contain the comprehensive information of math expressions. TRG is a graph built according to the citations between expressions. In the Summarizer, a summarization model under the Integer Linear Programming (ILP) framework is proposed. This module constructs the final description with the help of a timeline that is extracted from TRG. The experimental results demonstrate that our methods are promising for this task and outperform the baselines in all aspects.

Keywords: Math expression · Topic relation graph · Summarization

1 Introduction

Over the past decades, the web has been a rich repository of scientific information, including a large amount of technical documents, instructional documents, and academic documents. Most of these documents contain math expressions, like formulae or equations, but understanding these math contents often remains daunting for readers [6,24], especially for junior scholars and students.

Currently, several Mathematical Information Retrieval (MIR) systems have been created to assist readers to understand the math expressions [5,19,26]. MIR systems have enabled users to retrieve information from digital collections by providing a ranked list of documents, given a math expression query. However, $\mathbf{2}$

even the most sophisticated search engines empowered by advanced retrieval techniques lack the ability to synthesize information from multiple sources and present users with a concise yet informative response. Tools that provide timely access to, and digest of, various sources are necessary in order to alleviate the information overload people facing. These observations have motivated us to explore feasibility to automatically construct descriptions for math expressions which can assist users to better understand the math-content in a document. Figure 1 illustrates an example. The input is the math equation $F_n^2 - F_{n+1}F - n - 1 = (-1)^{n-1}$ and its context "Cassini's identity states that". The output is the constructed description of the input.

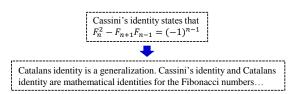


Fig. 1. An example. The upper box is the input which includes a math equation and its context. The below box is the constructed description for the math expression.

However, to obtain the relevant documents which are used to construct descriptions for math expressions is challenging. Currently MIR systems perform well in identifying the documents that contain the expressions exactly matching with the mathematical query [26]. These retrieved documents mainly describe the exact topics of the query. However, they fail to retrieve the documents which contain expressions that have different structures but related information with the given query. These documents may introduce the background, supplementary or expanding information of the query. All of them could be useful for users to better understand the math expression. For instance, given a math expression " $P(A|B) = \frac{P(B|A)P(A)}{PB}$ ", MIR systems may retrieve the documents which mainly describe the "Bayes Theorem". Beyond that, the documents which introduce the "Conditional Probability" are also helpful but may not be retrieved. To address this problem, a Topic Relation Graph (TRG) is designed to collect the relevant documents that could provide the comprehensive information of the query.

Once we obtain the relevant documents, we treat this math description construction task as a special kind of multi-document summarization task. In this type tasks, sorting the selected sentences is a challenging problem while usually ignored. However, previous linguistic study [20] reveals that the order of sentences heavily affects the understanding of text. How to reasonably order the extracted sentences to form a description is a key point in this study.

To address these mentioned issues, we propose a hybrid model, namely Math-Des. MathDes contains two important modules: Selector and Summarizer. In the selector, a state-of-the-art MIR system is adopted to retrieve the exact topics of the math expression. Then the Topic Relation Graph (TRG) is utilized to collect the documents which describe the topics and the comprehensive information of the query. Meanwhile, the timeline information of documents is also extracted from TRG which will be used in summarizer. The summarizer selects the sentences from the documents and chronologically order them with the help of the timeline. The results show that our methods are promising for this task and outperform the baselines.

In summary, there are three main contributions: (1) we propose a novel task of automatically generating descriptions for math expressions. The constructed descriptions can help readers better understand the math-content in documents. (2) we design a Topic Relation Graph (TRG) to collect the relevant documents about math expressions, including the concepts and comprehensive information. In addition, the TRG is used to extract timeline to overcome the difficulty of organizing sentences in description construction. (3) we propose a hybrid model (MathDes) which outperforms the baselines in all aspects.

Task Formulation: The goal of the task is to construct descriptions for math queries. Formally, given a math query q which contains a math expression f and its context u, the proposed system (MathDes) will construct the textual description M for the q.

2 Related Work

2.1 Mathematical Information Retrieval

Mathematical information retrieval (MIR) has gained much attention in recent years, as witnessed by NTCIR conferences [1,25]. MIR can be categorized into Text-based approaches [10,15], Tree-based approaches [19,23,26,27] and Spectral approaches [5] according to the primitives which are used to represent math expressions. Currently, many researchers in MIR assume tree-based methods achieve better results than other methods, since tree representations can better preserve the structure and semantics of math expressions. So we adopt the treebased MIR to obtain the exact topics of the math query in this study.

2.2 Document Summarization

Document summarization has been studied intensively in recent years. Various approaches have been proposed to tackle the document summarization task, including centroid-based, graph-based algorithms [4,9], integer linear programming (ILP) with optimization techniques [14,18]. Supervised model like learning to rank [22], regression [18], and encoder-decoder neural networks [11,16,24] have also been leveraged to the scenario of document summarization. Since the comprehensive information of math expressions contain timeline information, summarization paradigms utilizing timeline and temporal information [7] are also conceptually relevant. Supervised methods have also been leveraged for timeline summarization, such as learning to rank [17], linear regression [2].

3 The Proposed Approach

3.1 Overview

In this section, we introduce our proposed hybrid model (MathDes). As shown in Figure 2, MathDes contains two core modules: Selector and Summarizer. The Selector is proposed to retrieve all the relevant documents $D = \{d_0, ..., d_m\}$ according to the math query q. In the selector, a MIR system is first applied to find the exact topics $T = \{t_0, ..., t_n\}$ of the query, and then these topics are treated as seeds to excavate all relevant documents(D) with the help of the proposed **Topic Relation Graph (TRG)**. The Summarizer is designed to extract sentences from the relevant documents and organize them with the help of timeline that is obtained from TRG, to form the final description.

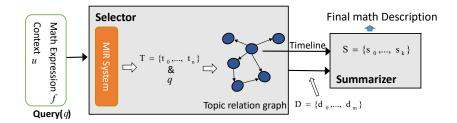


Fig. 2. The framework of the proposed model (MathDes).

3.2 Selector

The Selector is designed to select all documents which are relevant to the query math expression. In the selector, there are two parts. The first one is a MIR system that is used to obtain the exact topics of the query $T = \{t_0, ..., t_n\}$. The other one is processing with the help of the proposed TRG. Firstly, the retrieved exact topics are treated as seeds to seek the relevant topics which may help to explain the query math expression, then all the relevant topics are used to locate the corresponding document $D = \{d_0, ..., d_m\}$ as the output of the selector.

Exact Topic Selection This part is finding the exact topics of queries. The input is a query and the output is the exact topics of the input. The title of a document existing in the Wikipedia¹ usually denotes the topic of the document [8]. Meanwhile, MIR systems perform well in identifying documents which mainly describe the math query. Thus, we leverage the MIR system to retrieve the documents about the query on the dump of Wikipedia and regard the titles

¹ https://www.wikipedia.org/

of the retrieved documents as the topics. We adopt Wikimirs system² to do this since it performs best in the Wikipedia math task of NTCIR- 12^3 . In this study, the top-3 retrieved topics are regarded as the exact topics of the query.

Relevant Document Selection The exact topics often denote the concepts of the query, but the comprehensive information of the math expression can help users better understand it. Therefore, this part is designed to collect the documents which provide the comprehensive information of the math expression. In a document of Wikipedia, math expression usually cite other documents which provide the supportive information in its context (surrounding text). Therefore, we build a **Topic Relation Graph (TRG)**, which encapsulates the citations around math expressions. The process of building the graph is illustrated in Figure 3.

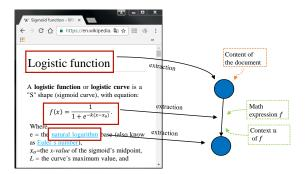


Fig. 3. The process of building the Topic Relation Graph (TRG).

The vertices of TRG are the titles of documents in Wikipedia, the edges are the citations existing in the context of math expressions, and the vertices contain the title and the content of the document. The edge consists of the math expression and its context in the document.

Given the exact topics obtained from the *Exact Topic Selection* of Section 3.2 and the query, the algorithm which is used to collect the relevant documents from TRG is described in Algorithm 1. Specifically, the most relevant documents which are connected with the seed vertices are collected as the relevant documents of the query math expression according to the Algorithm 1.

In Algorithm 1, the similarity between the inlink/outlink edge and query is calculated as:

$$sim(l,q) = \cos(\boldsymbol{v}_l, \boldsymbol{v}_q) + sim(f_l, f_q) \tag{1}$$

where l is the inlink/outlink edge in TRG, q is the query, v_l and v_q represent the averaged vectors of non-stopwords of the context existing in the edge and

² http://www.icst.pku.edu.cn/cpdp/wikimirs3/

³ http://ntcir-math.nii.ac.jp/

Input:

 $\mathbf{6}$

The seed topic set, $T = \{t_1, t_2, ..., t_n\};$ The math expression f and context u of the query q; **Output:** The relevant document set, $D = \{d_1, d_2, ..., d_m\};$ 1: Initialize $D = \emptyset$; 2: for t_i in T do Find the title of document d_i exactly matching with the topic t_i in the TRG; 3: Add the document d_j into the set D; 4: Extract outlinks OL and the inlinks IL document set of topic t_i ; 5:6: $\arg\max_{il} \{sim(il,q) + sim(d_{il},q)\}, il \in IL;$ $\arg\max_{ol} \{sim(ol,q) + sim(d_{ol},q)\}, ol \in OL;$ 7: Add the most relevant document d_{ol} and d_{il} which are connected by the link ol8: and il into D; 9: end for

10: return D;

query, respectively. In this study, we obtain the word vectors from the $GloVe^4$ model. f_l and f_q are the math expression existing in the inlink/outlink edge and the query, respectively. $sim(f_l, f_q)$ is the tree similarity between f_l and f_q . We adopt the algorithm described in [26] to evaluate the tree similarity.

The similarity between the document d and the query q in Algorithm 1 is the cosine similarity:

$$sim(d_l, q) = \cos(\boldsymbol{v}_{d_{lb}}, \boldsymbol{v}_q) \tag{2}$$

where document d_l is the vertex that the edge l is connected with. d_{lb} is the leading paragraph of the document d_l , since the leading paragraph of the document in Wikipedia often gives a good brief description of the document [12]. $v_{d_{lb}}$ and v_q denote the averaged vectors of non-stopwords of the leading paragraph and the context of the query q, respectively.

The order in which information is presented to reader critically influence the quality of a description [21]. However, the timeline of the relevant documents is hardly extracted by the traditional methods, since timestamps of the relevant documents are not clear. Therefore, we design an algorithm to obtain the timeline by analyzing the relations existing in the TRG. The algorithm is described in Algorithm 2. In this Algorithm, we assume if document d_i cite document d_j , then document the timestamp of document d_i will earlier than document d_i .

3.3 Summarizer

The Summarizer is used to extract and sort sentences from the relevant documents which are collected from the Section 3.2, to construct the final math description. We propose a summarization model under the Integer Linear Programming (ILP) framework to select the salient sentences, and then sort them

⁴ http://nlp.stanford.edu/projects/glove/

Algorithm 2 Timeline Extraction.

input:

The relevant topics, $T = \{t_1, t_2, ..., t_n\};$ The related documents, $D = \{d_1, d_2, ..., d_m\};$ **Output:** The ordering documents which are ordered by the timeline, SD; 1: Initialize $SD = \emptyset$; 2: Remove the duplicate documents in D; 3: for t_i in T do if t_i is equal to d_j then 4: $TimeStamp_{d_i} = i;$ 5:Add tuple $(d_i, TimeStamp_{d_i})$ into the set SD and Remove d_i from set D; 6: 7: if $d_j \to d_k$ existing in the TRG then $TimeStamp_{d_k} = TimeStamp_{d_j} - 0.1;$ 8: Add triple $(d_k, TimeStamp_{d_k})$ into the set SD and remove d_k from set D; 9: 10: end if if $d_j \leftarrow d_k$ existing in the TRG then 11: 12: $TimeStamp_{d_k} = TimeStamp_{d_i} + 0.1;$ 13:Add triple $(d_k, TimeStamp_{d_k})$ into the set SD and remove d_k from set D; 14:end if end if 15:16: end for 17: Sort SD by the TimeStamp of documents; 18: return SD;

with the help of timeline which is mining from TRG. The core idea of the proposed summarization model is to select sentences by maximizing the sum of weights of language concepts and the relevance with the query that appear in the final description. We formulate as:

$$\max\{\sum_{i} (w_i c_i + \cos(uc_i))\}\tag{3}$$

$$s.t.\sum_{j} l_j s_j \le L \tag{4}$$

$$s_j O_{ji} \le c_i, \forall i, j \tag{5}$$

$$\sum_{i} s_j O_{ji} \ge c_i, \forall i, j \tag{6}$$

$$c_i \in \{0, 1\}, \forall i \tag{7}$$

$$s_j \in \{0, 1\}, \forall j \tag{8}$$

where S is the set of sentences in the documents set. C denotes the set of bigram words⁵ in documents set. L indicates length limit of the description. u is the context text of the query q. w_i represents the weight of the bigram word i, the weight is frequency of the bigram word i. $O_{j,i}$ denotes the indicator of whether bigram word i occurs in sentence j. s_j is the indicator of whether sentence i is selected in the description. c_i indicates the indicator of whether bigram word j

⁵ Bigrams are often used as the language concepts in ILP base summarization method.

appears in the description. l_j represents the length of sentence j. In addition, s_j and c_i are binary variables that indicate the presence of a bigram word and a sentence respectively.

In our formulation, constraints (4) ensures the length of the description not excess the length limit. Constraints (5) and (6) denote that a sentence is selected if the words in the sentence are selected and a word is selected if at least one sentence containing the word is selected. The first part of the Equation 3 prefers to select more salient sentences while the second part prefers to select the sentences which are more relevant to the query.

After obtaining the sentences, we sort them according to the timeline which is extracted in Section 3.2 and the position information to form the final description. The sorting strategies are described as: (1) If the selected sentences are extracted from a single document, the selected sentences are ordered according to the order in the original document. (2) If the selected sentences exist in different documents, the sentences are sorting based on the timelines of documents. The timeline is extracted according to the Algorithm 2.

Solving an integer linear program is NP-hard [3]. However, in practice there exists several strategies for solving certain ILPs efficiently. In our study, we adapt $PuLP^{6}$, an efficient integer programming solver, to solve our problem.

4 Experiments

4.1 Data Preparation

Two datasets are used in this paper. One is the Wikipedia, and the other one is the query dataset. Different from other domain-specific or academic corpora (e.g., ArXiv), Wikipedia is a public available dataset and is widely used by users with different backgrounds. Thus, Wikipedia is taken as the dataset in MIR system and Topic Relation Graph (TRG). The dump size of Wikipedia is approximately 13GB compressed and 58GB uncompressed. This dataset contains 17,612,063 webpages and 676,961 mathematical expressions. The query dataset contains 82 queries consisting of the math expressions and their context, while 52 of which are described in [19] and others are used in the Wikipedia main task of NTCIR-12.

4.2 Baseline Methods

As a preliminary study, we only compared our system with three typical and strong traditional summarization approaches. **Head:** The first sentence of relevant documents are extracted to construct the description. **Centroid:** In centroidbased summarization [13], the centroid of a document is a pseudo-sentence which consists of words whose $tf \times idf$ scores are above a predefined threshold. **LexRank:** LexRank [4] computes the sentences importance based on the concept of eigenvector centrality in a graph representation of sentences. In this

⁶ http://pythonhosted.org/PuLP/

model, a connectivity matrix based on intra-sentence cosine similarity is used as the adjacency matrix of the graph representation of sentences.

In order to verfiy our proposed model, we also do some ablation studies by removing some parts of our model. $MathDes_{w/o\ timeline}$ denotes that the timeline extraction part is removed from MathDes. $MathDes_{w/o\ TRG}$ means the proposed MathDes method treats the top-n documents which are retrieved by MIR system as the source relevant documents. Please note the number of documents is the same in above methods

For fair comparison, the length of each constructed description for math expression is limited to be no more than 130 words or 5 sentences, since the average sentence length is 26 words in Wikipedia [14].

4.3 Evaluation Metrics

To the best of our knowledge, there are no existing gold datasets for evaluation. So we conduct manual evaluation in this study. Specifically, three volunteers who are fluent in English are participated. They are asked to sort the descriptions constructed by different methods according to two rules: 1) Whether the description can help you understand the math expression, 2) The overall quality of the description. In addition, we also evaluate the results only from the sentence extraction aspect. The volunteers are also asked to sort the descriptions on three factors: coherence, non-redundancy and overall readability, respectively. The higher ordering of the description denotes the better quality. The different types of ordering for peers are computed from the peer annotation.

4.4 Results and Analysis

 Table 1. Comparison results. T-n means the constructed description rank in top-n among all constructed descriptions. The value is the average ratio of the constructed descriptions rank top-n in all the descriptions which are constructed by one method.

Method	T-1 (%)	T-2(%)	$\mathbf{T-3}(\%)$
Head	13.8	21.1	29.2
Centroid	11.4	21.1	38.2
LexRank	21.1	37.4	56.1
MathDes _{w/o TRG}	15.4	27.6	45.5
$MathDes_{w/o \ timeline}$	30.1	59.4	77.2
MathDes	39.8	63.4	79.7

Comparison with Baseline Methods Table 1 shows the comparison results of different methods. The proposed model (MathDes) achieves the best results among all metrics. MathDes leverages Topic Relation Graph (TRG) to collect all relevant documents, and then applies the timeline to sort the selected sentences to form the description. Compared to MathDes, the $MathDes_{w/o\ timeline}$

method only leverages the TRG to collect relevant documents without using the timeline. The $MathDes_{w/q TRG}$ method only utilizes the proposed summarization method and treats the top-n documents which are retrieved by MIR system as the source relevant documents. The Comparison between $MathDes_{w/o\ TRG}$ and $MathDes_{w/o\ timeline}$ shows that the TRG can collect more relevant information which can help users better understand the query math expression. Another comparison between MathDes and $MathDes_{w/o \ timeline}$ demonstrates that the timeline of documents extracted from the TRG is useful to organize the selected sentences.

The leading sentences of documents are informative but merely used, since they are usually the description of the document, not the specific description for the query math expression. Therefore, Head method does not achieve competitive results. Neither LexRank nor Centroid methods perform well in our settings. These methods are believed suitable for single document summarization tasks which can not deal with the sparsity of the collected documents effectively.

Readability Assessment The discourse coherence in the multi-document summarization task is a challenging problem. Unlike the traditional multi-document summarization tasks, where multiple documents describe one topic, the collected documents used to construct the description for math expression describe different topics. Therefore, discourse coherence becomes more serious in this scenario. Table 2 illustrates the results of the manual evaluation on coherence, non-redundancy and overall readability.

	nethod.	ank top-1 in all ti	ne descriptions which ar	e constructed by or	16
	Method	Coherence $(\%)$	Non-Redundancy (%	Readability (%)	
ĺ	Head	22.0	26.0	34.1	

31.7

48.0

51.2

60.2

64.2

13.8

17.921.1

35.2

42.3

14.6

28.5

15.4

30.1

40.7

Centroid

LexRank

MathDesw/o TRG

MathDesw/o timeline

MathDes

Table 2. Manual readability ordering. The values are the average ratio of the con-
structed description rank top-1 in all the descriptions which are constructed by one
method.

From the results, we can find that the methods under the ILP framework perform better than other summarization methods in non-redundancy, which demonstrates ILP frameworks which are designed in this study is useful to avoid the redundancy. The difference between readability and the overall quality shows that the readability will effect the overall quality for a certain level. Meanwhile, we can observe that our methods outperform other methods among all the evaluation metrics.

Error Analysis In this preliminary study, the proposed model (MathDes) is used to generate descriptions for queries. The documents collected from the TRG are relevant to the query or not, heavily affects the quality of the constructed description. In this study, the relevant documents are collected according to the topics that are retrieved by the MIR system. Therefore, the quality of the topics directly decides the quality of the final descriptions. However, MIR system may retrieve some non-relevant topics about the query, which leads to a bad quality descriptions. This issue is highly non-trivial and has not been well addressed in the method we explored in this paper. We leave it for further study.

Case Study Table 3 shows some descriptions which are constructed by different methods. From the results, we can find that the description which is generated by Head method contains the same sentences, since there are existing duplicated documents collected by TRG. In the relevant document selection, two different topics may cite one document in TRG. Although the cluster of the relevant documents contains the same documents, the proposed method can also construct a better quality description for the query. In addition, the method incorporates the timeline information performs better than other methods.

5 Conclusion and Future Work

In this paper, we explore a preliminary challenging task that is automatically construct descriptions for math expressions. We also proposed a hybrid model (MathDes) to address this task. MathDes can tackle the sparsity issue. Meanwhile, a timeline extraction algorithm is designed based on the proposed Topic Relation Graph (TRG) to make the constructed description more fluently. The results show that our proposed method is appropriate for this task and outperforms the baselines. In addition, our method can be trivially adapted to the chemical diagrams, tables as well.

As a preliminary work, our method is under sentence extractive framework. We would like to extend our system to produce descriptions for math expressions beyond pure sentence extraction.

References

- Aizawa, A., Kohlhase, M., Ounis, I., Schubotz, M.: Ntcir-11 math-2 task overview. In: NTCIR. vol. 11, pp. 88–98. Citeseer (2014)
- Binh Tran, G., Alrifai, M., Quoc Nguyen, D.: Predicting relevant news events for timeline summaries. In: Proceedings of the 22nd International Conference on World Wide Web. pp. 91–92. ACM (2013)
- Cormen, T.H., Leiserson, C.E., Rivest, R.L.: Intoduction to algorithms. The MIT Press (1992)
- 4. Erkan, Radev, Dragomir, R.: Lexrank: graph-based lexical centrality as salience in text summarization. Journal of Qiqihar Junior Teachers College 22, 2004 (2004)

12 Ke Yuan, Zuoyu Yan, Yibo Li, Liangcai Gao, Zhi Tang

Query	Method	Description
	Head	In mathematics, the Pythagorean
Math expression:		theorem, also known as Pythago-
$a^2 + b^2 = c^2$		rass theorem, is a fundamental rela-
Context:		tion in Euclidean geometry among
Pythagorean theorem		the three sides of a right triangle
	Centroid	The posterior is then generalized
		Dirichlet with parameters being the
		number of balls, and the number of
		marbles, in each box
	LexRank	In equations, (this is sometimes
		known as the right triangle altitude
		theorem) where a, b, c, d, e, f are
		as shown in the diagram
	$MathDes_{w/o\ TRG}$	The two different methods for de-
		termining the area of the large
		square give the relation between the
		sides
	$MathDes_{w/o \ timeline}$	Ptolemys theorem. In mathemat-
		ics, the Pythagorean theorem, also
		known as Pythagorass theorem, is
		a fundamental relation in Euclidean
		geometry among the three sides of
		a right triangle
	MathDes	In mathematics, the Pythagorean
		theorem, also known as Pythago-
		rass theorem, is a fundamental rela-
		tion in Euclidean geometry among
		the three sides of a right triangle

Table 3. Descriptions constructed by different methods.

- 5. Gao, L., Jiang, Z., Yin, Y., Yuan, K., Yan, Z., Tang, Z.: Preliminary exploration of formula embedding for mathematical information retrieval: can mathematical formulae be embedded like a natural language? The Workshop of CIKM (2017)
- Jiang, Z., Gao, L., Yuan, K., Gao, Z., Tang, Z., Liu, X.: Mathematics content understanding for cyberlearning via formula evolution map pp. 37–46 (2018)
- Li, J., Li, S.: Evolutionary hierarchical dirichlet process for timeline summarization. In: Meeting of the Association for Computational Linguistics. pp. 556–560 (2013)
- Medelyan, O., Witten, I.H., Milne, D.: Topic indexing with wikipedia. Aaai Press (2008)
- 9. Mihalcea, R., Tarau, P.: Textrank: Bringing order into texts. In: Conference on Empirical Methods in Natural Language Processing. pp. 404–411 (2004)
- Miller, B.R., Youssef, A.: Technical aspects of the digital library of mathematical functions. Annals of Mathematics and Artificial Intelligence 38(1-3), 121–136 (2003)
- Narayan, S., Cohen, S.B., Lapata, M.: Don't give me the details, just the summary! topic-aware convolutional neural networks for extreme summarization. EMNLP pp. 1797–1807 (2018)

13

- Peng, H., Liu, J., Lin, C.Y.: News citation recommendation with implicit and explicit semantics. In: ACL. pp. 388–398 (2016)
- Radev, D.R., Jing, H., Budzikowska, M.: Centroid-based summarization of multiple documents: sentence extraction, utility-based evaluation, and user studies. In: Naacl-Anlp Workshop on Automatic Summarization. pp. 21–30 (2000)
- Schluter, N., Søgaard, A.: Unsupervised extractive summarization via coverage maximization with syntactic and semantic concepts. In: Proceedings of the 53rd Annual Meeting of the Association for Computational Linguistics. vol. 2, pp. 840– 844 (2015)
- Sojka, P., Líška, M.: Indexing and searching mathematics in digital libraries. In: International Conference on Intelligent Computer Mathematics. pp. 228–243. Springer (2011)
- Tan, J., Wan, X., Xiao, J., Tan: Abstractive document summarization with a graphbased attentional neural model. In: Meeting of the Association for Computational Linguistics. pp. 1171–1181 (2017)
- Tran, G.B., Tran, T.A., Tran, N.K., Alrifai, M., Kanhabua, N.: Leveraging learning to rank in an optimization framework for timeline summarization. In: SIGIR 2013 Workshop on Time-aware Information Access (TAIA (2013)
- Wan, X., Cao, Z., Wei, F., Li, S., Zhou, M.: Multi-document summarization via discriminative summary reranking. Computer Science (2015)
- Wang, Y., Gao, L., Wang, S., Tang, Z., Liu, X., Yuan, K.: Wikimirs 3.0: a hybrid mir system based on the context, structure and importance of formulae in a document. In: Proceedings of the 15th ACM/IEEE-CS joint conference on digital libraries. pp. 173–182. ACM (2015)
- Yan, R., Kong, L., Huang, C., Wan, X., Li, X., Zhang, Y.: Timeline generation through evolutionary trans-temporal summarization. In: EMNLP. pp. 433–443 (2012)
- Yao, J.g., Wan, X., Xiao, J.: Recent advances in document summarization. Knowledge and Information Systems 53(2), 297–336 (2017)
- Yao, J.g., Zhang, J., Wan, X., Xiao, J.: Content selection for real-time sports news construction from commentary texts. In: Proceedings of the 10th International Conference on Natural Language Generation. pp. 31–40 (2017)
- Yuan, K., Gao, L., Wang, Y., Yi, X., Tang, Z.: A mathematical information retrieval system based on rankboost. In: Digital Libraries (JCDL), 2016 IEEE/ACM Joint Conference on. pp. 259–260. IEEE (2016)
- 24. Yuan, K., He, D., Jiang, Z., Gao, L., Tang, Z., Giles, C.L.: Automatic generation of headlines for online math questions. AAAI (2020)
- 25. Zanibbi, R., Aizawa, A., Kohlhase, M., Ounis, I., Topic, G., Davila, K.: Ntcir-12 mathir task overview. In: NTCIR (2016)
- Zanibbi, R., Davila, K., Kane, A., Tompa, F.W.: Multi-stage math formula search: Using appearance-based similarity metrics at scale. In: SIGIR. pp. 145–154. ACM (2016)
- 27. Zhong, W., Zanibbi, R.: Structural similarity search for formulas using leaf-root paths in operator subtrees. ECIR pp. 116–129 (2019)