Resilient Ramp Control for Highways Facing Stochastic Perturbations

Yu Tang, Li Jin, Alexander A. Kurzhanskiy and Saurabh Amin^{*†}

March 11, 2022

Abstract

Highway capacity is often subject to stochastic perturbations due to the combined effects of weather, traffic mixture, driver behavior, etc. This paper is motivated by the need of a systematic approach to traffic control with performance guarantees in the face of such perturbations. We develop a novel control-theoretic method for designing perturbation-resilient ramp metering. We consider a cell-transmission model with 1) Markovian cell capacities and 2) buffers representing on-ramps and upstream mainline. Using this model, we analyze the stability of on-ramp queues by constructing piecewise Lyapunov functions that consider the nature of nonlinear traffic dynamics. Then, we design ramp controllers that guarantee bounds for throughput and queue sizes. We also formulate the problem of coordinated ramp metering as a bi-level optimization with nonconvex inner sub-problems. To address the computational issue in solving this problem, we also consider localized and partially coordinated reformulations. A case study of a 18.1-km highway in Los Angeles, USA indicates a 8.3% (resp. 9.9%) reduction of vehicle-hours-traveled obtained by the localized (resp. partially coordinated) control, both outperforming the classical ALINEA and METALINE controllers.

Index terms: Markov processes, nonlinear control, highway ramp metering.

1 Introduction

1.1 Motivation

Modern control systems continue to play an important role in improving highway system performance. Technologies such as embedded sensors and dynamic traffic signal controllers

^{*}This work was in part supported by NYU Tandon School of Engineering, C2SMART University Transportation Center, US NSF Award CMMI-1949710 and CAREER Award CNS-1453126, SJTU UM Joint Institute, J. Wu & J. Sun Endowment Fund, and Singapore NRF Future Urban Mobility.

[†]L. Jin is with the UM Joint Institute and the School of Electronic Information and Electrical Engineering, Shanghai Jiao Tong University, China. L. Jin is also and Y. Tang is with the Tandon School of Engineering, New York University, USA. A. A, Kurzhanskiy is with the Institute of Transportation Studies, University of California, Berkeley, USA. S. Amin is with the Laboratory of Information and Decision Systems and the Department of Civil and Environmental Engineering, Massachusetts Institute of Technology, USA (emails: li.jin@sjtu.edu.cn, tangyu@nyu.edu, akurzhan@berkeley.edu, amins@mit.edu).

have enabled several highway control strategies, including ramp metering, variable speed limit, and dynamic routing [1–3]. Most of these strategies are designed for nominal (and deterministic) settings. However, the intrinsic uncertainties faced by highway systems can compromise the performance of such strategies [4,5]. In this paper, we focus on control of highway on-ramps under capacity variations $[6,7]^1$.

Usually, *highway capacity* is defined as the maximum sustained flow rate under prevailing roadway and traffic conditions. In practice, the capacity may change when the traffic is perturbed by weather [8], driving behavior [9], traffic merging [10], and so on. Besides, such perturbations are often hard to predict and prevent. To address such issues, one can consider a stochastic model of highway capacity [6]. The following example shows that highway dynamics can be better described by modeling stochastic capacities.



(a) A section of Interstate 210 Eastbound in Los Angeles, California, U.S..

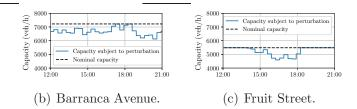


Figure 1: Capacity fluctuations at two bottlenecks.

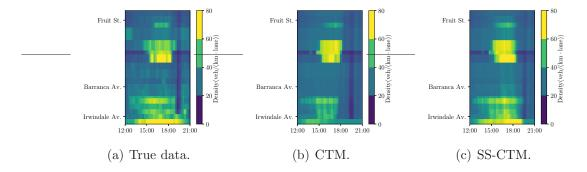


Figure 2: Comparison of traffic density maps.

We consider a 18.1-km Interstate 210 Eastbound (I-210E) section as shown in Fig. 1(a). We calibrated both a conventional cell-transmission model (CTM [11]) and a stochasticswitching cell transmission model (SS-CTM [5]) with Markovian capacities. In SS-CTM, the capacities switch between different states according to a Markov process. This approach has

¹We use the terms capacity variations/perturbations/fluctuations interchangeably.

been reported as a promising one for modeling stochastic traffic flows [12], occurrence of traffic breakdowns [13], and vehicle headway/spacing [14]. We calibrated this model based on [15]; see related methods in [6]. Our calibration uses PeMS data [16] (see Appendix A). Figs. 1(b) and 1(c) show capacity fluctuation at traffic bottlenecks near Barranca Ave. and Fruit St. in Los Angeles on March 26, 2019.

We also simulated and compared these models in terms of mean absolute percentage error (MAPE) of vehicle travel times. The deterministic CTM gives a MAPE 8.9%, while the SS-CTM yields a MAPE of 4.3%. Fig. 2 visualizes the real and simulated traffic density maps. The CTM underestimates the traffic jam between Irwindale Ave. and Barranca Ave., while the SS-CTM significantly reduces this modeling error by introducing stochastic capacities. This example motivates our hypothesis that control design based on SS-CTM may be more promising than CTM-based control in managing congestion resulting from capacity variations.

In this paper, we develop a control-theoretic approach to designing ramp control that is resilient to Markovian capacity. The proposed approach can guarantee a lower bound for throughput and an upper bound for on-ramp queue sizes in the face of perturbations. To this end, we consider SS-CTM, a spatially discretized traffic flow model with stochastic capacities. This model extends the well-known CTM by introducing two features: 1) Highway capacities varying according to a Markov process; and 2) Infinite-sized buffers representing on-ramps and upstream mainline. Besides tracking mainline traffic densities analogous to CTM, this model uses a Markov process for time-varying cell capacities and infinite-sized buffers for queues at on-ramps and upstream mainline. Using this model, we study the stability of queues under a class of ramp metering policies. The stability analysis enables us to formulate a bi-level program for designing a coordinated ramp metering strategy (similar to [17,18]). To address the computational difficulty arising from the non-convex and large-scale nature of this formulation, we consider localized and partially coordinated reformulations. The former relies only on local information (similar to [19, 20]) and does not consider the interaction between multiple ramps; the latter sequentially designs ramp controllers such that the upstream controllers depend on the downstream ones. We apply both approaches to the above I-210E highway system and demonstrate that they lead to higher performance, in comparison to those assume deterministic highway capacity.

1.2 Related work

Prior literature has investigated various ramp control schemes. Papageorgiou et al. proposed the integral controller ALINEA for localized ramp metering [19] and then generalized it to the coordinated METALINE [17]. These algorithms were validated in a series of field tests [21] and prompted a range of controllers [20,22,23]. These have significantly refined the original ALINEA; however they still rely on nominal critical density that is defined based on maximal capacity. Another way is to formulate the on-ramp control as an optimization problem based on deterministic traffic flow models. Optimal ramp metering over a finite horizon was addressed via nonlinear optimization [24–27]. Real-time ramp metering can be also designed using model predictive control (MPC) [28, 29], based on computationally efficient formulations. A distributed MPC-based ramp metering has been also proposed to improve tractability [30].

An alternative is to design optimal or near-optimal static state feedback controllers with simple structures [31], which are considered in our paper. Our controllers do not rely on realtime computation and can be designed based on offline-calibrated SS-CTM. Furthermore, they can be flexibly implemented in either a centralized or a decentralized manner. Here we build on our previous work which showed that capacity perturbations may destabilize onramp queues that are stable in the deterministic, nominal/average setting [5]. In particular, capacity fluctuations can induce new bottlenecks and the nominally designed controllers can fail to mitigate traffic queues at these bottlenecks. Some attempts to solve this problem have been reported in the literature. One approach is to estimate capacity drop and design control laws based on a modified fundamental diagram [32]. Although the capacity drop in this method is explicitly modeled by the relation between capacity and density, it does not account for perturbations caused by other factors. Robust control may be also applied based on appropriately defined uncertainty sets [33–36]. However, our paper is expressly driven by the need to handle stochastic capacity perturbations, including the ones with low probability of occurrence. There exists recent work that studies highway control under stochastic perturbations [37, 38]. However, the body of work is somewhat limited in its treatment of stability and does not provide resiliency guarantees against stochastic capacity.

1.3 Our contributions

We formalize the notion of resilient ramp metering for stochastic capacity, and address two main control design questions:

- (i) How to formulate an optimization model with stability constraint and control cost related to queue size or throughput?
- (ii) How to obtain practically relevant control policies by solving this model when ramp controllers are coupled?

We address (i) by exploiting the Foster-Lyapunov criterion [39]. This criterion leads to the *drift condition* for the feedback-controlled SS-CTM and it is sufficient to ensure stability of the controllers. The generic form of Foster-Lyapunov criterion requires verifying the drift condition everywhere over the state space, but we simplify it by constructing a bounded invariant set (a subset of the state space) and show that one can instead verify the drift condition over the invariant set. Second, we utilize the drift condition to obtain an upper bound of the buffer queue size for a given control law and traffic demand, and a corresponding lower bound of throughput. Our design objective can thus be formulated as problem of minimizing the queue size given traffic demand subject to the stability constraint. Importantly, we use the upper bound as a proxy for the exact queuing cost. The numerical examples in Sections 3 and 4 show that this bound is reasonably tight in practice.

To address (ii), we develop localized and partially coordinated reformulations of the general coordinated control design problem. These reformulations may reduce control efficiency somewhat, but provide tractable means to solve large-scale problems. The localized ramp metering is designed independently of other ramp controllers. For this reformulation, we propose a Lyapunov function based on the insights about the traffic dynamics; this simplifies both the stability condition (Theorem 1) and control objective. Then the controller can be obtained by solving a bi-level program with a non-convex inner problem. The technique of localized reformulation can also be applied to the fully coordinated control design (Theorem 2), which inspires a partially coordinated reformulation. We note that a fully coordinated design accounts for the interactions among ramp controllers, while the partially coordinated approach only considers the impacts of downstream ramp metering on the upstream ones. Essentially, the latter decomposes the coordination problem into a set of interconnected subproblems and solves them one-by-one from the downstream to the upstream. We also present the corresponding stability condition (Theorem 3) and numerically show in Section 4 that it can yield a good approximate solution.

Finally, we validate our approach using the I-210E case study introduced in Fig. 1(a). Two benchmarks are considered, one with the localized ALINEA and the other with the coordinated METALINE. Numerical evaluation shows that, compared to ALINEA and MET-ALINE, our approach is more efficient in terms of reducing total vehicle hours (both on the mainline and at the on-ramps). Our localized and partially coordinated control design reduced total vehicle hours by 8.3% and 9.9% respectively, while ALINEA and MEATLINE contributed reductions of 5.1% and 6.2% respectively. Our results suggest that the existing methods for classical ramp metering can be refined to account for stochastic capacity perturbations, and our approach is useful in providing resiliency guarantees in terms to stability and performance.

The rest of this paper is organized as follows. We first introduce the SS-CTM and formulate the control problem in Section 2. The following Sections 3 and 4 focus on localized and coordinated ramp metering, respectively. Then, Section 5 presents our case study. Finally, we summarize the paper and discuss the future research in Section 6.

2 Modeling and formulation

2.1 Stochastic traffic model

We consider a highway with K mainline cells, K on-ramp buffers, and K off-ramps, as shown in Fig. 3. The first buffer is not an actual on-ramp; instead, it represents the upstream highway section and stores the upstream mainline traffic. Each cell k has the following parameters: length l_k (km), free-flow speed v_k (km/hr), congestion wave speed w_k (km/hr), jam density n_k^{jam} (veh/km) and mainline ratio $\beta_k \in [0, 1]$. Here β_k denotes the fraction of traffic from cell k entering cell k + 1; the remaining traffic flow leaves the highway at the kth off-ramp. Without loss of generality, we let $\beta_K = 0$. The kth buffer has a capacity U_k (veh/hr) and is subject to a demand $\alpha_k \in [0, U_k]$. We assume that both α_k and β_k are constant. The main reason is that the traffic model is considered for design of ramp metering which in practice is only turned on in peak hours [40] when traffic demands are steady. Note that ramp metering regulates the flow r_k from buffer k to cell k for $k = 2, 3, \dots, K$; see Fig. 3. The continuous state of the highway is (q, n), where $q = [q_1, \dots, q_K]^T$ is the vector of buffer queues and $n = [n_1, \dots, n_K]^T$ is the vector of traffic densities in mainline cells. The set of permissible queue lengths is $\mathcal{Q} := \mathbb{R}_{\geq 0}^K$, and the set of traffic densities is $\mathcal{N} := \prod_{k=1}^K [0, n_k^{jam}]$. Hence, the continuous state space is $\mathcal{Q} \times \mathcal{N}$.

In our stochastic traffic flow model, the state of the Markov process is referred to as *mode*, and we denote by $S := \{1, 2, ..., m\}$ the set of modes. Every mode $s \in S$ is associated with a vector of cell capacities $[F_{1,s}, \cdots, F_{K,s}]^{\mathrm{T}}$. Thus stochastic capacity is captured by

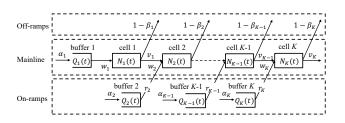


Figure 3: A highway with K cells, K buffers and K off-ramps.

the mode transition. Let S(t) be the mode at time t. We assume that the Markov process $\{S(t); t \ge 0\}$ is ergodic. It indicates that the Markov process returns to any state in a finite time almost surely. This assumption is reasonable, considering recurrent traffic jam day by day and underlying capacity variation [5].

Let $\{\lambda_{s,s'}; s, s' \in S\}$ denote the inter-mode transition rates. Without loss of generality, we let $\lambda_{s,s} = 0$ for all $s \in S$. Hence, we have $\Pr\{S(t+\delta) = s' | S(t) = s\} = \lambda_{s,s'}\delta + o(\delta)$, where δ is an infinitesimal time increment. The assumption of ergodicity means that a unique vector of steady-state probabilities $p = [p_1, \dots, p_m]^T$ exists such that

$$\sum_{s'\in\mathcal{S}} p_{s'}\lambda_{s',s} = \sum_{s'\in\mathcal{S}} p_s\lambda_{s,s'}, \ s\in\mathcal{S},$$
(1a)

$$\sum_{s \in S} p_s = 1, \tag{1b}$$

$$p_s \ge 0, \ s \in \mathcal{S},$$
 (1c)

where (1a) denotes the equilibrium of steady-state distribution. We assume that each mode s associated with $[F_{1,s}, \dots, F_{K,s}]^{\mathrm{T}}$ and the transition rates $\lambda_{s,s'}$ are calibrated in advance. The calibration details are available in [15].

For each k, we define

$$\bar{F}_k := \sum_{s \in \mathcal{S}} p_s F_{k,s}, \ F_k^{\max} := \max_{s \in \mathcal{S}} F_{k,s}, \ F_k^{\min} := \min_{s \in \mathcal{S}} F_{k,s},$$

which can be interpreted as the mean, the maximal, and the minimal capacity of cell k, respectively. We recognize F_k^{max} as the nominal capacity of cell k and define the nominal critical density as $n_k^c := F_k^{\text{max}}/v_k$. Following [11], we assume

$$v_k n_k^c \le w_k (n_k^{\text{jam}} - n_k^c), \tag{2}$$

which implies the receiving flow is not less than the sending flow at the nominal critical density n_k^c .

For notational convenience, we use $\phi = (s, q, n)$ to denote hybrid state and $\Phi(t) = (S(t), Q(t), N(t))$ to denote (hybrid) stochastic process. Using this convention, we let $Q_k(t)$ be the queue length in the *k*th on-ramp and $N_k(t)$ denote the traffic density in the *k*th cell at time *t*, and thus $Q(t) = [Q_1(t), \dots, Q_K(t)]^T \in \mathcal{Q}$ and $N(t) = [N_1(t), \dots, N_K(t)]^T \in \mathcal{N}$.

The following specifies the flow functions and traffic dynamics. First, the mainline inflow r_1 is given by

$$r_1(q_1, n_1) = \begin{cases} \min\{\alpha_1, w_1(n_1^{jam} - n_1)\} & q_1 = 0, \\ \min\{U_1, w_1(n_1^{jam} - n_1)\} & q_1 > 0. \end{cases}$$
(3)

For $k = 2, \dots, K$, the controlled on-ramp flow r_k^{μ} from buffer k to cell k is given by

$$r_k^{\mu}(q_k, n) = \begin{cases} \min\{\alpha_k, w_k(n_k^{jam} - n_k), \mu_k(n)\} & q_k = 0, \\ \min\{U_k, w_k(n_k^{jam} - n_k), \mu_k(n)\} & q_k > 0, \end{cases}$$
(4)

where $\mu_k(n)$ denotes the control input from on-ramp k. Then the *outflow* f_k^{μ} from cell k is given by

$$f_k^{\mu}(\phi) = \min\left\{ v_k n_k, F_{k,s}, \frac{1}{\beta_k} \left(w_{k+1} (n_{k+1}^{\text{jam}} - n_{k+1}) - r_{k+1}^{\mu} (q_{k+1}, n) \right) \right\}, \ k = 1, \cdots, K - 1,$$
(5a)

$$f_K^{\mu}(\phi) = \min\{v_K n_K, F_{K,s}\}.$$
(5b)

Note that (5a) indicates higher merging priority of on-ramp flows and the first-in-first-out rule for off-ramp flows [3]. Also (5b) indicates no bottlenecks downstream of cell K.

We consider that on-ramp flows are regulated by *affine controllers* [41]. This control law is favored because the simple state feedback can achieve performance comparable to that of more sophisticated methods [42]. Specifically, the control policy $\mu : \mathcal{N} \to \mathbb{R}^{K-1}_{>0}$ is given by

$$\mu_k(n) = u_k - \kappa_k n_k, \ k = 2, \dots, K,\tag{6}$$

where the controller μ_k parameterized by u_k and κ_k limits the ramp flow based on the traffic density n_k . It indicates that $\mu_k(n)$ monotonically decreases as the downstream traffic density n_k increases. The proposed ramp metering (6) relies on local measurements, similar to the classical ALINEA.

In the following, we denote by $r_k^{\mu}(q_k, n_k)$ the on-ramp flows. The control parameters u_k and κ_k can be optimized in either a localized or a coordinated manner. The optimal values of these parameters rely on the problem settings, such as traffic demand and capacity fluctuation. For example, when mainline demand increases, the designed ramp metering tends to be more aggressive with smaller u_k or larger κ_k ; see Fig. 6. Note that our approach does not necessarily require an affine control. More sophisticated ramp metering, such as piecewise affine controllers [43], can be readily considered by modifying the boundaries (8a)-(8f) of the invariant set presented next.

By the conservation of flow, the dynamics of the on-ramp queues Q(t) and traffic densities N(t) can be define below:

$$\dot{Q}_1^{\mu}(\phi) = \alpha_1 - r_1(q_1, n_1),$$
(7a)

$$\dot{N}_1^{\mu}(\phi) = (r_1(q_1, n_1) - f_1^{\mu}(\phi))/l_1,$$
(7b)

$$Q_k^{\mu}(\phi) = \alpha_k - r_k^{\mu}(q_k, n_k), \ k \ge 2,$$
(7c)

$$\dot{N}_{k}^{\mu}(\phi) = (\beta_{k-1}f_{k-1}^{\mu}(\phi) + r_{k}^{\mu}(q_{k}, n_{k}) - f_{k}^{\mu}(\phi))/l_{k}, \ k \ge 2.$$
(7d)

For notional convenience, we define the vector fields $G^{\mu}(\phi) := [\dot{Q}_{1}^{\mu}, \dots, \dot{Q}_{K}^{\mu}(\phi)]^{\mathrm{T}}$ and $H^{\mu}(\phi) := [\dot{N}_{1}^{\mu}, \dots, \dot{N}_{K}^{\mu}(\phi)]^{\mathrm{T}}$. One can show that G^{μ} and H^{μ} are continuous and bounded and that Q(t) and N(t) are continuous in time t [5].

Finally, we present lower and upper boundaries of traffic densities used for control design. For a set $S \times \mathcal{E} \subseteq S \times \mathcal{Q} \times \mathcal{N}$, we say n_k^* is a lower bound (resp. upper bound) of density n_k over $S \times \mathcal{E}$ if $H_k^{\mu}(\phi) \ge 0$ (resp. $H_k^{\mu}(\phi) \le 0$) for any $\phi \in \{(s,q,n) \in S \times \mathcal{E} | n_k = n_k^*\}$. We define lower bounds (8a)-(8d) and upper bounds (8e)-(8f) as follows:

$$\underline{n}_1 := \frac{\min\{\alpha_1, F_1^{\max}\}}{v_1},\tag{8a}$$

$$\underline{n}_{k} := \frac{\min\{\beta_{k-1}\min\{v_{k-1}\underline{n}_{k-1}, F_{k-1}^{\min}\} + \alpha_{k}, F_{k}^{\max}\}}{v_{k}}, k \ge 2,$$
(8b)

$$\underline{\tilde{n}}_1 := \frac{\min\{U_1, F_1^{\max}\}}{v_1},\tag{8c}$$

$$\underline{n}_{k}^{\mu} := \min\{\nu_{k}^{\mu}, \frac{F_{k}^{\max}}{v_{k}}\}, \ k \ge 2,$$
(8d)

$$\bar{n}_k := n_k^{\text{jam}} - \frac{F_k^{\text{min}}}{w_k}, \ k \le K,$$
(8e)

$$\tilde{n}_{k}^{\mu} := n_{k}^{\text{jam}} - \frac{1}{w_{k}} \min\{F_{k}^{\min}, \frac{R_{k+1}}{\beta_{k}}\}, k \le K - 1,$$
(8f)

where ν_k^{μ} is a solution of

$$\beta_{k-1}\min\{v_{k-1}\underline{n}_{k-1}, F_{k-1}^{\min}\} + r_k^{\mu}(1, \nu_k^{\mu}) = v_k \nu_k^{\mu}$$

and

$$R_{k+1} := \min_{n_{k+1} \in [\underline{n}_{k+1}, \tilde{n}_{k+1}^{\mu}]} w_{k+1} (n_{k+1}^{jam} - n_{k+1}) - r_{k+1}^{\mu} (1, n_{k+1})$$

denotes the minimum receiving flow of cell k + 1 for mainline traffic. Note that ν_k^{μ} is unique because of the monotonicity of μ . (8a)-(8b) denote the lower bound of n_k if there is no queue in buffer k, while (8c)-(8d) mean the lower bound of n_k if buffer k has queuing flow. (8e) represents the upper bound of n_k if cell k is free from downstream congestion, while (8f) indicates the upper bound of n_k if the outflow from cell k is affected by downstream congestion. The superscript μ indicates the dependency of boundaries on the control law μ .

2.2 Problem formulation

Our control objective is to stabilize and improve highway system performance in the face of capacity perturbations. For performance metric under control policy μ , we consider *time-averaged queue size* \bar{Q}^{μ} in the buffers (on-ramps and upstream mainline). This quantity is useful for our stability analysis. It is also a typical cost function of in control of stochastic queuing/fluid models [44], and is related to the practical performance metric vehicle hours traveled [21].

We consider the following notion of stability: the buffer queues are *stable* if there exists $Z < \infty$ such that for each initial condition $\phi(0) \in \mathcal{S} \times \mathcal{Q} \times \mathcal{N}$,

$$\limsup_{t \to \infty} \frac{1}{t} \int_{\tau=0}^{t} \mathbb{E} \Big[\sum_{k=1}^{K} Q_k^{\mu}(\tau) \Big] \mathrm{d}\tau \le Z, \tag{9}$$

where $Q_k^{\mu}(\tau)$ denotes the queue size in the k-th buffer under the control law μ . Practically, this notion indicates that the time-averaged queue lengths in all buffers are bounded regardless of the initial condition. For stable buffer queues, the time-averaged queue size converges to \bar{Q}^{μ} almost surely (a.s.):

$$\lim_{t \to \infty} \frac{1}{t} \int_{\tau=0}^{t} \left(\sum_{k=1}^{K} Q_k^{\mu}(\tau) \right) \mathrm{d}\tau = \bar{Q}^{\mu} \ a.s.$$
(10)

We now state our problem formulation:

(P₀)
$$\min_{\mu} \bar{Q}^{\mu}$$

s.t. every buffer queue is bounded on average. (11)

The problem P_0 aims at improving the system performance subject to the stability constraint (11). Note that the objective function comprises queues both at on-ramps and upstream mainline. Shorter on-ramp queues indicates less queuing time at on-ramps whereas shorter upstream mainline queue implies less severe mainline congestion.

In the following, we apply the *Foster-Lyapunov criterion* to express P_0 mathematically. The criterion presents a sufficient condition for (9) and is stated below:

Foster-Lyapunov criterion [39]. Consider a Markov process X(t) with state space \mathcal{X} and infinitesimal generator \mathscr{L} . If there exists a Lyapunov function $V : \mathcal{X} \to \mathbb{R}_{\geq 0}$ and constants $c > 0, d < \infty$ satisfying

$$\mathscr{L}V(x) \le -cg(x) + d, \ \forall x \in \mathcal{X},$$
(12)

then for each initial condition $x \in \mathcal{X}$

$$\limsup_{t \to \infty} \frac{1}{t} \int_{\tau=0}^{t} \mathbb{E}[g(X(t))] d\tau \le \frac{d}{c}.$$
(13)

We refer to (12) as the *drift condition*. Noting that the traffic model SS-CTM belongs to piecewise deterministic Markov process [5], we have

$$\mathscr{L}V(\phi) = G^{\mu}(\phi)^{\mathrm{T}} \nabla_{q} V(\phi) + H^{\mu}(\phi)^{\mathrm{T}} \nabla_{n} V(\phi) + \sum_{s' \in \mathcal{S}} \lambda_{s,s'} (V(s',q,n) - V(s,q,n))$$
(14)

for any Lyapunov function $V : \mathcal{S} \times \mathcal{Q} \times \mathcal{N} \to \mathbb{R}_{\geq 0}$.

The criterion states that g(X(t)) is bounded on average with an upper boundary d/c if the drift condition (12) holds for g. Practically, the choice of g is application dependent. For our problem, we let

$$g(\phi) = \sum_{k=1}^{K} q_k,\tag{15}$$

i.e., the sum of buffer queue sizes. Hence, the Foster-Lyapunov criterion can be used to bound time-averaged buffer size.

Importantly, to ensure stability, we do not need to verify the drift condition (12) over $S \times Q \times N$. We only need to consider initial conditions in an *invariant set* [5], denoted by $\mathcal{M}^{\mu} \subseteq Q \times \mathcal{N}$, where the superscript μ indicates the dependency of \mathcal{M}^{μ} on μ . An invariant set \mathcal{M}^{μ} is a closed set such that $(Q(t), N(t)) \in \mathcal{M}^{\mu}$ for $t \geq 0$ given any initial condition $\phi \in S \times \mathcal{M}^{\mu}$.

Since it is hard to compute \bar{Q}^{μ} analytically, we choose the upper bound d/c of \bar{Q}^{μ} as the control objective. Given a invariant set \mathcal{M}^{μ} and a Lyapunov function $V : \mathcal{S} \times \mathcal{M}^{\mu} \to \mathbb{R}_{\geq 0}$, the problem P_0 can be approximated as follows:

$$(\mathbf{P}_{1}) \min_{\substack{\mu;c,d>0}} \frac{d}{c}$$

s.t. $G^{\mu}(\phi)^{\mathrm{T}} \nabla_{q} V(\phi) + H^{\mu}(\phi)^{\mathrm{T}} \nabla_{n} V(\phi)$
 $+ \sum_{s' \in \mathcal{S}} \lambda_{s,s'} (V(s',q,n) - V(\phi)) \leq -c \sum_{1 \leq k \leq K} q_{k} + d,$
 $\forall \phi = (s,q,n) \in \mathcal{S} \times \mathcal{M}^{\mu},$ (16)

where the constraint (16) is derived by plugging (14)-(15) into (12). The problem P_1 models simultaneous control of multiple ramps (i.e., coordinated control design).

In general, P_1 is suboptimal to the original problem P_0 , since the upper bound d/c is a proxy for the mean queue length \bar{Q}^{μ} . Still, directly solving P_1 is challenging, because the objective function is non-convex and the constraint (16) can be non-convex for a general Lyapunov function $V(\phi)$. Besides, the constraint (16) is infinite dimensional. To address these issues, we first consider localized ramp metering in Section III and reformulate P_1 as a bi-level program that can be solved quickly. Then we consider coordinated ramp metering in Section IV and provide another bi-level program as well. For the large-scale coordinated control, we present a partially coordinated approach that decomposes the problem into a series of sub-problems. Our numerical example later demonstrates that this approach can provide a good quality solution.

3 Localized control design

We begin by focusing on the design of localized ramp metering for a two-cell highway section illustrated by Fig. 4. Cells 1 and 2 (mainline) and buffer 2 (on-ramp) make up a typical merging area, which in practice may become a bottleneck due to merging conflicts and capacity perturbations [10]. We assume that the outflow from cell 2 discharges with free-flow speed when cell 2 is congested. The control policy μ^{lo} regulates the flow r_2^{lo} from buffer 2 to cell 2. Here we use the superscript "lo" to indicate localized control. This ramp metering is localized because it focuses on control of the two-cell segment and is designed independently of its upstream or downstream ramp meters. In this section, we show that such a controller can be obtained by solving a bi-level program P₂. To solve P₂, we perform a grid search over the set of control parameters, and solve a quadratic program for each of candidate parameters.

Next, we present the stability condition of two-cell model and illustrate the localized control design.

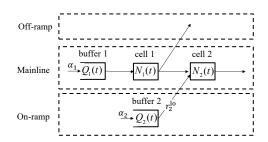


Figure 4: Two-cell highway section.

3.1 Main result

Our approach consists of two steps: 1) finding a set of stabilizing controllers and 2) determining an "optimal" stabilizing controller. Essentially, we first convert the stability constraint (16) to an easy-to-check criterion for determining whether a localized controller is stabilizing. This is achieved by specifying the Lyapunov function $V(\phi)$ and the invariant set \mathcal{M}^{μ} in P₁, both which are informed by the two-cell highway dynamics.

Intuitively, the highway section is stable if the time-averaged net flow during congestion period is negative. Here the net flow refers to inflow minus outflow, and the congestion indicates that there are queuing vehicles in buffers 1 or 2. Formally, given $\phi = (s, q, n)$, we define

$$D_{1}^{\text{lo}}(\phi) := \left(G_{1}^{\text{lo}}(\phi) + l_{1}H_{1}^{\text{lo}}(\phi)\right) + \beta_{1}\left(G_{2}^{\text{lo}}(\phi) + \rho_{2}(n)l_{2}H_{2}^{\text{lo}}(\phi)\right),$$
(17a)

$$D_{2}^{\rm lo}(\phi) := \beta_1 \Big(G_1^{\rm lo}(\phi) + l_1 H_1^{\rm lo}(\phi) \Big) \\ + \Big(G_2^{\rm lo}(\phi) + \rho_2(n) l_2 H_2^{\rm lo}(\phi) \Big),$$
(17b)

where $\rho_2(n)$ is a weight function. We use the superscript "lo" instead of μ to emphasize the dependence on localized control. We interpret $D_1^{\text{lo}}(\phi)$ as a combination of weighted net flows of the cells downstream of buffer 1 (i.e., cells 1 and 2) and $D_2^{\text{lo}}(\phi)$ as a weighted net flow of the cell downstream of buffer 2 (i.e., cell 2). To see this, let us consider $\rho_2(n) \equiv 1$ and obtain

$$D_1^{\rm lo}(\phi) = (1 - \beta_1^2)(\alpha_1 - f_1^{\rm lo}(\phi)) + \beta_1(\beta_1\alpha_1 + \alpha_2 - f_2^{\rm lo}(\phi)),$$

$$D_2^{\rm lo}(\phi) = \beta_1\alpha_1 + \alpha_2 - f_2^{\rm lo}(\phi).$$

Clearly, $\alpha_1 - f_1^{\text{lo}}(\phi)$ is the net flow of cell 1 and $\beta_1 \alpha_1 + \alpha_2 - f_2^{\text{lo}}(\phi)$ is the net flow of cell 2. Although the simple weight function leads to an intuitive definition of weighted net flows $D_1^{\text{lo}}(\phi)$ and $D_2^{\text{lo}}(\phi)$, these quantities neglect the on-ramp flow r_2^{lo} that merges into mainline traffic. Hence $\rho_2(n) \equiv 1$ typically does not provide a tight stability result. Instead, we choose the following weight function:

$$\rho_2(n) = (n_2 - \underline{n}_2) / (\bar{n}_2 - \underline{n}_2), \tag{18}$$

where \underline{n}_2 and \overline{n}_2 are given by (8b) and (8e), respectively. This new weight function ensures that $H_2^{\text{lo}}(\phi)$ has more influence on the net flow when the traffic density n_2 is higher. Besides, it leads to an efficiently solvable control design problem.

Noting $\phi = (s, q, n)$, we let

$$D_{k,s}^{\mathrm{lo}}(\mathcal{E}) := \max_{(q,n)\in\mathcal{E}} D_k^{\mathrm{lo}}(\phi), \ k = 1,2$$

$$\tag{19}$$

denote the maximum net flow over a given traffic state set \mathcal{E} under mode s and the control policy μ^{lo} . Then we consider two sets of (q_1, q_2, n_1, n_2) :

$$\mathcal{E}_{1}^{\text{lo}} := (\{1\} \times \{0\} \times \{\underline{n}_{1}\} \times [\underline{n}_{2}, \overline{n}_{2}]) \\ \cup (\{1\} \times \{1\} \times \{\underline{n}_{1}\} \times [\underline{n}_{2}^{\text{lo}}, \overline{n}_{2}]),$$
(20a)

$$\mathcal{E}_2^{\mathrm{lo}} := \{0\} \times \{1\} \times \{\underline{n}_1\} \times [\underline{n}_2^{\mathrm{lo}}, \bar{n}_2], \qquad (20\mathrm{b})$$

which is \underline{n}_1 , \underline{n}_1 , \underline{n}_2 , \overline{n}_2 and $\underline{n}_2^{\text{lo}}$ are given by (8a)-(8f). Note that $\mathcal{E}_k^{\text{lo}}$, k = 1, 2, denotes a set of states with vehicles queuing in buffer k (i.e., congestion in buffer k). It turns out that we only need to consider maximal net flows over these two sets.

We are now ready to state the main result of this section:

Theorem 1 Consider the two-cell highway model with an affine control policy μ^{lo} . Then, the highway model is stable if

$$\bar{D}^{\mathrm{lo}} := \max_{k=1,2} \sum_{s \in \mathcal{S}} p_s D_{k,s}^{\mathrm{lo}}(\mathcal{E}_k^{\mathrm{lo}}) < 0,$$
(21)

where $\{p_s; s \in S\}$ is the solution to (1a)-(1c). Furthermore, if (21) holds, the on-ramp queues are upper-bounded by

$$\limsup_{t \to \infty} \frac{1}{t} \int_{\tau=0}^{t} \mathbb{E}[|Q_1(\tau) + Q_2(\tau)|] d\tau \le -\frac{d}{\bar{D}^{\text{lo}}},\tag{22}$$

where $d \in (0, \infty)$ is a constant independent of μ^{lo} .

Theorem 1 is proved by introducing the piecewise Lyapunov function $V^{\text{lo}}(\phi)$ and the invariant set \mathcal{M}^{lo} ; see Appendix B. Here "piecewise" accounts for finite modes of the Markov process. We refer to \overline{D}^{lo} as the *mean drift*. In other words, the above result says that the two-cell system is stable and the buffer queue size is bounded on average if the mean drift is negative. The negative mean drift (21) indicates that when there are queuing vehicles at buffer $k \in \{1, 2\}$, the expected net flow of its downstream cells is negative. In that case, the traffic densities at the downstream cells tend to decrease in the long term and do not always block the queue discharge from buffer k.

Now we present the controller design based on the stability criterion. Because d is independent of μ^{lo} , minimizing the upper bound $-d/\bar{D}^{\text{lo}}$ is equivalent to minimizing the negative mean drift \bar{D}^{lo} . Thus, the objective function of P₁ can be replaced by \bar{D}^{lo} . The control design for the two-cell highway section can be formulated as

$$\min_{u_2,\kappa_2>0} \bar{D}^{\rm lo} \ s.t. \ \bar{D}^{\rm lo} < 0,$$

where u_2 and κ_2 are control parameters (see (6)). Substituting the traffic dynamics (7a)-(7d) into (21), we can write the above problem as:

$$\begin{aligned} &(\mathbf{P}_{2}) \min_{u_{2},\kappa_{2}>0,\bar{D}<0} \bar{D} \\ &s.t. \ \bar{D} \geq \sum_{s\in\mathcal{S}} p_{s} \max_{(q,n)\in\mathcal{E}_{1}^{\mathrm{lo}}} \alpha_{1} + \alpha_{2} - (1 - \beta_{1}^{2}\rho_{2}(n))f_{1}^{\mathrm{lo}}(\phi) \\ &- \beta_{1}(1 - \rho_{2}(n))r_{2}^{\mathrm{lo}}(q_{2}, n_{2}) - \beta_{1}\rho_{2}(n)f_{2}^{\mathrm{lo}}(\phi), \\ &\bar{D} \geq \sum_{s\in\mathcal{S}} p_{s} \max_{(q,n)\in\mathcal{E}_{2}^{\mathrm{lo}}} \beta_{1}\alpha_{1} + \alpha_{2} - \beta_{1}(1 - \rho_{2}(n))f_{1}^{\mathrm{lo}}(\phi) \\ &- (1 - \rho_{2}(n))r_{2}^{\mathrm{lo}}(q_{2}, n_{2}) - \rho_{2}(n)f_{2}^{\mathrm{lo}}(\phi), \end{aligned}$$
(23a)

where \bar{D} is an auxiliary variable. Clearly, if P_2 is feasible we have $\bar{D}^* = \bar{D}^{lo*}$ at optimality.

In the above bi-level optimization program, u_2 , κ_2 and \overline{D} are the upper-level decision variables and q_1 , q_2 , n_1 and n_2 are the lower-level decision variables. The upper-level variables are interlinked with the lower-level variables by multiplication in the non-convex lower-level objective function. Given u_2 and κ_2 , the lower-level problem essentially involves a finite number of non-convex quadratic problems. Fortunately, modern solvers such as Gurobi [45] can quickly solve such problems to global optimality. Besides, in practice, u_2 and κ_2 take values from compact intervals. Thus, we can compute the designed controller via a grid search over that ranges of u_2 and κ_2 .

The drift condition (21) may not hold under high traffic demand, which means that we cannot conclude stability or the system might be unstable. In that case, the program P_2 can become infeasible. In peak hours when demands exceed highway capacity, a reasonable strategy is to maximize the throughput [46]. Thus, we consider an alternative reformulation \tilde{P}_2 that maximizes the mainline throughput:

$$\begin{split} (\tilde{P}_{2}) & \max_{u_{2},\kappa_{2},\tilde{\alpha}_{1}>0,\bar{D}<0} \tilde{\alpha}_{1} \\ s.t. \ \bar{D} \geq \sum_{s\in\mathcal{S}} p_{s} & \max_{(q,n)\in\mathcal{E}_{1}^{\text{lo}}} \tilde{\alpha}_{1} + \alpha_{2} - (1-\beta_{1}^{2}\rho_{2}(n))f_{1}^{\text{lo}}(\phi) \\ & -\beta_{1}(1-\rho_{2}(n))r_{2}^{\text{lo}}(q_{2},n_{2}) - \beta_{1}\rho_{2}(n)f_{2}^{\text{lo}}(\phi), \\ & \bar{D} \geq \sum_{s\in\mathcal{S}} p_{s} & \max_{(q,n)\in\mathcal{E}_{2}^{\text{lo}}} \beta_{1}\tilde{\alpha}_{1} + \alpha_{2} - \beta_{1}(1-\rho_{2}(n))f_{1}^{\text{lo}}(\phi) \\ & -(1-\rho_{2}(n))r_{2}^{\text{lo}}(q_{2},n_{2}) - \rho_{2}(n)f_{2}^{\text{lo}}(\phi), \end{split}$$
(24a)

where $\tilde{\alpha}_1$ denotes a lower bound of the mainline throughput by noting that Theorem 1 is a sufficient condition.

While Theorem 1 is only a sufficient condition, it can yield a sufficient and necessary condition in special cases. Consider a particular case where the localized control decouples cells 1 and 2 in the following way:

$$w_2(n_2^{\text{jam}} - n_2) - r_2^{\text{lo}}(1, n_2) \ge \beta_1 F_1^{\text{max}}, \ \forall n_2 \in [\underline{n}_2, \bar{n}_2],$$
 (25)

which means that the outflow from cell 1 is not impeded by the traffic in cell 2 and buffer 2. If the decoupled two-cell highway model satisfies the following conditions (26a)-(26c), then our stability criterion is sufficient and necessary:

Corollary 1 Consider the two-cell highway model such that

$$U_1 \ge F_1^{\max},\tag{26a}$$

$$\beta_1 F_1^{\min} + r_2^{\text{lo}}(0, n_2^c) \ge F_2^{\max},$$
(26b)

$$\beta_1 \alpha_1 + r_2^{\rm lo}(1, n_2^c) \ge F_2^{\rm max}.$$
 (26c)

Then, the highway model is stable if and only if

$$\alpha_1 < F_1, \tag{27a}$$

$$\beta_1 \alpha_1 + \alpha_2 < \bar{F}_2. \tag{27b}$$

Corollary 1 is proved in Appendix E. The condition (26a) states that the buffer 1 is not the bottleneck upstream of cell 1. The condition (26b) indicates that cell 2 is the bottleneck if cell 1 is congested but there are no queues at the on-ramp. The condition (26c) says that cell 2 is the bottleneck if cell 1 is uncongested but there is a queue at the on-ramp.

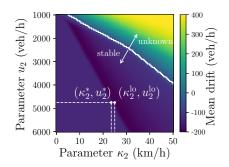
3.2 Numerical example

Consider the two-cell highway section in Fig. 4 with the parameters in Table 1. The capacity of cell 2 switches between 3000 veh/hr and 6000 veh/hr and the transition rates $\lambda_{1,2}$ and $\lambda_{2,1}$ are set based on practical values (see the calibration in Table 6).

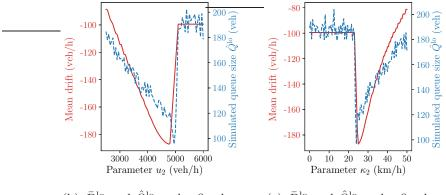
Parameter	Notation	Value	Unit
Free-flow speed	v_1, v_2	100	km/hr
Congestion-wave speed	w_1, w_2	25	$\mathrm{km/hr}$
Jam density	$n_1^{\mathrm{jam}}, n_2^{\mathrm{jam}}$	200, 300	veh/km
Mainline ratio	β_1	0.75	-
Two-mode capacity	$\begin{bmatrix} F_{1,1} & F_{2,1} \\ F_{1,2} & F_{2,2} \end{bmatrix}$	$\begin{bmatrix} 4000 & 6000 \\ 4000 & 3000 \end{bmatrix}$	veh/hr
Transition rate	$\lambda_{1,2}, \lambda_{2,1}$	0.9	/hr
On-ramp capacity	U_1, U_2	4000, 1200	veh/hr
Demand	α_1, α_2	3500,600	veh/hr

Table 1: Model parameters.

Fig. 5(a) presents the mean drift $\bar{D}^{\rm lo}$ for various values of u_2 and κ_2 . We use Theorem 1 to find the stable regime with negative $\bar{D}^{\rm lo}$. Since this theorem only states the sufficient condition for stability, it is unknown whether the regime with non-negative $\bar{D}^{\rm lo}$ is stable. But the result shows that $(\kappa_2^{\rm lo}, u_2^{\rm lo}) = (4750, 25)$ minimizes $\bar{D}^{\rm lo}$ and is the solution to P₂. We also simulated the model numerically and obtained the average value of the total queue length $\hat{Q}^{\mu} = \frac{1}{T} \sum_{t=1}^{T} (q_1^{\mu}(t) + q_2^{\mu}(t))$, where T denotes the number of simulation steps. We considered $T = 10^6$ with a step size $\Delta_t = 10$ seconds. The simulated value \hat{Q}^{μ} serves as an approximation of time-averaged value \bar{Q}^{μ} given by (10). It was found that $(\kappa_2^*, u_2^*) = (4750, 24)$ minimizes \hat{Q}^{μ} and can be seen as the solution to P₀. Clearly, the example demonstrates that the program P₂ can provide a good approximate solution for P₀. We further illustrate the correspondence between $\bar{D}^{\rm lo}$ and $\hat{Q}^{\rm lo}$ by fixing one control parameter and tuning the other. Fig. 5(b) shows the case where κ_2 is fixed to 25 km/h and u_2 ranges between 2500 veh/h and 6000 veh/h, and Fig. 5(c) presents the other case where u_2 equals 4750 veh/h and κ_2 varies from 0 km/h to 50 km/h. As expected, we find that too small or large parameters lead to undesirable queue sizes. For example, aggressive ramp metering with small u_2 will increase the on-ramp queue size; lax ramp metering with large u_2 yields the control input $\mu_2^{\rm lo}(n_2)$ always larger than on-ramp flow $r_2^{\rm lo}(q_2, n_2)$ and thus does not exert any control effect on the highway section.



(a) \overline{D}^{lo} under various (κ_2, u_2) : the solution (κ_2^*, u_2^*) to P₀ and the solution $(\kappa_2^{\text{lo}}, u_2^{\text{lo}})$ to P₂.



(b) \overline{D}^{lo} and \hat{Q}^{lo} under fixed κ_2 . (c) \overline{D}^{lo} and \hat{Q}^{lo} under fixed u_2 .

Figure 5: Empirical relationship between mean drift \overline{D}^{lo} and simulated queue size \hat{Q}^{lo} .

We also explore the impact of demands on the control design. Fig. 6(a) presents the relationship between the parameter u_2 and the mainline demand α_1 given the on-ramp demand $\alpha_2 = 600$ veh/h and the parameter $\kappa_2 = 25$ km/h; Fig. 6(b) presents the relationship between the parameter κ_2 and the mainline demand α_1 given the on-ramp demand $\alpha_2 = 600$ veh/h and the parameter $u_2 = 4750$ veh/h. Note that the drift condition fails to hold given $\alpha_1 \geq 3800$ veh/h. In that case, we turn to the program \tilde{P}_2 to find the control parameters. We observe that u_2 tends to decrease and κ_2 tends to increase when α_1 increases. This finding

indicates that our control design yields sensible controllers that further restrict on-ramp flows when the mainline congestion worsens._____

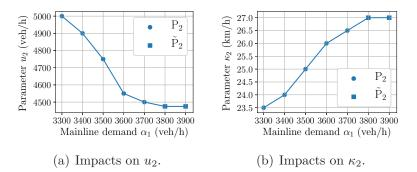


Figure 6: Impacts of demands on control parameters.

Next, we compare the proposed method with the classical control ALINEA that regulates on-ramp flows $\mu_k(t)$ via the following feedback:

$$\mu_k(t) = \mu_k(t-1) - K_R(n_k(t) - n_k^c), \tag{28}$$

where K_R is the control gain, $n_k(t)$ is the traffic density of cell k at time step t and n_k^c is the nominal critical density of cell k. ALINEA is essentially an integral controller and the literature suggested that the gain $K_R = 40 \text{ (km \cdot lane)/h}$ is a reasonable choice [20]. Fig. 7(a) illustrates the comparison given different mainline demands α_1 . Both ALINEA and our method contribute to the marginal reduction of queue sizes when α_1 is low. However, the ramp metering begins to work as the increasing mainline demand leads to long buffer queues; particularly our controller outperforms ALINEA in terms of shortening the queue size. Fig. 7(b) shows another comparison under perturbations in the mainline capacity $F_{2,2}$. Here we use $\sigma(F_2)$, standard deviation of $[F_{2,1}, F_{2,2}]$, as a proxy for capacity fluctuation. We again obtain similar performance improvement as Fig. 7(a). These numerical results suggest the benefit of our method in comparison to ALINEA in the face of stochastic capacity fluctuations.

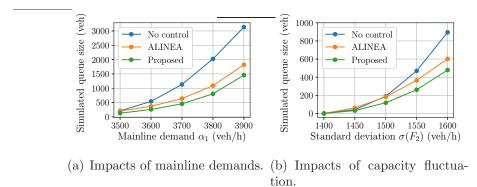


Figure 7: Control comparison given different mainline demand and perturbed capacity.

4 Coordinated control design

In principle, one can apply the localized control design to independently meter inflows through each on-ramp. However, this approach ignores the influence of downstream congestion. In practice, traffic jams can easily spill back and block the upstream on-ramps, especially when on-ramps are located closely. To address this issue, we propose a partially coordinated control design that sequentially determines ramp meters from the downstream to the upstream. Our main result of this section shows that the partial coordination can be addressed by sequentially solving optimization problems P_4^k for $k = K, K - 1, \dots, 2$, where each P_4^k can be solved analogously to P_2 .

We first discuss the fully coordinated control design problem that simultaneously designs multiple ramp controllers, because it motivates the partially coordinated design problem. Next we illustrate the latter's benefits via a numerical example.

4.1 Main result

We consider the fully coordinated ramp metering μ^{fc} applied to the *K*-cell highway shown in Fig. 3. Here the superscript "fc" indicates full coordination. To state the results, we first generalize the weighted net flows (17a)-(17b) for the *K*-cell highway as follows:

$$D_k^{\rm fc}(\phi) := \sum_{j=1}^{k-1} \gamma_{j,k} \Big(G_j^{\rm fc}(\phi) + l_j \rho_j(n) H_j^{\rm fc}(\phi) \Big) \\ + \sum_{j=k}^K \gamma_{k,j} \Big(G_j^{\rm fc}(\phi) + l_j \rho_j(n) H_j^{\rm fc}(\phi) \Big),$$
(29)

where

$$\gamma_{j,k} := \begin{cases} \prod_{\ell=j}^{k-1} \beta_{\ell} & j < k, \\ 1 & j = k, \end{cases}$$
(30)

and $\rho_j(n)$ is the weight function. We can interpret $D_k^{\text{fc}}(\phi)$ as a combination of weighted net flows (inflow minus outflow) of cells downstream of buffer k, namely cells $k, k + 1, \dots, K$. Note that $\gamma_{j,k}$ for j < k denotes the proportion of the mainline inflow of cell k to the outflow of cell j. Inspired by the discussion in Section III, we generally consider $\rho_1 \equiv 1$ and

$$\rho_j(n) := (n_j - \underline{n}_j) / (\tilde{n}_j^{\text{fc}} - \underline{n}_j), \ j = 2, \cdots, K.$$

Recalling our notation of hybrid state $\phi = (s, q, n)$, we denote the corresponding maximum net flow over a given traffic state set \mathcal{E} by

* *

$$D_{k,s}^{\mathrm{fc}}(\mathcal{E}) := \max_{(q,n)\in\mathcal{E}} D_k^{\mathrm{fc}}(\phi), \ k = 1, \cdots, K.$$
(31)

* *

We denote by

$$\mathcal{E}_{k}^{\text{fc}} := \bigcup_{\substack{i_{k}=1\\i_{j}\in\{0,1\}, 1\leq j\leq K, j\neq k}} \prod_{j=1}^{K} \mathcal{I}_{j,i_{j}}^{\text{fc}} \times \prod_{j=1}^{K} \mathcal{N}_{j,i_{j}}^{\text{fc}}$$
(32)

a set of the state $(q_1, \dots, q_K, n_1, \dots, n_K)$ with queuing traffic in buffer k, where

$$\mathcal{I}_{j,i_j}^{\rm fc} := \begin{cases} \{0\} & i_j = 0\\ \{1\} & i_j = 1 \end{cases}, \ \mathcal{N}_{j,i_j}^{\rm fc} := \begin{cases} [\underline{n}_j, \tilde{n}_j^{\rm fc}] & i_j = 0\\ [\underline{n}_j^{\rm fc}, \tilde{n}_j^{\rm fc}] & i_j = 1 \end{cases}.$$

Here i_j denotes whether there is a queue in buffer j.

We can now state the main result of this section:

Theorem 2 Consider a K-cell highway with an affine control policy μ^{fc} . Then, the highway model is stable if

$$\bar{D}^{\rm fc} := \max_{k=1,\cdots,K} \sum_{s\in\mathcal{S}} p_s D_{k,s}^{\rm fc}(\mathcal{E}_k^{\rm fc}) < 0,$$
(33)

where $\{p_s; s \in S\}$ is the solution to (1a)-(1c). Furthermore, if (33) holds, the buffer queues are upper-bounded by

$$\limsup_{t \to \infty} \frac{1}{t} \int_{\tau=0}^{t} \mathbb{E} \Big[\sum_{k=1}^{K} Q_k(\tau) \Big] d\tau \le -\frac{d}{\bar{D}^{\text{fc}}},$$
(34)

where $d \in (0, \infty)$ is a constant independent of μ^{fc} .

The proof of Theorem 2 is based on the piecewise Lyapunov function $V^{\text{fc}}(\phi)$ and the invariant set \mathcal{M}^{fc} ; see Appendix C. Recall from (6) that μ^{fc} is parameterized by $u, \kappa \in \mathbb{R}^{K-1}_{>0}$; thus we can apply Theorem 2 to recast P_1 as P_3 :

$$(\mathbf{P}_{3}) \min_{u,\kappa \in \mathbb{R}_{>0}^{K-1}, \bar{D} < 0} \bar{D}$$

$$s.t. \ \bar{D} \geq \sum_{s \in \mathcal{S}} p_{s} \max_{(q,n) \in \mathcal{E}_{k}^{\mathrm{fc}}} \left(\sum_{j=1}^{K} \tilde{\gamma}_{j,k} \alpha_{j} - \sum_{j=1}^{K} \left(\tilde{\gamma}_{j,k} \rho_{j}(n) - \beta_{j} \tilde{\gamma}_{j+1,k} \rho_{j+1}(n) \right) f_{j}^{\mathrm{fc}}(\phi)$$

$$- \sum_{j=1}^{K} \tilde{\gamma}_{j,k} \left(1 - \rho_{j}(n) \right) r_{j}^{\mathrm{fc}}(q_{j}, n_{j}) \right), \ 1 \leq k \leq K,$$

$$(35)$$

where \overline{D} is an auxiliary variable analogous to that in P₂, $\rho_{K+1}(n) := 0$, $\tilde{\gamma}_{j,k} := \gamma_{j,k}$ for $j \leq k$ and $\tilde{\gamma}_{j,k} := \gamma_{k,j}$ for j > k. The constraints (35) are derived by plugging (7a)-(7d) into (33). If P₃ is infeasible, we can reformulate it as a throughput-maximization problem analogous to \tilde{P}_2 . The fully coordinated control design problem is also a bi-level program with non-convex lower-level optimization. Solving it is more challenging than P₂, since both the lower- and upper-level decision variables increase with the scale of highway stretch. Consequently, it is even harder to find the globally optimal $u^{\rm fc}$ and $\kappa^{\rm fc}$ for realistic instances.

We propose a partially coordinated approach to address the computational issue of solving P_3 . The superscript "pc" indicates partial coordination. The design of the control law μ^{pc}

follows the procedure: we first design the controller μ_K^{pc} for ramp K, and then design the controller μ_{K-1}^{pc} for ramp K-1 based on the controller μ_K^{pc} , and so forth until all K-1 controllers are obtained.

To formulate the problem mathematically, we define

$$D_{k}^{pc}(\phi) := \sum_{j=1}^{k-1} \gamma_{j,k} \Big(G_{j}^{pc}(\phi) + l_{j} H_{j}^{pc}(\phi) \Big) + \sum_{j=k}^{K} \gamma_{k,j} \Big(G_{j}^{pc}(\phi) + l_{j} \rho_{j}(n) H_{j}^{pc}(\phi) \Big),$$
(36a)

$$D_{k,s}^{\mathrm{pc}}(\mathcal{E}) := \max_{(q,n)\in\mathcal{E}} D_k^{\mathrm{pc}}(\phi), \tag{36b}$$

where $\phi = (s, q, n)$ and \mathcal{E} is a given traffic state set. $D_k^{\text{pc}}(\phi)$ (resp. $D_{k,s}^{\text{pc}}(\mathcal{E})$) has a similar meaning to that of $D_k^{\text{fc}}(\phi)$ (resp. $D_{k,s}^{\text{fc}}(\mathcal{E})$). Note that we let

$$\rho_j(n) = \begin{cases} 1 & j = 1, 2, \cdots, k - 1, \\ (n_j - \bar{n}_j) / (\tilde{n}_j^{\text{pc}} - \bar{n}_j) & j = k, k + 1, \cdots, K \end{cases}$$

in $D_k^{\rm pc}(\phi)$, which is different from $D_k^{\rm fc}(\phi)$. It implies that when computing the net flow, the partially coordinated control design treats the upstream highway along with on-ramps as a single cell. We also define a set of $(q_k, q_{k+1}, \dots, q_K, n_{k-1}, n_k, \dots, n_K)$ for $k = 2, \dots, K$:

$$\mathcal{E}_{k}^{\mathrm{pc}} = \bigcup_{i_{k+1},\cdots,i_{K}\in\{0,1\}} \{1\} \times \prod_{j=k+1}^{K} \mathcal{I}_{j,i_{j}}^{\mathrm{pc}} \times \{\underline{n}_{k-1}\} \times [\underline{n}_{k}^{\mathrm{pc}}, \tilde{n}_{k}^{\mathrm{pc}}] \times \prod_{j=k+1}^{K} \mathcal{N}_{j,i_{j}}^{\mathrm{pc}},$$
(37)

where $\mathcal{I}_{j,i_j}^{\text{pc}}$ and $\mathcal{N}_{j,i_j}^{\text{pc}}$ are defined in a similar way to $\mathcal{I}_{j,i_j}^{\text{fc}}$ and $\mathcal{N}_{j,i_j}^{\text{fc}}$. The definition above indicates that when designing the controller μ_k^{pc} , the partial coordination only considers the cell k-1 among its upstream cells and buffers.

The controller $\mu_k^{\rm pc}$ parameterized by u_k and κ_k can be obtained by solving

(

$$\begin{aligned}
(\mathbf{P}_{4}^{k}) & \min_{u_{k},\kappa_{k}>0,\bar{D}_{k}<0} \bar{D}_{k} \\
s.t. & \bar{D}_{k} \geq \sum_{s \in \mathcal{S}} p_{s} \max_{(q,n) \in \mathcal{E}_{k}^{\mathrm{pc}}} \left(\sum_{j=1}^{K} \tilde{\gamma}_{j,k} \alpha_{j} - \sum_{j=k-1}^{K} \left(\tilde{\gamma}_{j,k} \rho_{j}(n) - \beta_{j} \tilde{\gamma}_{j+1,k} \rho_{j+1}(n)\right) f_{j}^{\mathrm{pc}}(\phi) \\
&- \sum_{j=k-1}^{K} \tilde{\gamma}_{j,k} \left(1 - \rho_{j}(n)\right) r_{j}^{\mathrm{pc}}(q_{j}, n_{j}) \right),
\end{aligned}$$
(38)

where \bar{D}_k is an auxiliary variable similar to that in P₂. For a particular P^k₄, the boundaries $\tilde{n}_k^{pc}, \dots, \tilde{n}_{K-1}^{pc}$ and $\underline{n}_{k+1}^{pc}, \dots, \underline{n}_K^{pc}$ are determined by the controllers $\mu_{k+1}^{pc}, \dots, \mu_K^{pc}$ that have been already computed while \underline{n}_k^{pc} relies on the controller μ_k^{pc} to be solved. Importantly, the dimension of the upper-level decision variables u_k, κ_k, \bar{D}_k in P^k₄ does not grow with the scale of highway stretch; thus, these problems can be sequentially solved analogous to P₂.

We also study the stability condition of the partially coordinated control design since P_4^k , $k = 2, \dots, K$, is based on simplifications of P_3 . The stability condition is stated as follows:

Theorem 3 Consider a K-cell highway section with an affine control policy μ^{pc} . Then, the highway model is stable if

$$\sum_{s \in \mathcal{S}} p_s D_{k,s}^{\mathrm{pc}}(\mathcal{E}_k^{\mathrm{pc}}) < 0, \ k = 1, 2, \dots, K,$$
(39)

where $\{p_s; s \in \mathcal{S}\}$ is the solution to (1a)-(1c), and $D_{k,s}^{pc}(\mathcal{E}_k^{pc})$ is given by (36b) and (37). \Box

The proof of Theorem 3 is given in Appendix D. Note that if P_4^k , $k = 2, \dots, K$, are all feasible, the verification of stability condition only requires to check (39) for k = 1, where $\mathcal{E}_1^{\text{pc}}$ is given by

$$\mathcal{E}_1^{\mathrm{pc}} = \bigcup_{i_2, \cdots, i_K \in \{0, 1\}} \{1\} \times \prod_{j=2}^K \mathcal{Q}_{j, i_j}^{\mathrm{pc}} \times [\underline{n}_1^{\mathrm{pc}}, \tilde{n}_1^{\mathrm{pc}}] \times \prod_{j=2}^K \mathcal{N}_{j, i_j}^{\mathrm{pc}}.$$

If P_4^k is infeasible for some k or (39) fails to holds, we can consider the partially coordinated control that maximizes the throughput, which is analogous to \tilde{P}_2 .

So far, we have discussed the localized, fully coordinated and partially coordinated control designs. The following case identifies the conditions when all three designs are equivalent.

Corollary 2 Consider a K-cell highway that is decoupled by a control policy μ^{pc} such that

$$w_{k+1}(n_{k+1}^{\text{jam}} - n_{k+1}) - r_{k+1}^{\text{pc}}(1, n_{k+1}) \ge \beta_k F_k^{\text{max}}$$

$$\forall n_{k+1} \in [\underline{n}_{k+1}, \bar{n}_{k+1}], \ k = 1, \cdots, K - 1.$$
(40)

If the controlled on-ramp flows satisfy

$$U_1 \ge F_1^{\max},\tag{41a}$$

$$\beta_{k-1}F_{k-1}^{\min} + r_k^{\rm pc}(0, n_k^c) \ge F_k^{\max},\tag{41b}$$

$$\sum_{i=1}^{k-1} \gamma_{i,k} \alpha_i + r_k^{\mathrm{pc}}(1, n_k^c) \ge F_k^{\mathrm{max}},\tag{41c}$$

then μ^{pc} parameterized by $u^{\text{pc}}, \kappa^{\text{pc}} \in \mathbb{R}_{>0}^{K-1}$ is also an optimal solution to P_2 and P_3 with $\rho_j \equiv 1$ for $j = 1, 2, \dots, K$.

The proof of Corollary 2 is given in Appendix F. The decoupling condition (40) has the same interpretation as (25), and the conditions (41a)-(41c) are also analogous to (26a)-(26c). By saying that μ^{pc} is optimal to P₂, we mean that u_k^{pc} and κ_k^{pc} are optimal if we apply P₂ to the two-cell section made up of cells k - 1 and k. In general, the decoupling condition does not hold. Thus one can expect the coordinated control to be superior to the localized control. The extent to which full coordination outperforms the partial coordination depends on the problem instance, as explained next.

4.2 Numerical example

We now consider a three-cell highway section (see Fig. 8) with the parameters in Table 2. In addition to cell 2, cell 3 also suffers capacity fluctuation between 3000 veh/hr and 6000 veh/hr. For the convenience of analysis, we let both κ_2 and κ_3 equal 25 km/h and optimize u_2 and u_3 .

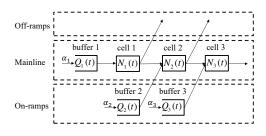
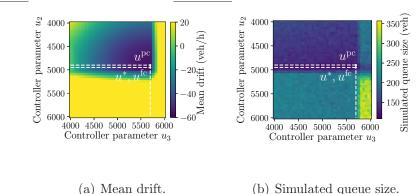


Figure 8: Three-cell highway section.

Table 2: Model parameters.

Parameter	Notation	Value	Unit
Free-flow speed	v_1, v_2, v_3	100	km/hr
Congestion-wave speed	w_1, w_2, w_3	25	$\rm km/hr$
Jam density	$n_1^{\text{jam}}, n_2^{\text{jam}}, n_3^{\text{jam}}$	200, 300, 300	veh/km
Mainline ratio	β_1, β_2	0.75, 0.6	_
Two-mode capacity	$\begin{bmatrix} F_{1,1} & F_{1,2} \\ F_{2,1} & F_{2,2} \\ F_{3,1} & F_{3,2} \end{bmatrix}$	$\begin{bmatrix} 4000 & 4000 \\ 6000 & 3000 \\ 6000 & 2500 \end{bmatrix}$	veh/hr
Transition rate	$\lambda_{1,2}, \lambda_{2,1}$	0.9	/hr
On-ramp capacity Demand	U_1, U_2, U_3 $lpha_1, lpha_2, lpha_3$	$\begin{array}{c} 4000, 1200, 1200\\ 3500, 600, 800 \end{array}$	veh/hr veh/hr

We first compute the mean drift (33) through the grid search of u_2 and u_3 , as shown in Fig. 9(a). We found that $(u_2^{\text{fc}}, u_3^{\text{fc}}) = (4950, 5700)$ minimizes the mean drift and hence is an optimal solution to P_3 . Then we applied the partially coordinated approach and obtained $(u_2^{\rm pc}, u_3^{\rm pc}) = (4900, 5700)$. Thus, in this example, the partially coordinated approach gave a *near-optimal solution* to the coordinated control design problem P_3 . Finally, for different combinations of (u_2, u_3) , we used the numerical simulation to estimate the time-averaged buffer queue sizes $\hat{Q}^{\mu} = \frac{1}{T} \sum_{t=1}^{T} (q_1^{\mu}(t) + q_2^{\mu}(t) + q_3^{\mu}(t))$, where T denotes the number of simulation steps. We considered $T = 10^6$ with a step size $\Delta_t = 10$ seconds. We found that $(u_2^*, u_3^*) = (4950, 5700)$ minimizes the average simulated queue length and can be seen as the optimal solution to P_0 . Thus, the solution to P_3 is approximately optimal to P_0 . The numerical simulation shows that u^* and $u^{\rm fc}$ both result in $\hat{Q}^* = \hat{Q}^{\rm fc} = 110$ veh and that $u^{\rm pc}$ leads to $\hat{Q}^{\rm pc} = 120$ veh. This shows that the partially coordinated control design can yield the performance comparable to that of the fully coordinated control design. Our finding is important because the fully coordinated control design becomes notoriously difficult due to NP-hardness of such bi-level control problems. Our partially coordinated control offers a worthwhile approach to solving ramp metering for realistic highway in the face of capacity perturbations.



(b) Simulated queue size.

Figure 9: Comparison of (i) the solution u^* to P_0 , (ii) the solution u^{fc} to P_3 , (iii) the solution $u^{\rm pc}$ to P_4^1 and P_4^2 .

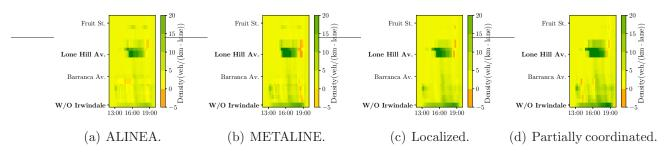


Figure 10: Comparison of differences between traffic density maps with and without ramp metering.

5 Case study: US Interstate 210

This section presents the design of ramp metering for the I-210E stretch that we introduced in Section I. Concretely, we applied the localized and partially coordinated control design based on the demand data and the calibrated SS-CTM. Although the proposed methods have been already illustrated with using numerical examples, this case study aims at evaluating and comparing them under more realistic conditions, in particular time-varying demand.

We consider five scenarios. In the first scenario there is no ramp metering, and the remaining four adopt different control strategies. Recall from Fig. 2 that the traffic congestion occurred between 13:00 and 19:00; so we considered ramp metering turned on in that period. The second and the third scenarios correspond to the localized ALINEA and the coordinated METALINE, respectively. The METALINE controller is given by

$$\mu(t) = \mu(t-1) - K_P(n(t) - n(t-1)) - K_I(n(t) - n^c), \tag{42}$$

where K_P and K_I are gain matrices, and $n^c \in \mathbb{R}^K$ are the nominal critical densities. We computed the control parameters K_P and K_I by solving a mixed-integer bilinear program

that minimizes vehicle hours traveled H for the nominal CTM:

$$H = \Delta_t \Big(\sum_{k=1}^K \sum_{t=1}^T l_k n_k(t) + \sum_{k=1}^K \sum_{t=1}^T q_k(t) \Big),$$
(43)

where Δ_t denotes time step size. The optimal VHT between 13:00 and 19:00 attained 9829 veh·hr under METALINE. In the last two scenarios, the localized and partially coordinated ramp metering were designed for each hour. We first computed hourly mainline flows, on-ramp flows and mainline ratios along the highway (see Fig. 11) and then used these hourly values for computing the control parameters.

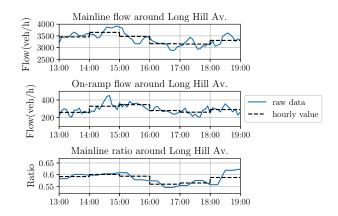


Figure 11: Hourly traffic demands around Long Hill Avenue.

The four ramp metering strategies were evaluated via numerical simulation. For SS-CTM the highway traffic was simulated from 12:00 to 21:00 with a time step size $\Delta_t = 10$ seconds and each control strategy was tested for 1000 samples. While implementing ramp control, we also considered the capacity limits of on-ramp queues. In practice, ramp metering can result in long queues that spill from on-ramps and block street traffic. To avoid this, we restricted the maximal queue size at 40 veh/lane. Once the simulated queue size exceeded the threshold, the ramp metering would stop and on-ramp vehicles would enter the mainline at the maximum rate.

We consider two performance metrics, namely 1) time-averaged buffer queue length

$$\hat{Q} = \frac{1}{T} \sum_{t=1}^{T} \sum_{k=1}^{K} q_k(t)$$

and 2) vehicle hours traveled (43). The first is the control objective of the original control problem P_0 , and the second is commonly used for measuring the efficiency of highway operation, which includes mainline traveling time and queuing time of all vehicles. Tables 3-4 summarize the evaluation of control strategies. Though the performance of our control design approach is marginal in the initial hours, they are effective in significantly reducing the queue length between 15:00-19:00. For example, compared with ALINEA (resp. MET-ALINE), our localized control (resp. partially coordinated control) can shorten the queue length by 12.8% (resp. 8.8%) during 15:00-19:00. Overall, the localized and partially coordinated control designs reduce vehicle hours traveled by 8.3% and 9.9% respectively, while the classical ALINEA and METALINE decrease VHT by 5.1% and 6.2%. This demonstrates that the highway system performance can be improved by considering stochastic capacity in designing ramp controllers. In this paper, we considered the affine controller (6) that relies on local measurements. Potentially higher gains can be achieved by considering more sophisticated control strategies based on more upstream or downstream measurements.

	13:00- 14:00	14:00- 15:00	15:00- 16:00	16:00- 17:00	17:00- 18:00	18:00- 19:00	Mean
No control	545	802	771	856	1087	1148	868
ALINEA	548	781	862	979	1041	909	853
METALINE	555	741	811	909	983	875	812
Localized	555	722	747	855	896	802	777
Partially coordinated	555	722	764	855	900	742	756

Table 3: Time-averaged queue length (veh).

Table 4: Vehicle hours traveled (veh.hr).

	13:00- 14:00	14:00- 15:00	15:00- 16:00	16:00- 17:00	17:00- 18:00	18:00- 19:00	Sum
No control	1795	2177	2476	2862	3040	2578	14928
ALINEA	1770	2112	2382	2719	2816	2366	14165
METALINE	1764	2099	2348	2658	2787	2350	14006
Localized	1761	2078	2320	2592	2691	2247	13689
Partially coordinated	1760	2078	2282	2511	2619	2201	13451

Fig. 10 visualizes the difference between traffic density maps with and without ramp metering. Each subfigure presents a density map under a particular control strategy minus the background density map without ramp control (see Fig. 2(c)). The positive values indicate that the traffic jam is alleviated by the ramp metering and the negative values imply that the congestion worsens. We note that ALINEA significantly mitigates the traffic jam around Lone Hill Avenue. Our localized ramp control further reduces the congestion upstream of Irwindale Avenue. This can be ascribed to the controller around Barranca Avenue that is aware of the capacity variation. Similarly, METALINE also reduces the upstream congestion by coordinated control, but our capacity-aware partial coordination further ameliorates congestion around Lone Hill Avenue and upstream of Barranca Avenue.

6 Concluding remarks

In this paper, we developed a control-theoretic approach for determining resilient ramp meter configurations facing stochastic capacity perturbations. We modeled traffic dynamics under Markovian capacities and formulated the general coordinated control problem P_1 based on the Foster-Lyapunov criterion. Then, we proposed two kinds of ramp metering design, namely localized and partially coordinated. These control designs were investigated numerically and analytically. The numerical study revealed that our control design approach can provide near-optimal solutions in terms of minimizing queue lengths and that the control efficacy is more significant as capacity fluctuations become more intense. We analytically showed that the localized and coordinated methods can produce the same decoupling impact, which prevents congestion from interfering upstream traffic. In general, the partially coordinated control considering interacting on-ramps is superior to the localized control, which was demonstrated by the case study of I-210E. This case study also showed our methods outperform the classical ALINEA and METALINE in the face of capacity perturbations. We note that the proposed designs of state-feedback ramp metering rely on calibrated Markov processes from historical data while ALINEA and MEATLINE do not. Thus, our design approach should not be viewed as a replacement to classical ramp metering. Rather, we suggest that ramp metering can be made more resilient to capacity perturbations using our approach. Future works involve investigating the approach to tuning PI controllers, such as ALINEA and METALINE, against capacity perturbations, and developing control designs adaptable to demand uncertainty.

Appendices

A Calibration of SS-CTM

We consider a 18.1-km stretch of I-210E as a test case for the proposed ramp control; see Fig. 1(a). There are 11 on-ramps and 10 off-ramps. We divide the highway section into 17 cells based on the layout of on-/off-ramps and detectors. The calibration was built using Performance Measurement System (PeMS, see [16]) data on Tuesday, March 26, 2019. This was one of the days when most detectors on mainline, on-ramps, and off-ramps were intact, and hence the PeMS data are reliable.

Cell k	v_k (km/h)	n_k^c (veh·lane/km)	w_k (km/h)	n_k^{jam} (veh·lane/km)
1	99.0	85.7	13.7	598.2
2	99.1	72.3	11.7	664.0
3	99.7	71.9	18.4	460.2
4	99.3	74.5	12.7	664.0
5	99.5	69.9	11.7	664.0
6	96.2	73.4	11.1	664.0
7	97.4	74.1	11.5	664.0
8	97.1	74.4	20.5	400.5
9	96.8	77.4	24.8	363.0
10	96.2	77.9	19.7	424.0
11	99.4	64.8	21.1	664.0
12	102.7	43.6	11.0	530.0
13	96.7	62.4	22.7	339.5
14	95.7	57.8	11.5	498.0
15	97.7	53.7	12.5	498.0
16	102.3	53.6	11.2	498.0
17	98.4	54.9	11.8	498.0

Table 5: Calibrated traffic flow parameters.

The model calibration comprises two parts [15]. The first part estimates nominal traffic flow parameters listed in Table 5. Note that we restrict the jam density per lane not to exceed 166 veh/km. The second part involves the Markovian highway capacity. We first identified the capacity variation and found the cell 7 and 16 are subject to major perturbations; see Figs. 1(b)-1(c). Since these two cells are far apart from each other, we assume their capacities fluctuate independently. For each cell, we considered that its capacity switched between two states, which is motivated by the two-capacity phenomenon [7]. One can refer to [15] for more details of calibrating Markov processes. The results are presented in Table 6, where $F_{k,1}$ (resp. $F_{k,2}$) is the nominal (resp. perturbed) capacity and $\lambda_{1,2}$ (resp. $\lambda_{2,1}$) is transition probability from $F_{k,1}$ (resp. $F_{k,2}$) to $F_{k,2}$ (resp. $F_{k,1}$) every hour.

Cell 7 Cell 16 (Barranca Avenue) (Fruit Street) 12:00-21:00 15:00-18:00 Period $F_{k,1}$ (veh/h) 7224 5484 $F_{k,2}$ (veh/h) 6670 4700 $\lambda_{1,2}$ (/h) 0.6 0.6 $\lambda_{2,1}$ (/h) 0.480.48

Table 6: Calibrated Markovian capacity.

B Proof of Theorem 1

We construct a Lyapunov function and show that (21) ensures the Foster-Lyapunov criterion for stability. First, note the invariant set \mathcal{M}^{lo} stated by Lemma 1. The lemma is proved in Appendix G.

Lemma 1 Consider a set of the state (q_1, q_2, n_1, n_2) :

$$\mathcal{M}^{\mathrm{lo}} := \bigcup_{i_1, i_2 \in \{0, 1\}} \mathcal{Q}^{\mathrm{lo}}_{1, i_1} \times \mathcal{Q}^{\mathrm{lo}}_{2, i_2} \times \mathcal{N}^{\mathrm{lo}}_{1, i_1} \times \mathcal{N}^{\mathrm{lo}}_{2, i_2},$$

where for $k = 1, 2, i_k$ indicates whether there is a queue in buffer k, and

$$\mathcal{Q}_{k,i_k}^{\text{lo}} := \begin{cases} \{0\} & i_k = 0 \\ \mathbb{R}_{>0} & i_k = 1 \end{cases}, \ \mathcal{N}_{k,i_k}^{\text{lo}} := \begin{cases} [\underline{n}_k, \tilde{n}_k^{\text{lo}}] & i_k = 0 \\ [\underline{n}_k^{\text{lo}}, \tilde{n}_k^{\text{lo}}] & i_k = 1 \end{cases}.$$

The set \mathcal{M}^{lo} is an invariant set for the two-cell highway section.

Then we consider the Lyapunov function $V : \mathcal{S} \times \mathcal{M}^{\text{lo}} \to \mathbb{R}_{\geq 0}$ as follows:

$$V^{\text{lo}}(\phi) := q_1(\frac{1}{2}q_1 + \frac{1}{2}\beta_1q_2 + l_1n_1 + \beta_1l_2\int_{\underline{n}_2}^{n_2}\rho_2(\xi)\mathrm{d}\xi + b_{1,s}) + q_2(\frac{1}{2}\beta_1q_1 + \frac{1}{2}q_2 + \beta_1l_1n_1 + l_2\int_{\underline{n}_2}^{n_2}\rho_2(\xi)\mathrm{d}\xi + b_{2,s}),$$

where the non-negative parameters $b_{k,s}$, $s \in S, k \in \{1,2\}$, are solutions to $D_{k,s}^{\text{lo}}(\mathcal{E}_{k}^{\text{lo}}) + \sum_{s' \in S} \lambda_{s,s'}(b_{k,s'} - b_{k,s}) = \sum_{s' \in S} p_s D_{k,s'}^{\text{lo}}(\mathcal{E}_{k}^{\text{lo}})$. The existence of $b_{k,s}$ is guaranteed by Lemma 2 proved in Appendix H.

Lemma 2 The following system of equations, given a set of $z_{k,s}$ with $s \in S$ and k = $\{1,\cdots,K\},\$

$$z_{k,s} + \sum_{s' \in \mathcal{S}} \lambda_{s,s'} (b_{k,s'} - b_{k,s}) = \sum_{s' \in \mathcal{S}} p_s z_{k,s'}$$

has a non-negative solution for $b_{k,s}$.

Applying the infinitesimal generator, we have

$$\begin{aligned} \mathscr{L}V^{\rm lo}(\phi) \leq & \left(D_1^{\rm lo}(\phi) + \sum_{s' \in \mathcal{S}} \lambda_{s,s'}(b_{1,s'} - b_{1,s}) \right) q_1 \\ & + \left(D_2^{\rm lo}(\phi) + \sum_{s' \in \mathcal{S}} \lambda_{s,s'}(b_{2,s'} - b_{2,s}) \right) q_2 + d_0, \end{aligned}$$

where the existence of $d_0 < \infty$ is guaranteed by the finite G_k^{lo} , H_k^{lo} and n_k for k = 1, 2.

The rest of this proof is devoted to verifying the drift condition

$$\mathscr{L}V^{\mathrm{lo}}(\phi) \le -c^{\mathrm{lo}}(q_1 + q_2) + d_0, \ \forall \phi \in \mathcal{S} \times \mathcal{M}^{\mathrm{lo}}$$

$$\tag{44}$$

for some $c^{\rm lo} > 0$. We consider $\mathcal{M}^{\rm lo}$ by discussing whether there are queues in both buffer 1

and 2. Let $\mathcal{M}_{i_1,i_2}^{\text{lo}} := \mathcal{Q}_{1,i_1}^{\text{lo}} \times \mathcal{Q}_{2,i_2}^{\text{lo}} \times \mathcal{N}_{1,i_1}^{\text{lo}} \times \mathcal{N}_{2,i_2}^{\text{lo}}$. Over the $\mathcal{S} \times \mathcal{M}_{0,0}^{\text{lo}}$, we have $q_1 = q_2 = 0$. Clearly, (44) holds. Over the set $\mathcal{S} \times (\mathcal{M}_{1,0}^{\text{lo}} \cup \mathcal{M}_{1,0}^{\text{lo}})$. $\mathcal{M}_{0,1}^{\text{lo}} \cup \mathcal{M}_{1,1}^{\text{lo}})$, we have $D_{1,s}^{\text{lo}}(\mathcal{M}_{1,0}^{\text{lo}} \cup \mathcal{M}_{0,1}^{\text{lo}} \cup \mathcal{M}_{1,1}^{\text{lo}})q_1 = D_{1,s}^{\text{lo}}(\mathcal{M}_{1,0}^{\text{lo}} \cup \mathcal{M}_{1,1}^{\text{lo}})q_1$ by noting $q_1 = 0$ for $(q, n) \in \mathcal{M}_{0,1}^{\text{lo}}$. Next, we show $D_{1,s}^{\text{lo}}(\mathcal{M}_{0,1}^{\text{lo}} \cup \mathcal{M}_{1,1}^{\text{lo}}) = D_{1,s}^{\text{lo}}(\mathcal{E}_1^{\text{lo}})$. Substituting (7a)-(7d) into $D_1^{\rm lo}(\phi)$ yields

$$D_1^{\rm lo}(\phi) = \alpha_1 + \beta_1 \alpha_2 - (1 - \beta_1^2 \rho_2(n)) f_1^{\rm lo}(\phi) - \beta_1 (1 - \rho_2(n)) r_2^{\rm lo}(q_2, n_2) - \beta_1 \rho_2(n) f_2^{\rm lo}(\phi).$$

Note that q_1 is cancelled and that $D_1^{\rm lo}(\phi)$ is monotonically decreasing in n_1 . So we conclude

$$D_1^{\mathrm{lo}}(\phi)q_1 \leq D_{1,s}^{\mathrm{lo}}(\mathcal{E}_1^{\mathrm{lo}})q_1, \ \forall \phi \in \mathcal{S} \times (\mathcal{M}_{1,0}^{\mathrm{lo}} \cup \mathcal{M}_{0,1}^{\mathrm{lo}} \cup \mathcal{M}_{1,1}^{\mathrm{lo}})$$

Similarly, we can show

$$D_2^{\mathrm{lo}}(\phi)q_2 \leq D_{2,s}^{\mathrm{lo}}(\mathcal{E}_2^{\mathrm{lo}})q_2, \ \forall \phi \in \mathcal{S} \times (\mathcal{M}_{1,0}^{\mathrm{lo}} \cup \mathcal{M}_{0,1}^{\mathrm{lo}} \cup \mathcal{M}_{1,1}^{\mathrm{lo}}).$$

It follows $\mathscr{L}V^{\mathrm{lo}}(\phi) \leq \overline{D}^{\mathrm{lo}}(q_1+q_2) + d_0$ for any $\phi \in \mathcal{S} \times (\mathcal{M}_{1,0}^{\mathrm{lo}} \cup \mathcal{M}_{0,1}^{\mathrm{lo}} \cup \mathcal{M}_{1,1}^{\mathrm{lo}})$. Hence, there exists $c^{\mathrm{lo}} := -\overline{D}^{\mathrm{lo}} > 0$ given (12).

Combining the results above, we conclude that the drift condition (12) is achieved with $c^{\rm lo} = -\bar{D}^{\rm lo}$ and $d = d_0$, which implies the stability.

С Proof of Theorem 2

First, we have the invariant set \mathcal{M}^{fc} stated by the following lemma:

Lemma 3 The set

$$\mathcal{M}^{\text{fc}} := \bigcup_{i_j \in \{0,1\}, 1 \le j \le K} \prod_{j=1}^K \mathcal{Q}_{j,i_j}^{\text{fc}} \times \prod_{j=1}^K \mathcal{N}_{j,i_j}^{\text{fc}}$$
(45)

is an invariant set for the K-cell highway section.

The lemma is proved in Appendix I. Note that the definition yields $\mathcal{E}_k^{\text{fc}} = \{(q, n) \in \mathcal{M}^{\text{fc}} | q_k = 1\}.$

Then we consider the Lyapunov function $V^{\text{fc}} : \mathcal{S} \times \mathcal{M}^{\text{fc}} \to \mathbb{R}_{\geq 0}$.

$$V^{\rm fc}(\phi) = \sum_{k=1}^{K} q_k \left(\sum_{j=1}^{k-1} \gamma_{j,k} \left(\frac{1}{2} q_j + l_j \int_{\underline{n}_j}^{n_j} \rho_j(\xi) \mathrm{d}\xi \right) + \sum_{j=k}^{K} \gamma_{k,j} \left(\frac{1}{2} q_j + l_j \int_{\underline{n}_j}^{n_j} \rho_j(\xi) \mathrm{d}\xi \right) + b_{k,s} \right).$$

The rest of the proof is similar to that of Theorem 1.

First consider an invariant set $\mathcal{M}^{\mathrm{pc}}$ analogous to (45) but under the partially coordinated control policy μ^{pc} . Then the proof uses the Lyapunov function $V^{\mathrm{pc}} : \mathcal{S} \times \mathcal{M}^{\mathrm{pc}} \to \mathbb{R}_{\geq 0}$:

$$V^{\rm pc}(\phi) = \sum_{k=1}^{K} q_k \left(\sum_{j=1}^{k-1} \gamma_{j,k} \left(\frac{1}{2} q_j + l_j n_j \right) + \sum_{j=k}^{K} \gamma_{k,j} \left(\frac{1}{2} q_j + l_j \int_{\underline{n}_j}^{n_j} \rho_j(\xi) d\xi \right) + b_{k,s} \right).$$

The remaining proof is similar to that of Theorem 1.

E Proof of Corollary 1

We first consider the necessity. If the two-cell highway section is stable, we must conclude the time-averaged inflow is less than the time-averaged outflow, which indicates (27a)-(27b).

Then, we show the sufficiency. Consider the invariant set $\tilde{\mathcal{M}}^{\text{lo}}$ stated by Lemma 4.

Lemma 4 The set

$$\tilde{\mathcal{M}}^{\mathrm{lo}} := \bigcup_{i_1, i_2 \in \{0, 1\}} \tilde{\mathcal{Q}}^{\mathrm{lo}}_{1, i_1, i_2} \times \tilde{\mathcal{Q}}^{\mathrm{lo}}_{2, i_1, i_2} \times \tilde{\mathcal{N}}^{\mathrm{lo}}_{1, i_1, i_2} \times \tilde{\mathcal{N}}^{\mathrm{lo}}_{2, i_1, i_2}$$

is an invariant set for the two-cell highway section satisfying (25) and (26a)-(26c), where for k = 1, 2,

$$\tilde{\mathcal{Q}}_{k,i_{1},i_{2}}^{\text{lo}} := \begin{cases} \{0\} & i_{k} = 0, \\ \mathbb{R}_{>0} & i_{k} = 1, \end{cases}, \tilde{\mathcal{N}}_{k,i_{1},i_{2}}^{\text{lo}} := \begin{cases} [\underline{n}_{k}, \overline{n}_{k}] & i_{j} = 0, \forall 1 \leq j \leq k, \\ [n_{k}^{c}, \overline{n}_{k}] & \text{otherwise.} \end{cases}$$

The lemma is proved in Appendix J. Note that $\tilde{\mathcal{M}}^{\text{lo}}$ is in general tighter than \mathcal{M}^{lo} and leads to tighter $\tilde{\mathcal{E}}_1^{\text{lo}} := \{0\} \times \{n_1^c\} \times [n_2^c, \bar{n}_2]$ and $\tilde{\mathcal{E}}_2^{\text{lo}} := \{1\} \times \{\underline{n}_1\} \times [n_2^c, \bar{n}_2]$.

According to Theorem 1, we only need to consider $D_{1,s}^{\text{lo}}(\tilde{\mathcal{E}}_1^{\text{lo}})$ and $D_{2,s}^{\text{lo}}(\tilde{\mathcal{E}}_2^{\text{lo}})$. Considering $\rho_2(n) = 1$ in case of the decoupled cells 1 and 2, we have

$$D_{1,s}^{\text{lo}}(\tilde{\mathcal{E}}_{1}^{\text{lo}}) = \max_{(q,n)\in\tilde{\mathcal{E}}_{1}^{\text{lo}}} (1-\beta_{1}^{2})(\alpha_{1}-\min\{v_{1}n_{1},F_{1,s}\}) + (\beta_{1}\alpha_{1}+\alpha_{2}-\min\{v_{2}n_{2},F_{2,s}\}) = (1-\beta_{1}^{2})(\alpha_{1}-F_{1,s}) + (\beta_{1}\alpha_{1}+\alpha_{2}-F_{2,s}).$$

Similarly, we obtain $D_{2,s}^{\text{lo}}(\tilde{\mathcal{E}}_2^{\text{lo}}) = \beta_1 \alpha_1 + \alpha_2 - F_{2,s}$. So given (27a)-(27b), the stability condition (21) is satisfied.

F Proof of Corollary 2

We first consider the invariant set $\tilde{\mathcal{M}}^{pc}$ stated in Lemma 5 proved in Appendix K.

Lemma 5 The set

$$\tilde{\mathcal{M}}^{\mathrm{pc}} := \bigcup_{i_j \in \{0,1\}, 1 \le j \le K} \prod_{j=1}^K \tilde{\mathcal{Q}}_{j,i_1,\cdots,i_K}^{\mathrm{pc}} \times \prod_{j=1}^K \tilde{\mathcal{N}}_{j,i_1,\cdots,i_K}^{\mathrm{pc}}$$

is an invariant set for the K-cell highway section satisfying (40) and (41a)-(41c), where for $k = 1, \dots, K$,

$$\tilde{\mathcal{Q}}_{k,i_1,\cdots,i_K}^{\rm pc} := \begin{cases} \{0\} & i_k = 0, \\ \mathbb{R}_{>0} & i_k = 1, \end{cases}$$
(46a)

$$\tilde{\mathcal{N}}_{k,i_1,\cdots,i_K}^{\mathrm{pc}} := \begin{cases} [\underline{n}_k, \bar{n}_k] & i_j = 0, \ \forall 1 \le j \le k, \\ [n_k^c, \bar{n}_k] & \text{otherwise.} \end{cases}$$
(46b)

First, we show that μ^{pc} is an optimal solution to the program P_3 with $\rho_j \equiv 1, j = 1, 2, \dots, K$. For any μ^{fc} , we must have

$$\bar{D}^{\mathrm{fc}} \geq \sum_{s \in \mathcal{S}} p_s \left((1 - \beta_k^2) \left(\sum_{j=1}^k \gamma_{1,j} \alpha_j - F_{k,s} \right) + \sum_{j=k+1}^K \gamma_{k,j} (1 - \beta_j^2) \left(\sum_{\ell=1}^j \gamma_{\ell,j} \alpha_j - F_{j,s} \right) \right), \ \forall k = 1, \cdots, K.$$

Note that the control policy μ^{pc} with the invariant set $\tilde{\mathcal{M}}^{pc}$ achieves the equality. Thus we can conclude that μ^{pc} is the optimal solution to P_3 .

Similarly, we can prove that μ^{pc} can be obtained from the localized control design. \Box

G Proof of Lemma 1

We prove this result by showing that for each mode $s \in S$, the vector field (G, H) points towards to the interior on the boundary of \mathcal{M}^{lo} . The boundary is the union of the following six sets $\mathcal{B}_i^{\text{lo}}$, $i = 1, \dots, 6$. We consider them one by one: • $\mathcal{B}_1^{\text{lo}} := \{(q, n) \in \mathcal{M}^{\text{lo}} : q_1 = 0, n_1 = \underline{n}_1\}$. Over this set, we have

$$H_1^{\text{lo}}(\phi) \ge (\min\{\alpha_1, w_1(n_1^{\text{jam}} - \underline{n}_1)\} - v_1\underline{n}_1)/l_1$$

$$\stackrel{(2)}{\ge} (\min\{\alpha_1, F_1^{\text{max}}\} - v_1\underline{n}_1)/l_1 = 0.$$

• $\mathcal{B}_2^{\text{lo}} := \{(q, n) \in \mathcal{M}^{\text{lo}} : q_2 = 0, n_2 = \underline{n}_2\}$. Over this set, we have

$$\begin{aligned} H_2^{\rm lo}(\phi) &\geq (\min\{\beta_1 v_1 \underline{n}_1 + r_2^{\rm lo}(q_2, n_2), \\ &\beta_1 F_1^{\rm min} + r_2^{\rm lo}(q_2, n_2), F_2^{\rm max}\} - v_2 \underline{n}_2)/l_2 \\ &= 0. \end{aligned}$$

Note that we assume $r_2^{\text{lo}}(q_2, n_2) \ge \alpha_2$ given $q_2 = 0$ and $n_2 = \underline{n}_2$; otherwise the controller is unreasonable and must lead to the instability.

- $\mathcal{B}_3^{\text{lo}} := \{(q, n) \in \mathcal{M}^{\text{lo}} : q_1 > 0, n_1 = \underline{n}_1\}$. The proof is similar to that of $\mathcal{B}_1^{\text{lo}}$.
- $\mathcal{B}_4^{\text{lo}} := \{(q, n) \in \mathcal{M}^{\text{lo}} : q_2 > 0, n_2 = \underline{n}_2^{\text{lo}}\}.$ The proof is similar to that of $\mathcal{B}_2^{\text{lo}}$.
- $\mathcal{B}_5^{\text{lo}} := \{(q, n) \in \mathcal{M}^{\text{lo}} : n_1 = \tilde{n}_1^{\text{lo}}\}.$ Over this set, we have

$$H_1^{\rm lo}(\phi) \le (w_1(n_1^{\rm jam} - \tilde{n}_1^{\rm lo}) - \min\{F_1^{\rm min}, (w_2(n_2^{\rm jam} - n_2) - r_2^{\rm lo}(1, n_2))/\beta_1\})/l_1 = 0.$$

• $\mathcal{B}_6^{\text{lo}} := \{(q, n) \in \mathcal{M}^{\text{lo}} : n_2 = \bar{n}_2\}$. The proof is similar to that of $\mathcal{B}_5^{\text{lo}}$.

H Proof of Lemma 2

First, we define the matrices

$$\Lambda := \begin{bmatrix} -\sum_{i \neq 1} \lambda_{1,i} & \cdots & \lambda_{1,m} \\ \vdots & \ddots & \vdots \\ \lambda_{m,1} & \cdots & -\sum_{i \neq m} \lambda_{m,i} \end{bmatrix}, P := \begin{bmatrix} p_1 & & \\ & \ddots & \\ p_1 & \cdots & p_m \end{bmatrix},$$

where $\lambda_{m,i}$ denotes the transition rate from mode m to mode i and p_i denotes the steadystate probability of mode i. Besides, let $p = [p_1, \dots, p_m]^T$, $b_k = [b_{k,1}, \dots, b_{k,m}]^T$ and $z_k = [z_{k,1}, \dots, z_{k,m}]^T$. To show the existence of a solution, note that the system of equations is equivalent to $\Lambda b_k = [p^T z_k - z_{k,1}, \dots, p^T z_k - z_{k,m}]^T$. Since the discrete state process is ergodic, the rank of the matrix Λ is m - 1. Scaling each row i with p_i and adding the scaled rows $1, 2, \dots, m-1$ to row m, we obtain $P\Lambda b_k = [p_1(p^T z_k - z_{k,1}), \dots, (\sum_{i=1}^m p_i)p^T z_k - \sum_{i=1}^m p_i z_{k,i}]^T$. Noting $\sum_{i \neq j} p_i \lambda_{i,j} - p_j \sum_{i \neq j} \lambda_{j,i} = 0$ for $j = 1, \dots, m$ and $(\sum_{i=1}^m p_i)p^T z_k - \sum_{i=1}^m p_i z_{k,i} = p^T z_k - p^T z_k = 0$, we conclude that the rank of the augmented coefficient matrix of the system of linear equations above is also m - 1, equal to the rank of the coefficient matrix. Therefore, the system of equations above must have a solution \hat{b}_k . If \hat{b}_k has some negative element $\hat{b}_{k,i} < 0$, we can obtain non-negative solution $\tilde{b}_k := \hat{b}_k + |\min_i \hat{b}_{k,i}|$.

I Proof of Lemma 3

We show that for each mode $s \in S$, the vector field (G, H) points towards to the interior on the boundary of \mathcal{M}^{fc} . The boundary of \mathcal{M}^{fc} , denoted by \mathcal{B}^{fc} , is the union of 3K sets: $\mathcal{B}^{\text{fc}} := \bigcup_{i \in \{1,2,3\}, k \in \{1,\cdots,K\}} \mathcal{B}^{\text{fc}}_{i,k}$, where $\mathcal{B}^{\text{fc}}_{1,k} := \{(q,n) \in \mathcal{M}^{\text{fc}} : q_k = 0, n_k = \underline{n}_k\}$, $\mathcal{B}^{\text{fc}}_{2,k} := \{(q,n) \in \mathcal{M}^{\text{fc}} : q_k > 0, n_k = \underline{n}^{\text{fc}}_k\}$ and $\mathcal{B}^{\text{fc}}_{3,k} := \{(q,n) \in \mathcal{M}^{\text{fc}} : n_k = \overline{n}^{\text{fc}}_k\}$. The proofs for $\mathcal{B}^{\text{fc}}_{i,k}$ are analogous to those for Lemma 1.

J Proof of Lemma 4

We first consider $\tilde{\mathcal{M}}_{1,0}^{\text{lo}}$. Due to (26a), we have $\tilde{n}_1 = \min\{U_1, F_1^{\max}\}/v_1 = n_1^c$. For $q_1 > 0$, $n_1 \ge n_1^c$, $q_2 = 0$ and $n_2 = n_2^c$, we have

$$H_2^{\rm lo}(\phi) \ge (\min\{\beta_1 F_1^{\rm min} + r_2^{\rm lo}(0, n_2^c), F_2^{\rm max}\} - F_2^{\rm max})/l_2 \ge 0.$$

Hence, n_2^c is one lower boundary. The proof is analogous for the boundary of $\tilde{\mathcal{M}}_{0,1}^{\text{lo}}$ and $\tilde{\mathcal{M}}_{1,1}^{\text{lo}}$.

K Proof of Lemma 5

We show (46b) by induction. First, we have $\tilde{\mathcal{N}}_{1,0,i_2,\cdots,i_K}^{\text{pc}} = [\underline{n}_1, \overline{n}_1]$ and $\tilde{\mathcal{N}}_{1,1,i_2,\cdots,i_K}^{\text{pc}} = [n_1^c, \overline{n}_1]$ due to (41a) for any $i_2, \cdots, i_K \in \{0, 1\}$. Then we assume (46b) for k = i. The proof for the case k = i + 1 is similar to that for Lemma 4.

References

- Markos Papageorgiou, Christina Diakaki, Vaya Dinopoulou, Apostolos Kotsialos, and Yibing Wang. Review of road traffic control strategies. *Proceedings of the IEEE*, 91(12):2043–2067, 2003.
- [2] Alexandr A Kurzhanskiy and Pravin Varaiya. Active traffic management on road networks: A macroscopic approach. *Philosophical Transactions of the Royal Society A: Mathematical, Physical and Engineering Sciences*, 368(1928):4607–4626, 2010.
- [3] Antonella Ferrara, Simona Sacone, and Silvia Siri. Freeway traffic modelling and control. Springer, 2018.
- [4] Li Jin and Saurabh Amin. A piecewise-deterministic Markov model of freeway accidents. In *Decision and Control (CDC), 2014 IEEE 53rd Annual Conference on.* IEEE, 2014.
- [5] Li Jin and Saurabh Amin. Analysis of a stochastic switching model of freeway traffic incidents. *IEEE Transactions on Automatic Control*, 64(3):1093–1108, 2019.
- [6] Abishai Polus and Moshe A Pollatschek. Stochastic nature of freeway capacity and its estimation. Canadian Journal of Civil Engineering, 29(6):842–852, 2002.

- [7] James H Banks. Two-capacity phenomenon at freeway bottlenecks: a basis for ramp metering? *Transportation research record*, (1320), 1991.
- [8] Seiran Heshami, Lina Kattan, Zhengyi Gong, and Soheila Aalami. Deterministic and stochastic freeway capacity analysis based on weather conditions. *Journal of Transportation Engineering, Part A: Systems*, 145(5):04019016, 2019.
- [9] Megan M Khoshyaran and Jean Patrick Lebacque. Capacity drop and traffic hysteresis as a consequence of bounded acceleration. *IFAC-PapersOnLine*, 48(1):766–771, 2015.
- [10] Mohamadamin Asgharzadeh, Phani Sai Gubbala, Alexandra Kondyli, and Steven D Schrock. Effect of on-ramp demand and flow distribution on capacity at merge bottleneck locations. *Transportation Letters*, 12(8):550–558, 2020.
- [11] Carlos F Daganzo. The cell transmission model: A dynamic representation of highway traffic consistent with the hydrodynamic theory. *Transportation Research Part B: Methodological*, 28(4):269–287, 1994.
- [12] Agachai Sumalee, RX Zhong, TL Pan, and WY Szeto. Stochastic cell transmission model (sctm): A stochastic dynamic traffic model for traffic state surveillance and assignment. *Transportation Research Part B: Methodological*, 45(3):507–533, 2011.
- [13] Jodie L Evans, Lily Elefteriadou, and Natarajan Gautam. Probability of breakdown at freeway merges using markov chains. *Transportation Research Part B: Methodological*, 35(3):237–254, 2001.
- [14] Xiqun Chen, Li Li, and Yi Zhang. A markov model for headway/spacing distribution of road traffic. *IEEE Transactions on Intelligent Transportation Systems*, 11(4):773–785, 2010.
- [15] Li Jin and Saurabh Amin. Calibration of a macroscopic traffic flow model with stochastic saturation rates. In *Transportation Research Board 96th Annual Meeting*, number 17-02496, 2017.
- [16] Pravin Pratap Varaiya. Freeway Performance Measurement System (PeMS), PeMS 9.0. California PATH Program, Institute of Transportation Studies, University of California at Berkeley, 2009.
- [17] Markos Papageorgiou, Jean-Marc Blosseville, and Habib Haj-Salem. Modelling and realtime control of traffic flow on the southern part of boulevard périphérique in paris: Part ii: Coordinated on-ramp metering. *Transportation Research Part A: General*, 24(5):361– 370, 1990.
- [18] Neila Bhouri, Habib Haj-Salem, and Jari Kauppila. Isolated versus coordinated ramp metering: Field evaluation results of travel time reliability and traffic impact. Transportation Research Part C: Emerging Technologies, 28:155–167, 2013.
- [19] Markos Papageorgiou, Habib Hadj-Salem, and Jean-Marc Blosseville. ALINEA: A local feedback control law for on-ramp metering. *Transportation Research Record*, (1320), 1991.

- [20] Yibing Wang, Elias B Kosmatopoulos, Markos Papageorgiou, and Ioannis Papamichail. Local ramp metering in the presence of a distant downstream bottleneck: Theoretical analysis and simulation study. *IEEE Transactions on Intelligent Transportation Systems*, 15(5):2024–2039, 2014.
- [21] Markos Papageorgiou, Habib Hadj-Salem, and F Middelham. Alinea local ramp metering: Summary of field results. *Transportation research record*, 1603(1):90–98, 1997.
- [22] José Ramón D Frejo and Bart De Schutter. Feed-forward alinea: A ramp metering control algorithm for nearby and distant bottlenecks. *IEEE Transactions on Intelligent Transportation Systems*, 20(7):2448–2458, 2018.
- [23] Cecilia Pasquale, Simona Sacone, Silvia Siri, and Antonella Ferrara. Hierarchical centralized/decentralized event-triggered control of multiclass traffic networks. *IEEE Transactions on Control Systems Technology*, 2020.
- [24] Apostolos Kotsialos and Markos Papageorgiou. Nonlinear optimal control applied to coordinated ramp metering. *IEEE Transactions on control systems technology*, 12(6):920– 933, 2004.
- [25] Gabriel Gomes and Roberto Horowitz. Optimal freeway ramp metering using the asymmetric cell transmission model. Transportation Research Part C: Emerging Technologies, 14(4):244–262, 2006.
- [26] Marius Schmitt and John Lygeros. An exact convex relaxation of the freeway network control problem with controlled merging junctions. *Transportation Research Part B: Methodological*, 114:1–25, 2018.
- [27] Giacomo Como, Enrico Lovisari, and Ketan Savla. Convexity and robustness of dynamic traffic assignment and freeway network control. *Transportation Research Part B: Methodological*, 91:446–465, 2016.
- [28] Andreas Hegyi, Bart De Schutter, and Hans Hellendoorn. Model predictive control for optimal coordination of ramp metering and variable speed limits. *Transportation Research Part C: Emerging Technologies*, 13(3):185–209, 2005.
- [29] Ajith Muralidharan and Roberto Horowitz. Optimal control of freeway networks based on the link node cell transmission model. In 2012 American Control Conference (ACC), pages 5769–5774. IEEE, 2012.
- [30] Antonella Ferrara, Simona Sacone, and Silvia Siri. Distributed model predictive control for mld systems: application to freeway ramp metering. In 2014 American Control Conference, pages 5294–5299. IEEE, 2014.
- [31] Saeid Jafari and Ketan Savla. On structural properties of optimal feedback control of traffic flow under the cell transmission model. In 2019 American Control Conference (ACC), pages 3309–3314. IEEE, 2019.

- [32] Yihang Zhang and Petros A Ioannou. Stability analysis and variable speed limit control of a traffic flow model. *Transportation Research Part B: Methodological*, 118:31–65, 2018.
- [33] Giacomo Como, Ketan Savla, Daron Acemoglu, Munther A Dahleh, and Emilio Frazzoli. Robust distributed routing in dynamical networks Part I: Locally responsive policies and weak resilience. Automatic Control, IEEE Transactions on, 58(2):317–332, 2013.
- [34] Andy HF Chow and Ying Li. Robust optimization of dynamic motorway traffic via ramp metering. *IEEE Transactions on Intelligent Transportation Systems*, 15(3):1374–1380, 2014.
- [35] Ren Xin Zhong, Agachai Sumalee, Tian Lu Pan, and William HK Lam. Optimal and robust strategies for freeway traffic management under demand and supply uncertainties: an overview and general theory. *Transportmetrica A: Transport Science*, 10(10):849–877, 2014.
- [36] Marius Schmitt and John Lygeros. On convexity of the robust freeway network control problem in the presence of prediction and model uncertainty. *Transportation Research Part B: Methodological*, 134:167–190, 2020.
- [37] Negar Mehr and Roberto Horowitz. Probabilistic freeway ramp metering. In *Dynamic Systems and Control Conference*, volume 50701, page V002T31A006. American Society of Mechanical Engineers, 2016.
- [38] Seiran Heshami and Lina Kattan. Ramp metering control under stochastic capacity in a connected environment: A dynamic bargaining game theory approach. *Transportation Research Part C: Emerging Technologies*, 130:103282, 2021.
- [39] Sean P Meyn and Richard L Tweedie. Stability of Markovian processes III: Foster-Lyapunov criteria for continuous-time processes. Advances in Applied Probability, pages 518–548, 1993.
- [40] Simpson Sarah and Riley Dave. Adot system-wide ramp metering evaluation. 2013.
- [41] Joelle Skaf and Stephen P Boyd. Design of affine controllers via convex optimization. *IEEE Transactions on Automatic Control*, 55(11):2476–2487, 2010.
- [42] Marius Schmitt, Chithrupa Ramesh, and John Lygeros. Sufficient optimality conditions for distributed, non-predictive ramp metering in the monotonic cell transmission model. *Transportation Research Part B: Methodological*, 105:401–422, 2017.
- [43] C Pasquale, Simona Sacone, and S Siri. Stabilizing piecewise linear state feedback controllers for freeway networks. In 2020 European Control Conference (ECC), pages 434–439. IEEE, 2020.
- [44] Jim G Dai and Sean P Meyn. Stability and convergence of moments for multiclass queueing networks via fluid limit models. *IEEE Transactions on Automatic Control*, 40(11):1889–1904, 1995.

- [45] LLC Gurobi Optimization. Gurobi optimizer reference manual, 2021.
- [46] Samuel Coogan and Murat Arcak. A compartmental model for traffic networks and its dynamical behavior. Automatic Control, IEEE Transactions on, 60(10):2698–2703, 2015.