# Neural Transfer Learning for Repairing Security Vulnerabilities in C Code

Zimin Chen, Steve Kommrusch, and Martin Monperrus

**Abstract**—In this paper, we address the problem of automatic repair of software vulnerabilities with deep learning. The major problem with data-driven vulnerability repair is that the few existing datasets of known confirmed vulnerabilities consist of only a few thousand examples. However, training a deep learning model often requires hundreds of thousands of examples. In this work, we leverage the intuition that the bug fixing task and the vulnerability fixing task are related and that the knowledge learned from bug fixes can be transferred to fixing vulnerabilities. In the machine learning community, this technique is called transfer learning. In this paper, we propose an approach for repairing security vulnerabilities named VRepair which is based on transfer learning. VRepair is first trained on a large bug fix corpus and is then tuned on a vulnerability fix dataset, which is an order of magnitude smaller. In our experiments, we show that a model trained only on a bug fix corpus can already fix some vulnerabilities. Then, we demonstrate that transfer learning improves the ability to repair vulnerable C functions. We also show that the transfer learning model performs better than a model trained with a denoising task and fine-tuned on the vulnerability fixing task. To sum up, this paper shows that transfer learning works well for repairing security vulnerability is in C compared to learning on a small dataset.

Index Terms—vulnerability fixing, transfer learning, seq2seq learning.

## **1** INTRODUCTION

On which code hosting platform GitHub, the number of newly created code repositories has increased by 35% in 2020 compared to 2019, reaching 60 million new repositories during 2020 [1]. This is a concern to security since the number of software security vulnerabilities is correlated with the size of the software [2]. Perhaps worryingly, the number of software vulnerabilities is indeed constantly growing [3]. Manually fixing all these vulnerabilities is a time-consuming task; the GitHub 2020 security report finds that it takes 4.4 weeks to release a fix after a vulnerability is identified [4]. Therefore, researchers have proposed approaches to automatically fix these vulnerabilities [5], [6].

In the realm of automatic vulnerability fixing [7], there are only a few works on using neural networks and deep learning techniques. One of the reasons is that deep learning models depend on acquiring a massive amount of training data [8], while the amount of confirmed and curated vulnerabilities remains small. Consider the recent related work Vurle [9], where the model is trained and evaluated on a dataset of 279 manually identified vulnerabilities. On the other hand, training neural models for a translation task (English to French) has been done using over 41 million sentence pairs [10]. Another example is the popular summarization dataset CNN-DM [11] that contains 300 thousand text pairs. Li *et al.* showed that the knowledge learned from a small dataset is unreliable and imprecise [12]. Schmidt *et al.* found that the error of a model predicting the thermody-

- Zimin Chen and Martin Monperrus are with KTH Royal Institute of Technology, Sweden.
   E-mail: {zimin, monp}@kth.se
- Steve Kommrusch is with Colorado State University, USA. E-mail: steveko@cs.colostate.edu
- Zimin Chen and Steve Kommrusch have equally contributed to the paper as first authors.

Manuscript submitted 2021-04-16.

namic stability of solids decreases with the size of training data [13]. We argue that learning from a small dataset of vulnerabilities suffers from the same problems (and will provide empirical evidence later).

In this paper, we address the problem that vulnerability fix datasets are too small to be meaningfully used in a deeplearning model. Our key intuition to mitigate the problem is to use transfer learning. Transfer learning is a technique to transfer knowledge learned from one domain to solve problems in related domains, and it is often used to mitigate the problem of small datasets [14]. We leverage the similarity of two related software development tasks: bug fixing and vulnerability fixing. In this context, transfer learning means acquiring generic knowledge from a large bug fixing dataset and then transferring the learned knowledge from the bug fixing task to the vulnerability fixing task by tuning it on a smaller vulnerability fixing dataset. We realize this vision in a novel system for automatically repairing C vulnerabilities called VRepair.

To train VRepair, we create a sizeable bug fixing dataset, large enough to be amenable to deep learning. We create this dataset by collecting and analyzing all 892 million GitHub events that happened between 2017-01-01 and 2018-12-31 and using a heuristic technique to extract all bug fix commits. In this way, we obtain a novel dataset consisting of over 21 million bug fixing commits in C code. We use this data to first train VRepair on the task of bug fixing. Next, we use two datasets of vulnerability fixes from previous research, called Big-Vul [15] and CVEfixes [16]. We tune VRepair on the vulnerability fixing task based on both datasets. Our experimental results show that the bug fixing task can be used to train a model meant for vulnerability fixing; the model trained only on the collected bug fix corpus achieves 18.24% accuracy on Big-Vul and 15.98% on CVEfixes, which validates our initial intuition that these tasks are profoundly

similar. Next, we show that by using transfer learning, *i.e.*, by first training on the bug fix corpus and then by tuning the model on the small vulnerability fix dataset, VRepair increases its accuracy to 21.86% on Big-Vul and 22.73% on CVEfixes, demonstrating the power of transfer learning. Additionally, we compare transfer learning with a denoising pre-training followed by fine-tuning on the vulnerability fixing task and show that VRepair's process is better than pre-training with a generic denoising task. We also show that transfer learning improves the stability of the final model.

In summary, our contributions are:

- We introduce VRepair, a Transformer Neural Network Model which targets the problem of vulnerability repair. The core novelty of VRepair is to employ transfer learning as follows: it is first trained on a bug fix corpus and then tuned on a vulnerability fix dataset.
- We empirically demonstrate that on the vulnerability fixing task, the transfer learning VRepair model performs better than the alternatives: 1) VRepair is better than a model trained only on the small vulnerability fix dataset; 2) VRepair is better than a model trained on a large generic bug fix corpus; 3) VRepair is better than a model pre-trained with a denoising task. In addition, we present evidence that the performance of the model trained with transfer learning is stable.
- We share all our code and data for facilitating replication and fostering future research on this topic.

# 2 BACKGROUND

#### 2.1 Software Vulnerabilities

A software vulnerability is a weakness in code that can be exploited by an attacker to perform unauthorized actions. For example, one common kind of vulnerability is a buffer overflow, which allows an attacker to overwrite a buffer's boundary and inject malicious code. Another example is an SQL injection, where malicious SQL statements are inserted into executable queries. The exploitation of vulnerabilities contributes to the hundreds of billions of dollars that cybercrime costs the world economy each year [17].

Each month, thousands of such vulnerabilities are reported to the Common Vulnerabilities and Exposures (CVE) database. Each one of them is assigned a unique identifier. Each vulnerability with a CVE ID is also assigned to a Common Weakness Enumeration (CWE) category representing the generic type of problem.

**Definition** a *CVE ID* identifies a vulnerability within the Common Vulnerabilities and Exposures database. It is a unique alphanumeric assigned to a specific vulnerability.

For instance, the entry identified as CVE-2019-9208 is a vulnerability in Wireshark due to a null pointer exception. 2019 is the year in which the CVE ID was assigned or the vulnerability was made public; 9208 uniquely identifies the vulnerability within the year.

**Definition** a *CWE ID* is a Common Weakness Enumeration and identifies the category that a CVE ID is a part of. CWE categories represent general software weaknesses.

For example CVE-2019-9208 is categorized into CWE-476, which is the 'NULL Pointer Dereference' category. In 2020, CWE-79 (Cross-site Scripting), CWE-787 (Out-ofbounds Write) and CWE-20 (Improper Input Validation) are the 3 most common vulnerability categories<sup>1</sup>.

Each vulnerability represents a threat until a patch is written by the developers.

#### 2.2 Transformers

Sequence-to-sequence (seq2seq) learning is a modern machine learning framework that is used to learn mappings between two sequences, typically of words [18]. It is widely used in automated translation [19], text summarization [20] and other tasks related to natural language. A seq2seq model consists of two parts, an encoder and a decoder. The encoder maps the input sequence  $X = (x_0, x_1, ..., x_n)$  to an intermediate continuous representation  $H = (h_0, h_1, ..., h_n)$ . Then, given H, the decoder generates the output sequence  $Y = (y_0, y_1, ..., y_m)$ . Note that the size of the input and output sequences, n and m, can be different. A seq2seq model is optimized on a training dataset to maximize the conditional probability of p(Y | X), which is equivalent to:

$$p(Y \mid X) = p(y_0, y_1, ..., y_m \mid x_0, x_1, ..., x_n)$$
$$= \prod_{i=0}^{m} p(y_i \mid H, y_0, y_1, ..., y_{i-1})$$

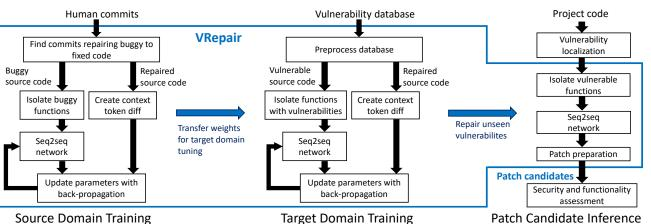
Prior work has shown that source code has token and phrase patterns that are as natural as human language [21], and thus techniques used in natural language processing can work on source code as well, including seq2seq learning [22].

In our work, we use a variant of a seq2seq model called the "Transformer" [23], which is considered the state-of-theart architecture for seq2seq learning. The main improvement of Transformers is the usage of self-attention. The number of operations required to propagate information between two tokens in seq2seq learning based on recurrent neural networks grows linearly with the distance, while in the Transformer architecture it is a constant time operation with the help of self-attention. Self-attention updates all hidden states simultaneously by allowing all tokens to attend to all previous hidden states. Since there are no dependencies between tokens, this operation can be done in parallel without recurrence. This also helps to mitigate the issue of long term dependencies which can be a problem for recurrent neural networks. Self attention can be described as the process of mapping a query and key-value pairs to an output. Query, key, and value are concepts borrowed from information retrieval systems, where the search engine maps a query against keys and returns values. In a Transformer model, Query (Q), key (K), and value (V) are vectors of the same dimension  $d_k$  computed for each input. The attention function is computed as:

Attention
$$(Q, K, V) = \operatorname{softmax}(\frac{QK^T}{\sqrt{d_k}})V$$

The Transformer model is trained with multiple attention functions (called multi-head attention) which allows

<sup>1.</sup> https://cwe.mitre.org/top25/archive/2020/2020\_cwe\_top25. html



(section 3.4)

Fig. 1: The VRepair Workflow: Two phases of training for transfer learning to repair vulnerabilities.

(section 3.5)

each attention function to attend to different learned representations of the input. Since the Transformer model computes all hidden states in parallel, it has no information about the relative or absolute position of the input. Therefore the Transformer adds positional embedding to the input embeddings, which is a vector representing the position.

The encoder of a Transformer has several layers, each layer having two sub-layers. The first sub-layer is a multihead self-attention layer, and the second sub-layer is a feed forward neural network. The outputs from both sub-layers are normalized using layer normalization together with residual connections around each sub-layer.

The decoder also has several layers, each layer has three sub-layers. Two of the decoder sub-layers are similar to the two sub-layers in the encoder layer, but there is one more sub-layer which is a multi-head self-attention over the output of the encoder. The Transformer architecture we utilize is shown in Figure 3 and discussed in further detail in subsection 3.7.

# 2.3 Transfer Learning

Traditional machine learning approaches learn from examples in one domain and solve the problem in the same domain (e.g., learning to recognize cats from a database of cat images). However, as humans, we do better: we are able to apply existing knowledge from other relevant domains to solve new tasks. The approach works well when two tasks share some commonalities, and we are able to solve the new problem faster by starting at a point using previously learned insights. Transfer learning is the concept of transferring knowledge learned in one source task to improve learning in a related target task [24]. The former is called the *source domain* and the latter the *target* domain. Transfer learning is commonly used to mitigate the problem of insufficient training data [14]. If the training data collection is complex and hard for a target task, we can seek a similar source task where massive amounts of training data are available. Then, we can train a machine learning model on the source task with sufficient training data, and tune the trained model on the target task with the limited training data that we have.

Tan *et al.* divide transfer learning approaches into four categories: 1) Instance-based 2) Mapping-based 3) Adversarial-based 4) Network-based [25]. Instance-based transfer learning is about reusing similar examples in the source domain with specific weights as training data in the target domain. Mapping-based transfer learning refers to creating a new data space by transforming inputs from both the source and target domains into a new representation. Adversarial-based transfer learning refers to using techniques similar to generative adversarial networks to find a representation that is suitable on both the source and target domain. Network-based transfer learning is where we reuse the network structure and parameters trained on the source domain and transfer the knowledge to the target domain; this is what we do in this paper.

(section 3.6)

In this paper, we choose to use network-based transfer learning as the foundation for VRepair because bug repair data is readily available for pretraining a network which can then be incrementally trained on the target task. The target problem of vulnerability repair already maps into a sequence-to-sequence model well and the source training data for buggy program repair can use the same representation - the representation of attention layers in a transformer model. For instance-based learning, a subset of GitHub bug fixes could potentially be used by selecting relevant samples but this adds complexity to the use model. The mappingbased approach for transfer learning is not an obvious fit for our sequence-to-sequence problem. Finally, using an adversarial network does not fit well with our problem space primarily because our system does not include an automated mechanism to evaluate (test) alternative outputs.

# **3** VREPAIR: REPAIRING SOFTWARE VULNERABIL-ITIES WITH TRANSFER LEARNING

In this section, we present a novel neural network approach to automatically repair software vulnerabilities.

# 3.1 Overview

VRepair is a neural model to fix software vulnerabilities, based on the state-of-the-art Transformer architecture. The

prototype implementation targets C code and is able to repair intraprocedural vulnerabilities in C functions. VRepair uses transfer learning (see subsection 2.3) and thus is composed of three phases: source domain training, target domain training, and inference, as shown in Figure 1.

**Source domain training** is our first training phase. We train VRepair using a bug fix corpus because it is relatively easy to collect very large numbers of bug fixes by collecting commits (*e.g.*, on GitHub). While this corpus is not specific to vulnerabilities, per the vision of transfer learning, VRepair will be able to build some knowledge that would turn valuable for fixing vulnerabilities. From a technical perspective, training on this corpus sets the neural network weights of VRepair to some reasonable values with respect to manipulating code and generating source code patches in the considered programming language.

**Target domain training** is the second phase after the source domain training. In this second phase, we used a high quality dataset of vulnerability fixes. While this dataset only contains vulnerability fixes, its main limitation is its size because vulnerability fixes are notoriously scarce. Based on this dataset, we further tune the weights in the neural network of VRepair. In this phase, VRepair transfers the knowledge learned from fixing bugs to fixing vulnerabilities. As we will demonstrate later in subsection 5.2, VRepair performs better with transfer learning than with just training on the small vulnerability fixes dataset.

**Inference** is the final phase, where VRepair predicts vulnerability fixes on previously unseen functions known to be vulnerable according to a given vulnerability localization technique. VRepair is agnostic with respect to vulnerability localization, it could be for example a human security expert or a static analyzer dedicated to some vulnerability types. For each potentially vulnerable location, VRepair may output multiple predictions which may be transformable into multiple source code patches. Those tentative patches are meant to be verified in order to check whether the vulnerability has disappeared. This means that, like localization, verification is independent of VRepair. It would typically be another human security expert, or the same static analyzer used before.

#### 3.2 Code Representation

Early works on neural repair [26] simply output the full function for the proposed patched code, but the performance of such a system was seen to diminish as the function length increased [26]. Recently, other output representations have been proposed, including outputting a single line [22], and outputting transformations as repair instructions [27]–[29]. Inspired by this recent related work, we develop a token-based change description for repairs. It allows for sequences shorter than a full function to be generated, it is easily applied to code, and it can represent any token change necessary for code repair. To sum up, in VRepair, the core idea is to represent the patch as an edit script at the token level.

The full overview of the input and output formats for VRepair are shown in Figure 2. As shown in box (c), VRepair adjusts the input by removing all newline characters and identifying the first suspicious code line with the special tokens <StartLoc> and <EndLoc>. Those localization tokens come from an external entity localizing the vulnerable line, such as any vulnerability detection system from the corresponding prolific literature [30]–[32] or a human security expert. For instance, a static analyzer such as Infer [33] outputs a suspicious line that causes a vulnerability. The input function is also labeled with the vulnerability type suspected by adding a vulnerability type token at the start of the Transformer model input as detailed in subsection 3.4 (prefixed by CWE by convention).

Regarding the neural network output, it is known that a key challenge for using neural nets on code is that many functions are made of long token sequences [26], and the performance of seq2seq models decreases with the size of the sequence [34]. In VRepair, the core idea is that the network only outputs the changed source code tokens, and not the whole function, *i.e.*, not the whole token sequence. By doing this: 1) the representation allows for representing multiple changes to a function 2) the representation decreases the size of the output sequence to be generated. As seen in box (d) on Figure 2, our system uses a special token to identify a change, <ModStart>, followed by *n<sub>context</sub>* tokens which locate where the change should start by specifying the tokens before a change. <ModEnd> is used when tokens from the input program are being replaced or deleted, and it is followed by  $n_{context}$  tokens to specify the completion of a change.

**Definition** a *token context diff* is a full change description for a function, identifying multiple change locations on multiple lines, using two special tokens <ModStart> and <ModEnd> to identify the start and end contexts for change locations.

**Definition** The *context size* is the number of tokens from the source code used to identify the location where a change should be made. The context after the <ModStart> special token indicates where a change should begin, and the context after a <ModEnd> special token indicates where a change that removes or replaces tokens should end.

For example, Figure 2 boxes (a) and (b) show a buggy function in which 2 lines are changed to repair the vulnerability. For this repair, the change encoded with a *context size* of 3 results in a 17-token sequence show in box (d). Box (e) shows that the same change can be represented with a *context size* of 2, this would result in a 14 token sequence.

There are 3 types of changes used to patch code: new tokens may be added, tokens may be deleted, or tokens may be replaced. Our novel code representation supports them all, as shown in box (f) of Figure 2. Technically, only add and delete would be sufficient, but the replacement change simplifies the specification and allows a *token context diff* to be processed sequentially without backtracking.

A shorter context size minimizes the output length to specify a code change, hence potentially facilitates the learning task. Yet, the issue that arises is that shorter *context sizes* risk having multiple interpretations. For example, in box (d) of Figure 2, the context size 3 specification uniquely identifies the start and end locations for the token modifications in the example function. The 3 token start contexts 'index < len' and 'else { return' and the end context '; } }' each only occur once in the buggy source code, so there is no ambiguity about what the resulting repaired

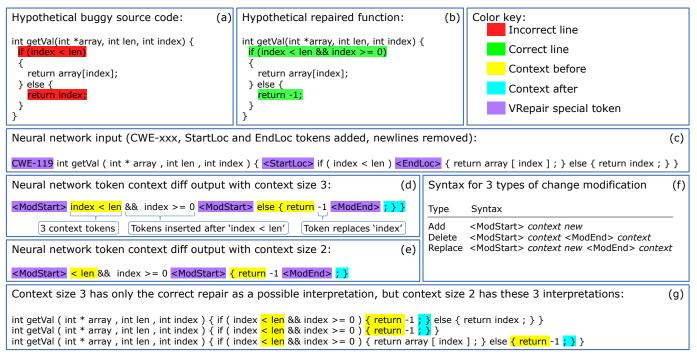


Fig. 2: The VRepair code representation, based on a token diff script. Outputs are shown for a network trained to produce context size 3 and another network trained to produce context size 2.

function should be. But as shown in box (g), the context size 2 specification has multiple interpretations for the token replacement change. This is because '{ return' and '; }' both occur 2 times in the program resulting in 3 possible ways the output specification can be interpreted. For example, the first time the tokens '{ return' occur in the buggy source code is directly before 'arrax[index]', which is not the correct location to begin the modification to produce the correct repaired function. In this example, we see that a 2-token context is ambiguous whereas 3 tokens are sufficient to uniquely identify a single possible patch. Our pilot experiments showed that a context size of 3 successfully represents most patches without ambiguity, and hence we use this context size to further develop VRepair.

In addition to confirming a context size of 3, our initial experiments have shown that the *token context diff* approach supports multi-line fixes, which is an improvement on prior work only attempting to repair single lines [22]. We note that 49% of our source domain dataset which we will use in the experiment (see subsection 4.2) contains multi-line fixes, demonstrating the importance of the *token context diff*. We also present in subsection 5.3 a case study of such a multi-line patch.

In summary, VRepair introduces a novel context-based representation for code patches, usable by a neural network to predict the location where specific tokens need to be added, deleted, or modified. Compared to other works which limit changes to single lines [22] or try to output the entire code of repaired functions [26], [35], our approach allows for complex multi-line changes to be specified with a small number of output tokens.

# 3.3 Tokenization

In this work we use a programming language tokenizer with no subtokenization. We use Clang as the tokenizer because it is the most powerful tokenizer we are aware of, able to tokenize un-preprocessed C source code. We use the copy mechanism to deal with the out-of-vocabulary problem per [22]. We do not use sub-tokenization such as BPE [36] because it increases the input and output length too much (per the literature [34], confirmed in our pilot experiments). Variable renaming is a technique that renames function names, integers, string literals, etc. to a pool of predefined tokens. For example function names GetResult and *UpdateCounter* can be replaced with FUNC\_1 and FUNC\_2. We do not use variable renaming because it hides valuable information about the variable that can be learned by word embeddings. For example, GetResult should be a function that returns a result.

#### 3.4 Source Domain Training

In the source domain training phase, we use a corpus of generic bug fixes to train the model on the task of bug fixing. In this phase, the network learns about the core syntax and the essential primitives for patching code. This works as follows. From the bug fix corpus, we extract all functions that are changed. Each function is used as a training sample: the function before the change is seen as buggy, and the function after the change is the fixed version.

We follow the procedure described in subsection 3.2 to process the buggy and fixed functions and extract the VRepair representation to be given to the network. All token sequences are preceded with a special token 'CWE-xxx', indicating what type of CWE category this vulnerability belongs to. We add this special token because we believe

that vulnerabilities with the same CWE category are fixed in a similar way. For the bug fix corpus where we don't have this information, we use the 'CWE-000' token meaning "generic fix". This special token is mandatory for target domain training and inference as well, as we shall see later.

In machine learning, overfitting can occur when a model has begun to learn the training dataset too well and does not generalize well to unseen data samples. To combat this issue we use the common practice of early stopping [37] during source domain training. For early stopping, a subset of our generic bug fix dataset is withheld for model validation during training. If the validation accuracy does not improve after two evaluations, we stop the source domain training phase and use the model with the highest validation accuracy for target domain training.

# 3.5 Target Domain Training

Next, we use the source domain validation dataset to select the best model produced by source domain training, and tune it on a vulnerability fixes dataset. The intuition is that the knowledge from bug fixing can be transferred to the vulnerability fix domain. We follow the same procedure mentioned in the subsection 3.4 to extract the buggy and fixed functions in the VRepair representation from all vulnerability fixes in the vulnerability dataset. We precede all inputs with a special token 'CWE-xxx' identifying the CWE category to which the vulnerability belongs. To ensure sufficient training data for each 'CWE-xxx' special token, we compute the most common CWE IDs and only keep the CWE IDs with sufficient examples in the vocabulary. The top CWE IDs that we keep cover 80% of all vulnerabilities and the CWE IDs that are not kept in the vocabulary are replaced with 'CWE-000' instead. Early stopping is also used here, and the model with the highest validation accuracy is used for inference, *i.e.*, it is used to fix unforeseen vulnerabilities.

# 3.6 Inference for Patch Synthesis

After the source and target domain training, VRepair is ready to be used as a vulnerability fixing tool. The input provided to VRepair at inference time is the token sequence of a potentially vulnerable function with the first vulnerable line identified with special tokens <StartLoc> and <EndLoc>, as described in subsection 3.2. The input should also be preceded by a special token 'CWE-xxx', representing the type of vulnerability. If the vulnerability was found by a static analyzer, we use a one-to-one mapping from each static analyzer warning to a CWE ID. VRepair then uses the Transformer model to create multiple *token context diff* proposals for a given input. For each prediction of the neural network, VRepair finds the context to apply the patch and applies the predicted patch to create a patched function.

As we discuss in Section 3.7, the Transformer model learns to produce outputs that are likely to be correct based on the training data it has processed. Beam search is a well-known method [26] in which outputs from the model can be ordered and the n most likely outputs can be considered by the system. Beam search is an important part of inference in VRepair. We introduce in VRepair a novel kind of beam, which is specific to the code representation introduced in subsection 3.2, defined as follows.

**Definition** The *Neural beam* is the set of predictions created by the neural network only, starting with the most likely one and continuing until the maximum number of proposals configured has been output [26]. Neural beam search works by keeping the n best sequences up to the current decoder state. The successors of these states are computed and ranked based on their cumulative probability, and the next n best sequences are passed to the next decoder state. n is often called the width or beam size. When increasing the beam size, the benefit of having more proposals is weighed against the cost of evaluating their correctness (such as compilation, running tests, and executing a process to confirm the vulnerability is repaired).

**Definition** The *Interpretation beam* is the number of programs that can be created from a given input function given a *token context diff* change specification. The interpretation beam is specific to our change representation. For example, Figure 2 shows a case where a 3 token context size has only 1 possible application, while the 2 token context can be interpreted in 3 different ways. Hence, the interpretation beam is 3 for context size 2, and 1 for context size 3.

**Definition** The *VRepair beam* is the combination of the neural beam and the interpretation beam, it is the cartesian product of all programs that can be created from both the Neural beam and the Interpretation beam.

Once VRepair outputs a patch, the patched function is meant to be verified by a human, a test suit, or a static analyzer, depending on the software process. For example, if the vulnerability was found by a static analyzer, the patched program can be verified again by the same static analyzer to confirm that the vulnerability has been fixed by VRepair. As this evaluation may consume time and resources, we evaluate the output of the VRepair system by setting the limit on *VRepair beam* which represents the number of programs proposed by VRepair for evaluation.

## 3.7 Neural Network Architecture

VRepair uses the Transformer architecture [23] as sketched in Figure 3. The Transformer for VRepair learns to repair vulnerabilities by first receiving as input the code with a vulnerability encoded in our data representation (subsection 3.2). Multiple copies of multi-head attention layers learn hidden representations of the input data. These representations are then used by a second set of multi-head attention layers to produce a table of probabilities for the most likely token to output. In addition, we use a copy mechanism that trains an alternate neural network to learn to copy input tokens to the output in order to reduce the vocabulary size required [22], [38].

The first token to output is based solely on the hidden representations the model has learned to produce from the input code. As tokens are output they are available as input to the model so it can adjust the next token probabilities correctly. For example, in Figure 3, after the sequence of tokens '&& ( d > a \*' has been output, the model predicts that the next token should be 'b' with a probability of 0.8.

*Libraries* VRepair is implemented in Python using stateof-the-art tools. We download all GitHub events using GH Archive [39]. For processing the source code we use GCC and Clang. Once the source code is processed, OpenNMTpy is used to train the core Transformer model [40].

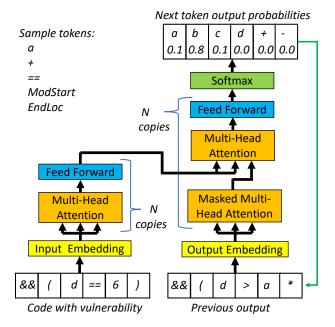


Fig. 3: VRepair Neural Architecture based on Transformers

*Hyperparameters* Hyperparameters define the particular model and dataset configuration for VRepair and our primary hyperparameters are presented in Table 1. The context size is a hyperparameter specific to VRepair and is discussed in more detail in subsection 3.2. We include the most common 80% of CWE IDs among our 2000 word vocabulary. For both learning rate and the hidden and embedding size, we do a hyperparameter search for finding the best model among the values specified in Table 1. The learning rate decay is 0.9, meaning that our model decays the learning rate by 0.9 for every 10,000 training steps, starting from step 50,000.

*Beam Width* An important parameter during inference is the beam width. Since the majority of papers on code generation use a value of 50 for neural beam size [22], [26], [41], we also select this number. Recall that the interpretation beam combines with the neural beam (see subsection 3.6), which may increase the number of proposals. Hence, we also set the *VRepair beam* width to 50 (50 possible predictions per input). Our ablation study in section 6 provides data demonstrating that a beam width of 50 produces more accurate results than smaller beam widths we tested.

The scripts and data that we use are available at https: //github.com/SteveKommrusch/VRepair.

## 3.8 Usage of VRepair

As indicated by Figure 1, VRepair is intended to be used for proposing vulnerability fixes within an environment that provides vulnerability detection. Recall that vulnerability detection is not in the scope of VRepair per se, tools such as Infer can be used to statically analyze code and indicate a suspicious line containing a vulnerability (see subsection 3.2). Once a patch is generated, the expected use case is to recompile the function with the proposed vulnerability fix, to pass a functional test suite if such a test suite exists, and then to pass the vulnerability checker under consideration (such as Infer). As the last step, having

Hyperparameter	Value
Context size	3
Batch size	32
Vocabulary size	[2000, 5000, 10000]
Layers (N copies of attention)	6
Optmizer	Adam optmizer [42]
Learning rate	$[5e^{-4}, 1e^{-4}, 5e^{-5}]$
Hidden and embedding size	[256, 512, 1024]
Feed forward size	2048
Dropout [43]	0.1
Label smoothing [44]	0.1
Attention heads	8
Learning rate decay	0.9

the patch reviewed by a human is likely to be done in a practical setting. The human review would occur after a patch has been shown to compile and pass the test suite and vulnerability oracle, in order to save human effort. It is also possible to integrate VRepair in continuous integration, based on the blueprint architecture of R-Hero [45].

# 4 EXPERIMENTAL PROTOCOL

In this section, we describe our methodology for evaluating our approach by defining 4 research questions and how we propose to answer them.

## 4.1 Research Questions

- 1) RQ1: What is the accuracy of only source or only target domain training on the vulnerability fixing task?
- 2) RQ2: What is the accuracy of transfer learning with source and target domain training on the vulnerability fixing task?
- 3) RQ3: What is the accuracy of transfer learning compared to denoising pre-training?
- 4) RQ4: How do different data split strategies impact the accuracy of models trained with transfer learning and target domain training?

RQ1 will explore the performance of the neural model when only trained with the small dataset available from the target domain (vulnerability fixing), or only trained with a larger dataset from the bug fixing source domain; both being called 'single domain training'. After exploring single domain training, RQ2 will study the effectiveness of using transfer learning to mitigate the issue of the small vulnerability dataset size demonstrated in RQ1. For RQ2, we study whether a model trained on the source domain (bug fixing) and then tuned with the target domain (vulnerability repair), produces a better result than either source or target domain training alone. Once we have explored transfer learning, in RQ3, we will investigate the possibility of using an unsupervised denoising pre-training technique to alleviate the small dataset problem. In RQ4, we would like to understand how transfer learning's measurement is affected when we split the evaluation data with different strategies.

We create a bug fixing dataset for the purpose of the experiment (see subsubsection 4.2.1). For vulnerabilities, we use two existing vulnerability fix datasets from the literature, called Big-Vul [15] and CVEfixes [16] that both consist of confirmed vulnerabilities with CVE IDs.

#### 4.2.1 Bug Fix Corpus

We create a bug fix corpus by mining the GitHub development platform. We follow the procedures in related works [26], [46] and collect our bug fixing dataset by filtering GitHub commits to C code projects based on keywords such as 'bug' or 'vulnerability' in the commit message. Filtering commits based on commit messages can be imprecise and generate false positives. However, this imprecision has minimal effect for our source domain dataset - any code change will likely help train the model on how to propose code patches.

We download 892 million GitHub events from the GH Archive data [39] which happened between 2017-01-01 and 2018-12-31. These events have been triggered by a Github issue creation, an opened pull request, and other development activities. In our case, we focus on push events, which are triggered when at least one commit is pushed to a repository branch. In total there were 478 million push events between 2017-01-01 and 2018-12-31.

Next, we filter bug fix commits as follows. Per the related work [26], [46], we adopt a keyword-based heuristic: if the commit message contains keywords (*fix* OR *solve* OR *repair*) AND (*bug* OR *issue* OR *problem* OR *error* OR *fault* OR *vulnerability*), we consider it a bug fix commit and add it to our corpus. In total, we have analyzed 729 million (728,916,054) commits and selected 21 million (20,568,128) commits identified as bug fix commits. This is a dataset size that goes beyond prior work by Tufano *et al.* [26], who uses 10 million (10,056,052) bug-fixing commits.

In our experiment, we focus on C code as the target programming language for automatic repair. Therefore we further filter the bug fix commits based on the file extension and we remove commits that did not fix any file that ends with '.c', resulting in 910,000 buggy C commits.

For each changed file in each commit, we compare all functions before and after the change to extract functions that changed; we call these function pairs. To identify these function pair changes, we use the GNU compiler preprocessor to remove all comments, and we extract functions with the same function signature in order to compare them. Then, we used Clang [47] to parse and tokenize the function's source code. Within a '.c' file we ensure that only full functions (not prototypes) are considered.

In the end, we obtain 1,838,740 function-level changes, reduced to 655,741 after removing duplicate functions. The large number of duplicates can be explained by code clones, where the same function is implemented in multiple GitHub projects. As detailed in Section 3.2, our preferred context size is 3 tokens; when duplicate functions plus change specifications are removed using this representation, we have 650,499 unique function plus specification samples.

For all of our experiments, we limit the input length of functions to 1000 tokens and the token context diff output to

	Examples in		Examples in
CWE ID	train/valid/test	CWE ID	train/valid/test
CWE-119	698/108/187	CWE-119	322/37/102
CWE-20	152/25/51	CWE-20	216/26/55
CWE-125	164/15/45	CWE-125	244/34/55
CWE-264	129/16/32	CWE-476	118/23/39
CWE-399	95/19/29	CWE-362	110/9/30
CWE-200	103/19/28	CWE-190	98/17/29
CWE-476	87/12/26	CWE-399	75/8/26
CWE-284	66/10/26	CWE-264	105/18/26
CWE-189	58/8/26	CWE-787	97/15/24
CWE-362	76/2/26	CWE-200	113/12/22
	Number of top- amples from the		Number of WE examples
$\begin{array}{l} \operatorname{Big-Vul}_{test}^{rand} \\ \operatorname{Big-Vul}_{val}^{rand} \end{array}$	in Big-Vul <sup>rand</sup> and Big-Vul <sup>rand</sup> $_{test}$	1	$\begin{array}{c} \text{CVEfixes}_{test}^{rand} \text{ in} \\ \overset{nd}{in}, \text{CVEfixes}_{val}^{rand} \end{array}$

100 tokens in order to limit the memory needs of the model. A 100 token output limit has been seen to produce quality results for machine learning on code [26]. For all research questions, we partition this dataset into  $B_{train}$  (for model training, 534,858 samples) and  $B_{val}$  (for model validation, 10,000 samples).

#### 4.2.2 Vulnerability Fix Corpus

We use two existing datasets called Big-Vul [15] and CVEfixes [16] for tuning the model trained on the bug fixing examples. The Big-Vul dataset has been created by crawling CVE databases and extracting vulnerability related information such as CWE ID and CVE ID. Then, depending on the project, the authors developed distinct crawlers for each project's pages to obtain the git commit link that fixes the vulnerability. In total, Big-Vul contains 3754 different vulnerabilities across 348 projects categorized into 91 different CWE IDs, with a time frame spanning from 2002 to 2019.

The CVEfixes dataset is collected in a way similar to the Big-Vul dataset. This dataset contains 5365 vulnerabilities across 1754 projects categorized into 180 different CWE IDs, with a time frame spanning from 1999 to 2021. By having two datasets collected in two independent papers, we can have higher confidence about the generalizability of our conclusions. All the research questions will be done on both vulnerability fix datasets.

### 4.3 Methodology for RQ1

In this research question, we would like to understand the performance of a model which is trained with source domain only or target domain only. For our source domain dataset, we train on  $B_{train}$  and validate with  $B_{val}$ , as detailed in subsubsection 4.2.1. Next, we randomly divide the vulnerable and fixed function pairs from Big-Vul into training Big-Vul<sup>rand</sup><sub>train</sub>, validation Big-Vul<sup>rand</sup><sub>val</sub> and testing Big-Vul<sup>rand</sup><sub>test</sub> sets, with 2226 (70%), 318 (10%) and 636 (20%) examples in each respective set. Similarity, we also randomly divide the vulnerable and fixed function pairs from CVEfixes into training CVEfixes<sup>rand</sup><sub>val</sub>, validation CVEfixes<sup>rand</sup> and testing CVEfixes<sup>rand</sup><sub>test</sub> sets, with 2383 (70%), 340 (10%) and 681 (20%) examples in each respective set. Big-Vul<sub>test</sub> and CVEfixes<sup>rand</sup> are used to evaluate the models trained with source and target domain training. For all of the data splits in each dataset, we make sure that all of the examples are mutually exclusive, as recommended by Allamanis [48]. The number of examples for the top-10 CWE values from Big-Vul<sup>rand</sup><sub>test</sub> and CVEfixes<sup>rand</sup><sub>test</sub> are given in Table 2 and Table 3.

For the model with only source domain training, we train on  $B_{train}$  and apply early stopping with  $B_{val}$ . The model is then evaluated by using a VRepair beam size of 50 on each example in Big-Vul<sup>rand</sup> and CVEfixes<sup>rand</sup>, and the sequence accuracy is used as the performance metric. The sequence accuracy is 1 if any prediction sequence among the 50 outputs matches the ground truth sequence, and it is 0 otherwise. We compute the average test sequence accuracy over all examples in Big-Vul<sup>rand</sup> and CVEfixes<sup>rand</sup>.

For the model with only target domain training, we train on Big-Vul<sup>rand</sup><sub>train</sub> (or CVEfixes<sup>rand</sup><sub>train</sub>) and apply early stopping on Big-Vul<sup>rand</sup><sub>val</sub> (or CVEfixes<sup>rand</sup><sub>val</sub>). The model is then evaluated by using VRepair beam size 50 on each example in Big-Vul<sup>rand</sup><sub>test</sub> (or CVEfixes<sup>rand</sup><sub>test</sub>), and the predictions are used to calculate the sequence accuracy. We hypothesize that the test sequence accuracy with source domain training will be lower than target domain training. This is because in source domain training, the training dataset is from a different domain, *i.e.*, bug fixes. But the result will show if a model trained on a large number of bug fixes can perform as well as a model trained on a small number of vulnerability repairs on the target task of vulnerability repair.

#### 4.4 Methodology for RQ2

The state-of-the-art vulnerability fixing models are usually trained on a relatively small vulnerability fixing dataset [6], or generated from synthesized code examples [5]. Based on prior studies showing the effectiveness of large datasets for machine learning [8], we hypothesize that it is hard for a deep learning model to generalize well on such a small dataset. In this research question, we compare the performance between the transfer learning model and the model only trained on the small vulnerability fix dataset.

We first train the models with source domain training, *i.e.*, we train them on  $B_{train}$  and apply early stopping on  $B_{val}$ . The models from source domain training are used in the target domain training phase. We continue training the models using Big-Vul<sup>rand</sup><sub>train</sub> (or CVEfixes<sup>rand</sup><sub>train</sub>) and the new model is selected based on Big-Vul<sup>rand</sup><sub>val</sub> (or CVEfixes<sup>rand</sup>) with early stopping. During the target domain training phase, per the standard practice of lowering the learning rate when learning in the target domain [49], we use a learning rate that is one tenth of the learning rate used in the source domain training phase. Finally, the final model is evaluated with Big-Vul<sup>rand</sup><sub>test</sub> (or CVEfixes<sup>rand</sup>) by using VRepair beam size 50 on each example, which we will use to calculate the sequence accuracy.

#### 4.5 Methodology for RQ3

We compare our source domain training with the state of the art pre-training technique of PLBART [50], which is based

	Examples in		Examples in
CWE ID	train/valid/test	CWE ID	train/valid/test
CWE-119	835/41/117	CWE-125	172/35/126
CWE-125	71/78/75	CWE-20	185/11/101
CWE-416	48/19/47	CWE-787	37/44/55
CWE-476	64/15/46	CWE-476	107/25/48
CWE-190	48/3/43	CWE-119	396/20/45
CWE-787	14/13/27	CWE-416	48/24/30
CWE-20	165/37/26	CWE-190	92/24/28
CWE-200	103/21/26	CWE-362	117/11/21
CWE-362	68/11/25	CWE-200	123/14/10
CWE-415	9/0/13	CWE-415	12/17/9
	Number of top- tamples from the in Big-Vul $_{train}^{year}$ , and Big-Vul $_{test}^{year}$	top-10 C	Number of WE examples $CVEfixes_{test}^{year}$ in $_{in'}^{tr}$ , $CVEfixes_{val}^{year}$ $esl_{test}^{year}$

on denoising. This means we first train on an unsupervised task (the denoising task). The trained model is then finetuned with target domain training as we do for VRepair. We hypothesize that initial training on a related task is more helpful than initial training on a generic unsupervised task. Specifically, we select full functions from our bug fix corpus and apply PLBART's noise function techniques for token masking, token deletion, and token infilling. This results in artificial 'buggy' functions whose target repair is the original function. As per PLBART (and the original BART paper addressing natural language noise functions [51]): token masking replaces tokens with a special token <MASK> in the 'buggy' function; token deletion removes tokens; and token infilling replaces multiple consecutive tokens with a single <MASK> token. As in PLBART, we sample from a Poisson distribution to determine the length for the token infilling noise function.

Following this methodology, we generate the pretraining dataset from the bug fix corpus divided into  $\operatorname{Pre}_{train}$  (728,730 samples) and  $\operatorname{Pre}_{val}$  (10,000 samples). For the pre-trained model, similar to subsection 4.4, we first train the models on  $\operatorname{Pre}_{train}$  and apply early stopping on  $\operatorname{Pre}_{val}$ . We continue training the models using Big-Vul<sup>rand</sup> (or CVEfixes<sup>rand</sup><sub>train</sub>) and the new model is selected based on Big-Vul<sup>rand</sup><sub>val</sub> (or CVEfixes<sup>rand</sup><sub>val</sub>) with early stopping. Finally, the final model is evaluated with Big-Vul<sup>rand</sup><sub>test</sub> (or CVEfixes<sup>rand</sup>), and compared against the transfer learning models trained in subsection 4.4.

#### 4.6 Methodology for RQ4

In this experiment, we wish to study how the performance of a vulnerability fixing model varies with different data split strategies compared to only target domain training. For this, we divide the Big-Vul and CVEfixes dataset using two strategies: 1) random, as done previously in subsection 4.3, subsection 4.4, and subsection 4.5; 2) time-based;

*Time-based splitting* First, we sort the Big-Vul dataset based on CVE publication dates. Recall that Big-Vul contains vulnerabilities collected from 2002 to 2019. We create a testing set Big-Vul $_{test}^{year}$  of 603 data points, containing all buggy

and fixed function pairs with a published date between 2018-01-01 to 2019-12-31. The validation set Big-Vul<sup>year</sup><sub>val</sub> (302 examples) contains all buggy and fixed function pairs with a published date between 2017-06-01 to 2017-12-31, and the rest are in the training set Big-Vul<sup>year</sup><sub>train</sub> (2272 examples).

Similarly, for the CVEfixes dataset, we create a testing set CVEfixes  $\frac{year}{test}$  of 794 data points, containing all buggy and fixed function pairs with a published date between 2019-06-01 to 2021-06-09. The validation set CVEfixes  $\frac{year}{val}$  (324 examples) contains all buggy and fixed function pairs with a published date between 2018-06-01 to 2019-06-01, and the rest are in the training set CVEfixes  $\frac{year}{train}$  (2286 examples). The dates are chosen so that we have roughly 70% data in the training set, 10% data in the validation set and 20% data in the test set. This data split strategy simulates a vulnerability fixing system that is trained on past vulnerability fixes, and that is used to repair vulnerabilities in the future. The number of examples of the top-10 CWE from Big-Vul<sup>year</sup> and CVEfixes  $\frac{year}{test}$  are given in Table 4 and Table 5.

For all strategies, we train two different models with source+target domain training (transfer learning) and only target domain training, following the same protocol in subsection 4.3, subsection 4.4, and subsection 4.5, but with different data splits. We report the test sequence accuracy on all data splits.

# **5 EXPERIMENTAL RESULTS**

We now present the results of our large scale empirical evaluation of VRepair, per the experimental protocol presented in section 4.

#### 5.1 Results for RQ1

We study the test sequence accuracy of models trained only with source or only with target domain training. Given our datasets, source domain training means training the model only with bug fix examples from  $B_{train}$ , while target domain training uses only Big-Vul<sup>rand</sup><sub>train</sub> (or CVEfixes<sup>rand</sup><sub>train</sub>). Both models are evaluated on the vulnerability fixing examples in Big-Vul<sup>rand</sup><sub>test</sub> (or CVEfixes<sup>rand</sup>). Table 6 gives the results on Big-Vul<sup>rand</sup><sub>test</sub>. In the first column we list the top-10 most common CWE IDs in Big-Vul<sup>rand</sup><sub>test</sub>. The second column shows the performance of the model only trained with source domain training. The third column shows the performance of the model only trained with target domain training. The last row of the table presents the test sequence accuracy on the wholeBig-Vul<sup>rand</sup>. The result for CVEfixes<sup>rand</sup> is in Table 7.

Even when the model is trained on the different domain of bug fixing, the model still achieves a 18.24% accuracy on Big-Vul<sub>test</sub><sup>rand</sup> and 15.98% accuracy on CVEfixes<sup>rand</sup>. This is better than the models that are trained with only target domain training, *i.e.*, training on a small vulnerability fix dataset, that has a performance of 7.86% on Big-Vul<sup>rand</sup><sub>test</sub> and 11.29% on CVEfixes<sup>rand</sup>. The result shows that training on a small dataset indeed is ineffective and even training on a bug fix corpus, which is a different domain but has a bigger dataset size, will increase the performance.

If we compare the results across the top-10 most common CWE IDs in both Big-Vul<sup>rand</sup> and CVEfixes<sup>rand</sup>, we see that

TABLE 6: RQ1: Test sequence accuracy on Big-Vul<sup>*rand*</sup><sub>*test*</sub> with source/target domain training, we also present the accuracy on the top-10 most common CWE IDs in Big-Vul<sup>*rand*</sup><sub>*test*</sub>. The absolute numbers represent # of C functions in test dataset.

CWE ID	Source domain training	Target domain training
CWE-119	12.30% (23/187)	11.76% (22/187)
CWE-20	19.61% (10/51)	11.76% (6/51)
CWE-125	17.78% (8/45)	8.89% (4/45)
CWE-264	6.25% (2/32)	6.25% (2/32)
CWE-399	24.14% (7/29)	0.00% (0/29)
CWE-200	32.14% (9/28)	0.00% (0/28)
CWE-476	19.23% (5/26)	7.69% (2/26)
CWE-284	61.54% (16/26)	23.08% (6/26)
CWE-189	19.23% (5/26)	3.85% (1/26)
CWE-362	23.08% (6/26)	0.00% (0/26)
All	18.24% (116/636)	7.86% (50/636)

TABLE 7: RQ1: Test sequence accuracy on CVEfixes  $_{test}^{rand}$  with source/target domain training.

CWE ID	Source domain training	Target domain training
CWE-119	8.82% (9/102)	12.75% (13/102)
CWE-20	18.18% (10/55)	12.73% (7/55)
CWE-125	18.18% (10/55)	7.27% (4/55)
CWE-476	20.51% (8/39)	12.82% (5/39)
CWE-362	3.33% (1/30)	0.00% (0/30)
CWE-190	24.14% (7/29)	34.48% (10/29)
CWE-399	19.23% (5/26)	0.00% (0/26)
CWE-264	3.85% (1/26)	11.54% (3/26)
CWE-787	8.33% (2/24)	0% (0/24)
CWE-200	36.36% (8/22)	4.55% (1/22)
All	15.98% (109/682)	11.29% (77/682)

the source domain trained models outperform the target domain trained models over almost all CWE categories. In CVEfixes<sup>*rand*</sup>, there are some exceptions such as CWE-119, CWE-190 and CWE-264, where the target domain trained model slightly surpassed the performance of the source domain trained model. However the difference is small and the overall performance of source domain trained models dominates the target domain trained models.

In Listing 1 we show an example of a vulnerability fix that was correctly predicted by the model trained on the target domain only. The vulnerability is CVE-2018-11375 with type CWE-125 (Out-of-bounds Read) from the Radare2 project. CVE-2018-11375 can cause a denial of service attack via a crafted binary file<sup>2</sup>. The vulnerability is fixed by checking the length of variable *len*, which is correctly predicted by the VRepair model.

TABLE 8: RQ2: Test sequence accuracy on Big-Vul<sup>*rand*</sup><sub>*test*</sub> with transfer learning. The 'Improvement over source domain training' and 'Improvement over target domain training' columns show the percentage and numerical improvement compared to the result in Table 6. Transfer learning achieved better overall performance and on all CWE IDs.

CWE ID	Transfer learning	Improvement over source domain training	Improvement over target domain training
CWE-119	17.65% (33/187)	+5.35%/+10	+5.89%/+11
CWE-20	19.61% (10/51)	+0.00%/+0	+7.85%/+4
CWE-125	17.78% (8/45)	+0.00%/+0	+8.89%/+4
CWE-264	6.25% (2/32)	+0.00%/+0	+0.00%/+0
CWE-399	34.48% (10/29)	+10.34%/+3	+34.48%/+10
CWE-200	35.71% (10/28)	+3.57%/+1	+35.71%/+10
CWE-476	26.92% (7/26)	+7.69%/+2	+19.23%/+5
CWE-284	65.38% (17/26)	+3.84%/+1	+42.30%/+11
CWE-189	19.23% (5/26)	+0.00%/+0	+15.38%/+4
CWE-362	30.77% (8/26)	+7.69%/+2	+30.77%/+8
All	21.86% (139/636)	+3.62%/+23	+14.00%/+89

TABLE 9: RQ2: Test sequence accuracy on CVEfixes<sup>rand</sup><sub>test</sub> with transfer learning. The 'Improvement over source domain training' and 'Improvement over target domain training' columns show the percentage and numerical improvement compared to the result in Table 7.

CWE ID	Transfer learning	Improvement over source domain training	Improvement over target domain training
CWE-119	22.55% (23/102)	+13.73%/+14	+9.80%/+10
CWE-20	27.27% (15/55)	+9.09%/+5	+14.54%/+8
CWE-125	16.36% (9/55)	-1.82%/-1	+9.09%/+5
CWE-476	33.33% (13/39)	+12.82%/+5	+20.51%/+8
CWE-362	13.33% (4/30)	+10.00%/+3	+13.33%/+4
CWE-190	27.59% (8/29)	+3.45%/+1	-6.89%-2
CWE-399	23.08% (6/26)	+3.85%/+1	+23.08%/+6
CWE-264	11.54% (3/26)	+7.69%/+2	+0.00%/+0
CWE-787	12.50% (3/24)	+4.17%/+1	+12.50%/+3
CWE-200	45.45% (10/22)	+9.09%/+2	+40.90%/+9
All	22.73% (155/682)	+6.75%/+46	+11.44%/+78

```
}
INST_HANDLER (lds) { // LDS Rd, k
+ if (len < 4) {
+ return;
+ }
int d = ((buf[0] >> 4) & 0xf) | ((buf[1] & 0x1) << 4);
int k = (buf[3] << 8) | buf[2];
op->ptr = k;
```

Listing 1: CVE-2018-11375 is correctly predicted by the model trained with target domain only.

Answer to RQ1: Training a VRepair Transformer on a small vulnerability fix dataset achieves accuracies of 7.86% on Big-Vul and 11.29% on CVEfixes. Surprisingly, by training only on bug fixes, the same neural network achieves better accuracies of 18.24% on Big-Vul and 15.98% on CVEfixes, which shows the ineffectiveness of just training on a small vulnerability dataset.

### 5.2 Results for RQ2

In RQ2, we study the impact of transfer learning, *i.e.*, we measure the performance of a model with target domain training applied on the best model trained with source

domain training. The results are given in Table 8 and Table 9. The first column lists the top-10 most common CWE IDs. The second column presents the performance of the model trained with transfer learning, *i.e.*, taking the source domain trained model from Table 6 (or Table 7) and tuning it with target domain training. The third and fourth column gives the performance increase compared to the model with only source or target domain training. The last row of the table presents the test sequence accuracy on the whole Big-Vul<sub>test</sub><sup>rand</sup> (or CVEfixes<sup>rand</sup><sub>test</sub>).

The main takeaway is that the transfer learning model achieves the highest test sequence accuracy on both Big-Vul<sup>rand</sup> and CVEfixes<sup>rand</sup> with an accuracy of 21.86% and 22.73% respectively. Notably, transfer learning is superior to just target domain training on the small vulnerability fix dataset. In addition, transfer learning improves the accuracy over almost all CWE categories when compared to only source domain training. This shows that the knowledge learned from the bug fix task can indeed be kept and fine-tuned to repair software vulnerabilities and that the previously learned knowledge from source domain training is useful. The result confirms that the bug fixing task and the vulnerability fixing task have similarities and that the bug fixing task can be used to train a model from which knowledge can be transferred.

Now, we compare the results across the top-10 most common CWE IDs in Big-Vul<sup>*rand*</sup><sub>*test*</sub> and CVEfixes<sup>*rand*</sup><sub>*test*</sub>. For all rows except for CWE-125 and CWE-190 in Table 9, the CWE ID performance is better with the transfer learning model. This is explained by the fact that the transfer learning model prefers generalization (fixing more CWE types) over specialization. The same phenomenon has been observed in a compiler error fix system, where pre-training lowers the performance of some specific compiler error types [52]. Overall, the best VRepair transfer learning model is able to fix vulnerability types that are both common and rare.

Finally, we discuss a vulnerability where the VRepair transfer learning model is able to predict the exact fix, but not the target domain trained model. Vulnerability CVE-2016-9754, labeled with type CWE-190 (Integer Overflow or Wraparound) is shown in Listing 2. The vulnerability can allow users to gain privileges by writing to a certain file<sup>3</sup>. The vulnerability patch fixes the assignment of the variable *size*, which previously could overflow. VRepair with transfer learning successfully predicts the patch, but not the target domain trained model, showing that the source domain training phase helps VRepair to fix a more sophisticated vulnerability.

Listing 2 is also a notable case where VRepair successfully predicts a multi line patch. The data representation we described in subsection 3.2 allows VRepair to have a concise output representing this multi line patch. The token context diff makes it easier for VRepair to handle multi-line patches, since the output is shorter than the full functions used in related work [26].

```
!cpumask_test_cpu(cpu_id, buffer->cpumask))
return size;
-size = DIV_ROUND_UP(size, BUF_PAGE_SIZE);
-size *= BUF_PAGE_SIZE;
+nr_pages = DIV_ROUND_UP(size, BUF_PAGE_SIZE);
/* we need a minimum of two pages */
-if (size < BUF_PAGE_SIZE * 2)
- size = BUF_PAGE_SIZE * 2)
- size = BUF_PAGE_SIZE * 2;
+if (nr_pages < 2)
+ nr_pages = 2;
-nr_pages = DIV_ROUND_UP(size, BUF_PAGE_SIZE);
+size = nr_pages * BUF_PAGE_SIZE;
/*
* Don't succeed if resizing is disabled, as a
reader might be</pre>
```

Listing 2: CVE-2016-9754 is correctly predicted by VRepair. It is an example of a multi line vulnerability fix, and the target domain trained model failed to predict the fix.

Answer to RQ2: By first learning from a large and generic bug fix dataset, and then tuning the model on the smaller vulnerability fix dataset, VRepair achieves better accuracies than just training on the small vulnerability fix dataset (21.86% versus 7.86% on Big-Vul<sup>rand</sup><sub>test</sub>, and 22.73% versus 11.29% on CVEfixes<sup>rand</sup><sub>test</sub>). Our experiment also shows that the VRepair transfer learning model is able to fix more rare vulnerability types.

### 5.3 Results for RQ3

TABLE 10: RQ3: Comparison between transfer learning and pre-training + target domain training on Big-Vul<sup>*rand*</sup><sub>*test*</sub>. The result shows the merit of first training on a related task, instead of generic pre-training.

CWE ID	Transfer learning	Pre-training + target domain training
CWE-119	17.65% (33/187)	13.37% (25/187)
CWE-20	19.61% (10/51)	21.57% (11/51)
CWE-125	17.78% (8/45)	11.11% (5/45)
CWE-264	6.25% (2/32)	0.00% (0/32)
CWE-399	34.48% (10/29)	17.24% (5/29)
CWE-200	35.71% (10/28)	21.43% (6/28)
CWE-476	26.92% (7/26)	19.23% (5/26)
CWE-284	65.38% (17/26)	57.69% (15/26)
CWE-189	19.23% (5/26)	11.54% (3/26)
CWE-362	30.77% (8/26)	0.00% (0/26)
All	21.86% (139/636)	13.36% (85/636)

RQ3 studies the effect of replacing the source domain training phase of transfer learning with denoising as pretraining in VRepair. As explained in subsection 4.5, we consider the state-of-the-art pre-training technique from PLBart [50]. In Table 10 and Table 11, we see that the transfer learning model dominates both test datasets, with 21.86% versus 13.36% on Big-Vul<sup>*rand*</sup> and 22.73% versus 13.34% on CVEfixes<sup>*rand*</sup>. This means that first training on the bug fixing task is better than first training on a denoising task. But when comparing the same result against only training on the vulnerability fix dataset (target domain training) in Table 6 and Table 7, we can see that denoising pre-training

TABLE 11: RQ3: Comparison between transfer learning and pre-training + target domain training on CVEfixes<sup>*rand*</sup><sub>*test*</sub>.

CWE ID	Transfer learning	Pre-training + target domain training
CWE-119	22.55% (23/102)	10.78% (11/102)
CWE-20	27.27% (15/55)	16.36% (9/55)
CWE-125	16.36% (9/55)	9.09% (5/55)
CWE-476	33.33% (13/39)	10.26% (4/39)
CWE-362	13.33% (4/30)	3.33% (1/30)
CWE-190	27.59% (8/29)	20.69% (6/29)
CWE-399	23.08% (6/26)	15.38% (4/26)
CWE-264	11.54% (3/26)	3.85% (1/26)
CWE-787	12.50% (3/24)	20.83% (5/24)
CWE-200	45.45% (10/22)	31.82% (7/22)
All	22.73% (155/682)	13.34% (91/682)

does improve the result (7.86% to 13.36% on Big-Vul<sup>*rand*</sup><sub>*test*</sub> and 11.29% to 13.34% on CVEfixes<sup>*rand*</sup><sub>*test*</sub>). This shows that denoising pre-training is an alternative if collecting a large labeled source domain dataset is a hard task.

From a qualitative perspective, denoising pre-training has the advantage of being unsupervised and therefore does not require collecting and curating a source domain dataset. Thanks to this property, CodeBERT [53], CuBERT [54] and PLBART [50] all have millions of examples in the pretraining dataset. On the other hand, He, Girshick, and Dollár found that the performance of a pre-trained model scales poorly with the pre-training dataset size [55]. This result shows that even when the size of the source domain dataset (*i.e.*,  $B_{train}$  and  $B_{val}$ ) is slightly smaller than the size of the pre-training dataset (*i.e.*,  $Pre_{train}$  and  $Pre_{val}$ ), transfer learning clearly outperforms denoising pre-training.

Answer to RQ3: In this experiment, transfer learning outperforms denoising pre-training and finetuning with datasets of similar size (21.86% versus 13.36% on Big-Vul<sup>*rand*</sup>, and 22.73% versus 13.34% on CVEfixes<sup>*rand*</sup>). This result shows that the effort of collecting and curating a source domain dataset, arguably a tedious and consuming task, pays off with respect to performance. Overall, the specific source domain task of bug fixing is better than the generic task of denoising.

#### 5.4 Results for RQ4

In RQ4, we explore different ways of creating test datasets, each of them capturing an important facet of transfer learning. Table 12, Table 13, Table 14 and Table 15 show the test sequence accuracies for all considered data splitting strategies. For each table, the first column lists the top-10 most common CWE IDs in each data split of the respective dataset. The second column shows the performance of the transfer learning model, which is a model trained on the large bug fix corpus, and then tuned with the vulnerability fix examples. The third column presents the performance of the model trained with the small dataset only, *i.e.*, only target domain training on each training split of different data splits. The last row of each table presents the test sequence accuracy on the whole test set on each data split.

From all tables, we can clearly see a large difference between the performance of transfer learning and target

CWE I	D Transfer learning	Target domain training	CWE ID	Transfer learning	Target domain training	CWE ID	Tran
CWE-1	19 17.65% (33/187)	11.76% (22/187)	CWE-119	20.51% (24/117)	0.00% (0/117)	CWE-119	22.5
CWE-2	20 19.61% (10/51)	11.76% (6/51)	CWE-125	22.67% (17/75)	12.00% (9/75)	CWE-20	27.2
CWE-1	25 17.78% (8/45)	8.89% (4/45)	CWE-416	25.53% (12/47)	0.00% (0/47)	CWE-125	16.
CWE-2	64 6.25% (2/32)	6.25% (2/32)	CWE-476	13.04% (6/46)	0.00% (0/46)	CWE-476	33.3
CWE-3	99 34.48% (10/29)	0.00% (0/29)	CWE-190	13.95% (6/43)	0.00% (0/43)	CWE-362	13.
CWE-2	00 35.71% (10/28)	0.00% (0/28)	CWE-787	3.70% (1/27)	0.00% (0/27)	CWE-190	27.
CWE-4	76 26.92% (7/26)	7.69% (2/26)	CWE-20	15.38% (4/26)	0.00% (0/26)	CWE-399	23.
CWE-2	84 65.38% (17/26)	23.08% (6/26)	CWE-200	19.23% (5/26)	0.00% (0/26)	CWE-264	11.
CWE-1	89 19.23% (5/26)	3.85% (1/26)	CWE-362	12.00% (3/25)	0.00% (0/25)	CWE-787	12.
CWE-3	62 30.77% (8/26)	0.00% (0/26)	CWE-415	23.08% (3/13)	0.00% (0/13)	CWE-200	45.4
All	21.86% (139/636)	7.86% (50/636)	All	19.24% (116/603)	1.49% (9/603)	All	22.73
TAB	LE 12: Te	est sequence	TABL	Е 13: Те	est sequence	TABL	E

accuracy on testing data accuracy on testing data Big-Vul $_{test}^{rand}$  Big-Vul $_{test}^{year}$ 

domain learning confirming the results of RQ2. The models that are only trained with the small vulnerability fix dataset (*i.e.*, target domain training), have a performance of 7.86% on Big-Vul<sup>rand</sup><sub>test</sub>, 1.49% on Big-Vul<sup>year</sup><sub>test</sub>, 11.29% on CVEfixes<sup>rand</sup> and 0.13% on CVEfixes<sup>year</sup><sub>test</sub>. They are all worse than the models trained with transfer learning whose performance are 21.86% on Big-Vul<sup>reand</sup><sub>test</sub>, 19.24% on Big-Vul<sup>year</sup><sub>test</sub>, 22.73% on CVEfixes<sup>rand</sup><sub>test</sub> and 16.23% on CVEfixes<sup>year</sup><sub>test</sub>. For both data split strategies (random and time-based) the transfer learning model outperforms the target domain learning model showing that the result is independent of the data split. In other words, this is an additional piece of evidence about the superiority of transfer learning.

Interestingly, the performance of models trained with target domain training only varies a lot between different data split strategies. It varies from 0.13% in CVEfixes<sup>year</sup><sub>test</sub> on the CVEfixes dataset to 11.29% in CVEfixes<sup>rand</sup>. In other words, the performance of a vulnerability fixing system trained on a small dataset is unstable; it is highly dependent on how the data is divided into training, validation, and testing data. This has been observed in prior research as well [12]: the knowledge learned from a small dataset is often unreliable. On the other hand, transfer learning models have stable performance, staying in a high range from 16.23% on CVEfixes<sup>year</sup>/<sub>test</sub> to 22.73% on CVEfixes<sup>rand</sup>.

When comparing the test sequence accuracy for each vulnerability type, *i.e.*, different CWE IDs, the transfer learning models also surpassed models trained only on the target domain. The only exception is CWE-190 in CVEfixes<sup>rand</sup><sub>test</sub>. It may be that the nature of the fixes for the CWE varies over time such that transfer learning was more beneficial for the Big-Vul<sup>year</sup><sub>test</sub> and CVEfixes<sup>year</sup><sub>test</sub> splits. When comparing the overall performance on Big-Vul<sup>reand</sup><sub>test</sub> and CVEfixes<sup>rand</sup><sub>test</sub>, target domain training versus transfer learning, the transfer learning model is still to be preferred.

We argue that splitting the vulnerability fix dataset based on time is the most appropriate split for evaluating a vulnerability repair system. By splitting the dataset based on time and having the newest vulnerabilities in the test set, we simulate a scenario where VRepair is trained on past vulnerability fixes and evaluated on future vulnerabilities. To this extent, we suggest that Big-Vul\_test and CVEfixes\_test are the most representative approximations of the performance of VRepair in practice.

CWE ID	Transforder	Target domain training	CWE ID	Transforder	Target domain training
	Transfer learning	0 0	CWEID	Transfer learning	larget domain training
CWE-119	22.55% (23/102)	12.75% (13/102)	CWE-125	20.63% (26/126)	0.00% (0/126)
CWE-20	27.27% (15/55)	12.73% (7/55)	CWE-20	5.94% (6/101)	0.00% (0/101)
CWE-125	16.36% (9/55)	7.27% (4/55)	CWE-787	1.82% (1/55)	0.00% (0/55)
CWE-476	33.33% (13/39)	12.82% (5/39)	CWE-476	20.83% (10/48)	0.00% (0/48)
CWE-362	13.33% (4/30)	0.00% (0/30)	CWE-119	13.33% (6/45)	0.00% (0/45)
CWE-190	27.59% (8/29)	34.48% (10/29)	CWE-416	16.67% (5/30)	0.00% (0/30)
CWE-399	23.08% (6/26)	0.00% (0/26)	CWE-190	42.86% (12/28)	0.00% (0/28)
CWE-264	11.54% (3/26)	11.54% (3/26)	CWE-362	0.00% (0/21)	0.00% (0/21)
CWE-787	12.50% (3/24)	0.00% (0/24)	CWE-200	0.00% (0/10)	0.00% (0/10)
CWE-200	45.45% (10/22)	4.55% (1/22)	CWE-415	11.11% (1/9)	0.00% (0/9)
All	22.73% (155/682)	11.29% (77/682)	All	16.23% (129/795)	0.13% (1/795)
TABL	E 14: Te	st sequence	TABLI	E 15: Te	st sequence

uence TABLE 14: Test sequence TABLE 15: Test sequence data accuracy on testing data accuracy on testing data  $CVEfixes_{test}^{rand}$   $CVEfixes_{test}^{year}$ 

Answer to RQ4: For the two considered data splitting strategies (random and time-based) transfer learning achieves more stable accuracies (16.23% to 22.73% for transfer learning, and 0.13% to 11.29% for models only trained on the small vulnerability fix dataset). This validates the core intuition of VRepair: transfer learning overcomes the scarcity of vulnerability data for deep learning and yields reliable effectiveness.

# 6 ABLATION STUDY

During the development of VRepair, we explored alternative architectures and data formats. To validate our explorations, we perform a systematic ablation study. Table 16 highlights 8 comparisons that are of particular interest. The description column explains the way the model was varied which produced the results. All the models in the ablation study are evaluated on the Big-Vul dataset. ID 0 is our golden model of VRepair. We include it in the table for easier comparison against other architectures and dataset formats that we have tried. ID 1 summarizes the benefit of using beam search from the neural network model for our problem. In this comparison, the pass rate on our target dataset Big-Vul $_{test}^{rand}$  increased from 8.96% with a single model output to 21.86% with a beam size of 50. ID 2 indicates the benefit of the Transformer architecture for our problem. Here we see that the Transformer model outperforms the bidirectional RNN model.

ID 3 highlights the importance of fault localization for model performance. When a model was trained and tested on raw vulnerable functions without any identification of the vulnerable line(s), we saw rather poor performance. When all vulnerable lines in the source file are identified, the model was much more likely to predict the correct patch to the function. Also, by localizing where the patch should be applied, there are fewer possible interpretations for the context matching to align with and this improves the viability of smaller context sizes. Given that we rely on fault localization for VRepair, labeling all possible vulnerable lines would be ideal and results in a 23.9% test sequence accuracy. However, most static analysis tools will not provide this information. For example, Infer [56] only provides a single vulnerable line as output for each found vulnerability.

If we limit our model to only predict changes for a contiguous block of lines (i.e, one or more lines after the erroneous line is identified), then the test sequence accuracy is 28.39%. We note that single block repairs (which include single-line repairs) form 57.84% of our dataset, so

TABLE 16: A sample of ablation results over 8 hyperparameters.

ID	Description	Results
0	VRepair	21.86%
1	Beam width 1	8.96%
	Beam width 10	17.61%
	Beam width 50 ( <b>VRepair</b> )	21.86%
2	RNN seq2seq	17.14%
	Transformer seq2seq (VRepair)	21.86%
3	No vulnerable line identifier	10.99%
	All vulnerable lines ID'd	23.90%
	Single block ID'd	28.39%
	First vulnerable line ID'd ( <b>VRepair</b> )	21.86%
4	Learn rate 0.0001 (VRepair)	21.86%
	Learn rate 0.0005	0.00%
	Learn rate 0.00005	19.97%
5	Hidden size 1024 (VRepair)	21.86%
	Hidden size 512	20.28%
6	Layers 6 ( <b>VRepair</b> )	21.86%
	Layers 4	18.87%
7	Dropout 0.1 ( <b>VRepair</b> )	21.86%
	Dropout 0.0	17.45%
8	Vocabulary size 5000 ( <b>VRepair</b> )	21.86%
	Vocabulary size 2000	17.61%
	Vocabulary size 10000	21.86%

even with 28.39% success, the single block model solves  $28.39\% \times 57.84\% = 16.42\%$  of the test data, which is less than the 21.86% our golden model solves. Ultimately, our model identifies only the first vulnerable line for input, but repairs may be done to lines after the identified line also. We consider it a reasonable assumption that a fault localization tool, *e.g.*, static analyzer or human, would tend to identify the first faulty line. In other words, we make no assumption if the first buggy vulnerable line is the only vulnerable line, meaning that VRepair still can fix multi line vulnerabilities, as we have seen in Listing 2.

IDs 4 to 7 show our ablation of the key hyperparameters in our golden model. ID 8 shows why our vocabulary size is set to a rather low value of 5000, which is done thanks to using the copy mechanism. We clearly see that by using the copy mechanism, the model can handle the out-ofvocabulary problem well with a low vocabulary size of 5000.

# 7 RELATED WORK

## 7.1 Vulnerability Fixing with Learning

We include related work that fixes vulnerabilities with some kind of learning, meaning that the system should learn fix patterns from a dataset, instead of generating repairs from a set of pre-defined repair templates.

Vurle is a template based approach to repair vulnerability by learning from previous examples [9]. They first extract the edit from the AST diff between the buggy and fixed source code. All edits are then categorized into different edit groups to generate repair templates. To generate a patch, Vurle identifies the best matched edit group and applies the repair template. Vurle is an early work that does not use any deep learning techniques and is only trained and evaluated on 279 vulnerabilities. In contrast, VRepair is trained and evaluated on 3754 vulnerabilities and is based on deep learning techniques.

Harer *et al.* [5] proposed using generative adversarial networks (GAN), to repair software vulnerabilities. They employed a traditional neural machine translation (NMT) model as the generator to generate the examples to confuse the discriminator. The discriminator task is to distinguish the NMT generated fixes from the real fixes. The trained GAN model is evaluated on the SATE IV dataset [57] consisting of synthetic vulnerabilities. Although Harer *et al.* trained and evaluated their work on a dataset of 117,738 functions, the main limitation is that the dataset is fully synthetic. In contrast, our results have better external validity, because they are only based on real world code data.

SeqTrans is the closest related work [6]. SeqTrans is a Transformer based seq2seq neural network with attention and copy mechanisms that aims to fix Java vulnerabilities. Similar to VRepair, they also first train on a bug fix corpus, and then fine-tune on a vulnerability fix dataset. Their input representation is the vulnerable statement, and the statements that defined the variables used in the vulnerable statement. To reduce the vocabulary, the variable names in the buggy and fixed methods are renamed and they use BPE to further tokenize the tokens. VRepair is different from SeqTrans in that we target fixing C vulnerabilities instead of Java vulnerabilities. Importantly, we utilize the copy mechanism to deal with tokens outside the training vocabulary and not BPE. Our evaluation is done based on two independent vulnerability fix datasets to increase the validity. VRepair's code representation is also different, and allows us to represent multi-line fixes in a compact way. We have shown in Listing 2 that we are able to fix multi-line vulnerabilities, while SeqTrans focused on single statement vulnerabilities.

# 7.2 Vulnerability Fixing without Learning

We include related work that fixes vulnerabilities without learning. Usually, these works do so by having a pool of predefined repair templates or using different program analysis techniques to detect and repair the vulnerability.

Senx is an automatic program repair method that generates vulnerability patches using safety properties [58]. A safety property is an expression that can be mapped to variables in the program, and it corresponds to a vulnerability type. It uses the safety property to identify and localize the vulnerability and then Senx generates the patch. In the implementation, three safety properties are implemented: buffer overflow, bad cast, and integer overflow. For buffer overflow and bad cast, Senx generates a patch where the error handling code is called. But for integer overflow, Senx will generate a patch where the vulnerability is actually fixed.

Mayhem is a cyber reasoning system that won the DARPA Cyber Grand Challenge in 2016 [59]. It is able to generate test cases that expose a vulnerability and to generate the corresponding binary patch. The patches are

based on runtime property checking, *i.e.*, assertions that are likely to be true for a correctly behaving program and false for a vulnerable program. To avoid inserting many unnecessary checks, Mayhem uses formal methods to decide which runtime checks to add.

Fuzzbuster is also a cyber reasoning system that has participated in the DARPA Cyber Grand Challenge [60]. It can find security flaws using symbolic execution and fuzz testing, along with generating binary patches to prevent vulnerability. The patches typically shield the function from malicious input, such as a simple filter rule that blocks certain inputs.

ExtractFix is an automated program repair tool that can fix vulnerabilities that can cause a crash [61]. It works by first capturing constraints on inputs that must be satisfied, the constraints capturing the properties for all possible inputs. Then, they find the candidate fix locations by using the crash location as a starting point, and use control/data dependency analysis to find candidate fix locations. The constraints, together with the candidate fix locations, are used to generate a patch such that the constraints cannot be violated at the crash location in the patched program.

MemFix is a static analysis based repair tool for fixing memory deallocation errors in C programs [62], *e.g.*, memory leak, double free, and use-after-free errors. It does so by first generating candidate patches for each allocated object using a static analyzer. The correct patches are the candidate patches that correctly deallocate all object states. It works by reducing the problem into an exact cover problem and using an SAT solver to find the solution.

LeakFix is an automatic program repair tool for fixing memory leaks in C programs [63]. It first builds the control flow graph of the program and uses intra-procedural analysis to detect and fix memory leaks. The generated fix is checked against a set of procedures that ensures the patch does not interrupt the normal execution of the program.

ClearView is an early work that can protect deployed software by automatically patching vulnerabilities [64]. To do so, ClearView first observes the behavior of software during normal execution and learns invariants that are always satisfied. It uses the learned invariant to detect and repair failures. The patch can change register values and memory locations, or change the control flow. It has been able to resist 10 attacks from an external Red Team.

IntRepair is a repair tool that can detect, repair, and validate patches of integer overflows [65]. It uses symbolic execution to detect integer overflows by comparing the execution graphs with three preconditions. Once an integer overflow is detected, a repair pattern is selected and applied. The resulting patched program is executed again with symbolic execution to check if the integer overflow is repaired.

SoupInt is a system for diagnosing and patching integer overflow exploits [66]. Given an attack instance, SoupInt will first determine if the attack instance is an integer overflow exploit using dynamic data flow analysis. Then, a patch can be generated with different policies. It can either change the control flow or perform a controlled exit.

VRepair is different than all these vulnerability fix systems since it is a learning based system. The major difference is that VRepair is not targeting a specific vulnerability, rather it is able to fix multiple types of vulnerabilities, as seen in Table 8 and Table 9. VRepair is also designed to be able to learn arbitrary vulnerability fixes, rather than having to manually design a repair strategy for each type of vulnerability.

#### 7.3 Vulnerability Datasets

Big-Vul is a C/C++ code vulnerability dataset collected from open sourced GitHub projects [15]. It contains 3754 vulnerabilities with 91 different vulnerability types extracted from 348 GitHub projects. Each vulnerability has a list of attributes, including the CVE ID, CWE ID, commit ID, *etc.* This dataset can be used for vulnerability detection, vulnerability fixing, and analyzing vulnerabilities.

CVE fixes [16] is a vulnerability fix dataset based on CVE records from National Vulnerability Database (NVD) . The vulnerability fixes are automatically gathered from the associated open-source repositories. It contains CVEs up to 9 June 2021, with 5365 CVE records in 1754 projects.

Reis & Abreu collected a dataset of security patches by mining the entire CVE details database [67]. This dataset contains 5942 security patches gathered from 1339 projects with 146 different vulnerability types in 20 languages. They also collected 110k non-security related commits which are useful in training a system for identifying security relevant commits.

A vulnerability detection system, VulDeePecker [31], created the Code Gadget Database. The dataset contains 61,638 C/C++ code gadgets, in which 17,725 of them are labeled as vulnerable and the remaining 43,913 code gadgets are labeled as not vulnerable. The Code Gadget Database only focuses on two types of vulnerability categories: buffer error (CWE-119) and resource management error (CWE-399). By contrast, the Big-Vul that is used in this paper contains vulnerabilities with 91 different CWE IDs.

Ponta *et al.* created a manually curated dataset of Java vulnerability fixes [68] which has been used to train SeqTrans, a vulnerability fixing system [6] presented above. The dataset has been collected through a vulnerability assessment tool called "project KB", which is open sourced. In total, Ponta's dataset contains 624 vulnerabilities collected from 205 open sourced Java projects.

SATE IV is a vulnerability fix dataset originally used to evaluate static analysis tools on the task of finding security relevant defects [57]. SATE IV consists of 117,738 synthetic C/C++ functions with vulnerabilities spanning across 116 CWE IDs, where 41,171 functions contain a vulnerability and 76,567 do not.

VulinOSS is a vulnerability dataset gathered from open source projects [69]. The dataset is created from the vulnerability reports of the National Vulnerability Database. They manually assessed the dataset to remove any projects that do not have a publicly available repository. In total, the dataset contains 17,738 vulnerabilities from 153 projects across 219 programming languages.

Cao *et al.* collected a C/C++ vulnerability dataset from GitHub and the National Vulnerability Database, consisting of 2149 vulnerabilities [70]. They used the dataset to train a bi-directional graph neural network for a vulnerability detection system.

#### 7.4 Machine Learning on Code

Here we present related works that use machine learning on source code. In general, we refer the reader to the survey by Allamanis *et al.* for a comprehensive overview on the field [71].

One of the first papers that used seq2seq learning on source code is DeepFix [35], which is about fixing compiler errors. They encode the erroneous program by replacing variable names with a pre-defined pool of identifiers to reduce the vocabulary. The program is then tokenized, and a line number token is added for each line, so that the output can predict a fix for a single code line. C programs written by students are encoded and used to train DeepFix, and it was able to fix 27% of all compiler errors completely and 19% of them partially.

Tufano *et al.* investigated the possibility of using seq2seq learning to learn bug fixing patches in the wild [26]. Similar to our approach, they collected a bug fix corpus by filtering commits from GitHub based on the commit message. The input is the buggy function code, where identifiers are replaced with a general name, such as STRING\_X, INT\_X, and FLOAT\_X. Then, they trained a seq2seq model where the output is the fixed function code. They found that seq2seq learning is a viable approach to learn how to fix code, but found that the model's performance decreased with the output length.

SequenceR learned to fix single line Java bugs using seq2seq learning [22]. The input to SequenceR is the buggy class, where unnecessary context is removed, such as the function body of non-buggy functions. The input also encodes the fault localization information by surrounding the suspicious line with <START\_BUG> and <END\_BUG>. The output is the code line to replace the suspicious line. They used the copy mechanism to deal with the vocabulary problem, instead of renaming identifiers. SequenceR was evaluated on Defects4J [72] and was able to fix 14 out of 75 bugs. The biggest difference compared to this previous work is the usage of transfer learning in VRepair, whereas SequenceR is only trained on a single domain, which is the bug fix task. Additionally, VRepair is able to generate multiline patches as opposed to the single line fixes of SequenceR.

CoCoNut is an approach that combines multiple seq2seq models to repair bugs in Java programs [73]. They used two encoders to encode the buggy program; one encoder generates a representation for the buggy line, and another encoder generates a representation for the context. These two representations are then merged to predict the bug fix. They trained multiple different models and used ensemble learning to combine the predictions from all models.

DLFix is an automated program repair tool for fixing Java bugs [74]. It is different from other approaches in that it uses tree-based RNN and has two layers. The first layer is a tree-based RNN that encodes the AST that surrounds the buggy source code, which is passed to the second layer. The second layer takes the context vector and learns how to transform the buggy sub-tree. It will generate multiple patches for a single bug, and it deploys a character level CNN to rank all the generated patches.

Code2Seq [75] uses AST paths to represent a code snippet for the task of code summarization. An AST path is a path between two leaf nodes in the AST. They sample multiple AST paths and combine them using a neural network to generate sequences such as function name, code caption, and code documentation. They found that by using AST paths, Code2Seq can achieve better performance than seq2seq neural network and other types of neural networks.

CODIT is a tree-based neural network to predict code changes [76]. The neural network takes the AST as input, and generates the prediction in two steps. The first step is a tree-to-tree model that predicts the structural changes on the AST, and the second step is the generation of code fragments. They evaluate CODIT on real bug fixes and found that it outperforms seq2seq alternatives.

Yin *et al.* worked on the problem of learning distributed representation of edits [77]. The edits they learned are edits on Wikipedia articles and edits on GitHub C# projects. They found that similar edits are grouped together when visualizing the edit representation, and that transferring the neural representation of edits to to a new context is indeed feasible.

The major difference between VRepair and these works is that VRepair is targeting vulnerabilities. In this work, we evaluate VRepair with the most notable vulnerabilities which have a CVE ID; they are all confirmed vulnerabilities reported by security researchers. These vulnerabilities are essentially different from related works which consider functional bugs, for example from Defects4J [72].

#### 7.5 Transfer Learning in Software Engineering

To the best of our knowledge, there are only a few works that use transfer learning in the software engineering domain, and none of them use it for generating code fixes. Recently, Ding has done a comprehensive study on applying transfer learning to different software engineering problems [78], such as code documentation generation and source code summarization. He found that transfer learning improves performance on all problems, especially when the dataset is tiny and could be easily overfitted. In our work, we deploy transfer learning for vulnerability fixing and show that it also improves accuracy. Also, we show that our model trained with transfer learning has a more stable and superior performance compared to training on the small dataset.

Huang, Zhou, and Chin used transfer learning to avoid the problem of having a small dataset for the error type classification task, *i.e.*, predict the vulnerability type [79]. They trained a Transformer model on the small dataset and achieved 7.1% accuracy. When training first on a bigger source dataset and tuned afterward on the same dataset, Huang *et al.* [79] managed to get 69.1% accuracy. However, their work is not about transfer learning and therefore the transfer learning experiment was relatively simple and short. In our work, we conduct multiple experiments to show the advantages of using transfer learning for vulnerability fixing.

Sharma *et al.* have applied transfer learning on the task of detecting code smell [80]. They train the models on C# code and use them to detect code smells with Java code examples and vice versa. They found that such models achieved similar performance to models directly trained on the same

program language. This is different from our work; we observed that transfer learning improved the performance and made the performance more stable.

Ma *et al.* used character, word and sentence-level features from the input text to recognize API uses. They adopted transfer learning to adapt a neural model trained on one API library to another API library. They found that the more similar the API libraries are, the more effective transfer learning is. Overall, this related literature, together with our paper, show the applicability and benefits of using transfer learning in software engineering.

# 8 CONCLUSION

In this paper, we have proposed VRepair, a novel system for automatically fixing C vulnerabilities using neural networks. To tackle the problem of having only small vulnerability fix datasets, our key insight is to use transfer learning: we first train VRepair with a big bug-fix corpus, and then we fine-tune on a curated vulnerability fix dataset.

We have performed a series of original and large scale experiments. In our experiments, we found that VRepair's transfer learning outperforms a neural network that is only trained on the small vulnerability fix dataset, attaining 21.86% accuracy instead of 7.86% on Big-Vul dataset, and 22.73% accuracy instead of 11.29% on CVEfixes dataset. This result shows that transfer learning is a promising way to address the small dataset problem in the domain of machine learning for vulnerability fixing. Put in another way, our experiments show the knowledge learned from the bug fixing task can be transferred to the vulnerability fixing task, which has never been studied before to the best of our knowledge.

In the future, we would like to explore the possibility of using an even larger source domain dataset. We believe that one can achieve results similar to those of GPT-3 – a massive, generic natural language model with 175 billion parameters [81]. In the context of software engineering, we envision that we could train a single model on all code changes from GitHub, not just bug fixes, and tune it on tasks such as code comment generation, function name prediction, and vulnerability fixing. It is also possible to enlarge the considered target domain datasets, for example with vulnerabilities reported by issue tracking tools and various static analyzers.

# ACKNOWLEDGMENTS

This project is partially financially supported by the Swedish Foundation for Strategic Research (SSF). This work was supported in part by the U.S. National Science Foundation award CCF-1750399. The computations was enabled by resources provided by the Swedish National Infrastructure for Computing (SNIC), partially funded by the Swedish Research Council through grant agreement no. 2018-05973.

## REFERENCES

[1] GitHub, *The* 2020 state of the octoverse, https://octoverse.github.com/, 2021. (visited on 03/15/2021).

- [2] D. Radjenović, M. Heričko, R. Torkar, and A. Živkovič, "Software fault prediction metrics: A systematic literature review," *Information and software technology*, vol. 55, no. 8, pp. 1397–1418, 2013.
- [3] H. Homaei and H. R. Shahriari, "Seven years of software vulnerabilities: The ebb and flow," *IEEE Security* & *Privacy*, vol. 15, no. 1, pp. 58–65, 2017.
- [4] "Github octoverse 2020 security report," GitHub, 2021.
- [5] J. Harer, O. Ozdemir, T. Lazovich, C. P. Reale, R. L. Russell, L. Y. Kim, and P. Chin, "Learning to repair software vulnerabilities with generative adversarial networks," arXiv preprint arXiv:1805.07475, 2018.
- [6] J. Chi, Y. Qu, T. Liu, Q. Zheng, and H. Yin, "Seqtrans: Automatic vulnerability fix via sequence to sequence learning," arXiv preprint arXiv:2010.10805, 2020.
- [7] T. Ji, Y. Wu, C. Wang, X. Zhang, and Z. Wang, "The coming era of alphahacking?: A survey of automatic software vulnerability detection, exploitation and patching techniques," in 2018 IEEE third international conference on data science in cyberspace (DSC), IEEE, 2018, pp. 53–60.
- [8] C. Sun, A. Shrivastava, S. Singh, and A. Gupta, "Revisiting unreasonable effectiveness of data in deep learning era," in *Proceedings of the IEEE international conference on computer vision*, 2017, pp. 843–852.
- [9] S. Ma, F. Thung, D. Lo, C. Sun, and R. H. Deng, "Vurle: Automatic vulnerability detection and repair by learning from examples," in *European Symposium on Research in Computer Security*, Springer, 2017, pp. 229– 246.
- [10] O. Bojar, C. Buck, C. Federmann, B. Haddow, P. Koehn, J. Leveling, C. Monz, P. Pecina, M. Post, H. Saint-Amand, R. Soricut, L. Specia, and A. s. Tam-chyna, "Findings of the 2014 workshop on statistical machine translation," in *Proceedings of the Ninth Workshop on Statistical Machine Translation*, Baltimore, Maryland, USA: Association for Computational Linguistics, Jun. 2014, pp. 12–58.
- [11] K. M. Hermann, T. Kocisky, E. Grefenstette, L. Espeholt, W. Kay, M. Suleyman, and P. Blunsom, "Teaching machines to read and comprehend," in *Advances in neural information processing systems*, 2015, pp. 1693– 1701.
- [12] D.-C. Li, C.-S. Wu, T.-I. Tsai, and Y.-S. Lina, "Using mega-trend-diffusion and artificial samples in small data set learning for early flexible manufacturing system scheduling knowledge," *Computers & Operations Research*, vol. 34, no. 4, pp. 966–982, 2007.
- [13] J. Schmidt, J. Shi, P. Borlido, L. Chen, S. Botti, and M. A. Marques, "Predicting the thermodynamic stability of solids combining density functional theory and machine learning," *Chemistry of Materials*, vol. 29, no. 12, pp. 5090–5103, 2017.
- [14] O. Adams, A. Makarucha, G. Neubig, S. Bird, and T. Cohn, "Cross-lingual word embeddings for lowresource language modeling," in *Proceedings of the 15th Conference of the European Chapter of the Association for Computational Linguistics: Volume 1, Long Papers*, 2017, pp. 937–947.

- [15] J. Fan, Y. Li, S. Wang, and T. N. Nguyen, "A c/c++ code vulnerability dataset with code changes and cve summaries," in *Proceedings of the 17th International Conference on Mining Software Repositories*, 2020, pp. 508–512.
- [16] G. Bhandari, A. Naseer, and L. Moonen, "Cvefixes: Automated collection of vulnerabilities and their fixes from open-source software," in *Proceedings of the 17th International Conference on Predictive Models and Data Analytics in Software Engineering*, 2021, pp. 30–39.
- [17] N. Losses, "Estimating the global cost of cybercrime," McAfee, Centre for Strategic & International Studies, 2014.
- [18] I. Sutskever, O. Vinyals, and Q. Le, "Sequence to sequence learning with neural networks," *Advances in NIPS*, 2014.
- [19] Y. Wu, M. Schuster, Z. Chen, Q. V. Le, M. Norouzi, W. Macherey, M. Krikun, Y. Cao, Q. Gao, K. Macherey, et al., "Google's neural machine translation system: Bridging the gap between human and machine translation," arXiv preprint arXiv:1609.08144, 2016.
- [20] R. Nallapati, B. Zhou, C. Gulcehre, B. Xiang, et al., "Abstractive text summarization using sequenceto-sequence rnns and beyond," arXiv preprint arXiv:1602.06023, 2016.
- [21] A. Hindle, E. T. Barr, Z. Su, M. Gabel, and P. Devanbu, "On the naturalness of software," in 2012 34th International Conference on Software Engineering (ICSE), IEEE, 2012, pp. 837–847.
- [22] Z. Chen, S. J. Kommrusch, M. Tufano, L.-N. Pouchet, D. Poshyvanyk, and M. Monperrus, "Sequencer: Sequence-to-sequence learning for end-to-end program repair," *IEEE Transactions on Software Engineering*, 2019.
- [23] A. Vaswani, N. Shazeer, N. Parmar, J. Uszkoreit, L. Jones, A. N. Gomez, Ł. Kaiser, and I. Polosukhin, "Attention is all you need," in *Advances in neural information processing systems*, 2017, pp. 5998–6008.
- [24] L. Torrey and J. Shavlik, "Transfer learning," in Handbook of research on machine learning applications and trends: algorithms, methods, and techniques, IGI global, 2010, pp. 242–264.
- [25] C. Tan, F. Sun, T. Kong, W. Zhang, C. Yang, and C. Liu, "A survey on deep transfer learning," in *International conference on artificial neural networks*, Springer, 2018, pp. 270–279.
- [26] M. Tufano, C. Watson, G. Bavota, M. D. Penta, M. White, and D. Poshyvanyk, "An empirical study on learning bug-fixing patches in the wild via neural machine translation," ACM Transactions on Software Engineering and Methodology (TOSEM), vol. 28, no. 4, pp. 1–29, 2019.
- [27] A. Mesbah, A. Rice, E. Johnston, N. Glorioso, and E. Aftandilian, "Deepdelta: Learning to repair compilation errors," in *Proceedings of the 2019 27th ACM Joint Meeting on European Software Engineering Conference and Symposium on the Foundations of Software Engineering*, 2019, pp. 925–936.
- [28] D. Tarlow, S. Moitra, A. Rice, Z. Chen, P.-A. Manzagol, C. Sutton, and E. Aftandilian, "Learning to fix build errors with graph2diff neural networks," in *Proceed-*

ings of the IEEE/ACM 42nd International Conference on Software Engineering Workshops, 2020, pp. 19–20.

- [29] Q. Zhu, Z. Sun, Y.-a. Xiao, W. Zhang, K. Yuan, Y. Xiong, and L. Zhang, "A syntax-guided edit decoder for neural program repair," in *Proceedings of the 29th ACM Joint Meeting on European Software Engineering Conference and Symposium on the Foundations of Software Engineering*, ser. ESEC/FSE 2021, Athens, Greece, 2021, pp. 341–353, ISBN: 9781450385626.
- [30] G. Lin, S. Wen, Q.-L. Han, J. Zhang, and Y. Xiang, "Software vulnerability detection using deep neural networks: A survey," *Proceedings of the IEEE*, vol. 108, no. 10, pp. 1825–1848, 2020.
- [31] Z. Li, D. Zou, S. Xu, X. Ou, H. Jin, S. Wang, Z. Deng, and Y. Zhong, "Vuldeepecker: A deep learning-based system for vulnerability detection," arXiv preprint arXiv:1801.01681, 2018.
- [32] R. Russell, L. Kim, L. Hamilton, T. Lazovich, J. Harer, O. Ozdemir, P. Ellingwood, and M. McConley, "Automated vulnerability detection in source code using deep representation learning," in 2018 17th IEEE international conference on machine learning and applications (ICMLA), IEEE, 2018, pp. 757–762.
- [33] Facebook. (2021). "Infer," [Online]. Available: https: //fbinfer.com/ (visited on 03/15/2021).
- [34] K. Cho, B. Van Merriënboer, D. Bahdanau, and Y. Bengio, "On the properties of neural machine translation: Encoder-decoder approaches," arXiv preprint arXiv:1409.1259, 2014.
- [35] R. Gupta, S. Pal, A. Kanade, and S. Shevade, "Deepfix: Fixing common c language errors by deep learning," in *Proceedings of the aaai conference on artificial intelli*gence, vol. 31, 2017.
- [36] R. Sennrich, B. Haddow, and A. Birch, "Neural machine translation of rare words with subword units," arXiv preprint arXiv:1508.07909, 2015.
- [37] L. Prechelt, "Early stopping-but when?" In Neural Networks: Tricks of the trade, Springer, 1998, pp. 55–69.
- [38] J. Gu, Z. Lu, H. Li, and V. O. Li, "Incorporating copying mechanism in sequence-to-sequence learning," arXiv preprint arXiv:1603.06393, 2016.
- [39] (2015). "Gh archive," [Online]. Available: https:// www.gharchive.org (visited on 03/15/2021).
- [40] G. Klein, Y. Kim, Y. Deng, J. Senellart, and A. M. Rush, "OpenNMT: Open-Source Toolkit for Neural Machine Translation," *ArXiv preprints arXiv:1701.02810*,
- [41] U. Z. Ahmed, P. Kumar, A. Karkare, P. Kar, and S. Gulwani, "Compilation error repair: For the student programs, from the student programs," in *Proceedings of the 40th International Conference on Software Engineering: Software Engineering Education and Training*, ACM, 2018, pp. 78–87.
- [42] D. P. Kingma and J. Ba, "Adam: A method for stochastic optimization," *arXiv preprint arXiv:1412.6980*, 2014.
- [43] N. Srivastava, G. Hinton, A. Krizhevsky, I. Sutskever, and R. Salakhutdinov, "Dropout: A simple way to prevent neural networks from overfitting," *The journal of machine learning research*, vol. 15, no. 1, pp. 1929–1958, 2014.
- [44] C. Szegedy, V. Vanhoucke, S. Ioffe, J. Shlens, and Z. Wojna, "Rethinking the inception architecture for

computer vision," in *Proceedings of the IEEE conference on computer vision and pattern recognition*, 2016, pp. 2818–2826.

- [45] B. Baudry, Z. Chen, K. Etemadi, H. Fu, D. Ginelli, S. Kommrusch, M. Martinez, M. Monperrus, J. Ron Arteaga, H. Ye, and Z. Yu, "A software-repair robot based on continual learning," *IEEE Software*, vol. 38, no. 4, pp. 28–35, 2021.
- [46] T. Lutellier, L. Pang, V. H. Pham, M. Wei, and L. Tan, "Encore: Ensemble learning using convolution neural machine translation for automatic program repair," arXiv preprint arXiv:1906.08691, 2019.
- [47] Clang: A C language family frontend for LLVM, http:// clang.llvm.org/; accessed 3-Apr-2021.
- [48] M. Allamanis, "The adverse effects of code duplication in machine learning models of code," in Proceedings of the 2019 ACM SIGPLAN International Symposium on New Ideas, New Paradigms, and Reflections on Programming and Software, 2019, pp. 143–153.
- [49] H.-C. Shin, H. R. Roth, M. Gao, L. Lu, Z. Xu, I. Nogues, J. Yao, D. Mollura, and R. M. Summers, "Deep convolutional neural networks for computeraided detection: Cnn architectures, dataset characteristics and transfer learning," *IEEE transactions on medical imaging*, vol. 35, no. 5, pp. 1285–1298, 2016.
- [50] W. U. Ahmad, S. Chakraborty, B. Ray, and K.-W. Chang, "Unified pre-training for program understanding and generation," *arXiv preprint arXiv:2103.06333*, 2021.
- [51] M. Lewis, Y. Liu, N. Goyal, M. Ghazvininejad, A. Mohamed, O. Levy, V. Stoyanov, and L. Zettlemoyer, "Bart: Denoising sequence-to-sequence pre-training for natural language generation, translation, and comprehension," arXiv preprint arXiv:1910.13461, 2019.
- [52] M. Yasunaga and P. Liang, "Graph-based, selfsupervised program repair from diagnostic feedback," in *International Conference on Machine Learning*, PMLR, 2020, pp. 10799–10808.
- [53] Z. Feng, D. Guo, D. Tang, N. Duan, X. Feng, M. Gong, L. Shou, B. Qin, T. Liu, D. Jiang, *et al.*, "Codebert: A pre-trained model for programming and natural languages," *arXiv preprint arXiv:2002.08155*, 2020.
- [54] A. Kanade, P. Maniatis, G. Balakrishnan, and K. Shi, "Learning and evaluating contextual embedding of source code," in *International Conference on Machine Learning*, PMLR, 2020, pp. 5110–5121.
- [55] K. He, R. Girshick, and P. Dollár, "Rethinking imagenet pre-training," in *Proceedings of the IEEE/CVF International Conference on Computer Vision*, 2019, pp. 4918–4927.
- [56] C. Calcagno and D. Distefano, "Infer: An automatic program verifier for memory safety of c programs," in NASA Formal Methods Symposium, Springer, 2011, pp. 459–465.
- [57] V. Okun, A. Delaitre, and P. E. Black, "Report on the static analysis tool exposition (sate) iv," *NIST Special Publication*, vol. 500, p. 297, 2013.
- [58] Z. Huang, D. Lie, G. Tan, and T. Jaeger, "Using safety properties to generate vulnerability patches," in 2019 *IEEE Symposium on Security and Privacy (SP)*, IEEE, 2019, pp. 539–554.

- [59] T. Avgerinos, D. Brumley, J. Davis, R. Goulden, T. Nighswander, A. Rebert, and N. Williamson, "The mayhem cyber reasoning system," *IEEE Security & Privacy*, vol. 16, no. 2, pp. 52–60, 2018.
- [60] D. J. Musliner, S. E. Friedman, M. Boldt, J. Benton, M. Schuchard, P. Keller, and S. McCamant, "Fuzzbomb: Autonomous cyber vulnerability detection and repair," in Fourth International Conference on Communications, Computation, Networks and Technologies (INNOV 2015), 2015.
- [61] X. Gao, B. Wang, G. J. Duck, R. Ji, Y. Xiong, and A. Roychoudhury, "Beyond tests: Program vulnerability repair via crash constraint extraction," 2020.
- [62] J. Lee, S. Hong, and H. Oh, "Memfix: Static analysisbased repair of memory deallocation errors for c," in Proceedings of the 2018 26th ACM Joint Meeting on European Software Engineering Conference and Symposium on the Foundations of Software Engineering, 2018, pp. 95–106.
- [63] Q. Gao, Y. Xiong, Y. Mi, L. Zhang, W. Yang, Z. Zhou, B. Xie, and H. Mei, "Safe memory-leak fixing for c programs," in 2015 IEEE/ACM 37th IEEE International Conference on Software Engineering, IEEE, vol. 1, 2015, pp. 459–470.
- [64] J. H. Perkins, S. Kim, S. Larsen, S. Amarasinghe, J. Bachrach, M. Carbin, C. Pacheco, F. Sherwood, S. Sidiroglou, G. Sullivan, et al., "Automatically patching errors in deployed software," in *Proceedings of the* ACM SIGOPS 22nd symposium on Operating systems principles, 2009, pp. 87–102.
- [65] P. Muntean, M. Monperrus, H. Sun, J. Grossklags, and C. Eckert, "Intrepair: Informed repairing of integer overflows," *IEEE Transactions on Software Engineering*, 2019.
- [66] T. Wang, C. Song, and W. Lee, "Diagnosis and emergency patch generation for integer overflow exploits," in *International Conference on Detection of Intrusions and Malware, and Vulnerability Assessment*, Springer, 2014, pp. 255–275.
- [67] S. Reis and R. Abreu, "A ground-truth dataset of real security patches," 2021.
- [68] S. E. Ponta, H. Plate, A. Sabetta, M. Bezzi, and C. Dangremont, "A manually-curated dataset of fixes to vulnerabilities of open-source software," in 2019 IEEE/ACM 16th International Conference on Mining Software Repositories (MSR), IEEE, 2019, pp. 383–387.
- [69] A. Gkortzis, D. Mitropoulos, and D. Spinellis, "Vulinoss: A dataset of security vulnerabilities in opensource systems," in *Proceedings of the 15th International Conference on Mining Software Repositories*, 2018, pp. 18–21.
- [70] S. Cao, X. Sun, L. Bo, Y. Wei, and B. Li, "Bgnn4vd: Constructing bidirectional graph neural-network for vulnerability detection," *Information and Software Technology*, p. 106 576, 2021.
- [71] M. Allamanis, E. T. Barr, P. Devanbu, and C. Sutton, "A survey of machine learning for big code and naturalness," ACM Computing Surveys (CSUR), vol. 51, no. 4, p. 81, 2018.
- [72] R. Just, D. Jalali, and M. D. Ernst, "Defects4j: A database of existing faults to enable controlled testing

studies for java programs," in *Proceedings of the 2014 International Symposium on Software Testing and Analysis*, 2014, pp. 437–440.

- [73] T. Lutellier, H. V. Pham, L. Pang, Y. Li, M. Wei, and L. Tan, "Coconut: Combining context-aware neural translation models using ensemble for program repair," in *Proceedings of the 29th ACM SIGSOFT International Symposium on Software Testing and Analysis*, 2020, pp. 101–114.
- [74] Y. Li, S. Wang, and T. N. Nguyen, "Dlfix: Contextbased code transformation learning for automated program repair," in *Proceedings of the ACM/IEEE 42nd International Conference on Software Engineering*, 2020, pp. 602–614.
- [75] U. Alon, S. Brody, O. Levy, and E. Yahav, "Code2seq: Generating sequences from structured representations of code," arXiv preprint arXiv:1808.01400, 2018.
- [76] S. Chakraborty, Y. Ding, M. Allamanis, and B. Ray, "Codit: Code editing with tree-based neural models," *IEEE Transactions on Software Engineering*, 2020.
- [77] P. Yin, G. Neubig, M. Allamanis, M. Brockschmidt, and A. L. Gaunt, "Learning to represent edits," arXiv preprint arXiv:1810.13337, 2018.
- [78] W. Ding, "Exploring the possibilities of applying transfer learning methods for natural language processing in software development," M.S. thesis, Technische Universität München, 2021.
- [79] S. Huang, X. Zhou, and S. Chin, "Application of seq2seq models on code correction," arXiv e-prints, arXiv–2001, 2020.
- [80] T. Sharma, V. Efstathiou, P. Louridas, and D. Spinellis, "Code smell detection by deep direct-learning and transfer-learning," *Journal of Systems and Software*, p. 110 936, 2021.
- [81] T. Brown, B. Mann, N. Ryder, M. Subbiah, J. D. Kaplan, P. Dhariwal, A. Neelakantan, P. Shyam, G. Sastry, A. Askell, S. Agarwal, A. Herbert-Voss, G. Krueger, T. Henighan, R. Child, A. Ramesh, D. Ziegler, J. Wu, C. Winter, C. Hesse, M. Chen, E. Sigler, M. Litwin, S. Gray, B. Chess, J. Clark, C. Berner, S. McCandlish, A. Radford, I. Sutskever, and D. Amodei, "Language models are few-shot learners," in *Advances in Neural Information Processing Systems*, H. Larochelle, M. Ranzato, R. Hadsell, M. F. Balcan, and H. Lin, Eds., vol. 33, Curran Associates, Inc., 2020, pp. 1877–1901.