Improving Long-Tailed Classification from Instance Level

Yan Zhao¹, Weicong Chen², Xu Tan³, Kai Huang², Jin Xu¹, Changhu Wang², and Jihong Zhu^{*1}

¹Tsinghua University ²ByteDance ³Microsoft

Abstract

Data in the real world tends to exhibit a long-tailed label distribution, which poses great challenges for neural networks in classification. Existing methods tackle this problem mainly from the coarse-grained class level, ignoring the difference among instances, e.g., hard samples vs. easy samples. In this paper, we revisit the long-tailed problem from the instance level and propose two instancelevel components to improve long-tailed classification. The first one is an Adaptive Logit Adjustment (ALA) loss, which applies an adaptive adjusting term to the logit. Different from the adjusting terms in existing methods that are class-dependent and only focus on tail classes, we carefully design an instance-specific term and add it on the classdependent term to make the network pay more attention to not only tailed class, but more importantly hard samples. The second one is a Mixture-of-Experts (MoE) network, which contains a multi-expert module and an instanceaware routing module. The routing module is designed to dynamically integrate the results of multiple experts according to each input instance, and is trained jointly with the experts network in an end-to-end manner. Extensive experiment results show that our method outperforms the state-ofthe-art methods by 1% to 5% on common long-tailed benchmarks including ImageNet-LT and iNaturalist.

1. Introduction

Long-tailed label distribution is common in modern realworld classification datasets, in which a few classes (head classes) contain most of the data, while most classes (tail classes) occupy few samples [20, 8]. Deep neural networks trained in such imbalanced distribution are found to perform poorly, especially on tail classes [1, 15, 20].

Existing methods for long-tailed classification mainly include two branches: 1) One is based on class-balancing strategies, including re-sampling the training data and de-

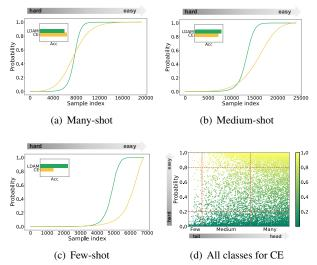


Figure 1. Analysis experiments. (a)-(c) compares the accuracy and predicted probability distributions for each class subset between CE and LDAM. The abscissa represents the sample index, and we sort the samples in ascending order according to the predicted probability. (d) shows the predicted probability distribution of samples in different classes, where each dot represents a sample. The abscissa represents the class index, and we sort all the classes in ascending order according to the sample number of the class.

signing specific loss functions to give more importance to tail classes [2, 3, 1, 23]. These methods usually consider from class level, which ignore the difference among instances. For example, the model pays more attention to an easy sample in tail classes than a hard sample in head classes, which is unreasonable and leads to overoptimization for tail classes and under-optimization for head classes. Therefore, these methods generally improve the performance of tail classes at the expense of head classes. 2) The other is training a multi-expert network with a router to integrate the results of experts, where the router is either a simple mean strategy [39], or a complicated knowledge distillation process [36], or a gating network to reduce the computation complexity rather than improve the accu-

^{*}Corresponding author

racy [35]. None of them consider to design a router to better integrate the results of different experts adaptively according to each instance.

To intuitively show the issues of non-instancelevel(class-level) methods, we take LDAM [1] loss as an example, which is a prominent and effective method for long-tailed classification. LDAM loss is a logit adjustment loss that adjusts the logit by a class-dependent term according to label frequencies (i.e. subtract a positive adjusting term from the logit), and assigns a larger term to tail classes. We conduct an experiment to compare LDAM with the standard cross-entropy (CE) loss. We train two ResNeXt50 [37] networks on ImageNet-LT [20] using CE and LDAM respectively, and show the accuracy and predicted probability distribution of the ground-truth class in Figure 1. As shown in Figure 1(c), LDAM can significantly improve the accuracy and predicted probabilities of samples from the few-shot subset¹. However, for the many-shot subset in Figure 1(a), LDAM reduces the accuracy to an extent and there are much more hard samples than CE. Here we roughly consider those samples with predicted probabilities < 0.2 as hard samples, and those > 0.8 as easy samples. Therefore, class-level methods ignore the difference between samples, leading to poor performance of hard samples in head classes.

Therefore, in this paper, we argue that it is necessary to revisit long-tailed classification from instance level. We randomly sample a subset of the test set according to the label distribution of training set, and plot the predicted probability distribution of the ground-truth class for each sample using the network trained with CE (as described in previous paragraph). From the results shown in 1(d), we have two observations: 1) The proportion of hard samples in tail classes is significantly larger than head classes, indicating that optimizing hard samples can improve the performance of tail classes for long-tailed classification. 2) The predicted probabilities of samples within the same class vary immensely and there are easy and hard samples in both tail and head classes. Therefore, it is unreasonable to simply treat all samples in a class equally; instead we should apply specific optimization for each sample.

According to the analyses above, we propose two components from instance level to better address the long-tailed classification problem. As for the issue of methods using class-balancing strategies, we design a novel Adaptive Logit Adjustment (ALA) loss, which contains a instancespecific adjusting term to focus the model on hard samples. As for the issue of multi-expert networks, we propose a Mixture-of-Experts (MoE) network with an instance-aware routing module to dynamically integrate the results of multiple experts according to each input instance.

Specifically, as for the proposed ALA loss, we firstly

introduce the practice of existing methods for logit adjustment losses [1, 30, 23], which adjust the logit with a classdependent term only. Logit adjustment can be viewed as regularization, which reduces the output probability of the adjusted class during training, thereby enlarging the scale of gradient and making that class more dominant in optimization. Therefore, the class-dependent term can make the model pay more attention to tail classes. However, as analyzed above, they suffer from the issue that they ignore the difference of samples, which leads to poor performance of hard samples in head classes. We carefully design an instance-specific term to alleviate this issue. The instance-specific term is negatively related to the value of logit, which means the smaller the logit, the larger this term. Thus a large adjusting term will be assigned to a sample with small logit, namely, hard sample. In this way, we can focus the model more on hard samples. A further consideration is that samples in the same class jointly contribute to learn the representation and determine the classifier boundary. Hard samples in head classes can benefit from other samples of the same class due to the large number of samples, while hard samples in tail classes benefit less due to the lack of data samples in tail classes. Therefore, we combine the instance-specific term with a class-dependent term to form our final adjusting term, which makes the model give more importance to both hard samples and tailed classes.

The proposed MoE network is composed of a multiexpert module and an instance-aware routing module. The core idea of MoE is using multiple experts to learn diverse results, and then integrate the results with a router. Our designed instance-aware router can dynamically integrate the results according to each input instance and is trained in an end-to-end manner together with the whole network.

Our contributions can be summarized as follows:

- We revisit long-tailed classification from instance level and analyze the common issues of existing class-level methods. We find it unreasonable to treat all samples in a class equally, and propose to apply specific optimization for each sample.
- We design a novel Adaptive Logit Adjustment (ALA) loss, which contains an instance-specific adjusting term that is adaptive to the logit of each sample and can make the model pay more attention to hard samples.
- We propose an end-to-end learnable Mixture-of-Experts (MoE) network, with a multi-expert module and an instance-aware routing module, which can dynamically integrate the results of multiple experts and boost the performance.
- Extensive experiments show that both the proposed ALA loss and MoE network can achieve significant

¹Refer to Table2 for the definition of many-/medium-/few-shot subsets.

improvement than the current SOTA methods by 1% to 5% on several benchmarks, including the artificially imbalanced ImageNet-LT [20] dataset and the real-world large-scale imbalanced dataset iNaturalist-2018 [32].

2. Related Works

2.1. Long-Tailed Classification

Existing techniques for long-tailed classification mainly involves data re-sampling [2, 9, 6], loss design [3, 16, 1, 25, 17], transferring knowledge from head to tail [38, 20] and network structure design [15, 39, 35]. As for data resampling, there are over-sampling [2, 9] for tail classes and under-sampling [6] for head classes. As for transferring knowledge from head to tail, there are transferring intraclass variance [38] and semantic feature [20]. As for loss design, there are re-weighting based [3, 25, 29, 17] and logit adjustment based [1, 30, 23]. As for network structure design, there are training strategies design [15] and multi-expert networks [36, 39, 35]. We mainly discuss the logit adjustment based losses here. Logit adjustment based loss is first proposed in face recognition [19, 18, 33, 34, 4], which encourages larger inter-class margin and enforces extra intra-class compactness. LDAM [1] introduces this idea to long-tailed recognition for the first time, and propose a class-dependent adjusting term to enlarge margins for tail classes. Equalization Loss [30] applies logit adjustment to both ground-truth class and non-ground-truth classes to inhibit the discouraging gradient from head classes. Logit adjustment [23] analyzes from fisher consistency and proposes a general form for logit adjustment losses.

2.2. Mixture-of-Experts

Mixture-of-Expertss (MoE) is a classic method introduced more than two decades ago [13, 14]. The main idea is based on the divide-and-conquer principle, and training multiple expert networks with a routing network [22]. MoE model is further extended to basic building block named MoE layer [7, 27]. MoE has been widely applied in numerous fields, such as neural machine translation [27] and multi-task learning [21]. In long-tailed recognition, some previous work share similar idea with MoE. BBN [39] designs a two-expert network with an adaptive fusion router, one for head classes and the other for tail classes. And the router is adaptive to the epoch during training, and degenerates to the mean strategy in inference. LFME [36] proposes a multi-expert network, where each expert network is trained with a certain balanced subset of the whole classes, and then transfer the results of experts to a single-expert network through knowledge distillation. RIDE [35] introduces a diverse distribution-aware mutli-expert network that is trained with a distribution-aware diversity loss to encourage diversity between expert networks, and then learns an expert assignment module as router to integrate the results of experts and reduce the computation complexity.

2.3. Hard mining

Hard mining is widely used in image classification [24], object detection [28] and face recognition [26]. Conventional practice for hard mining is to use some strategies to find poorly recognized samples from the training set and then focus the model more on those samples. LMLE [12] and CRL [5] share similar ideas and apply hard mining in long-tailed recognition. Focal Loss [17] tackles this problem from the perspective of loss function, and propose to re-weight the vanilla cross-entropy loss with a scaling factor, which automatically down-weights the contribution of easy samples during training and rapidly focuses the model on hard samples.

3. Method

3.1. Adaptive Logit Adjustment Loss

3.1.1 Basic Formulation

Let us first revisit the widely used softmax cross-entropy loss:

$$L_{CE} = -\frac{1}{N} \sum_{i}^{N} \log \frac{e^{l_{iy_i}}}{\sum_{j}^{C} e^{l_{ij}}},$$
 (1)

where N and C are batch size and class number, respectively. $l_{ij} = W_j^T x_i + b_j$ is the logit of x_i with respect to W_j , where x_i denotes the feature of the *i*-th sample, and W_j is the weight matrix for the *j*-th class. l_{iy_i} is the target logit of x_i and y_i is the target label of x_i .

Common logit adjustment losses substract a positive adjusting term $A \in \mathbb{R}^{N \times C}$ from logit l_{ij} to form an adjusted logit. Thus we get the formulation of common logit adjustment loss:

$$L_{LA} = -\frac{1}{N} \sum_{i}^{N} \log \frac{e^{l_{iy_i} - A_{iy_i}}}{\sum_{j}^{C} e^{l_{ij} - A_{ij}}}.$$
 (2)

In previous works of long-tailed recognition, A is a classdependent term and negatively related to the sample number of class [1, 30, 23].

We analyze the effect of logit adjustment loss from the perspective of gradient. Denoting the predicted probability $p = \frac{e^{l_{iy_i} - A_{iy_i}}}{\sum_{j=0}^{C} e^{l_{ij} - A_{ij}}}$, the gradient of the target logit l_{iy_i} is $g = \frac{\partial L_{LA}}{\partial l_{iy_i}} = p - 1$. For two samples with the same logits, denoting l_h as the logits for the sample from head classes and l_t for the one from tail classes, we have $l_h = l_t$ and $A_h < A_t$, and thus $p_h > p_t$ and $|g_h| < |g_t|$. Therefore, for two samples with the same prediction, the one from tail classes, making the model focus more on tail classes.

3.1.2 Our Method

We propose to design an instance-specific term A^{ins} to make the model pay more attention to hard samples. Since hard samples are those with small target logits, the design principle is that A^{ins} is negatively related to the target logit l_{iy_i} . As the value range of logit is unknown, it is hard to design the specific formulation of A^{ins} . Therefore, we restrict l_{ij} to [-1, 1] by using weight normalization, feature normalization following LDAM. Specifically, we make the following transformations to l_{ij} :

$$l_{ij} = W_j^T x_i + b_j$$

= $||W_j|| ||x_i|| \cos \theta_{ij}$ // by setting $b_j = 0$
= $||x_i|| \cos \theta_{ij}$ // by weight normalization
= $\cos \theta_{ij}$ // by feature normalization

 θ_{ij} denotes the angle between x_i and W_j . Since W_j is generally considered as the target center of the *j*-th class [4], θ_{iy_i} represents the angle between x_i and its ground-truth class center, which is preferred to be as small as possible. Therefore, for a hard sample, $\cos \theta_{iy_i}$ is small, and vice versa for an easy sample. Then we design the formulation of A^{ins} as

$$A^{ins} = \frac{1 - \cos \theta_{iy_i}}{2}.$$
 (3)

Noting that we detach the gradient of $\cos \theta_{iy_i}$. The value range of A^{ins} is [0, 1], which is positive and will not exceed the maximum value of l_{ij} .

We also design a class-dependent term A^{cls} to combine with A^{ins} . Denoting $S = \{S_1, S_2, ..., S_C\}$ as the set of sample number for each class, the design principle is that A^{cls} is negatively related to S_j . We set

$$A^{cls} = \frac{C}{\log(\frac{S_j}{\min S} + 1)},\tag{4}$$

where C is a constant and we set $C = \log 2$ to ensure $A^{cls} \in [0, 1]$. Obviously, A^{cls} is class-dependent, whose value is larger for tail classes with smaller S_j .

Therefore, the final formulation of our adjusting term is

$$A = A^{ins} A^{cls}.$$
 (5)

Obviously, A combines the effect of both A^{ins} and A^{cls} .

Following LDAM loss [1], we only adjust the target logit, which means $A_{ij} = 0$ when $j \neq y_i$, and re-scale the logit by a constant s = 30. Thus the final fomulation of Adaptive Logit Adjustment Loss is

$$L_{ALA} = -\frac{1}{N} \sum_{i}^{N} \log \frac{e^{s(l_{iy_i} - A_{iy_i})}}{e^{s(l_{iy_i} - A_{iy_i})} + \sum_{j \neq y_i}^{C} e^{sl_{ij}}}.$$
 (6)




Figure 2. (a) shows the comparison of the adjusting term between ALA loss and LDAM loss. We respectively show the case of hard sample with a negative logit and the case of easy sample with a positive logit. Especially, in order to compare our class-dependent term with LDAM, we eliminate the influence of the instance-specific term by setting $A^{ins} = 1$ in Equalization 5, which is denoted as $A^{cls} only$ in the figure above. (b) show the comparison of the gradient of target logit between ALA loss and focal loss.

Noting that the design principle for A^{ins} is to be negatively related to l_{iy_i} , and for A^{cls} is to be negatively related to S_j . Our formulations are designed following the motivation of being simple and practical. Other forms that conform to the principles are also welcome, which we will not discuss too much here.

3.1.3 Discussion

Comparison with LDAM loss. Since the basic formulation of our ALA loss follows LDAM, the core difference between us is the adjusting term. The adjusting term of LDAM is class-dependent and can be formulated as $A^{LDAM} = \frac{C}{S_i^4}$, where C is a constant. We intuitively show the comparison of our adjusting terms in Figure 2(a), and there are three main differences between us: 1) We design an instance-specific term from instance level and combine with a class-dependent term, while LDAM only contains the latter. 2) Our class-dependent term differs from LDAM in that we assign larger adjustment to tail classes, leading to a better performance on them. 3) Our adjusting term dynamically changes as the performance of network fluctuates in the training process, while LDAM is fixed.

Comparison with Focal loss. Focal loss also involves hard mining, which shares similar idea with our instance-specific term A^{ins} . However, focal loss tackles this problem simply from the perspective of loss weight adjustment, while our approach has a clear geometric meaning. As analyzed in [4, 34, 1], combining with weight normalization and feature normalization, logit adjustment encourages a larger margin between inter-class decision boundaries. Besides, we further compare A^{ins} with focal loss from the perspective of gradient. We plot the gradient of the target logit, aka g mentioned above, in Figure 2(b). Both the commonly used formulation of focal loss FL and the alternate version

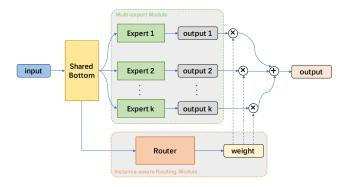


Figure 3. Framework of our Mixture-of-Experts model.

 FL^* are taken into consideration. There are mainly two differences between us: 1) The scale of gradient of focal loss quickly approaches 0 when logit changes from negative to positive, while we still assign a large scale of gradient to those samples with logit smaller than 10. Therefore our loss takes more samples into consideration. 2) We can obviously observe that the gradient of the commonly used FL is not monotonous when the logit varies from -5 to 0, which means it will focus more on samples with logit in that interval. However, it is unreasonable since we cannot artificially define a certain interval for the model to focus on.

3.2. Mixture-of-Experts

As shown in Figure 3, our MoE model mainly contains two modules: a multi-expert module to get different outputs, and a instance-aware routing module to dynamically integrate the outputs according to each input sample. Taking ResNet [10] as an example, we follows RIDE [35] to set the first two blocks as the shared bottom, and later as experts, whose number of channels are reduced by a quarter to cut down the computation overhead. The router contains a global average pooling layer and a fully connected layer to produce a weight $w \in \mathbb{R}^K$, where K is the number of experts. We apply w to the output logit of all experts to get the final logit:

$$l = \sum_{k}^{K} w^{k} l^{k}, \tag{7}$$

where l^k denotes the logit of the k-th expert. During training, we assign an independent loss function to each expert, and the output obtained through the routing network is also supervised by a loss function, so the final loss function is

$$L = \sum_{k}^{K} L_{ALA}(l^{k}) + L_{ALA}(l).$$
 (8)

In this way, the router shares the same optimizing target as experts, and the whole network is trained in an end-to-end manner. In the test phase, we take the integrated output as the final result.

We carefully design the instance-aware router by taking the output of the shared bottom as input, which is aligned with the experts, ensuring that the router shares the same input information with the experts. In this way, the router is aware of the input information of each input instance, and thus can output a specific weight to better integrate the outputs of expert.

MoE can also be used as a teacher network to boost the performance of vanilla single expert network by knowledge distillation [11]. Specifically, we use the integrated output of MoE as teacher to supervise the training of the student network together with ALA loss. For the convenience of description, in the following we use *single expert* to represent the vanilla network without channel reduction or any module in MoE, and *multiple experts* to indicate the case of MoE.

4. Experiments

4.1. Dataset

To evaluate the effectiveness of our method, we conduct a series of experiments on two widely used large-scale longtailed datasets: ImageNet-LT and iNaturalist-2018.

ImageNet-LT. The ImageNet-LT [20] dataset is an artificially sampled subset of ImageNet-2010, with 115.8K images for training, 20K for validation and 50K for testing. In this dataset, the overall number of classes is 1,000, while the maximum and minimum number of samples per class are 1,280 and 5, respectively.

iNaturalist. The iNaturalist-2018 [32] dataset is a realworld imbalanced dataset, with 43.8K images for training and 24.4K for validation. The overall number of classes is 8,142, with the maximum and minimum number of samples per class as 1,000 and 2, respectively.

4.2. Experimental Setting

Implementation details. For ImageNet-LT, ResNet-50 and ResNeXt-50 (32x4d) [10] are adopted as backbones. And we mainly use ResNeXt-50 for ablation studies. The batch size is set as 256 with an initial learning rate of 0.1. For iNaturalist-2018, ResNet-50 is used as the backbone, following [35, 1, 15] for fair comparison. And the batch size is set as 512 with an initial learning rate of 0.2.

All networks are trained on 8 Tesla V100 GPUs for 100 epochs with the image resolution of 224×224 , and the learning rate is decayed by 0.1 at the 60th and 80th epoch. We use SGD optimizer with momentum $\mu = 0.9$ and weight decay as 2×10^{-4} for training. As for training data pre-processing, we utilize standard data augmentations as in [10]. And we use the same training strategies as LDAM [1].

#L	Methods	ResNet50				ResNeXt50			
#L		Many	Med	Few	All	Many	Med	Few	All
1	Cross Entropy (CE) †	64.0	33.8	5.8	41.6	65.9	37.5	7.7	44.4
2	Focal Loss ‡	-	-	-	-	64.3	37.1	8.2	43.7
3	Equalization Loss*	-	-	-	46.0	-	-	-	-
4	LDAM + DRW**	61.8	47.2	31.4	50.7	62.9	47.5	31.9	51.3
5	Logit adjustment loss ($\tau = 1$) [23]	-	-	-	51.1	-	-	-	-
6	 OLTR ‡					51.0	$4\bar{0}.\bar{8}$	20.8	41.9
7	Decouple-LWS [15]	57.1	45.2	29.3	47.4	60.2	47.2	30.3	49.9
8	De-confound-TDE [31]	-	-	-	-	62.7	48.8	31.6	51.8
9	ALA Loss (single expert)	62.9	48.9	33.8	52.3 (+1.2)	64.1	49.1	34.0	52.8 (+1.0)
10	ALA Loss (single expert) + Distill	66.0	51.4	34.6	54.8 (+3.7)	67.2	52.0	35.0	55.6 (+3.8)
11	RIDE (3 experts) [35]	66.2	51.7	34.9	54.4	67.6	53.5	35.9	56.4
12	RIDE (4 experts) [35]	66.2	52.3	36.5	55.4	68.2	53.8	36.0	56.8
13	ALA Loss + MoE (3 experts)	66.3	53.5	36.4	56.1 (+1.7)	68.3	54.1	37.9	57.4 (+1.0)
14	ALA Loss + MoE (4 experts)	66.7	54.1	37.6	56.7 (+1.3)	68.9	54.8	38.6	58.0 (+1.2)

Table 1. Top-1 accuracy (%) on the test set of ImageNet-LT [19]. The results of ResNet-50 and ResNeXt-50 are shown in the middle and right part, respectively. #1 to #5 show the results of loss based methods, and #1 to #10 exhibit the comparison of single expert, while #11 to #14 compare the results of multiple experts. Relative gains compared with SOTA on single expert (displayed in gray) or RIDE under the same expert number are shown in brackets. The superscript \dagger denotes that the results are copied from [15], \ddagger are from [31] and \ast are from [23], while $\ast\ast$ means our reproduced results. #L denotes the line number and Med denotes the medium-shot subset.

Many-shot	Medium-shot	Few-shot
n > 100	$20 < n \le 100$	$n \le 20$

Table 2. The definition of class subsets: *Many- | Medium- | Few-shot*. The sample number of class is denoted as n, and each class subset only contains the classes whose n is in the corresponding range.

For multiple experts, the router is not added to the training until the last learning rate decay. Furthermore, we use the 6-expert MoE model as teacher to improve the performance of the single expert with knowledge distillation [11]. And the distillation temperature T is set to 2.0 by default.

Evaluation Protocol. All networks are trained on the long-tailed training datasets, and then evaluated on the corresponding balanced validation or testing datasets. Top-1 accuracy is used for all comparison, in the form of percentages. In order to better analyze the performance on classes of different data frequency, we report the accuracy on four class subsets: *Many-shot*, *Medium-shot*, *Few-shot* and *All* as in [20]. Among them, *All* denotes all classes in the whole dataset, and the definition of the other three class subsets is shown in Table 2.

4.3. Main Results

4.3.1 Experimental results on ImageNet-LT

The results of ResNet-50 and ResNeXt-50 on ImageNet-LT are shown in Table 1.

For the single expert, our vanilla ALA loss (#9, aka line 9 in Table 1) achieves the new state-of-the-art results on both backbones. Compared with the current SOTA: class-

level Logit adjustment [23] (#5) for ResNet-50 and Deconfound-TDE [31] (#8) for ResNeXt-50, ALA loss surpasses them by 1.2% and 1.0% respectively. As can be learned from the results, ALA loss outperforms the existing class-level methods on all class subsets, indicating the effectiveness of our method. Further applying knowledge distillation (#10), we can obtain a significant accuracy gain of 3.7% and 3.8% on the two backbones respectively. And we achieve the best results of single expert on all subsets, including the many-shot classes.

For multiple experts, we compare our method with the current SOTA method RIDE [35], which uses LDAM as the loss function and adopts a 6-expert network as the teacher model for knowledge distillation. Results show that we achieve +1.7% and +1.3% for 3 experts and 4 experts respectively on ResNet-50. And +1.0% and +1.2% performance improvements are obtained on ResNeXt-50. As can be observed that our method improves the performance on all subsets, especially for few-shot one, which is an ideal result for the long-tailed classification.

4.3.2 Experimental results on iNaturalist

Table 3 shows the results on iNaturalist 2018 using ResNet-50 as the backbone.

For methods of the single expert, our vanilla ALA loss (#8) significantly surpasses current SOTA by 2.7%, and even 5.0% when using knowledge distillation (#9). The remarkable improvements can be found over all subsets, showing the effectiveness of our method on real-world long-

#L	Methods	Many	Medium	Few	All
1	Cross Entropy (CE) †	72.2	63.0	57.2	61.7
2	CB-Focal †	-	-	-	61.1
3	Equalization Loss*	-	-	-	61.6
4	LDAM + DRW [1]	-	-	-	68.0
5	Logit adjustment loss $(\tau = 1)$ [23]	-	-	-	66.4
6	ŌĹŦŔ [20]	59.0 -	64.1	64.9	63.9
7	Decouple-LWS [15]	65.0	66.3	65.5	65.9
8	ALA Loss (single expert)	71.3	70.8	70.4	70.7 (+2.7)
9	ALA Loss (single expert) + Distill	71.7	73.2	73.0	73.0 (+5.0)
10	BBN [39]	49.4	70.8	65.3	66.3
11	RIDE (3 experts) [35]	70.2	72.2	72.7	72.2
12	RIDE (4 experts) [35]	70.9	72.4	73.1	72.6
13	ALA Loss + MoE (3 experts)	72.6	74.1	74.3	74.0 (+1.8)
14	ALA Loss + MoE (4 experts)	72.8	74.8	74.6	74.5 (+1.9)

Table 3. Top-1 accuracy (%) results of ResNet-50 on the validation set of iNaturalist 2018 [32]. #1 to #5 are the results of loss methods. #1 to #9 show the comparison of the single expert and #10 to #14 show multiple experts. Relative gains compared with SOTA on single expert (displayed in gray) or RIDE under the same expert number are shown in brackets. † indicates that the results are copied from RIDE [35]. * indicates that the results are copied from [23].

# L	Focal Loss [17]	LDAM [1]	A^{ins}	A^{cls}	Many	Medium	Few	All
1					65.9	37.5	7.7	44.4
2		\checkmark			62.9	47.5	31.9	51.3
3			\checkmark		64.7	47.3	28.6	51.5
4				\checkmark	61.4	47.7	33.0	51.0
5	\checkmark			\checkmark	63.0	48.6	27.9	51.3
6		\checkmark	\checkmark		63.5	48.4	31.9	52.0
7			\checkmark	\checkmark	64.1	49.1	34.0	52.8

Table 4. Ablation studies for ALA loss. We show the results on the test set of ImageNet-LT using the single expert with ResNeXt-50. #1 is the results of cross-entropy (CE) with gray color; #2 is our reproduced results of LDAM [1]. #7 shows the results of our ALA loss. A^{ins} denotes the instance-specific adjustment in Equation 3. A^{cls} denotes the class-dependent adjustment in Equation 4

tailed dataset. Furthermore, combining with knowledge distillation, ALA loss trained with single expert can even outperform the SOTA methods using multiple experts, as shown in #9 and #12.

For multiple experts, we outperform the current SOTA method RIDE by 1.8% on 3 experts and 1.9% on 4 experts. Remarkably, we are the first method that can achieve a better result on the many-shot subset than CE, while improving the overall accuracy. Other methods commonly improve the performance of tail classes at the expense of head classes, while our instance-level methods can greatly alleviate this issue. What's more, we can obtain a rather balanced result on all subsets in this natural long-tailed dataset, which is highly desired.

4.4. Ablation Study

4.4.1 Adaptive Logit Adjustment Loss

We firstly denote some variants of our ALA loss. The instance-level variant A^{ins} means set $A = A^{ins}$ in Equal-

ization 5, while the class-level variant A^{cls} means set $A = A^{cls}$ in Equalization 5. The combination with other methods such as A^{ins} + LDAM means set $A = A^{ins}A^{LDAM}$ in Equalization 5. We conduct a series of experiments on different variants of the loss function to compare between instance- and class-level methods and examine the effect of each component in ALA loss. Specifically, we use two instance-level methods A^{ins} and focal loss, and two classlevel methods A^{cls} and LDAM to conduct the experiments. According to the results shown in Table 4, we have the following three observations in comparing instance- and classlevel methods:

1) Instance-level methods that optimize hard samples can boost the performance of tail classes, and improve the longtailed classification to a certain extent. Comparing the result of CE (#1, aka line 1 in Table 4) with our instancelevel method A^{ins} (#3), we can see that using this instancelevel method, we can achieve better results than CE on both medium- and few-shot subsets, with only a slight decline on many-shot subset. Moreover, it even outperforms the class-level methods LDAM (#2) and A^{cls} (#4), indicating the advantage of instance-level methods.

2) Class-level methods focus more on tail classes, while instance-level methods pay attention to samples of all classes. Comparing the result of instance-level method A^{ins} (#3) and the class-level methods LDAM (#2) and A^{cls} (#4), A^{ins} performs better in many-shot subset, while LDAM and A^{cls} get high accuracy on few-shot subset.

3) Combining instance- and class-level methods performs better than using either only. According to the result shown in (#3), the combination setting $A^{ins} + A^{cls}$ achieves the best result, and other settings like $A^{ins} + \text{LDAM}$ (#6) also performs better than A^{ins} (#3) and LDAM (#2).

From the perspective of examining the effect of each component in ALA loss, there are another two observations:

1) A^{cls} performs better in tail classes than LDAM. Comparing the results of A^{cls} (#4) and LDAM (#2), we can see that our proposed instance-dependent term achieves higher accuracy on few-shot subset, which is consistent with the analysis in Section 3.1.3. And when combining with A^{ins} , the advantage of A^{cls} is more significant.

2) A^{ins} significantly outperforms focal loss on all subsets. As we can learn from the results of (#5) and (#7), when both combining with A^{cls} , our proposed A^{ins} achieves better results on all subsets, which indicates the great advantage of our method.

4.4.2 Instance-aware Router

In order to analyze our proposed instance-aware router, we conduct experiments on two multi-expert networks including RIDE and our MoE, and two routers including mean router and our instance-aware router. Noting that we use the vanilla RIDE (without knowledge distillation) and the mean router means averaging the outputs of experts as the final output. From the results shown in Table 5, we have two observations: 1) Our router can achieve better results than the mean router on both networks and under different expert numbers, indicating the effectiveness of our method. 2) Our router can improve the accuracy of all subsets. Since we design the router from instance level, it will not be biased towards any specific class.

In order to better understand the mechanism of our router, we first calculate the average learned weights for each expert on different subsets. For example, w_{many}^k means the average learned weight for expert k on many-shot subset. Denoting acc_{many}^k as the accuracy of expert k on many-shot subset, we analyze the relationship between the learned weights w_{many}^k and the accuracy of experts acc_{many}^k and intuitively show it in Figure 4. We can learn from the figure that no matter on which subset, experts with higher accuracy are assigned a larger weight by the router.

K	Router	Many	Medium	Few	All
3*		67.3	52.2	35.1	55.7
3*	\checkmark	67.6	53.1	35.5	56.3 (+0.6)
3		67.9	53.7	36.1	56.8
3	\checkmark	68.3	54.1	37.9	57.4 (+0.6)
4*		67.3	53.2	35.6	56.2
4*	\checkmark	68.0	53.5	36.3	56.8 (+0.6)
4		68.6	54.3	36.9	57.5
4	\checkmark	68.9	54.8	38.6	58.0 (+0.5)

Table 5. Ablation studies of routing module. K denotes the expert number. Noting that lines with * denote the results of RIDE, while without * means MoE. The relative improvements brought by the router are list in brackets.

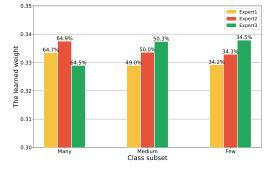


Figure 4. Relationship between the weights learned by the router and the performance of experts on different subsets. The accuracy of each expert on the subset is listed on the top of the bar.

This indicates that our router can adaptively assign larger weight to the optimal expert according to the input instance, and thus get an better result.

5. Conclusion

In this work, we analyze the issues behind the existing methods for long-tailed classification and argue to revisit this problem from instance level. Our analyses show that 1) it is unreasonable for class-level methods to simply treat all samples in a class equally and instead specific optimization for each sample should be considered, and 2) we can implicitly improve the performance of tail classes by optimizing hard samples from instance level. Therefore, we propose two components to address the long-tailed classification problem from instance level. The first one is an Adaptive Logit Adjustment (ALA) loss that contains an instancespecific adjusting term to focus the model more on hard samples and a class-dependent term to make the model pay more attention to tail classes. The second one is a Mixtureof-Experts (MoE) model with an instance-aware module to dynamically integrate the outputs of experts according to each sample. Experiment results show that our method can outperform the existing SOTA methods by 1% to 5% on all benchmarks including ImageNet-LT and iNaturalist.

References

- Kaidi Cao, Colin Wei, Adrien Gaidon, Nikos Arechiga, and Tengyu Ma. Learning imbalanced datasets with label-distribution-aware margin loss. *arXiv preprint arXiv:1906.07413*, 2019. 1, 2, 3, 4, 5, 7
- [2] Nitesh V Chawla, Kevin W Bowyer, Lawrence O Hall, and W Philip Kegelmeyer. Smote: synthetic minority oversampling technique. *Journal of artificial intelligence research*, 16:321–357, 2002. 1, 3
- [3] Yin Cui, Menglin Jia, Tsung-Yi Lin, Yang Song, and Serge Belongie. Class-balanced loss based on effective number of samples. In *Proceedings of the IEEE/CVF Conference* on Computer Vision and Pattern Recognition, pages 9268– 9277, 2019. 1, 3
- [4] Jiankang Deng, Jia Guo, Niannan Xue, and Stefanos Zafeiriou. Arcface: Additive angular margin loss for deep face recognition. In *Proceedings of the IEEE/CVF Conference on Computer Vision and Pattern Recognition*, pages 4690–4699, 2019. 3, 4
- [5] Qi Dong, Shaogang Gong, and Xiatian Zhu. Class rectification hard mining for imbalanced deep learning. In *Proceedings of the IEEE International Conference on Computer Vision*, pages 1851–1860, 2017. 3
- [6] Chris Drumnond. Class imbalance and cost sensitivity: Why undersampling beats oversampling. In *ICML-KDD 2003* Workshop: Learning from Imbalanced Datasets, 2003. 3
- [7] David Eigen, Marc'Aurelio Ranzato, and Ilya Sutskever. Learning factored representations in a deep mixture of experts. arXiv preprint arXiv:1312.4314, 2013. 3
- [8] Agrim Gupta, Piotr Dollar, and Ross Girshick. LVIS: A dataset for large vocabulary instance segmentation. In Proceedings of the IEEE Conference on Computer Vision and Pattern Recognition, 2019. 1
- [9] Hui Han, Wen-Yuan Wang, and Bing-Huan Mao. Borderline-smote: a new over-sampling method in imbalanced data sets learning. In *International conference on intelligent computing*, pages 878–887. Springer, 2005. 3
- [10] Kaiming He, Xiangyu Zhang, Shaoqing Ren, and Jian Sun. Deep residual learning for image recognition. In *Proceed-ings of the IEEE conference on computer vision and pattern recognition*, pages 770–778, 2016. 5
- [11] Geoffrey Hinton, Oriol Vinyals, and Jeff Dean. Distilling the knowledge in a neural network. *arXiv preprint arXiv:1503.02531*, 2015. **5**, 6
- [12] Chen Huang, Yining Li, Chen Change Loy, and Xiaoou Tang. Learning deep representation for imbalanced classification. In *Proceedings of the IEEE conference on computer vision and pattern recognition*, pages 5375–5384, 2016. 3
- [13] Robert A Jacobs, Michael I Jordan, Steven J Nowlan, and Geoffrey E Hinton. Adaptive mixtures of local experts. *Neural computation*, 3(1):79–87, 1991. 3
- [14] Michael I Jordan and Robert A Jacobs. Hierarchical mixtures of experts and the em algorithm. *Neural computation*, 6(2):181–214, 1994. 3
- [15] Bingyi Kang, Saining Xie, Marcus Rohrbach, Zhicheng Yan, Albert Gordo, Jiashi Feng, and Yannis Kalantidis. Decou-

pling representation and classifier for long-tailed recognition. *arXiv preprint arXiv:1910.09217*, 2019. 1, 3, 5, 6, 7

- [16] Salman H Khan, Munawar Hayat, Mohammed Bennamoun, Ferdous A Sohel, and Roberto Togneri. Cost-sensitive learning of deep feature representations from imbalanced data. *IEEE transactions on neural networks and learning systems*, 29(8):3573–3587, 2017. 3
- [17] Tsung-Yi Lin, Priya Goyal, Ross Girshick, Kaiming He, and Piotr Dollár. Focal loss for dense object detection. In *Proceedings of the IEEE international conference on computer vision*, pages 2980–2988, 2017. 3, 7
- [18] Weiyang Liu, Yandong Wen, Zhiding Yu, Ming Li, Bhiksha Raj, and Le Song. Sphereface: Deep hypersphere embedding for face recognition. In *Proceedings of the IEEE conference* on computer vision and pattern recognition, pages 212–220, 2017. 3
- [19] Weiyang Liu, Yandong Wen, Zhiding Yu, and Meng Yang. Large-margin softmax loss for convolutional neural networks. In *ICML*, volume 2, page 7, 2016. 3, 6
- [20] Ziwei Liu, Zhongqi Miao, Xiaohang Zhan, Jiayun Wang, Boqing Gong, and Stella X Yu. Large-scale long-tailed recognition in an open world. In *Proceedings of the IEEE/CVF Conference on Computer Vision and Pattern Recognition*, pages 2537–2546, 2019. 1, 2, 3, 5, 6, 7
- [21] Jiaqi Ma, Zhe Zhao, Xinyang Yi, Jilin Chen, Lichan Hong, and Ed H Chi. Modeling task relationships in multi-task learning with multi-gate mixture-of-experts. In *Proceedings of the 24th ACM SIGKDD International Conference on Knowledge Discovery & Data Mining*, pages 1930–1939, 2018. 3
- [22] Saeed Masoudnia and Reza Ebrahimpour. Mixture of experts: a literature survey. *Artificial Intelligence Review*, 42(2):275–293, 2014. 3
- [23] Aditya Krishna Menon, Sadeep Jayasumana, Ankit Singh Rawat, Himanshu Jain, Andreas Veit, and Sanjiv Kumar. Long-tail learning via logit adjustment. arXiv preprint arXiv:2007.07314, 2020. 1, 2, 3, 6, 7
- [24] Hyun Oh Song, Yu Xiang, Stefanie Jegelka, and Silvio Savarese. Deep metric learning via lifted structured feature embedding. In *Proceedings of the IEEE conference on computer vision and pattern recognition*, pages 4004–4012, 2016. 3
- [25] Mengye Ren, Wenyuan Zeng, Bin Yang, and Raquel Urtasun. Learning to reweight examples for robust deep learning. In *International Conference on Machine Learning*, pages 4334–4343. PMLR, 2018. 3
- [26] Florian Schroff, Dmitry Kalenichenko, and James Philbin. Facenet: A unified embedding for face recognition and clustering. In *Proceedings of the IEEE conference on computer* vision and pattern recognition, pages 815–823, 2015. 3
- [27] Noam Shazeer, Azalia Mirhoseini, Krzysztof Maziarz, Andy Davis, Quoc Le, Geoffrey Hinton, and Jeff Dean. Outrageously large neural networks: The sparsely-gated mixtureof-experts layer. arXiv preprint arXiv:1701.06538, 2017. 3
- [28] Abhinav Shrivastava, Abhinav Gupta, and Ross Girshick. Training region-based object detectors with online hard example mining. In *Proceedings of the IEEE conference on*

computer vision and pattern recognition, pages 761–769, 2016. 3

- [29] Jun Shu, Qi Xie, Lixuan Yi, Qian Zhao, Sanping Zhou, Zongben Xu, and Deyu Meng. Meta-weight-net: Learning an explicit mapping for sample weighting. *arXiv preprint arXiv:1902.07379*, 2019. 3
- [30] Jingru Tan, Changbao Wang, Buyu Li, Quanquan Li, Wanli Ouyang, Changqing Yin, and Junjie Yan. Equalization loss for long-tailed object recognition. In Proceedings of the IEEE/CVF Conference on Computer Vision and Pattern Recognition, pages 11662–11671, 2020. 2, 3
- [31] Kaihua Tang, Jianqiang Huang, and Hanwang Zhang. Long-tailed classification by keeping the good and removing the bad momentum causal effect. arXiv preprint arXiv:2009.12991, 2020. 6
- [32] Grant Van Horn, Oisin Mac Aodha, Yang Song, Yin Cui, Chen Sun, Alex Shepard, Hartwig Adam, Pietro Perona, and Serge Belongie. The inaturalist species classification and detection dataset. In *Proceedings of the IEEE conference on computer vision and pattern recognition*, pages 8769–8778, 2018. 3, 5, 7
- [33] Feng Wang, Jian Cheng, Weiyang Liu, and Haijun Liu. Additive margin softmax for face verification. *IEEE Signal Processing Letters*, 25(7):926–930, 2018. 3
- [34] Hao Wang, Yitong Wang, Zheng Zhou, Xing Ji, Dihong Gong, Jingchao Zhou, Zhifeng Li, and Wei Liu. Cosface: Large margin cosine loss for deep face recognition. In *Proceedings of the IEEE conference on computer vision and pattern recognition*, pages 5265–5274, 2018. 3, 4
- [35] Xudong Wang, Long Lian, Zhongqi Miao, Ziwei Liu, and Stella X Yu. Long-tailed recognition by routing diverse distribution-aware experts. arXiv preprint arXiv:2010.01809, 2020. 2, 3, 5, 6, 7
- [36] Liuyu Xiang, Guiguang Ding, and Jungong Han. Learning from multiple experts: Self-paced knowledge distillation for long-tailed classification. In *European Conference on Computer Vision*, pages 247–263. Springer, 2020. 1, 3
- [37] Saining Xie, Ross Girshick, Piotr Dollár, Zhuowen Tu, and Kaiming He. Aggregated residual transformations for deep neural networks. In *Proceedings of the IEEE conference on computer vision and pattern recognition*, pages 1492–1500, 2017. 2
- [38] Xi Yin, Xiang Yu, Kihyuk Sohn, Xiaoming Liu, and Manmohan Chandraker. Feature transfer learning for face recognition with under-represented data. In *Proceedings of the IEEE/CVF Conference on Computer Vision and Pattern Recognition*, pages 5704–5713, 2019. 3
- [39] Boyan Zhou, Quan Cui, Xiu-Shen Wei, and Zhao-Min Chen. Bbn: Bilateral-branch network with cumulative learning for long-tailed visual recognition. In *Proceedings of the IEEE/CVF Conference on Computer Vision and Pattern Recognition*, pages 9719–9728, 2020. 1, 3, 7