Event-based Timestamp Image Encoding Network for Human Action Recognition and Anticipation

Chaoxing Huang Australian National University Canberra, Australia chaoxinghuang96@gmail.com

Abstract—Event camera is an asynchronous, high frequency vision sensor with low power consumption, which is suitable for human action understanding task. It is vital to encode the spatialtemporal information of event data properly and use standard computer vision tool to learn from the data. In this work, we propose a timestamp image encoding 2D network, which takes the encoded spatial-temporal images with polarity information of the event data as input and output the action label. In addition, we propose a future timestamp image generator to generate future action information to aid the model to anticipate the human action when the action is not completed. Experiment results show that our method can achieve the same level of performance as those RGB-based benchmarks on real world action recognition, and also achieve the state of the art (SOTA) result on gesture recognition. Our future timestamp image generating model can effectively improve the prediction accuracy when the action is not completed. We also provide insight discussion on the importance of motion and appearance information in action recognition and anticipation.

Index Terms—event camera, action recognition, action anticipation, spatial-temporal encoding

I. INTRODUCTION

Action recognition and anticipation are playing significant roles in multimedia and robotic vision, such as sports video classification [1], autonomous driving [2], human robot interaction [3] and safety surveillance [4]. Conventional vision sensor in these tasks is camera, which is common and familiarized in daily life. However, traditional camera suffers from the problems of information redundant, power consuming and motion blurry [5] [6]. Privacy problem is also raised since camera captures a completed scene of the environment, which might include facial and clothing information. Some of the above problems become significant in action recognition and anticipation when the static background is sophisticated or the action movement takes place at a high speed. It also creates power burden for the robot when the robot needs to be constantly deployed without human intervention. In recent years, event camera, a neuromorphic and asynchronous sensor is studied to replace camera in various computer vision tasks, since the attributes of event camera can address the drawbacks of camera which are mentioned above [7]. On the other hand, the raw data representation of event camera is different from conventional camera, thus it is worth looking into the problem of connecting event-based vision and traditional computer vision and use existed powerful tools in action recognition and anticipation to solve the problem.

Action recognition stands for recognizing the human action by observing a completed sequence of video [8]. The inference of the label takes place after the action is finished. The action recognition can be further split into forming action representation and action classification. The occurrence of deep neural network (DNN) leverage these two sub-tasks to a certain extend due to deep neural network's ability of learning complex representation [9].

Action anticipation means inferring the label of human action by observing incomplete video sequence. It can be considered as a general case of action recognition as the algorithm needs to recognize the human action before the action is finished [9]. Therefore,human action anticipation is also referred to early action prediction. The difference of human action recognition and anticipation is shown in Fig.1.



Fig. 1. Difference between action recognition and anticipation. The sequence in the first row is action recognition and the sequence in the second row is action anticipation.

Few works have connected deep learning method with event-based human action recognition and anticipation. Amir et al. [10] use event image to encode the spatial information into an image and apply it to the 2D CNN for hand-gesture recognition, which ignores the temporal information. Wang et al. [11] encode event data point into spatial temporal pointcloud, while it does not reflect the polarity of the event. 3D CNN is used in [12] to perform RGB-based action recognition, which introduce a large number of parameters. The work in [13] uses timestamp image to encode the spatial-temporal information in event data for human gait recognition, which is similar to our method. However, they do not consider the

This work was done when Chaoxing was at ANU

polarity of the event. Besides, the model in those work are only applied to simple and single scenario in action recognition like hand gesture recognition and gait recognition.

To echo the motivation and the aforementioned problems, we propose a method of using polarity based timestamp image encoding to encode the spatial-temporal information as well as polarity information from the event data sequence into framebased representation, and use standard 2D CNN to classify the action label of the observed event sequence. The contributions of this paper are: 1) We propose a simple but compact CNNbased method to perform event-based action recognition by using the timestamp image to learn the spatial-temporal as well as polarity information to aid the action understanding. 2) We compare the performance of applying purely spatial encoding (event image representation) as well as spatial-temporal encoding (timestamp image representation), and demonstrate that temporal information is indeed useful in event-based action recognition. 3) We demonstrate that our event-based recognition method can achieve a competitive performance result on real world action scenario compared with those RGB-based method, even without using the RNN/LSTM [14] architecture to exploit temporal dependency. Our recognition method also surpass the state of the art in gesture recognition task. 4) To our knowledge, we are the first to look into the problem of event-based action anticipation. Compared with purely action recognition, we demonstrate that by generating future classoriented timestamp images, the prediction performance of inferring action class can be improved during the early stage of the action.

II. RELATED WORKS

The development of RGB-based action recognition and anticipation is rather mature and we refer readers to [8] for details. We pay emphasis on the representation of event-data, since this is the main gap between event-based vision and standard learning-based computer vision.

A. Representation of event data

The raw data from event camera is nothing but just a sequence of asynchronous tuples. Thus it is essential to transform those data into features that can be utilised by computer vision method. Inspired by frame-based computer vision, the most intuitive representation construction method is projecting those event to the frame-plane. One method that is widely explored is by encoding the timestamp value into pixel intensity value, which is called the time-surface [15], [16] or timestamp image [15]. Wang et.al [13] use timestamp image as input of a CNN to recognize the gaits, which is similar to action recognition that requires the model to capture motion information. Park et.al [17] use timestamp image in spatial-temporal demosaicing for gesture recognition. The above works do encode the spatial-temporal in a visually intuitive way, but ignore the polarity information, which may reflect the direction of the motion since motion at different direction can cause different brightness changes. Another frame-based representation is called the 2-D histogram of

count or event-image [18]. Works [19], [20] show that eventimage is closely connected with moving edges and eventimage representation is generally adopted in mobile robotics such as vision control and localization [21]-[23], since edges of the environment matter in these tasks. Zhu et.al [15] combine both timestamp image and event-image for end to end estimating optical flow. However, it should be pointed out that event-image does not include the temporal information and the visual appearance only includes those moving edges. Zhu et.al [24] also proposed a 3D-voxel event-representation, which is no longer a frame-based, for unsupervised optical-flow estimation. The above two works on optical flow estimation further solidify the statement that event-based data can provide motion information, which is aligned with the requirement of action understanding. In [11], the events are novelty presented as 3D point-cloud to further reduce the redundancy of framebased event representation, and a PointNet++ [25] method was used for gesture recognition. However, the polarity is not included in this kind of representation. Recently, deep learning approach has been adopted for end to end event representation learning [26] and there are works directly transform event data into real camera frame to leverage the bridge between eventbased vision and traditional computer vision [27], [28].

III. METHODOLOGY

A. Event to Frame Transformation

We first briefly review the the model of event-camera [29]. Let us define the intensity of brightness of an independent pixel as I, and what the hardware of the photoelectric system precepts is the log photocurrent, which is denoted as $L = \log(I)$ (We refer it as "intensity" in the following context). We also define the information that the pixel collects as "event", which is denoted as e = ((x, y), t, p). (x, y) is the position coordinate of the pixel in the sensing matrix, t is the timestamp when the event is logged by the pixel and p is the polarity, which indicates if the intensity at this pixel becomes brighter or darker. The intensity change is determined by the hardware threshold. The polarity can be further expressed as $p = sign(\frac{d}{dt} \log(I_t(x, y)))$, where the output of sign function is +1 or -1. In reality, multiple pixels in the sensing matrix record their events, and we get sequence of event data.

To bridge the gap between CNN and event data, two methods of projecting events into frame-based representation are presented below, namely timestamp-image and event-image.

1) Timestamp image: Timestamp image mainly encodes the time information of the event data into image form. Given a sequence of event data, we consider using a sliding-window with fixed time-length to accumulate the events until the difference between the latest timestamp value and the earliest timestamp value equals to the window length. The pixel value of every pixel is determined by the relative time value within the time-window. The mathematical model is given as below: Without lost of generality, we assume n events in pixel (x, y) take place within the time-window, which are $[e_1(x, y, t_1, p_1), \dots, e_n(x, y, t_n, p_1)]$ (ascending sorted according to time). We also have the latest and earliest timestamp values as t_{end} and

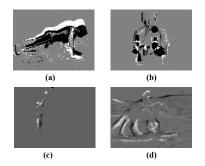


Fig. 2. Examples of timestamp image and event image.(a) Timestamp image of push up.(b) Timestamp image of ball juggling. (c) Event image of basketball throwing. (d) Event image of horse-riding.

 t_{begin} within the time-window by taking all the events into consideration. The pixel value at (x, y) can then be expressed as:

$$I_{x,y} = \frac{t_n - t_{begin}}{t_{end} - t_{begin}} \tag{1}$$

Equation (1) indicates the latest relevant time of the event takes place in the given time-window.

2) Event image: The event-image is also called 2Dhistogram, since it encodes the amount of event that take place in a certain pixel into the corresponding pixel value. The pixel value at (x, y) can then be expressed as:

$$I_{x,y} = \sum_{t \in T} \delta(x_k = x, y_k = y) \tag{2}$$

where T is the length of the time-window and $\delta(\cdot)$ stands for Dirac function. Equation (2) indicates counting the number of event at every pixel.

3) Encode the polarity: Polarity value(+1 or -1) does not appear in the above two equations, but this information cannot be simply ignored in event-based vision, since the direction of the movement cause different intensity changes. To do that, we simply apply the timestamp image and event image transformation to both positive and negative event separately, which means two frame-representations will be acquired, namely I_p and I_n . We then merge these two frames into one frame representation as in [22], where the pixel values in I_p is positive and the pixel values in I_n is negative. All the pixel values are re-scaled to the range from 0 to 255 after merging. The visualisation of both representations are shown in Fig. 2

B. Action recognition

1) Timestamp-image chunk classifier : We transform the event data into frame representation in the previous section, and we can now use CNN to apply recognition task to image data. We do not use RNN/LSTM architecture like RGB-based vision since we want to demonstrate the temporal information encoded in 2D layout is sufficient for action understanding without explicitly learning the temporal dependency, and to utilise the advantages of event camera. One might consider training a classifier to recognize every frame, but it is problematic that some of the frames record very sparse pixel value

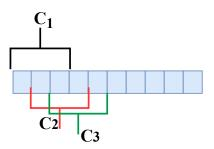


Fig. 3. Process of creating timestamp image chunk. The buffer rolls one frame ahead as the video process.

since event camera is only sensitive to those moving objects. Those frames tend to have the moving background and some of the noisy pixels, which yields difficulties in recognizing human and other objects in the scene. If we directly train the classifier on a single frame, those noisy frames will create severe overfitting problem and the classifier might even learn wrong features. To overcome this problem, we use a sliding framebuffer with a step size of one frame, and it stores three event frame representation at every step. The stored three frames is referred as timestamp-image chunk, as we use timestampimage representation in our model. Note we do not consider larger chunk size because we want to show the effectiveness of spatial-temporal encoding by avoid sequencing much of the data. At this stage, we train a classifier to classify the action label of every chunk. In other words, the classifier is trained to classify every single frame by looking two frames backward. The process of forming timestamp-image chunk is shown in Fig. 3. Following the network architecture in [30], we use the Pytorch version Resnext50 [31] with pre-trained weight on Image-net as our classifier.

2) Inference: When inferring the action label of an event video which has been transformed into frame representation, we will first use the sliding buffer to create chunks. Every chunk will be sent into the trained chunk-classifier and a class score vector will be obtained for every chunk. Finally, temporal average pooling is applied to all the score vectors to get the final class score vector of the frame-based event video. The inference pipeline is shown in Fig.4

C. Action anticipation

1) Observation Ratio: The event video stream from event camera is now transformed into frame representations, and it becomes consistent to apply the concept of observation ratio which is originated in the action anticipation task in RGB frame-based video [32]. The observation ratio defines the progress of the action video, which is the complete extent metric of an action in action anticipation. Given a complete video with N frames, and the video is segmented into S = 10segments, then each segment of the video contains $\frac{N}{S}$ frames, where N varies from video to video. We will observe $n \times \frac{N}{S}$ frames of video if we observe n segments of the video. The observation ratio is then expressed as $r = \frac{n}{N}$. We will evaluate the recognition accuracy at video level under

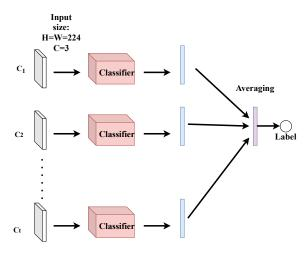


Fig. 4. Inference in action recognition

different observation ratio in action anticipation task. Since action anticipation is a general case of action recognition, the observation ratio in action recognition can be defined as 1.

2) Future timestamp image generator: In action anticipation, it is essential for the model to "know" the future motion or dynamical information. Inspired by [33], we denote the current chunk at frame t as C_t and a future chunk of timestamp-image as C_{t+n} , where n is a positive integer. Chunk C_t is composed with the frame from I_{t-2} to the current frame I_t and chunk C_{t+n} is composed with the future frame from I_{t+n-2} to the future frame I_{t+n} . Our goal is to generate future chunk by using a parametric conditional probabilistic model by taking the historical chunks into consideration, which can be expressed as,

$$P(C_{t+n}|[C_t, C_{t-1}, \cdots], \theta) \tag{3}$$

where θ is the model parameters. The reason that we predict chunk C_{t+n} directly from the history till C_t rather than using historical information till C_{t+n-1} is because every two adjacent chunks have two frames of overlapping and it can be computational redundant if we need to recursively infer all the future chunks from t on until we get C_{t+n} . To further simplify the model, we only takes the current chunk of frame representation C_t as historical information to generate the predicted chunk. The model becomes

$$P(C_{t+n}|[C_t, C_{t-1}], \theta) = P(C_{t+n}|C_t, \theta)$$
(4)

Since we need to generate a 3D tensor by taking a 3D tensor as input, a CNN-based auto-encoder is used to be the generator. In real world application of human action recognition and anticipation, the human and the objects that the human interacts with are usually at different scale. This phenomenon is caused by different types of action behaviour or different view perspective. Thus it is crucial to use the information at different scale. Skip connection in CNN-based auto-encoder address this problem [34], and we use a U-Net [34] architecture with Resnet50 [35] as the encoder backbone [36].

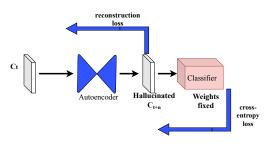


Fig. 5. Training pipeline of the generator

3) Training pipeline: As being mentioned in the action recognition section, we first slice the event video into chunk level and use those chunks to train the classifier network. The training of the classifier is also at chunk level, and the cross-entropy loss function can be expressed as:

$$L_c = -\sum_i y_i log(f(C)) \tag{5}$$

where y_i is the ground-truth label of class *i* and the $f(\cdot)$ is the chunk classifier network function.

For the training of the future timestamp image generator, we train the network for two objectives. Namely spatialappearance aspect and categorical aspect. Our first goal is to ensure that the spatial pixel value of the generated future timestamp-image chunk is as close to that of the ground-truth future timestamp-image chunk. In other words, the hallucinated chunk should look like the real world chunk at the future time-step. The loss function can be expressed as:

$$L_s = ||C_{t+n} - \hat{C}_{t+n}||$$
(6)

where C_{t+n} is the hallucinated chunk from the generator and \hat{C}_{t+n} is the ground-truth chunk. We use L_1 norm here because it is robust to noisy data and it is adopted here to suppress the effect from those noisy frames with sparse pixel values.

Apart from enforcing the generated future chunk to be highly similar to the ground-truth from a spatial-appearance perspectives, it is also important that the hallucination representation belongs to the right category. Besides, it is difficult to ensure that the quality of the generated chunk does not degrade the classifier's performance, as the inference process involves the hallucinated chunk. We adopt the teacher-student mechanism being used in [33] to address this problem. We assume the chunk classifier is well-trained and we assign the teacher-role to the classifier to teach the auto-encoder(the student network) to produce categorical-oriented future chunk. At this stage, the weight of the classifier is fixed. The loss function is similar to equation (5), by changing C into $q(C_t)$, where $g(C_t)$ is the hallucinated future chunk generated by the auto-encoder. The final loss function for training the future timestamp image generator can then be written as:

$$L = \lambda_1 L_c + \lambda_2 L_s \tag{7}$$

where λ_1 and λ_2 are weighted-coefficient. The training process of the auto-encoder is illustrated in Figure 5.

4) Inference in action anticipation: In action anticipation task, we will first use the pipeline in action recognition to obtain the score vectors of the observed chunks. After that, the trained generator takes the final chunk of the observed sequence as input and recursively generate k future chunks. Lastly, temporal average pooling is applied to all the score vectors from observed chunks and hallucinated chunks. The inference pipeline is shown in Fig.6

IV. EXPERIMENTS AND RESULTS

In this section, we demonstrate experiments on two challenge data-set. We will first introduce these two datasets.

A. Datasets

DVS-128 gesture dataset is an event-based human gesture dataset which is produced by IBM to build a low power cost event-based gesture recognition hardware system [10]. It was recorded by using the iniVation DVS-128 dynamic vision sensor to record a set of 11 hand and arm gestures from 29 subjects with 122 trails under 3 various lighting conditions. The number of the total instances is 1,342. In our experiment, the gesture of "Other" is omitted and only 10 of the predesigned gestures are included. We follow the standard traintest split provided by the dataset.

Event-version UCF-11 dataset is recorded by playing the RGB dataset UCF-11 video on a computer monitor and a DAViS240C vision is put in front of the screen to get the event-data. The position of the vision sensor is adjusted to ensure the field of view can cover the region of interest on the monitor, and the video sequence is re-scaled to fit the field of view of the vision sensor. The video numbers (16000) and the categories remain the same as the RGB version apart from changing the data into event data as AEDAT form. The action samples in the dataset are all from real world videos. We refer the readers to the RGB version dataset for more details [37], [38]. The data split and group (fold) forming are strictly aligned with the RGB version. Note that we do not use the UCF-50 dataset due to the 25-fold validation is computationally consuming, while the event-version UCF-101 is not published.

B. Implementation details

The hardware platform are 4 NVIDIA Titan-X GPUs and the i9-9900 CPU. The experiment environment is Ubuntu 16.04 and the framework is Pytorch 1.1.0 [39]. The timewindow of collecting event data for generating each frame representation is set as 80 ms and each frame is resized as 224×224 . Random flipping and brightness jittering are used for data augmentation. As for the training of the classifier, the optimizer is Adam with $\beta_1 = 0.9$ and $\beta_2 = 0.999$. The learning rate and batch size are 1e - 4 and 64 respectively and a regularization of $1e^{-5}$ is used for prevent over-fitting. Turning to the training of the generator, λ_1 and λ_2 are set as 1 and 0.5 respectively, other configuration are the same as the training of the classifier. As for the future hallucinated chunk C_{t+n} , n is set as 3, which exactly includes the next 3 frames

TABLE I Performance comparison of two different representations

Representation	Accuracy(%)	
Timestamp-chunk	83.23	
Event-chunk	82.00	

TABLE II UCF-11 results comparison

Method	Accuracy(%)
Motion map + MBH [40]	75.13
Two-stream LSTM [41]	94.60
Differential motion [42]	90.24
CNN+TR-LSTM [43]	93.80
CNN+LSTM [43]	92.30
Proposed	92.90

of timestamp images and does not has overlapping with the current chunk. The number of future chunks k is set as 2.

C. Action Recognition

1) Comparison on different event-representations: We first compare the performance of using timestamp image chunk and event-image chunk. For simplicity here, we group the 25 groups of data into 5 larger groups (fold 1 to fold 5 as the first group, fold 6 to fold fold 10 as the second group and so on.) and do 5-fold validation for both representations respectively. This improves the difficulty level of the recognition task since the number of learning sample is considerably reduced compared with the original leave-one out validation(LOOV). Each fold of training takes 20 epochs. The results are shown in Table I . As is shown, the performance of using timestampimage chunk is higher than that of using event-image chunk, which does not have temporal information. We therefore adopt polarity-based timestamp image as our representation in our following experiments.

2) Results on EV-UCF-11 dataset : We conduct the experiment on human action recognition by using the EV-UCF-11 dataset, and we strictly follow the LOOV method to test the performance for consistency because we need to compare it with those benchmarks which use 25-fold validation. Benchmarks that use EV-UCF-11 as well as UCF-11(RGB) dataset are included in the comparison. The results are shown in Table II. The result indicates that the proposed method outperforms the existing event-version benchmark(Motion map + MBH) significantly and reach the same performance level as those of RGB benchmarks, even it does not have color and background information.

3) Results on DVS-128 gesture dataset: We also conduct gesture recognition experiments by using the DVS-128 gesture dataset and achieve the state of the art result. The results are shown in Table III. We also try to use a smaller or larger time-window size for event data collection, which turns out to have a lower performance.

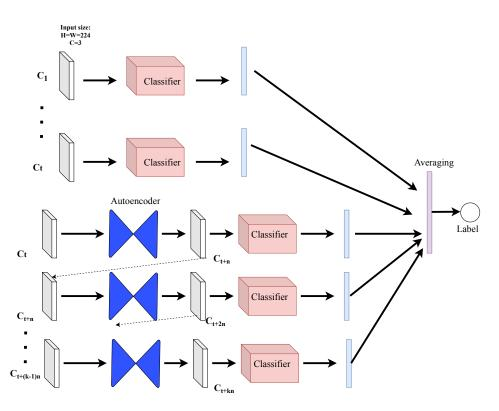


Fig. 6. Inference in action anticipation

TABLE III DVS-128 results comparison

Method	Accuracy(%)	
Pointnet ++ [11]	97.06	
Time cascade [10]	96.49	
Proposed, T=80ms	97.35	
Proposed,T=50ms	95.83	
Proposed, T=20ms	95.83	

D. Action Anticipation

1) The effectiveness of generating future chunks: We first compare the anticipation performance under different observation ratios of purely using the classifier and that of using classifier with generated future chunks. The dataset in this task is the EV-UCF-11 dataset and we conduct the 5-fold-validation as what is done in action recognition. The results are shown in Fig .8. Note we do not carry out experiment on DVS-128 dataset because the gestures are periodic actions where action anticipation becomes unnecessary and meaningless. In Fig. 8 , the inference performance can be improved after taking the generated future chunks into consideration, especially during the early stage of the video(prior to 50% of observation ratio). The improvement becomes marginal in the second half of the video since the observed part is already with high certainty. The generated chunks may even degrade the performance at the late stage of the video (80 %) due to their accumulated uncertainty.

TABLE IV ANTICIPATION PERFORMANCE COMPARISON WITH RGB-BASED METHOD

	RGB-based [33]	Proposed
Without anticipation	89.57%	79.78%
Anticipation	90.00%	80.00%

2) Comparison with RGB benchmark : We compare the anticipation of our event-based algorithm with the RGB-based benchmark in [33]. The datasets here are the UCF-11 and EV-UCF-11. In [33], the experiment is tested on the split-1 of the UCF-101-24 dataset [44], which contains the UCF-11 dataset. For conventionality, we carry out the test in the RGB-based experiment and event-based experiment on the split-1(group 1 to group 7) of the UCF-11 and EV-UCF-11 dataset respectively. Note the observation ratio here is set as 10% as in [33], since it has been shown that there is no significant performance improvement for larger observation ratio [33]. The performances are shown in Table IV and the confusion matrix of the RGB and event-based anticipation are shown in Fig.9 and Fig.10.

The results reveals that the performance of the proposed eventbased algorithm is 10% less than that of the RGB baseline, which does not have the same level of performance, and we further find out that 3 of the actions contributes the majority of the mis-classification(34/46), namely TennisSwing, GolfSwing and WalkingWithDog. Further discussions will be provided in the next part.



Fig. 7. Early frames comparison. Golf, Tennis and Walking with dog

3) What leads to the performance gap ?: We demonstrate some of the early frame representations of event-based vision and RGB-based vision of those three hard categories in Fig .7. One(human) might find it rather hard to know what the human in the video is doing by only observe the frame at early stage without taking a look at the RGB frame. This drive us to question what really matters in action recognition and anticipation.

Discussion: To start with, motion is considerably helpful in completed action label inferring. This is aligned with the attribute of event camera, which is sensitive to moving object and mainly records the information of the motion. Even when background or color information are absent, it is still possible to accurately infer the action label if we witness enough motion information like moving edges. Thus, it is not surprising that event-based action recognition can achieve a similar level performance as those of RGB-based action recognition model.

As for action anticipation, the motion information from event camera may not be enough for producing a good prediction, especially during the early stage of the action. At this stage, the human just start to move and the motion information is not enough. Concretely, these three kinds of dominated hard examples for our event-based anticipation model relies heavily on the recognition of the objects that the human interact with and the very first glance of the background or color information of the corresponding RGB frame can already give confidence in identifying the label. One may question why event-based action recognition can achieve a similar level performance as those of RGB-based action recognition model, this is because the complete progress of those moving egdes have been witnessed.

V. CONCLUSION

This paper looks into the problem of using event-based data to conduct human action recognition and human action anticipation. The idea is inspired by the attribute that event-camera is sensitive to moving object in the scene. To implement a CNN-based learning algorithm, we use the timestamp-image to encode the event data into frame-based representation and feed those timestamp-image chunk into the CNN to perform the action recognition. It turns out that a simple CNN-based recognition method can achieve a

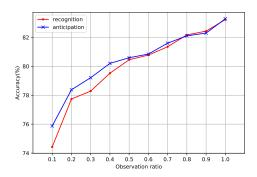


Fig. 8. Inference performance of generating future chunks and pure recognition




Fig. 9. Confusion matrix of RGB-based method. Label dictionary:["Basketball":0, "Biking": 1, "Diving": 2,"GolfSwing":3, "HorseRiding":4, "SoccerJuggling":5, "Swing":6, "TennisSwing":7, "TrampolineJumping":8,"VolleyballSpiking":9, "WalkingWithDog":10]

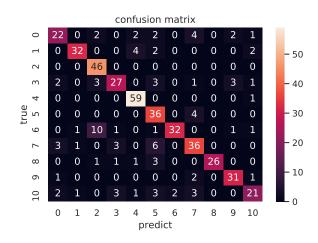


Fig. 10. Confusion matrix of event-based method. Label dictionary:["Basketball":0, "Biking": 1, "Diving": 2,"GolfSwing":3, "HorseRiding":4, "SoccerJuggling":5, "Swing":6, "TennisSwing":7, "TrampolineJumping":8,"VolleyballSpiking":9, "WalkingWithDog":10]

competitive performance compares with those RGB-baseline. As for the action-anticipation task, we use an auto-encoder to generate future event-representation with categorical features, which enhances the recognition ac-curacy when observing incompleted event sequence. However, the performance of eventbased action anticipation task does not achieve the level of the RGB baseline, and it reveals that background and appearance information are also useful in action anticipation. Future work includes exploring the potential of RGB and event camera synthesis in human action understanding.

Acknowledgement I would like to thank Dr Miaomiao Liu for providing useful advice and GPUs for this project. I would also like to thank Mr Chaohuo Wu for helping taking the demo videos in Fig.1.

REFERENCES

- R. Poppe, "A survey on vision-based human action recognition," *Image and vision computing*, vol. 28, no. 6, pp. 976–990, 2010.
- [2] M. S. Aliakbarian, F. S. Saleh, M. Salzmann, B. Fernando, L. Petersson, and L. Andersson, "Viena²: A driving anticipation dataset," in *Asian Conference on Computer Vision*. Springer, Conference Proceedings, pp. 449–466.
- [3] N. F. Duarte, M. Raković, J. Tasevski, M. I. Coco, A. Billard, and J. Santos-Victor, "Action anticipation: reading the intentions of humans and robots," *IEEE Robotics and Automation Letters*, vol. 3, no. 4, pp. 4132–4139, 2018.
- [4] Y. Han, P. Zhang, T. Zhuo, W. Huang, and Y. Zhang, "Going deeper with two-stream convnets for action recognition in video surveillance," *Pattern Recognition Letters*, vol. 107, pp. 83–90, 2018.
- [5] L. Pan, C. Scheerlinck, X. Yu, R. Hartley, M. Liu, and Y. Dai, "Bringing a blurry frame alive at high frame-rate with an event camera," in *The IEEE Conference on Computer Vision and Pattern Recognition (CVPR)*, June 2019.
- [6] D. Gehrig, H. Rebecq, G. Gallego, and D. Scaramuzza, "Asynchronous, photometric feature tracking using events and frames," in *Proceedings* of the European Conference on Computer Vision (ECCV), 2018, pp. 750–765.
- [7] D. Gehrig, A. Loquercio, K. G. Derpanis, and D. Scaramuzza, "Endto-end learning of representations for asynchronous event-based data," *arXiv preprint arXiv:1904.08245*, 2019.
- [8] Y. Kong and Y. Fu, "Human action recognition and prediction: A survey," *arXiv preprint arXiv:1806.11230*, 2018.
- [9] Y. Fu, Human activity recognition and prediction. Springer, 2016.
- [10] A. Amir, B. Taba, D. Berg, T. Melano, J. McKinstry, C. Di Nolfo, T. Nayak, A. Andreopoulos, G. Garreau, M. Mendoza *et al.*, "A low power, fully event-based gesture recognition system," in *Proceedings* of the IEEE Conference on Computer Vision and Pattern Recognition, 2017, pp. 7243–7252.
- [11] Q. Wang, Y. Zhang, J. Yuan, and Y. Lu, "Space-time event clouds for gesture recognition: From rgb cameras to event cameras," in 2019 IEEE Winter Conference on Applications of Computer Vision (WACV). IEEE, 2019, pp. 1826–1835.
- [12] Y. Bi and Y. Andreopoulos, "Pix2nvs: Parameterized conversion of pixeldomain video frames to neuromorphic vision streams," in 2017 IEEE International Conference on Image Processing (ICIP). IEEE, 2017, pp. 1990–1994.
- [13] Y. Wang, B. Du, Y. Shen, K. Wu, G. Zhao, J. Sun, and H. Wen, "Ev-gait: Event-based robust gait recognition using dynamic vision sensors," in *Proceedings of the IEEE Conference on Computer Vision and Pattern Recognition*, 2019, pp. 6358–6367.
- [14] F. A. Gers, J. Schmidhuber, and F. Cummins, "Learning to forget: Continual prediction with lstm," 1999.
- [15] A. Z. Zhu, L. Yuan, K. Chaney, and K. Daniilidis, "Ev-flownet: Selfsupervised optical flow estimation for event-based cameras," arXiv preprint arXiv:1802.06898, 2018.
- [16] X. Lagorce, G. Orchard, F. Galluppi, B. E. Shi, and R. B. Benosman, "Hots: a hierarchy of event-based time-surfaces for pattern recognition," *IEEE transactions on pattern analysis and machine intelligence*, vol. 39, no. 7, pp. 1346–1359, 2016.

- [17] P. K. Park, B. H. Cho, J. M. Park, K. Lee, H. Y. Kim, H. A. Kang, H. G. Lee, J. Woo, Y. Roh, W. J. Lee *et al.*, "Performance improvement of deep learning based gesture recognition using spatiotemporal demosaicing technique," in 2016 IEEE International Conference on Image Processing (ICIP). IEEE, 2016, pp. 1624–1628.
- [18] S. Barua, Y. Miyatani, and A. Veeraraghavan, "Direct face detection and video reconstruction from event cameras," in 2016 IEEE winter conference on applications of computer vision (WACV). IEEE, 2016, pp. 1–9.
- [19] G. Gallego, C. Forster, E. Mueggler, and D. Scaramuzza, "Event-based camera pose tracking using a generative event model," *arXiv preprint* arXiv:1510.01972, 2015.
- [20] A. I. Maqueda, A. Loquercio, G. Gallego, N. García, and D. Scaramuzza, "Event-based vision meets deep learning on steering prediction for selfdriving cars," in *Proceedings of the IEEE Conference on Computer Vision and Pattern Recognition*, 2018, pp. 5419–5427.
- [21] G. Gallego and D. Scaramuzza, "Accurate angular velocity estimation with an event camera," *IEEE Robotics and Automation Letters*, vol. 2, no. 2, pp. 632–639, 2017.
- [22] J. Binas, D. Neil, S.-C. Liu, and T. Delbruck, "Ddd17: End-to-end davis driving dataset," arXiv preprint arXiv:1711.01458, 2017.
- [23] A. Nguyen, T.-T. Do, D. G. Caldwell, and N. G. Tsagarakis, "Real-time 6dof pose relocalization for event cameras with stacked spatial lstm networks," in *Proceedings of the IEEE Conference on Computer Vision* and Pattern Recognition Workshops, 2019, pp. 0–0.
- [24] A. Zihao Zhu, L. Yuan, K. Chaney, and K. Daniilidis, "Unsupervised event-based optical flow using motion compensation," in *Proceedings of* the European Conference on Computer Vision (ECCV), 2018, pp. 0–0.
- [25] C. R. Qi, L. Yi, H. Su, and L. J. Guibas, "Pointnet++: Deep hierarchical feature learning on point sets in a metric space," in Advances in neural information processing systems, 2017, pp. 5099–5108.
- [26] D. Gehrig, A. Loquercio, K. G. Derpanis, and D. Scaramuzza, "Endto-end learning of representations for asynchronous event-based data," *arXiv preprint arXiv:1904.08245*, 2019.
- [27] C. Scheerlinck, H. Rebecq, T. Stoffregen, N. Barnes, R. Mahony, and D. Scaramuzza, "Ced: Color event camera dataset," in *Proceedings* of the IEEE Conference on Computer Vision and Pattern Recognition Workshops, 2019, pp. 0–0.
- [28] H. Rebecq, R. Ranftl, V. Koltun, and D. Scaramuzza, "Events-to-video: Bringing modern computer vision to event cameras," in *Proceedings* of the IEEE Conference on Computer Vision and Pattern Recognition, 2019, pp. 3857–3866.
- [29] A. Censi and D. Scaramuzza, "Low-latency event-based visual odometry," in 2014 IEEE International Conference on Robotics and Automation (ICRA). IEEE, 2014, pp. 703–710.
- [30] H. Bilen, B. Fernando, E. Gavves, A. Vedaldi, and S. Gould, "Dynamic image networks for action recognition," in *Proceedings of the IEEE Conference on Computer Vision and Pattern Recognition*, 2016, pp. 3034–3042.
- [31] S. Xie, R. Girshick, P. Dollár, Z. Tu, and K. He, "Aggregated residual transformations for deep neural networks," in *Proceedings of the IEEE* conference on computer vision and pattern recognition, 2017, pp. 1492– 1500.
- [32] Y. Kong, D. Kit, and Y. Fu, "A discriminative model with multiple temporal scales for action prediction," in *European conference on computer vision*. Springer, 2014, pp. 596–611.
- [33] C. Rodriguez, B. Fernando, and H. Li, "Action anticipation by predicting future dynamic images," in *Proceedings of the European Conference on Computer Vision (ECCV)*, 2018, pp. 0–0.
- [34] O. Ronneberger, P. Fischer, and T. Brox, "U-net: Convolutional networks for biomedical image segmentation," in *International Conference on Medical image computing and computer-assisted intervention*. Springer, 2015, pp. 234–241.
- [35] K. He, X. Zhang, S. Ren, and J. Sun, "Deep residual learning for image recognition," in *Proceedings of the IEEE conference on computer vision* and pattern recognition, 2016, pp. 770–778.
- [36] kevinlu1211, "pytorch-unet-resnet-50-encoder," https://github.com/ kevinlu1211/pytorch-unet-resnet-50-encoder, 2018.
- [37] J. Liu, J. Luo, and M. Shah, "Recognizing realistic actions from videos "in the wild"," in 2009 IEEE Conference on Computer Vision and Pattern Recognition. IEEE, 2009, pp. 1996–2003.
- [38] S. Miao, G. Chen, X. Ning, Y. Zi, K. Ren, Z. Bing, and A. C. Knoll, "Neuromorphic benchmark datasets for pedestrian detection, action

recognition, and fall detection," *Frontiers in neurorobotics*, vol. 13, p. 38, 2019.

- [39] A. Paszke, S. Gross, F. Massa, A. Lerer, J. Bradbury, G. Chanan, T. Killeen, Z. Lin, N. Gimelshein, L. Antiga *et al.*, "Pytorch: An imperative style, high-performance deep learning library," in *Advances in Neural Information Processing Systems*, 2019, pp. 8024–8035.
- [40] S. A. Baby, B. Vinod, C. Chinni, and K. Mitra, "Dynamic vision sensors for human activity recognition," in 2017 4th IAPR Asian Conference on Pattern Recognition (ACPR). IEEE, 2017, pp. 316–321.
- [41] H. Gammulle, S. Denman, S. Sridharan, and C. Fookes, "Two stream lstm: A deep fusion framework for human action recognition," in 2017 IEEE Winter Conference on Applications of Computer Vision (WACV). IEEE, 2017, pp. 177–186.
- [42] G. K. Yadav and A. Sethi, "Action recognition using spatio-temporal differential motion," in 2017 IEEE International Conference on Image Processing (ICIP). IEEE, 2017, pp. 3415–3419.
- [43] Y. Pan, J. Xu, M. Wang, J. Ye, F. Wang, K. Bai, and Z. Xu, "Compressing recurrent neural networks with tensor ring for action recognition," in *Proceedings of the AAAI Conference on Artificial Intelligence*, vol. 33, 2019, pp. 4683–4690.
- [44] G. Singh, S. Saha, M. Sapienza, P. H. Torr, and F. Cuzzolin, "Online real-time multiple spatiotemporal action localisation and prediction," in *Proceedings of the IEEE International Conference on Computer Vision*, 2017, pp. 3637–3646.