TOPIC SCALING: A JOINT DOCUMENT SCALING-TOPIC MODEL APPROACH TO LEARN TIME-SPECIFIC TOPICS

Sami Diaf Faculty of Business, Economics and Social Sciences, Department of Socioeconomics Universität Hamburg sami.diaf@uni-hamburg.de

Ulrich Fritsche Faculty of Business, Economics and Social Sciences, Department of Socioeconomics Universität Hamburg ulrich.fritsche@uni-hamburg.de

April 5, 2021

ABSTRACT

This paper proposes a new methodology to study sequential corpora by implementing a two-stage algorithm that learns time-based topics with respect to a scale of document positions and introduces the concept of *Topic Scaling* which ranks learned topics within the same document scale. The first stage ranks documents using Wordfish, a Poisson-based document scaling method, to estimate document positions that serve, in the second stage, as a dependent variable to learn relevant topics via a supervised Latent Dirichlet Allocation. This novelty brings two innovations in text mining as it explains document positions, whose scale is a latent variable, and ranks the inferred topics on the document scale to match their occurrences within the corpus and track their evolution. Tested on the U.S. State Of The Union two-party addresses, this inductive approach reveals that each party dominates one end of the learned scale with interchangeable transitions that follow the parties' term of office. Besides a demonstrated high accuracy in predicting in-sample documents' positions from topic scores, this method reveals further hidden topics that differentiate similar documents by increasing the number of learned topics to unfold potential nested hierarchical topic structures. Compared to other popular topic models, *Topic Scaling* learns topics with respect to document similarities without specifying a time frequency to learn topic evolution, thus capturing broader topic patterns than dynamic topic models and yielding more interpretable outputs than a plain latent Dirichlet allocation.

Keywords document scaling, topic models, supervised learning

1 Introduction

1.1 Document scaling

Document scaling refers to a popular class of methods, mostly unsupervised learning-based, used to study political manifestos and other corpora in social sciences as it creates a low-dimension metric to compare documents based on a set of assumptions regarding word distributions. Earlier approaches used machine learning algorithms, such as Naïve Bayes, to build scales (McCallum and Nigam, 1998). Laver et al. (2003) used *Wordscores* to estimate political parties positions based on pre-established reference scores for texts. Slapin and Proksch (2008) designed *Wordfish*, a parametric approach that uses a Poisson distribution model to infer a unidimensional document scale from the distribution of word frequencies, considered as a proxy for ideological positions. *Wordshoal* (Lauderdale and Herzog, 2016) is a two-stage document scaling method that applies *Wordfish* on each debate of the corpus and then uses a Bayesian factor aggregation to uncover further dimensions related to the corpus metadata.

As for *Wordfish*, scaling techniques have been widely used in political science (Grimmer and Stewart, 2013), particularly to study manifestos (Lauderdale and Herzog, 2016) but as a dimensionality reduction technique, they come with the constraint of recovering just one of many possible hidden dimensions (Goet, 2019), in addition to being unable to properly define its meaningfulness (Grimmer and Stewart, 2013), suffering from possible word variations when handling corpora spanning over large periods (Goet, 2019) and sensitive to the chosen pre-processing steps when cleaning texts (Denny and Spirling, 2018). Goet (2019) suggested the use of supervised approaches to have meaningful polarization results.

1.2 Topic models

Unsupervised topic models have been the usual choice for researchers working with text data, with the aim to unveil latent features or hidden structures of terms that explain the word-document occurrences. Latent Dirichlet Allocation (LDA) (Blei et al., 2003b) is the traditional go-to algorithm for such exercises. This generative model assumes documents being mixtures of independent latent features called *topics*, which are in their turn mixtures of words drawn from a Dirichlet distribution. Several other variants were later proposed to deal with specific cases (Boyd-Graber et al., 2014) as to consider sequences, hierarchies and sentiments. Blei and Lafferty (Blei and Lafferty, 2006) proposed a dynamic topic model (DTM) to study sequential corpora through a discrete-time variant of LDA whose architecture infers time-related topics, based on proportion priors drawn from a Markov process, suitable for big corpora spanning over a long time frame.

McAuliffe and Blei (2008) proposed a supervised Latent Dirichlet Allocation (sLDA) that builds a generalized linear model (GLM) on top of a classic LDA to help inferring topics when documents are paired with labels. Boyd-Graber and Resnik (2010) built a multilingual model based on sLDA to capture how multilingual concepts are clustered into thematically coherent topics and how topics associated with text connect to an observed regression variable. Several other tools were designed as special cases of LDA, as for hierarchical topic models (Blei et al., 2003a), Pachinko allocation models (Li and McCallum, 2006) and sentence labeling (Lu et al., 2011) with the aim to uncover further latent structures in corpora based on hierarchies and specific structures. The number of topics to be learned, a hyperparameter, is set arbitrarily by users although a variety of methods were proposed to estimate it as for hierarchical Dirichlet process (HDP) (Wang et al., 2011) which uses an online variational inference to uncover the number of topics in the collection of documents. Greene and Cross (2017) used a two-layer non-negative matrix factorization model to explore topics dynamics in the corpus of European Parliament and found substantive niche topics not captured by standard dynamic topic models.

Another class of topic models, Structural Topic Model, has been used to link exogenous variables with learned topics (Roberts et al., 2014) (Roberts et al., 2016) in order to investigate the impact of potential covariates on learned topics, by using document meta-data in the estimating step, to facilitate tracking the effect, variables could have on the learned topics.

Our approach builds a two-stage learning process: a document scaling (*Wordfish*) on top of a supervised latent Dirichlet allocation, to allow uncovering time-dependent topics based on the position of each document in the corpus. Hence, even if the Dirichlet distribution is not sequential (Blei and Lafferty, 2006), topics could be learned with respect to the evolving distribution of word frequencies that served to estimate the latent scale which refers to document scores used as a time-based, dependent variable. We used *Wordfish* for document scaling as it builds a unique scale for all documents, rather than Wordshoal which learns a distinct scale for each debate in the corpus (Lauderdale and Herzog, 2016).

To the best of our knowledge, there was no attempt in text mining to use scaling techniques beyond estimated document positions or explore further extensions using topic models. Our method is noticeably suited to study the dynamic structure of the corpus by uncovering potentially time-dependent, nested topics with the use of a measurement model (*Wordfish*) for text data, rather than evolving topics that need further hyperparameter tuning as for setting the frequency (time stamp) for the analysis (Blei and Lafferty, 2006). The optimal number of topics in our method, still a hyperparameter, could be learned by maximizing a metric of choice, as for the root mean squared error (RMSE) between the estimated and predicted document positions or the log-likelihood of the estimated sLDA model. We notice that increasing the number of topics, despite slowing down the execution time for large corpora and not necessarily improving the RMSE accuracy when using regularization, helps uncovering the breadth of hidden topic structures similar to Pachinko Allocation Model (Li and McCallum, 2006) that are highly informative.

Our findings contribute to two distinctive fields of text mining. In document scaling, we try to explain document positions based on groups of words occurring together (topics) rather than individual words. In topic modeling, we learn these topics from a collection of documents that are, a priori, time-scaled regarding their word frequencies, so that two documents having similar scores will tend to have similar topic distributions. Lastly, the use of regularization

allows increasing the number of topics without altering the predictive properties of the model and helps unfolding potential hierarchical structures in the learned topics.

In parallel of document scaling, this paper introduces the concept of *topic scaling* which refers to a supervised method used to learn topics with respect to a labeled scale. This approach associates topic scores with document positions and ranks topics with their most occurrences in the corpus, to help tracking their distributions over time.

The remainder of the paper describes the two components upon which *Topic Scaling* is built (section 2), then details the application results over the State Of The Union Corpus two-party corpus (section 3) and later compares the results with a plain LDA model, as well as a dynamic topic model.

1.3 State of The Union Addresses

State Of The Union (SOTU) addresses bear an importance in politics Shogan (2016) as the US Constitution (Article II, Section 3) requires the president to provide information to the Congress about *measures as he shall judge necessary and expedient*, that is description of the current situation, priorities and the legislative intents (Savoy, 2015a). Petrocik et al. (2003) assumed that some party-related relationships between president could be seen in SOTU, as democratic tenures are more likely to deal with topics like education, family, welfare, and healthcare, while a republican presidency is frequently tied to free enterprise and business, reduction of expenses, or a support for the military sector. An alternative hypothesis would consider each president having his own priorities, independently from its predecessors, leading to a distinct vocabulary choice in his addresses Savoy (2015a).

As a popular dataset in linguistics and text mining applications, SOTU has been studied by linguistics to investigate rhetoric or uncovering distinctive patterns, as for text clustering for presidential style (Savoy, 2015a), vocabulary-growth model (Savoy, 2015b), topic models of important words (Savoy, 2016) or syntactic complexity (Lei and Wen, 2020). Teten (2003) studied the rhetorical changes of the SOTU addresses from George Washington until Bill Clinton and found three distinctive periods a founding, a traditional and a modern period, while Cummins (2008) showed the importance of rhetorical attention to economic policy and foreign relations in modern addresses (1953-2000).

2 Method

This paper's algorithm, named *Topic Scaling*, is a two-stage learning process for time-based topics from document positions, which serve as labels for supervised topic model. Hence, a sequential scale is built with *Wordfish* model, and used as a label to run a supervised Latent Dirichlet Allocation that renders topic-allocation over time for historical corpora. This strategy combines two different machine learning approaches to give an augmented, automated content analysis method where documents and topics are put on a unique scale.

Algorithm 1 Topic Scaling

- 1. Estimate document positions $\hat{\psi}$ using *Wordfish*
 - (a) Assuming: $w_{ik} = \text{Poisson}(\lambda_{ik})$
 - (b) Learn via Expected Maximization $(\alpha, \nu, \beta, \psi)$ from:
 - $log(\lambda_{ik}) = \alpha_i + \nu_k + \beta_k \times \psi_i$
- 2. Learn a Supervised LDA with an L2 regularization (shrinkage parameter λ)
 - (a) Draw topic proportions $\theta | \alpha \sim Dir(\alpha)$
 - (b) For each word:
 - i. Draw a topic assignment: $z_n | \theta \sim Mult(\theta)$
 - ii. Draw word $w_n|z_n, \beta_{1:K} \sim Mult(\beta_{z_n})$
 - (c) Draw document scale $\hat{\psi}|_{z_{1:N}}, \eta, \sigma^2 \sim \mathcal{N}(\eta^{\mathsf{T}} \bar{z}, \sigma^2)$ with $z \sim \mathcal{N}(0, \frac{1}{\lambda})$

2.1 Measurement model

The measurement model of the *Topic Scaling* consists of a parametric estimation of document positions that infers a scale to cluster documents based on word frequencies' similarities over time. *Wordfish* (Slapin and Proksch, 2008) assumes word frequencies are drawn from a Poisson distribution, to estimate word effects and a hidden scale as proxy of document positions.

$$w_{ik} = \text{Poisson}(\lambda_{ik}) \tag{1}$$

$$log(\lambda_{ik}) = \alpha_i + \nu_k + \beta_k \times \psi_i \tag{2}$$

where: ω_{ik} is the count of the word k in document i, λ_{ik} is the parameter of the Poisson distribution denoting its mean and variance. Parameters to be learned are: α_i as a document-specific fixed effect, ν_k a word-specific fixed effect, β_k is the relationship of word k to the latent document position and ψ_i is latent position of document i or the measurement scale. Model is estimated via Expected Maximization algorithm, consisting of estimating word parameters (ν , β) and document parameters (α , ψ) alternatively, until reaching a convergence (Slapin and Proksch, 2008). Variational inference (Monte Carlo-Markov Chains) with Bayesian priors could be used as well to estimate *Wordfish* parameters. We notice that the main result of *Wordfish*(ψ) has an undetermined scale (direction) and needs to be tuned to identify the *Wordfish* equation (Slapin and Proksch, 2008).

This parametric measurement allows a time series scale to be estimated solely based on the observed word frequencies. Although the model is prone to potential departures from the Poisson hypothesis of conditional independence (expectation being equal to the variance), it remains a robust method for outliers in word use (Lauderdale and Herzog, 2016), compared to Correspondence Analysis (CA) (Goet, 2019).

2.2 Supervised Topic model

The Latent Dirichlet Allocation (Blei et al., 2003b) could be seen as a Bayesian mixed-membership, unsupervised learning algorithm that learns independent structures, or groups of words, called topics from a collection of documents. Later, Blei and McAuliffe (McAuliffe and Blei, 2008) proposed a supervised extension where the triplet documents-topics-words is kept under a generalized linear model (GLM) that accommodates a variety of response types, as mentioned in Figure 1, where for a dataset of observed document-response pairs $(w_{d,1:N}, y_d)$, the goal is to learn topic multinomials β_k , the Dirichlet parameter α of the topic proportions θ_d and the GLM parameters η and σ^2 , using likelihood estimation based on variational expectation-maximization (McAuliffe and Blei, 2008).

A supervised topic model (McAuliffe and Blei, 2008) is used here as a second-stage method to learn topics from the corpus, where the dependent variable is the learned scale from the measurement model. An L2 regularization scheme on learned topic scores is used to allow overlapping topics and prevent hard clustering situations.

For the sake of illustration, we describe our approach as a two-stage model, but could also be interpreted as one-stage method as the Poisson model for document scaling is indeed a special case of the generalized linear model, used in the sLDA estimation (McAuliffe and Blei, 2008)

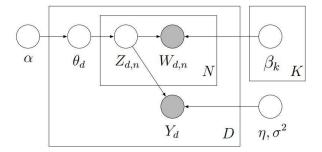


Figure 1: Plate diagram of Supervised Latent Dirichlet allocation (McAuliffe and Blei, 2008).

The number of topics to be learned could be approached via maximizing metrics related to sLDA as for R^2 or loglikelihood. Koltcov et al. (2020) proposed, based on statistical physics, a combination of renormalization procedure with the Rényi entropy for an efficient and quick estimation of the optimal number of topics in a given corpus. For Ttopics and N words in the corpus we set the deformation parameter $q = \frac{1}{T}$ and select N words with a high probability $(\phi_{wt} > \frac{1}{W})$ in the topic-word matrix ϕ , so to compute the density-of-states function $\rho = \frac{N}{WT}$. The energy can be expressed as:

$$E = -ln(\tilde{P}) = -ln\left(\frac{1}{T}\sum_{w,t}\phi_{wt}\mathbb{1}_{\phi_{wt}>\frac{1}{W}}\right)$$
(3)

with a partition function $Z_q = e^{-qE+S} = \rho \left(\tilde{P}\right)^q$. The Rényi entropy is defined as

$$S_{q}^{R} = \frac{ln(Z_{q})}{q-1} = \frac{q \times ln(q\tilde{P}) + q^{-1}ln(\tilde{\rho})}{q-1}$$
(4)

and its minimum corresponds to the optimal number of topics (Koltcov et al., 2020).

3 Data and Results

We use the corpus of the State Of The Union (SOTU) speeches available in the R package *quanteda* (Benoit et al., 2018), gathering 214 speeches of U.S. presidents from from 1790 until 2019. We keep, in our analysis, documents starting from 1853 to ensure a party duality democratic-republican in our corpus that later helps us studying document scaling variations, while words, previously lemmatized with spaCy language model (Honnibal et al., 2020), having less than 3 occurrences in the selected corpus were excluded to reduce the size of the document term matrix for more efficiency.

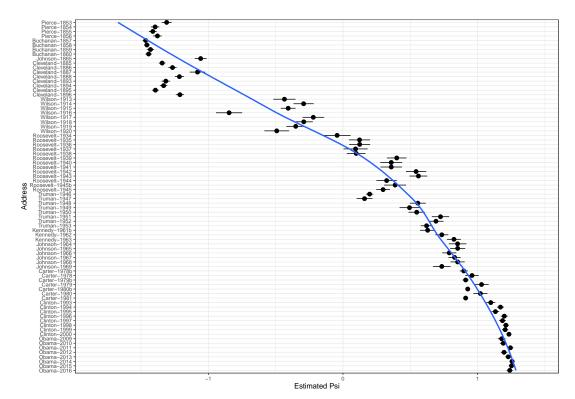


Figure 2: Wordfish scores for democratic presidents.

At first, document scaling (*Wordfish*) was run on 176 documents, setting the score of Reagan's address in 1981 as being greater than Carter's one of the same year, to identify the scale parameter ψ . Figures 2 and 3 show *Wordfish* results with a clear time-effect for both parties and noticeable similarities in addresses over time (in blue the *Locally Weighted Scatterplot Smoothing loess* curve (Cleveland and Loader, 1996)). Democratic addresses underwent a significant change in wording in earlier twentieth century with an exception of Wilson's speech of 1916 (Fig. 2), but modern addresses of Clinton and Obama share close document positions, and hence similarities, in line with the tree-based topical word-term representation of Savoy (2015a). At the other hand, republican addresses show greater variability in terms of document positions (Fig. 3) where it is common to have scattered positions of a single president, indicating a potential shift of interest in the addresses.

Figure 4 shows the densities of document positions, by party, to be bimodal. Each party dominates one end of scale, with interchangeability linked to the presidents' tenure at office, as democratic addresses have a skewed distribution to the left, while republican ones have a less skewed one to the right. The document position $\hat{\psi} \approx 0.25$, corresponding to

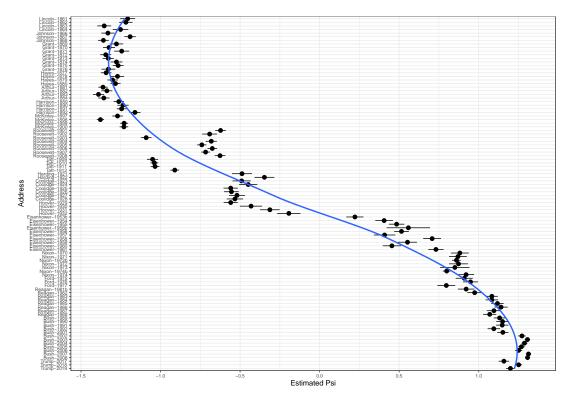


Figure 3: Wordfish scores for republican presidents.

the three addresses of president T.W. Wilson in 1914, could be interpreted as a cutoff or turning point that separates the studied corpus into two dual periods related to the evolution of rhetorical presidency (Teten, 2003). *Wordfish* scores confirm the results of Savoy (2015a) who identified a distinctive style for each president since the speech of Roosevelt in 1934, while previous presidents shared many stylistic aspects.

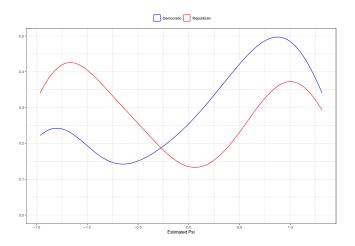


Figure 4: Density plots of Wordfish scores by party.

Word positions plot (Fig. 5) shows the contribution of specific words to the estimated *Wordfish* scale (words with higher $|\beta_k|$) and their specific effects (ν_k). It appears that words related to security, mostly found in modern speeches, contribute mostly to documents with positive scores, that is recent addresses, even if their specific effects are relatively low.

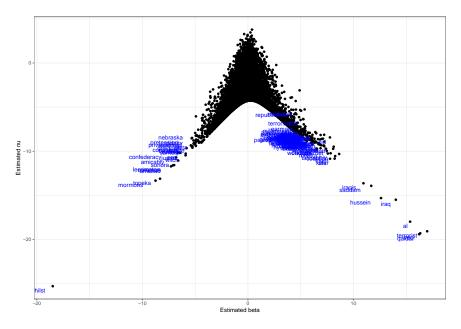


Figure 5: Estimated word positions from Wordfish.

In the second stage, supervised LDA was run through Expected Maximization algorithm (50 steps expectation and 20 steps maximization), with $\alpha = 1$ (Dirichlet hyperparameter for topic proportions), $\eta = 0.1$ (Dirichlet hyperparameter for topic multinomials) and an L2 regularization scheme to learn topic scores with a shrinkage parameter $\lambda = 0.01$. This setting was tested against a plain LDA with as well as a dynamic topic model by keeping the same hyperparameter setting used for sLDA ($\alpha = 1$ and $\eta = 0.1$).

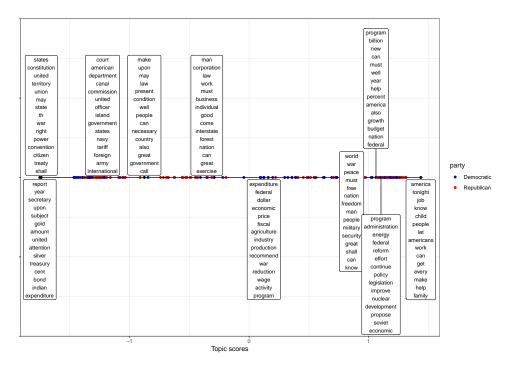


Figure 6: Topic scores learned via Topic Scaling (10 topics).

Figures 6 and 7 show top 10 words in each learned *Topic Scaling* model with 10 and 15 topics respectively and confirms the existence of nested structures when increasing the number of topics. Model with 15 topics seems to be the winning

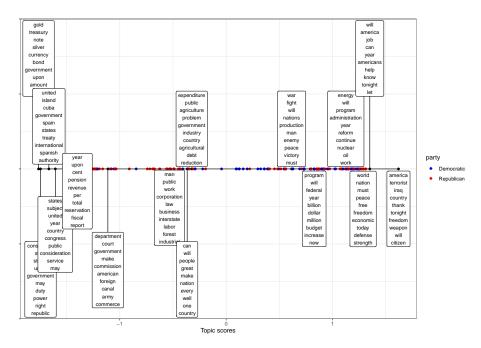


Figure 7: Topic scores learned via Topic Scaling (15 topics).

solution as it maximizes the Rényi entropy (Table 1), while other metrics (R^2 and log-likelihood) were not found to be informative with increasing number of topics.

Documents with negative scores are likely to belong to the second half of the ninetieth century and the first three decades of the twentieth century, where topics are related to both domestic and international environments with an emphasis on government affairs (regulation and administration), while topics with positive scores are linked to modern addresses, focusing on economic and security issues. These two distinct windows differentiate topics and are separated by the period where addresses occurred in 1930s, in-line with Fig. 4 which indicates two intertwined regimes in document scores.

Recent addresses favor economic welfare, government affairs and security and international environment, corresponding to the 4 topics in the left of the scale (Fig. 6) which seem to be party-related topics (Savoy, 2015a). Increasing the number of topics to 15 (Fig. 7) reveals further sub-topics that provide a better area-specific understanding as for terrorism, foreign policy, internal affairs and labor. A few number of topics will cluster the topic content so that topic interpretation cannot be easily given, while increasing the topics unveil clearer policy fields of the addresses that help distinguishing similarities in the addresses within a moderate time frame.

As a matter of comparison, results of a plain LDA with 15 topics (Table 3) and a dynamic topic model with 3 perdecade topics (Table 4) do not yield relevant structures, compared to our method. A clear dominance of frequent words used in the rhetoric (as for *government*, *will*, *administration*, *Congress*) is seen in almost all topics, reducing the model's informative content.

The *scale-effect*, referring to the use of *Wordfish* scores, helps distinguishing topics by periods where documents present certain similarities in the distribution of word frequencies. One could interpret the learned topics as being the most dominant probability distribution of words over a specific time frame, where addresses exhibit similar word usage.

Finally, *Topic Scaling* displays interesting findings in terms of topics' contribution. Two topics (Topics 5 and 6) are forming the building blocks of modern addresses and are seen as dominant topics in recent speeches (Fig. 8 and 9), dealing family, economic condition and foreign affairs.

4 Conclusion

We present a novelty in text mining, suited to study sequential corpora and outperforming other topic models in terms of interpretation and parametrization. *Topic Scaling* could be seen as a dual algorithm: a supervised scaling method where topics are scaled on the same ideological dimension of documents, and a robust alternative to other sequential topic models where the estimated document scores serve as an ordered variable to retrieve topics rather than a learning

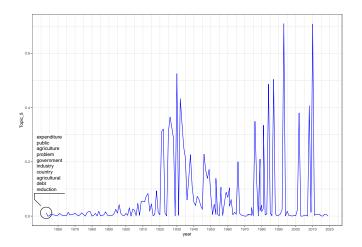


Figure 8: Evolution of *Topic 5* proportions in SOTU speeches (*Topic Scaling*).

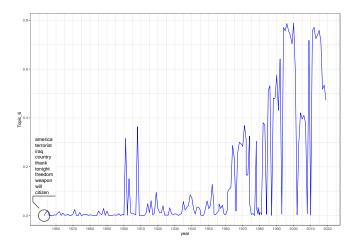


Figure 9: Evolution of Topic 6 proportions in SOTU speeches (Topic Scaling).

Number of Topics	R^2	Log-Likelihood	Rényi entropy	Number of Topics	R^2	Log-Likelihood	Rényi entropy
4	0.9963	236.5854	-3.7986	15	0.9976	287.9229	-3.3353
5	0.9946	207.1414	-3.6783	16	0.9975	276.7568	-3.4440
6	0.9964	246.9864	-3.6557	17	0.9969	261.3767	-3.3559
7	0.9962	240.2083	-3.6772	18	0.9978	281.0514	-3.3979
8	0.9957	228.3746	-3.5676	19	0.9980	293.1175	-3.4628
9	0.9963	235.5375	-3.5626	20	0.9981	298.9496	-3.5025
10	0.9963	245.5822	-3.3909	21	0.9978	295.9086	-3.5367
11	0.9977	273.5398	-3.4583	22	0.9976	272.1873	-3.5247
12	0.9968	255.8592	-3.4838	23	0.9980	285.0266	-3.6266
13	0.9976	279.4950	-3.3901	24	0.9981	301.2945	-3.5919
14	0.9967	245.8567	-3.4175	25	0.9977	293.4041	-3.6431

Table 1: Results of *Topic Scaling* metrics, per different number of topics.

process requiring a time frame. Under regularization schemes and entropy-related metrics, increasing the number of topics helps maximizing the information gain and uncovering nested structures that render information about potential embedded subtopics, thus, unveiling topics that signal important changes in the evolution of the corpus. Applied to study the party duality democratic-republican in the State Of The Union addresses, this method confirms the existence of two distinct periods correlated with the prevailing topics throughout the modern history of the Unites States, with a clear dominance of foreign affairs and business discourse in post-war addresses, while recent addresses seem to prioritize security and the economic status. Results confirm previous findings about the rhetoric as for vocabulary-rich, varying modern speeches and party-related subject preferences expressed in earlier addresses.

Topic	Top 10 Words
1	energy,will,program,administration,year,reform,continue,nuclear,oil,work
2	united, island, cuba, government, spain, states, treaty, international, spanish, authority
3	program,will,federal,year,billion,dollar,million,budget,increase,new
4	america, terrorist, iraq, country, thank, tonight, freedom, weapon, will, citizen
5	expenditure, public, a griculture, problem, government, industry, country, a gricultural, debt, reduction
6	will,america,job,can,year,americans,help,know,tonight,let
7	man, public, work, corporation, law, business, interstate, labor, forest, industrial
8	department,court,government,make,commission,american,foreign,canal,army,commerce
9	war,fight,will,nations,production,man,enemy,peace,victory,must
10	states, subject, united, year, country, congress, public, consideration, service, may
11	constitution, state, states, union, government, may, duty, power, right, republic
12	can,will,people,great,make,nation,every,well,one,country
13	world,nation,must,peace,free,freedom,economic,today,defense,strength
14	year,upon,cent,pension,revenue,per,total,reservation,fiscal,report
15	gold,treasury,note,silver,currency,bond,government,upon,amount,duty

Table 2: Top 10 words from the estimated *Topic Scaling* with 15 topics.

T '	
Topic	Top 10 Words
1	will, america, must, world, nation, can, year, people, help, freedom
2	will, war, world, nation, can, must, people, great, man, peace
3	will, program, year, must, government, can, nation, congress, federal, new
4	government, will, year, make, war, congress, country, can, federal, public
5	man, law, will, government, make, can, great, nation, people, work
6	will, year, program, congress, federal, administration, new, increase, continue, energy
7	states, united, government, congress, year, may, will, country, upon, make
8	will, upon, make, year, law, people, government, country, public, great
9	government, states, united, year, will, make, upon, congress, american, may
10	states, government, united, state, may, congress, will, power, constitution, upon
11	will, year, must, work, people, can, child, america, new, make
12	will, year, can, america, people, new, american, great, congress, nation
13	government, make, will, states, united, congress, department, american, year, law
14	government, upon, condition, may, present, year, law, make, gold, time
15	will, year, can, job, make, work, america, people, new, american

Table 3: Top 10 words from an estimated plain LDA with 15 topics.

Decade	1853-1859			1860-1869		1870-1879			1880-1889			1890-1899			
Topics	1	2	3	1	2	3	1	2	3	1	2	3	1	2	3
	states	constitution	people	states	constitution	people	states	government	people	states	government	people	government	government	people
	government	would	great	states	would	great									
	united	government	nation	united	government	nation	united	people	nation	united	people	nation	united	people	nation
	congress	states	would	congress	states	would	congress	constitution	peace	congress	states	world	congress	public	world
	would	people	peace	would	people	peace	would	states	world	would	public	peace	would	states	peace
	country	country	world	country	country	world	country	country	would	country	country	every	great	country	every
	public	congress	every	public	congress	every	public	public	every	public	congress	would	country	congress	would
	great	public	power	great	public	power	great	congress	government	great	constitution	government	general	present	government
	people	power	government	people	power	government	people	power	nations	people	present	nations	service	national	nations
	citizens	state	nations	citizens	state	nations	general	present	power	general	power	power	people	business	national

Decade	ade 1900-1909				1910-1919			1920-1929			1930-1939			1940-1949		
Topics	1	2	3	1	2	3	1	2	3	1	2	3	1	2	3	
	government	government	people	government	government	people	government	government	world	government	government	world	government	government	world	
	states	would	great	states	would	world	states	congress	people	states	congress	people	congress	federal	people	
	united	public	nation	united	public	nation	congress	would	nation	congress	federal	nation	states	congress	nation	
	congress	congress	world	congress	congress	great	united	public	great	united	public	peace	united	program	peace	
	would	people	peace	would	country	peace	would	federal	peace	would	would	nations	would	public	nations	
	great	country	every	american	states	every	american	national	nations	country	national	great	country	legislation	governmen	
	american	states	would	great	people	government	great	country	government	american	legislation	government	great	national	congress	
	service	national	government	country	national	would	country	states	would	great	states	congress	service	would	great	
	country	business	nations	service	business	nations	service	people	every	service	country	national	american	states	national	
	general	present	national	department	federal	national	department	legislation	national	department	program	would	department	administration	economic	

Decade	1950-1959				1960-1969			1970-1979		1980-1989			
Topics	1	2	3	1	2	3	1	2	3	1	2	3	
	government	federal	world	government	federal	world	congress	federal	world	congress	administration	world	
	congress	government	people	congress	program	people	government	administration	people	government	federal	people	
	states	congress	nation	states	government	congress	states	program	congress	states	program	congress	
	united	program	nations	united	congress	nation	united	congress	years	energy	congress	years	
	would	legislation	peace	would	administration	years	energy	legislation	nation	united	legislation	america	
	country	administration	congress	energy	legislation	government	administration	government	government	administration	development	american	
	service	public	government	administration	development	peace	would	development	america	would	government	governmen	
	great	national	years	country	national	nations	legislation	policy	american	legislation	policy	nation	
	american	development	economic	legislation	policy	economic	foreign	national	peace	foreign	national	programs	
	department	would	great	service	public	american	country	states	economic	country	assistance	economic	

Decade		1990-1999			2000-2009		2010-2019			
Topics	1	2	3	1	2	3	1	2	3	
	congress	administration	people	congress	administration	america	congress	administration	america	
	government	federal	america	government	federal	people	government	federal	people	
	states	program	world	states	program	american	states	program	american	
	energy	congress	years	energy	congress	years	energy	legislation	years	
	united	legislation	congress	united	legislation	world	united	congress	world	
	administration	development	american	administration	development	congress	administration	development	americans	
	would	government	government	would	government	americans	would	government	congress	
	legislation	policy	nation	legislation	policy	every	american	policy	every	
	american	national	americans	american	national	government	legislation	national	country	
	country	assistance	every	country	states	nation	country	states	tonight	

Table 4: Top 10 words from an estimated Dynamic Topic Model (per decade) with 3 topics.

References

- K. Benoit, K. Watanabe, H. Wang, P. Nulty, A. Obeng, S. Müller, and A. Matsuo. quanteda: An r package for the quantitative analysis of textual data. *Journal of Open Source Software*, 3(30):774, 2018.
- D. M. Blei and J. D. Lafferty. Dynamic topic models. In *Proceedings of the 23rd International Conference on Machine Learning*, ICML '06, page 113–120, New York, NY, USA, 2006. Association for Computing Machinery. ISBN 1595933832.
- D. M. Blei, M. I. Jordan, T. L. Griffiths, and J. B. Tenenbaum. Hierarchical topic models and the nested chinese restaurant process. In *Proceedings of the 16th International Conference on Neural Information Processing Systems*, NIPS'03, page 17–24, Cambridge, MA, USA, 2003a. MIT Press.
- D. M. Blei, A. Y. Ng, and M. I. Jordan. Latent dirichlet allocation. J. Mach. Learn. Res., 3(null):993–1022, Mar. 2003b. ISSN 1532-4435.
- J. Boyd-Graber and P. Resnik. Holistic sentiment analysis across languages: Multilingual supervised latent dirichlet allocation. In *Proceedings of the 2010 Conference on Empirical Methods in Natural Language Processing*, EMNLP '10, page 45–55, USA, 2010. Association for Computational Linguistics.
- J. Boyd-Graber, D. Mimno, and D. Newman. Care and feeding of topic models: Problems, diagnostics, and improvements. In *Handbook of Mixed Membership Models and Their Applications*, CRC Handbooks of Modern Statistical Methods. 2014.
- W. S. Cleveland and C. Loader. Smoothing by local regression: Principles and methods. In W. Härdle and M. G. Schimek, editors, *Statistical Theory and Computational Aspects of Smoothing*, pages 10–49, Heidelberg, 1996. Physica-Verlag HD. ISBN 978-3-642-48425-4.
- J. Cummins. State of the union addresses and presidential position taking: Do presidents back their rhetoric in the legislative arena? *The Social Science Journal*, 45(3):365 381, 2008. ISSN 0362-3319.
- M. J. Denny and A. Spirling. Text preprocessing for unsupervised learning: Why it matters, when it misleads, and what to do about it. *Political Analysis*, 26(2):168–189, 2018.
- N. D. Goet. Measuring polarization with text analysis: Evidence from the uk house of commons, 1811–2015. *Political Analysis*, 27(4):518–539, 2019.
- D. Greene and J. P. Cross. Exploring the political agenda of the european parliament using a dynamic topic modeling approach. *Political Analysis*, 25(1):77–94, 2017.
- J. Grimmer and B. M. Stewart. Text as data: The promise and pitfalls of automatic content analysis methods for political texts. *Political Analysis*, 21(3):267–297, 2013.
- M. Honnibal, I. Montani, S. V. Landeghem, and A. Boyd. spaCy: Industrial-strength Natural Language Processing in Python, 2020.
- S. Koltcov, V. Ignatenko, Z. Boukhers, and S. Staab. Analyzing the influence of hyper-parameters and regularizers of topic modeling in terms of renyi entropy. *Entropy*, 22(4):394, Mar 2020. ISSN 1099-4300.
- B. E. Lauderdale and A. Herzog. Measuring political positions from legislative speech. *Political Analysis*, 24(3): 374–394, 2016.
- M. Laver, K. Benoit, and J. Garry. Extracting policy positions from political texts using words as data. *American Political Science Review*, 97(2):311–331, May 2003. ISSN 0003-0554.
- L. Lei and J. Wen. Is dependency distance experiencing a process of minimization? a diachronic study based on the state of the union addresses. *Lingua*, 239:102762, 2020. ISSN 0024-3841.
- W. Li and A. McCallum. Pachinko allocation: Dag-structured mixture models of topic correlations. In *Proceedings of the 23rd International Conference on Machine Learning*, ICML '06, page 577–584, New York, NY, USA, 2006. Association for Computing Machinery. ISBN 1595933832.

- B. Lu, M. Ott, C. Cardie, and B. K. Tsou. Multi-aspect sentiment analysis with topic models. In *Proceedings of the* 2011 IEEE 11th International Conference on Data Mining Workshops, ICDMW '11, page 81–88, USA, 2011. IEEE Computer Society. ISBN 9780769544090.
- J. D. McAuliffe and D. M. Blei. Supervised topic models. In J. C. Platt, D. Koller, Y. Singer, and S. T. Roweis, editors, *Advances in Neural Information Processing Systems 20*, pages 121–128. Curran Associates, Inc., 2008.
- A. McCallum and K. Nigam. A comparison of event models for naive bayes text classification. In *IN AAAI-98* Workshop On Learning For Text Categorization, pages 41–48. AAAI Press, 1998.
- J. R. Petrocik, W. L. Benoit, and G. J. Hansen. Issue ownership and presidential campaigning, 1952–2000. *Political Science Quarterly*, 118(4):599–626, 2003.
- M. E. Roberts, B. M. Stewart, D. Tingley, C. Lucas, J. Leder-Luis, S. K. Gadarian, B. Albertson, and D. G. Rand. Structural topic models for open-ended survey responses. *American Journal of Political Science*, 58(4):1064–1082, 2014.
- M. E. Roberts, B. M. Stewart, and E. M. Airoldi. A model of text for experimentation in the social sciences. *Journal of the American Statistical Association*, 111(515):988–1003, 2016.
- J. Savoy. Text clustering: An application with the state of the union addresses. *Journal of the Association for Information Science and Technology*, 66(8):1645–1654, 2015a.
- J. Savoy. Vocabulary growth study: An example with the state of the union addresses. *Journal of Quantitative Linguistics*, 22(4):289–310, 2015b.
- J. Savoy. Text representation strategies: An example with the state of the union addresses. *Journal of the Association for Information Science and Technology*, 67(8):1858–1870, 2016.
- C. Shogan. The president's state of the union address: Tradition, function, and policy implications. pages 5–5700, 2016.
- J. B. Slapin and S.-O. Proksch. A scaling model for estimating time-series party positions from texts. *American Journal of Political Science*, 52(3):705–722, 2008.
- R. L. Teten. Evolution of the modern rhetorical presidency: Presidential presentation and development of the state of the union address. *Presidential Studies Quarterly*, 33(2):333–346, 2003.
- C. Wang, J. Paisley, and D. Blei. Online variational inference for the hierarchical dirichlet process. In G. Gordon, D. Dunson, and M. Dudík, editors, *Proceedings of the Fourteenth International Conference on Artificial Intelligence* and Statistics, volume 15 of *Proceedings of Machine Learning Research*, pages 752–760, Fort Lauderdale, FL, USA, 11–13 Apr 2011. JMLR Workshop and Conference Proceedings.