Permutation-Invariant Subgraph Discovery

Raghvendra Mall, Shameem A. Puthiya Parambath, Ting Yu, Sanjay Chawla Qatar Computing Research Institute, Hamad Bin Khalifa University, Doha, Qatar and Han Yufei INRIA

Abstract

We introduce Permutation and Structured Perturbation Inference (PSPI), a new problem formulation which abstracts many graph matching tasks that arise in systems biology. PSPI can be viewed as a robust formulation of the permutation inference or graph matching, where the objective is to find a permutation between two graphs under the assumption that a set of edges may have undergone a perturbation due to an underlying cause. For example, suppose there are two gene regulatory networks X and Y from a diseased and normal tissue respectively. Then, the PSPI problem can be used to detect if there has been a structural change between the two networks which can serve as a signature of the disease. Besides the new problem formulation, we propose an ADMM algorithm (STEPD) to solve a relaxed version of the PSPI problem. An extensive case study on comparative gene regulatory networks (GRNs) is used to demonstrate that STEPD is able to accurately infer structured perturbations and thus provides a tool for computational biologists to identify novel prognostic signatures. A spectral analysis confirms that STEPD can recover small clique-like perturbations making it a useful tool for detecting permutation-invariant changes in graphs.

Introduction

Given two graphs X and Y defined on a common vertex set \mathcal{V} , can we *infer* a permutation matrix P and a perturbation matrix Z s.t. $Y \sim PXP' + Z$.

We refer to the above as the PSPI (Permutation and Structured Perturbation Inference) problem, which can be considered analogous to the famous robust principal component analysis problem introduced in (Candès et al. 2011), where the objective is to decompose a rectangular matrix L into a sum of a low rank matrix M and a structured sparse matrix S. However the PSPI problem is substantially harder due to the combinatorial nature of the search over permutation matrices. There are n! permutations on a graph of size n.

PSPI is a new problem and abstracts many practical tasks. While our primary motivation is from cancer research, PSPI can be applied in many network analysis scenarios. To understand the nature of cancer, scientists often compare the gene regulatory networks of healthy (\mathbf{X}) and diseased samples (\mathbf{Y}) (Mall et al. 2018). Studies have shown that regulatory networks undergo some amount of localized re-wirings as cancer progresses. Given two such regulatory networks, it is important to detect not only the correspondence between the nodes of the networks, but also structured localized perturbations (Zhang, Horvath et al. 2005; Wallace, Martin, and Ambs 2011; Mall et al. 2017). Even though gene networks are vertex annotated, genes are known to take over the functionality of other genes making a direct difference comparison between two networks often misleading. Thus, detecting perturbations in a graph without taking permutation into account is fundamentally a mis-identification problem.

Another example can be found in neurology research. X and Y represent two networks over the same set of neurons from healthy and diseased brain tissue respectively. It was shown in (Demarin et al. 2016) that neurons in the brain could "reorganize" after a traumatic event and take over its role allowing normal functioning of an individual. Usually, the combinations of genes and neurons that provide specific biological functions have relatively fixed combinatorial patterns, compared to random mutation. These combination patterns form structured cliques in the graphs. Matching the graphs of genes and neurons helps identify these structured and localized changes for downstream research.

Example: Consider the toy example given in Fig 1. There




Figure 1: The left plot shows the original random geometric graph \mathbf{X} and middle plot depicts the isomorphic adjacency matrix with random noise, permutation (first 50 nodes) and structured perturbation \mathbf{Y} . The perturbation corresponds to structured rewiring in \mathbf{X} . Our STEPD approach can correctly infer the perturbation matrix corresponding to $\hat{\mathbf{Z}}$.

is an adjacency matrix (\mathbf{X}) of a random geometric graph of 500 nodes (leftmost) and a permuted and perturbed version of it (\mathbf{Y}). The first 50 nodes in the isomorphic \mathbf{Y} are permuted w.r.t. \mathbf{X} and it additionally contains some random noise (in practice this happens due to noise in the acquisition process). The goal of PSPI is: Given the paired networks,

Copyright © 2021, Association for the Advancement of Artificial Intelligence (www.aaai.org). All rights reserved.

we infer the permutation matrix \mathbf{P} and the structured perturbation matrix \mathbf{Z} . The rightmost image in Fig 1 shows the inferred \mathbf{Z} which is referred as $\hat{\mathbf{Z}}$.

The problem of PSPI in paired networks is closely related to graph matching. In fact, the permutation inference corresponds exactly to the graph matching problem (Conte et al. 2004). In graph matching, one is interested in finding the correspondence (isomorphism) between the nodes of two graphs such that the graphs are 'structurally the same'. In practice, the observed graphs are subject to random noise due to many factors including the noise in the acquisition process and one is interested in approximate matching. In general, graph matching is a difficult combinatorial problem, and the complexity class of the corresponding decision problem is not yet known. It is worth noting that computer vision is another domain where graph matching is a popular topic (Cho, Lee, and Lee 2010; Dym, Maron, and Lipman 2017; Lê-Huu and Paragios 2017; Wang et al. 2018). They focus on recovering the node correspondences between object components of different scene scenarios. These works do not consider the impact of noise corruption (Cho, Lee, and Lee 2010; Dym, Maron, and Lipman 2017; Lê-Huu and Paragios 2017; Wang et al. 2018), or only assume the existence of random and sparse edge addition/deletion (Yan et al. 2015; Jia et al. 2016). In contrast, our study focuses on identifying and reconstructing structured perturbations implanted in graphs. The PSPI problem which we investigate here is significantly different and to the best our knowledge this is the first attempt to solve this problem.

Our major contributions are the following:

- 1. We introduce a new problem Permutation and Structure Perturbation Inference (PSPI), for inferring both permutations and structured perturbations in paired networks.
- We formulate PSPI as a non-linear integer program whose relaxation turns out to be a bi-convex program and propose an algorithm termed as STructurEd Perturbation and permutation Detection (STEPD) based on ADMM principles to solve the bi-convex program.
- We show STEPD performs better than several state-ofthe-art graph matching solutions on several simulated and benchmark Scale-Free and Erdos-Rènyi networks.
- 4. We demonstrate that STEPD method can identify biologically relevant structural differences between real-world networks of healthy and tumor patients.

Related Work

Most of the prior work related to the PSPI problem is confined to the permutation inference problem in graphs i.e. graph matching, which has been extensively studied within the computer vision and bioinformatics. Due to the combinatorial nature of the problem, exact methods based on full or partial enumeration do not scale well, and approximate algorithms are used in practice. We briefly discuss some of the approximation algorithms closely related to our work. A good review of this topic can be found in (Conte et al. 2004).

In (Umeyama 1988), one of the early work on graph matching, the authors proposed an algorithm based on spec-

tral decomposition of the adjacency matrices. The core idea lies in representing the nodes as the orthogonal eigenvectors of the adjacency matrices in the eigenspace, the vector space spanned by the eigenvectors. Then the problem of finding the optimal matching reduces to the problem of finding the permutation matrix. In (Umeyama 1988), authors proposed to find the permutation matrix by optimizing the euclidean distance between the rows of the absolute value orthogonal eigenvectors using techniques like the Hungarian method. In (Singh, Xu, and Berger 2007), the authors proposed the Iso-Rank algorithm, similar to PageRank, to find the maximum common subgraph between two protein networks by associating a topological similarity score to the nodes, and solving the eigenvalue problem using the power method.

One of the most commonly used techniques to solve the graph matching problem approximately, including this work, is based on the relaxation of a problem specific discrete objective function. The original combinatorial objective function is relaxed to a tractable optimization problem which can be efficiently solved. Often the element-wise ℓ_1 or ℓ_2 (Frobenius) norm of the matching error, defined as the number of the adjacency disagreements between the two graphs i.e. $\|\mathbf{PX} - \mathbf{YP}\|_{p}$, p > 0, is used as the objective function. In (Zaslavskiy, Bach, and Vert 2009), the authors proposed two algorithms based on convex-concave relaxations. The convex relaxation based algorithm called QCV is obtained by relaxing the Frobenius norm of the matching error to the convex set of double stochastic matrix. In the second PATH algorithm, a non-linear objective function is formed by linearly combining the convex relaxation term and a concave relaxation term. The final objective function is solved using the conditional gradient method. Recently, in (Fiori et al. 2013) an algorithm was proposed for multimodal graph matching (MGM) based on convex relaxation of the Frobenius norm of the matching error. A relaxed version of the problem was solved in (Vogelstein et al. 2015) using projected gradient descent and conditional gradient in the context of comparing brain images. Other graph matching methods include relaxation labeling, replicator equations and tree search etc. Interested readers are referred to the survey paper by (Conte et al. 2004) and the references therein. Our proposed algorithm differs from the above discussed approaches, as we are interested in inferring both structured perturbation and permutations in paired networks.

Another relevant topic is graph classification. Previous works (Przulj 2006; Shervashidze and M.Borgwardt 2006; Kashima, Tsuda, and Inokuchi 2003; Borgwardt and Kriegel 2005; Perozzi, Al-Rfou, and Skiena 2014; Yanardag and Vishwanathan. 2015; Grover and Leskovec 2016; Hamilton, Ying, and Leskovec 2017; Lee, Rossi, and Kong 2018; Kipf and Welling 2016) focused on deciding whether two graphs contain components, such as sub-graphs, of similar structures with random-walk based graph kernels or various neural network architectures. The output is a binary classification decision. By contrast, the PSPI problem focuses on more fine-grained information: it aims at recovering the clique based perturbation and permutation, rather than producing a binary classification output.

Problem Description

Given two graphs of size n, \mathcal{X} and \mathcal{Y} , we denote their adjacency matrices as X and Y respectively. We assume that the graphs are undirected with no self-loops and parallel edges. Mathematically, the graph matching problem can be stated as finding a permutation matrix P (bijection between nodes), such that the two graphs are 'edge preserving' isomorphic i.e. $\mathbf{Y} = \mathbf{P}\mathbf{X}\mathbf{P}'$. In practice, the observed graphs are subject to random noise and might not be perfectly isomorphic. Formally, we can write the problem as $\mathbf{Y} = \mathbf{P}\mathbf{X}\mathbf{P}' + \mathbf{E}$ where \mathbf{E} represents the random noise. In a more realistic settings, in graph matching one is interested in finding a permutation matrix which is 'edge preserving' in an 'optimal sense'. The optimality is usually defined in terms of the matching error which is defined as the number of adjacency disagreements between X and Y quantified using the Frobenius matrix norm. We use $\|\cdot\|$ to indicate matrix Frobenius norm. Thus the objective function becomes $\operatorname{argmin} \|\mathbf{Y} - \mathbf{P}\mathbf{X}\mathbf{P}'\|^2$ where \mathcal{P} is the set of all $\mathbf{P} \in \mathcal{P}$ permutation matrices. In general, the combinatorial nature of the permutation matrix search makes the problem NP. A

of the permutation matrix search makes the problem NP. A common strategy is to relax the \mathcal{P} to a compact set. The convex hull of the permutation matrix corresponds to the set of double stochastic matrix, also called Birkhoff polytope, and the original problem reduces to the relaxed problem $\underset{\mathbf{P}\in\mathcal{D}}{\operatorname{argmin}} \|\mathbf{Y} - \mathbf{P}\mathbf{X}\mathbf{P}'\|^2$ where \mathcal{D} is the Birkhoff polytope i.e. $\mathcal{D} = \{\mathbf{A} \in \Re^{n \times n}, \mathbf{A} \ge 0, \mathbf{A1} = \mathbf{1}, \mathbf{A}'\mathbf{1} = \mathbf{1}\}, \mathbf{1}$ being the *n*-dimensional vector of 1s.

As stated in the introduction, in many real world networks, in addition to the random noise represented by spurious edges, we have localized structured perturbations which indicates 're-wirings' or new activity in specific regions of the network. Given two graphs in the form of adjacency matrices X and Y, we aim to find the optimal matching between the graphs and infer only the localized structured perturbations. We propose a simple extension to the original graph matching problem, as $\mathbf{Y} = \mathbf{P}\mathbf{X}\mathbf{P}' + \mathbf{Z} + \mathbf{E}$. Here, \mathbf{Z} captures the localized structured perturbations and can be conceived as the adjacency matrix of a difference graph and hence symmetric. We limit ourselves to the case where the structured perturbation consists of only addition of new clusters of edges but not the removal. Hence, Z is a symmetric binary matrix. The binary restriction on Z makes the problem combinatorial in Z, hence we relax Z to the set of matrices such that entries are between [0, 1].

Optimization Framework

Following (Zaslavskiy, Bach, and Vert 2009; Fiori et al. 2013), we propose an optimization framework as problem solution. In case of \mathbf{P} , similar to (Fiori et al. 2013), we use an objective function which disregards the spurious mismatching edges and looks for group structure between \mathbf{PX} and \mathbf{YP} i.e. the objective function encourages that \mathbf{PX} and \mathbf{YP} to share the same active set except for spurious edges. We enforce a group regularization on \mathbf{Z} to capture any localized group structure present in \mathbf{Z} . We also assume that \mathbf{Z} is a very sparse matrix, as the perturbation occur at very specific

regions of the network. Thus, our objective function for Z takes into account the two aspects (*i*) perturbations are localized but structured and (*ii*) perturbation appears only at a small number of regions of the network.

Combining the different objectives, our final objective function becomes,

$$\underset{\mathbf{P}\in\mathcal{D},\mathbf{Z}}{\operatorname{argmin}} \sum_{i,j} \left\| (\boldsymbol{\alpha}_{ij},\boldsymbol{\beta}_{ij}) \right\|_{2} + \|\mathbf{P}\mathbf{X} + \mathbf{Z}\mathbf{P} - \mathbf{Y}\mathbf{P}\|^{2} + \nu \|\mathbf{Z}\|_{1}$$

$$+ \mu \sum_{i} \|\mathbf{Z}_{i}\|_{2} \text{ where } \boldsymbol{\alpha} = \mathbf{P}\mathbf{X}, \ \boldsymbol{\beta} = \mathbf{Y}\mathbf{P} \quad (1)$$

where ν and μ are regularization co-efficients.

The group lasso on the pair (α, β) encourages nonrandom group of edges to be active, in particular the minimizer of the objective function (1) with no perturbation is exactly $\mathbf{PX} = \mathbf{YP}$. The group lasso on \mathbf{Z} promotes only localized structured perturbation to be active and the ℓ_1 regularization on \mathbf{Z} encourages sparsity.

The optimization problem in Equation (1) is a bi-convex problem. The problem is convex in \mathbf{P} , keeping \mathbf{Z} constant and convex in \mathbf{Z} keeping \mathbf{P} constant. Since, in general bi-convex problems do not have closed-form solutions, iterative methods like alternating direction methods are used in practice. In the next section, we propose an algorithm to solve the optimization problem given in (1).

ADMM formulation

Alternating Direction Method of Multipliers is an iterative method to solve non-linear optimization problems in a Gauss-Seidel fashion (Boyd et al. 2011), and naturally fits in our optimization framework. Moreover, ADMM based algorithm is more appealing as the intermediate updates in ADMM scheme naturally lend to a parallel implementation. Here, we propose an ADMM based algorithm to solve (1).

Introducing auxiliary variables for $\mathbf{\breve{C}} = \mathbf{Z}$ the augmented Lagrangian for (1) becomes:

$$\begin{aligned} \underset{\mathbf{P}\in\mathcal{D},\mathbf{Z}}{\operatorname{argmin}} &\sum_{i,j} \left\| (\boldsymbol{\alpha}_{ij},\boldsymbol{\beta}_{ij}) \right\|_{2} + \frac{1}{2} \| \mathbf{P}\mathbf{X} - \mathbf{Y}\mathbf{P} + \mathbf{Z}\mathbf{P} \|_{2}^{2} + \nu \| \mathbf{C} \|_{1} \\ &+ \mu \sum_{i} \| \mathbf{C}_{i} \|_{2} + \frac{\rho}{2} \| \mathbf{C} - \mathbf{Z} + \mathbf{D} \|_{2}^{2} + \\ &\frac{\rho}{2} \| \boldsymbol{\alpha} - \mathbf{P}\mathbf{X} + \mathbf{U} \|^{2} + \frac{\rho}{2} \| \boldsymbol{\beta} - \mathbf{Y}\mathbf{P} + \mathbf{V} \|^{2} \end{aligned}$$

here \mathbf{U}, \mathbf{V} and \mathbf{D} are related to the Lagrange multiplier, and ρ is the penalization parameter.

In ADMM, we iteratively update each variable, keeping others constant, starting with primal variables α, β, C, P, Z and followed by the dual variables \mathbf{U}, \mathbf{V} and \mathbf{D} . The complete ADMM based algorithm is given in Algorithm 1. We now take a closer look at each of these update steps, and propose efficient methods to solve each of the sub-optimization problems, where the closed-form solution is not available. We refer to the numbering in Algorithm 1 when the sub-optimization problem at line 3 is a well studied group lasso problem, and in (Yuan and Lin 2006), authors propose a closed-form solution based on the soft-thresholding operator as given by $S(a, \rho) = \left[1 - \frac{\rho}{\|a\|_2}\right]_+ a$. In our settings, *a* corresponds to

Algorithm 1: ADMM Based Algorithm

```
Input : Adjacency matrix \mathbf{X} for \mathbf{G}_1 and \mathbf{Y} for \mathbf{G}_2, penalty
                                                     parameter \rho
   1 Initialize \alpha = 0, \beta = 0, \gamma = 0, \mathbf{Z} = 0, \mathbf{P} = \frac{1}{n}\mathbf{1}'\mathbf{1}, \mathbf{U} =
             0, \mathbf{V} = 0, \mathbf{W} = 0;
  2 repeat
                                  (\boldsymbol{\alpha}, \boldsymbol{\beta}) = \operatorname{argmin}_{\boldsymbol{\alpha}, \boldsymbol{\beta}} \sum_{i,j} \left\| (\boldsymbol{\alpha}_{ij}, \boldsymbol{\beta}_{ij} \right\|_2 + 
  3
                              \begin{aligned} \begin{pmatrix} (\mathbf{u}, \boldsymbol{\beta}) &= \operatorname{argmin}_{\boldsymbol{\alpha}, \boldsymbol{\beta}} \ \sum_{i,j} \| (\mathbf{u}_{ij}, \boldsymbol{\beta}_{ij}) \|_{2}^{2} + \\ & \frac{\rho}{2} \| \boldsymbol{\alpha} - \mathbf{P} \mathbf{X} + \mathbf{U} \|_{2}^{2} + \frac{\rho}{2} \| \boldsymbol{\beta} - \mathbf{Y} \mathbf{P} + \mathbf{V} \|_{2}^{2}; \\ \mathbf{C} &= \operatorname{argmin}_{\mathbf{C}} \nu \| \mathbf{C} \|_{1} + \mu \sum_{i} \| \mathbf{C}_{i} \|_{2}^{2} + \frac{\rho}{2} \| \mathbf{C} - \mathbf{Z} + \mathbf{D} \|_{2}^{2}; \\ \mathbf{P} &= \operatorname{argmin}_{\mathbf{P} \in \mathcal{D}} \frac{1}{2} \| \mathbf{P} \mathbf{X} + \mathbf{Z} \mathbf{P} - \mathbf{Y} \mathbf{P} \|_{2}^{2} + \\ & \frac{\rho}{2} \| \boldsymbol{\alpha} - \mathbf{P} \mathbf{X} + \mathbf{U} \|_{2}^{2} + \frac{\rho}{2} \| \boldsymbol{\beta} - \mathbf{Y} \mathbf{P} + \mathbf{V} \|_{2}^{2}; \\ \mathbf{Z} &= \operatorname{argmin}_{\mathbf{Z}} \frac{1}{2} \| \mathbf{P} \mathbf{X} + \mathbf{Z} \mathbf{P} - \mathbf{Y} \mathbf{P} \|_{2}^{2} + \frac{\rho}{2} \| \mathbf{C} - \mathbf{Z} + \mathbf{D} \|_{2}^{2}; \\ \mathbf{U} &= \mathbf{U} + \alpha \quad \mathbf{P} \mathbf{X}; \end{aligned}
  4
  5
  6
                                  \mathbf{U}=\mathbf{U}+\boldsymbol{\alpha}-\mathbf{P}\mathbf{X};
  7
                                  \mathbf{V} = \mathbf{V} + \boldsymbol{\beta} - \mathbf{Y}\mathbf{P};
  8
                                 \mathbf{D} = \mathbf{D} + \mathbf{C} - \mathbf{Z};
            until stopping criterion is not satisfied;
10
             Output: P.Z
```

the 2-dimensional vector of individual elements of **PX** and **YP**. Similarly, the solution for the subproblem at line 4 can be expressed in a closed-form solution. Similar to the problem at line 3, this problem is a group lasso with an additional lasso term on the variable matrix. As shown in (Ming et al. 2014), the problem can be independently solved for each column (or for each row due to symmetrization) of **C**, and the closed-form solution can be written in terms of the soft-thresholding operator as: $S(a, \mu, \nu) = \left[\frac{\|a\|_2 - \mu}{\nu \|a\|_2}\right]_+ a$. Here *a* represents the column vector of **C**.

Solving for P The subproblem at line 5 is a constrained convex optimization problem, where the domain is constrained to be in the set of double stochastic matrix (Birkhoff polytope). Unfortunately, no closed-form solution exists for this problem. Due to the high computation cost of interiorpoint methods, in practice first-order methods are preferred to solve such problems. The projected gradient descent algorithm (Luenberger and Ye 2015) is a popular technique due to its guaranteed linear convergence rate. But the projection of P to the set of double stochastic matrix does not have a closed-form solution either. Hence employing gradient based methods will not be computationally efficient. To solve for **P**, we use linearized version of the alternating direction method (ADM), recently proposed in (Lin, Liu, and Su 2011). Linearized ADM approach is extremely useful for solving ADMM subproblems where a closed-form solution does not exist. Interestingly, linearization makes the auxiliary variables unnecessary, and hence there is no need to update them. Moreover, Linearized ADM converges faster than the traditional ADMM procedure (Lin, Liu, and Su 2011).

Linear ADM is a first order method, where we augment the first order Taylor approximation of the objective function with the proximal operator. Its primary advantage is that if the objective function is quadratic, the augmented objective takes a simple projection on the domain constraint (Din our case), thus avoiding the iterative gradient updates. We now give the update formula for **P**, by analyzing the three terms appearing in the optimization problem at line 5 independently. By introducing auxiliary variables σ and ω , for **PX** and **YP**, the proximal augmented first order Taylor approximation at iteration j+1 of ADMM procedure becomes,

$$\mathbf{P}_{j+1} = \operatorname*{argmin}_{\mathbf{P}\in\mathcal{D}} \frac{1}{2} \|\boldsymbol{\sigma} - \boldsymbol{\omega} + \mathbf{Z}\mathbf{P}_j\|^2 + \langle (\boldsymbol{\sigma} - \boldsymbol{\omega} + \mathbf{Z}\mathbf{P}_j),$$
$$\mathbf{P} - \mathbf{P}_j \rangle + \frac{\eta}{2} \|\mathbf{P} - \mathbf{P}_j\|^2$$

where \langle , \rangle is the Frobenius inner product defined as $\langle \mathbf{A}, \mathbf{B} \rangle = \text{Tr}(\mathbf{B}'\mathbf{A})$, and η is the adaptive penalty parameter. Now, the above equation can be equivalently re-written as (disregarding the constant terms)

$$\mathbf{P}_{j+1} = \operatorname*{argmin}_{\mathbf{P}\in\mathcal{D}} \frac{1}{2} \|\mathbf{P} - \left(\mathbf{P}_j + \tau \mathbf{Z}'(\mathbf{M} - \mathbf{Z}\mathbf{P})\right)\|^2 \quad (2)$$

where $\mathbf{M} = \boldsymbol{\omega} - \boldsymbol{\sigma}$. Note that we do not introduce any Lagrangian multipliers corresponding to the auxiliary variables $\boldsymbol{\omega}$ and $\boldsymbol{\sigma}$. By initializing $\boldsymbol{\omega}$ to $\boldsymbol{\alpha}$ and $\boldsymbol{\sigma}$ to $\boldsymbol{\beta}$, the Lagrangian variables U and V stand as the Lagrangian variables for $\boldsymbol{\omega}$ and $\boldsymbol{\sigma}$ as well. In a similar fashion, the second and third terms in the line 5 can be equivalently re-written as:

$$\mathbf{P}_{j+1} = \operatorname*{argmin}_{\mathbf{P}\in\mathcal{D}} \frac{1}{2} \|\mathbf{P} - (\mathbf{P}_j + \tau(\mathbf{N} - \mathbf{P}\mathbf{X})\mathbf{X}')\|^2 \quad (3)$$

where $N = \alpha + U$, and

$$\mathbf{P}_{j+1} = \operatorname*{argmin}_{\mathbf{P}\in\mathcal{D}} \frac{1}{2} \|\mathbf{P} - \left(\mathbf{P}_j + \tau \mathbf{Y}'(\mathbf{O} - \mathbf{Y}\mathbf{P})\right)\|^2 \quad (4)$$

where $\mathbf{O} = \boldsymbol{\beta} + \mathbf{V}$

Now, combining Equations (2),(3),(4), our final optimization problem for **P** becomes,

$$\mathbf{P}_{j+1} = \underset{\mathbf{P}\in\mathcal{D}}{\operatorname{argmin}} \frac{1}{2} \left\| \mathbf{P} - \frac{\left(\mathbf{A} + \mathbf{B} + \mathbf{C} \right)}{3} \right\|^2 \tag{5}$$

where $\mathbf{A} = \mathbf{P}_j + \tau \mathbf{Z}'(\mathbf{M} - \mathbf{Z}\mathbf{P}), \mathbf{B} = \mathbf{P}_j + \tau (\mathbf{N} - \mathbf{P}\mathbf{X})\mathbf{X}'$ and $\mathbf{C} = \mathbf{P}_j + \tau \mathbf{Y}'(\mathbf{O} - \mathbf{Y}\mathbf{P}).$

Equation (5) corresponds exactly to the euclidean projection of the matrix $(\mathbf{A}+\mathbf{B}+\mathbf{C})/3$ onto the set of double stochastic matrix. The problem of projecting a matrix onto the Birkhoff polytope is a well studied problem, and there exists very simple and efficient algorithm as shown in (Sinkhorn and Knopp 1967). The algorithm proceeds by alternately normalizing rows and columns of the given non-negative matrix. In fact, it is established that Sinkhorn projection algorithm returns a double stochastic matrix which is optimal according to KL-divergence i.e. the double stochastic matrix has the lowest KL-divergence distance rather than euclidean distance. A recent paper (Wang, Li, and Konig 2010) proposed a projection algorithm which returns a projection which is optimal with respect to the euclidean projection. We use the algorithm proposed in (Wang, Li, and Konig 2010) to project **P** onto the Birkhoff polytope.

Solving for Z The subproblem at line 6 corresponding to **Z** is also a constrained optimization problem. Unlike for **P**, here we can find a simple closed-form solution for the projection. The problem is to find the closest projection of a given matrix **Z** to the set of the matrices \mathcal{F} . The set of matrices \mathcal{F} is defined as the set of all matrices whose entries lie in the interval [0,1]. The problem can be written as

 $\mathbf{Z}^* = \arg\min_{\mathbf{A}\in\mathcal{F}} ||\mathbf{A} - \mathbf{Z}||^2$. This is a convex problem, where the objective becomes $||\mathbf{A} - \mathbf{Z}||^2 = \sum_{i,j} (\mathbf{A}_{ij} - \mathbf{Z}_{ij})^2$ and thus, it is enough to find solutions for \mathbf{A}_{ij} individually.

$$\mathbf{A}_{ij} = \begin{cases} \mathbf{Z}_{ij}, & \text{if } 0 < \mathbf{Z}_{ij} < 1\\ 0, & \text{if } -\infty < \mathbf{Z}_{ij} < 0\\ 1, & \text{if } 1 < \mathbf{Z}_{ij} < \infty \end{cases}$$
(6)

We solve for \mathbf{Z} using the projected gradient descent method. The gradient of \mathbf{Z} at the point \mathbf{Z}_j can be estimated as,

$$\nabla \mathbf{Z}|_{\mathbf{Z}_j} = 0.5 * (\mathbf{Z}_j * \mathbf{P} - (\boldsymbol{\beta} - \boldsymbol{\alpha}))\mathbf{P}' + \nu(\mathbf{Z}_j - \mathbf{D} - \mathbf{C})$$

At the end of each gradient descent step, we project the result to the set of all matrices whose entries lie in the interval [0,1], using the projection rule defined in Equation 6. We project the resulting \mathbf{Z}^* to the set of symmetric matrix having minimum euclidean distance by using $\Pi(\mathbf{Z}^*) = \frac{\mathbf{Z}^* + \mathbf{Z}^{*'}}{2}$.

Experiments & Analysis

We evaluate the performance of our algorithm on several synthetic and real world datasets. The objective of our experiments is three-fold: 1) including the structured perturbation helps reducing the adjacency mismatches thus obtaining lower matching error; 2) one can infer the structured perturbations with high precision and recall in simulated networks where the true \mathbf{Z} is known; and 3) evaluate the structured perturbations as significant clusters i.e. block-diagonals in a node-cluster membership based re-ordered $\hat{\mathbf{Z}}$ using the unsupervised F-measure defined as the harmonic mean of entropy and balance (Mall, Langone, and Suykens 2013).

The probability for cluster *i* is defined as: $p_i = |C_i|/n$, where C_i represents the nodes in $\hat{\mathbf{Z}}$ belonging to structured perturbation cluster *i*. Entropy is defined as: $E = \sum_{i=1}^{k} p_i \log(p_i)$, which ranges from 0, when all the *n* nodes are part of an inferred structured perturbation, to a maximum of $\log(n)$, when each individual node is a structured perturbation cluster. Normalized entropy is defined as: $NE = E/\log(n)$ to make its range [0, 1]. Similarly, balance is defined as: $B = (\sum_{i=1}^{k} \frac{|C_i|}{\max(|C_1|, |C_2|, \dots, |C_k|)})/k$. Balance values are high when a few large clusters are identified as structured perturbation in the inferred $\hat{\mathbf{Z}}$. Thus, there exist a trade-off between *E* and *B*. Our goal is to identify the *k* that yields the optimal unsupervised F-measure. This gives a good way to measure the performance on real paired networks where true \mathbf{Z} is unknown. Further details about using F-measure can be found in (Mall, Langone, and Suykens 2013).

In the first set of experiments, following (Fiori et al. 2013), we compare the matching error against state-of-theart graph matching algorithms on different synthetic graphs. We used the algorithm UNMY (Umeyama 1988), IsoRank (RANK) (Singh, Xu, and Berger 2007), PATH (Zaslavskiy, Bach, and Vert 2009) and multi-modal graph matching (MMG) (Fiori et al. 2013) as our baselines. Our proposed algorithm is denoted as STEPD. In STEPD, the regularization co-efficients (ν and μ) are selected from the range

Table 1: Synthetic Data Mean Matching Error

Graph	#noise	UMY	RANK	PATH	MMG	STEPD
SF (NP)	30	84.07	85.01	84.24	82.60	65.19
SF (NP)	50	84.85	85.78	82.33	82.64	66.22
SF (P)	30	84.34	85.51	84.08	81.72	60.29
SF (P)	50	85.05	85.58	77.71	82.42	60.34
ER (NP)	30	172.18	173.33	103.33	134.55	118.27
ER (NP)	50	172.49	173.24	83.31	125.14	103.54
ER (P)	30	172.19	173.29	75.13	121.99	114.39
ER (P)	50	170.96	172.54	83.80	122.25	114.81

 $\{2^{-5}, \dots, 1\}$ as multiple of 2 that resulted in the best matching error. It has been shown that ADMM works well without any tuning of the penalty parameter ρ , and a value of 1 works well in most settings (Boyd et al. 2011). The number of ADMM iteration is set to 150. The matching error for STEPD is defined as $\|\mathbf{PX} + \mathbf{ZP} - \mathbf{YP}\|$, as Z is not noise whereas in baselines it is defined as $\|\mathbf{PX} - \mathbf{YP}\|$.

Data

We experimented with 5 randomized Scale-Free (SF) graphs (with exponent α =1.5) and Erdos-Rènyi graphs (ER) (with parameter r=0.15) respectively and the reported results are the average over the 5 runs. For each experiment, the number of vertices (n) was set to 500, two structured perturbations (by adding edges to form cliques) were introduced in Y, one of 50 nodes while the other of 100 nodes. We also added an additional 30 or 50 random edges in Y as noise. We had 2 set of experiments: 1) the permutation matrix (\mathbf{P}) was set to an identity matrix (I) referred as 'NP' and 2) the first 50 nodes of X were permuted referred as 'P'. Table 1 shows a comprehensive comparison of STEPD with stateof-the-art graph matching algorithms w.r.t. matching error. Supplementary Figure 1 depicts the effect of STEPD model parameters ν and μ on precision, recall and F-score, when comparing the structured perturbations in the original Z with the inferred $\hat{\mathbf{Z}}$ for both SF and ER graphs.

Spectral Recovery Evaluation

We demonstrated the ability of STEPD to recover permuted planted cliques in the presence of bernoulli noise with Synthetic data. We generated Erodos-Reyni (ER) graph **X** of size 100 and probability 0.5. We then generated permuted graphs **P** where five nodes were randomly permuted and the others were kept fixed. We then planted cliques of sizes varying as multiples of three up to a maximum clique of size 900. Furthermore, we added noisy random edges again, using an ER graph of size 100 and probability 0.1. Thus, the permuted and perturbed matrix was formed as $\mathbf{Y} = \mathbf{P}\mathbf{X}\mathbf{P}' + \mathbf{Z} + \mathbf{E}$. STEPD was given input **X** and **Y** and output two matrices $\hat{\mathbf{P}}$ and $\hat{\mathbf{Z}}$, the inferred permutation and the structured perturbation matrices. We then generated the matrix $\hat{\mathbf{Y}} = \hat{\mathbf{P}}\mathbf{X}\hat{\mathbf{P}'} + \hat{\mathbf{Z}}$ and computed the relative change in the maximum eigenvalues of $\hat{\mathbf{Y}}$ and **Y** defined as $\frac{\lambda_{max}(\hat{\mathbf{Y}}) - \lambda_{max}(\mathbf{Y})}{\lambda_{max}(\mathbf{Y})}$. The result of the relative change as a function of the planted clique size are

Table 2: Real Data Matching Error

Graph	UMY	RANK	PATH	MMG	STEPD
CEL	71.57	71.36	65.18	64.25	57.98
TCGA	124.97	122.70	141.89	113.50	109.82

shown in Figure 2. It is clear that as the size of the clique increases, the ability of STEPD to recover matrices which are spectrally equivalent to the original Y increases. Moreover, even for small planted cliques the relative error is small.

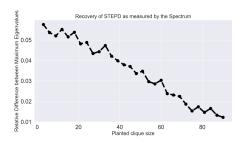


Figure 2: Relative difference between the maximum eigenvalues between Y and \hat{Y}

Real Data

We compare the matching errors of different algorithms on two real world data.

C. Elegans network An experiment was performed on the neuronal connectivity networks of two roundworms belong to the C. Elegans family (White et al. 1986). The nodes of the network are a common set of 202 neurons with different number of edges, 2870 and 3090 respectively. The adjacency matrices **X** and **Y** are shown in Figure 3.

As shown in (Fiori et al. 2013), we permuted the first 20 nodes of X to obtain X_p s.t. $Y = PX_pP' + Z$ and our goal is to infer both P and $\hat{Z} \sim Z$. Figure 3 shows a nodecluster membership based re-ordered version of Z to reflect the structured perturbations in Z as approximate block diagonals. The corresponding structured perturbations in the inferred \hat{Z} obtained by the proposed STEPD methodology is shown in Figure 3F. Table 2 compares the matching error of STEPD algorithm with several graph matching approaches. The STEPD algorithm has the least matching error.

Moreover, we perform our unsupervised F-measure based analysis to identify structured perturbations (i.e. clusters) in both Z and inferred \hat{Z} . The optimal k for which F-measure was maximum for Z was k = 4 with F-measure=0.33. Similarly, the optimal k for which F-measure was maximum for \hat{Z} was k = 4 with F-measure=0.35. This suggests that our STEPD algorithm correctly identifies the structured perturbation clusters in Z. To have a comprehensive analysis, we further compared the location of non-zero weight edges i.e. local structure of the perturbation clusters in Z and inferred \hat{Z} to attain a precision of 0.703 and recall of 0.626. **Glioma Cancer Data** We analyze the structures of two networks extracted from a glioma cancer dataset obtained from the Cancer Genome Atlas (TCGA)(Johnson, Li, and Rabinovic 2007). The two networks correspond to IDHmutant and IDH-wildtype subtypes of glioma and are labeled X and Y respectively. The networks includes 12, 985 genes comprising 457 transcription factors (TF) and 12, 895 target (T) genes, where TF \in T. The IDH-mutant network has 13, 683 (TF \rightarrow T) edges while IDH-wildtype network has 14, 158 (TF \rightarrow T) edges. Our goal is to identify subnetworks of TFs having a different regulatory program in these glioma subtypes.

Though there exists one-to-one mapping between the nodes in X and Y, details about the inferred permutation matrix and genes taking over role of other genes is provided in Supplementary. Here we focus on structured perturbation. Using the F-measure criterion (Mall, Langone, and Suykens 2013), we detected optimal k = 3 at F-measure=0.30 for Z. Similarly, we identified 3 structured perturbations in the \hat{Z} using STEPD method at F-measure=0.30 (for $\nu = 0.5, \mu = 0.5$). We attained a precision of 1.0 and recall of 0.952 when comparing the edges in the structured perturbations of Z and \hat{Z} . The largest cluster comprised of 286 genes (TFs), while the 2 smaller clusters consisted of 10 TFs each. We showcase the original sub-networks of the IDH-mutant and IDH-wildtype graphs corresponding to the TFs in each cluster in Figure 4. Additional caveats are provided in Supplementary.

To carry out a deeper biological analysis, we use the GO Onotology (GO terms) which comprises a repository of known functions and processes associated with genes. For example, each gene can be classified as participating in a Biological Process (BP), Cellular component (CC), Molecular Function (MF) or Pathways (PW). Each of these high level processes and functions consist of terms, for example, "defense response to virus" or "protein modification process." For each perturbation cluster, we identified the enriched or over-represented GO terms using ConsensusPathDB (Kamburov et al. 2012).

A detailed breakdown of the enriched GO terms for both the IDH-mutant (X) and IDH-wildtype (Y) case is provided in Supplementary. It was shown in (Ceccarelli, Barthel et al. 2016) that the main difference between IDH-mutant and IDH-wildtype gliomas is the characteristic hyper-methylation phenotype i.e. chromatin modification and histone acetylation. Furthermore, it was shown in (Frattini et al. 2018) that **PPAR** α is recruited for mitochondrial respiration leading to tumor oncogenesis in fusion gliomas. This is indicated by the over-represented biological components and pathways for IDH-mutant and IDH-wildtype case respectively for perturbation cluster C_2 . Details of the enriched biological components and pathways associated with perturbation clusters C_1 and C_2 are provided in the Supplementary. The STEPD approach is not only able to identify known but also detects potential novel enrichments which need further investigation.

Conclusion

In this paper, we introduced the problem of Permutation and Structured Perturbation Inference (PSPI), a combinatorial

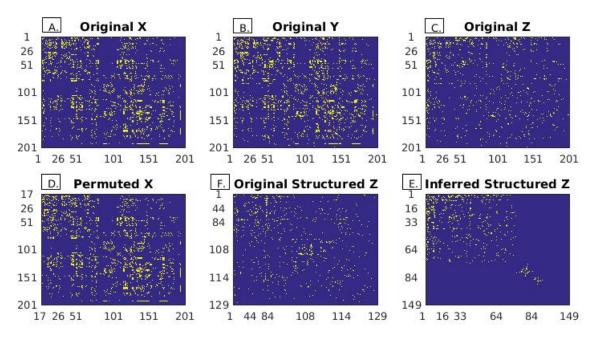



Figure 3: An example of two roundworm (C. Elegans) networks demonstrating the PSPI problem and solution. Each subplot shows the adjacency matrix of the respective graph. Here the 'yellow' color represents the non-zero edges in the adjacency matrix. STEPD identifies 4 structured perturbations as block diagonal components in the inferred $\hat{\mathbf{Z}}$ with a precision of 0.703 and recall of 0.626 w.r.t. the structured perturbations in the original \mathbf{Z} .



(a) Original sub-network of 286 TFs which are part of structured per- (b) Original sub-network of (c) Original sub-network of 10 turbation cluster C_1 . 10 TFs present in structured TFs present in structured perturperturbation cluster C_2 . bation cluster C_3 .

Figure 4: Original sub-networks in the IDH-mutant and IDH-wildtype graphs consisting of the edges belonging to the 3 perturbation clusters in $\hat{\mathbf{Z}}$ inferred by STEPD algorithm. Here 'green' edges represent edges present in both IDH-mutant and IDH-wildtype. The 'red' edges are from the IDH-mutant graph while 'blue' edges come from IDH-wildtype network. The 'white' circles represent the TFs and the peripheral nodes are the target (T) genes. In accordance with our goal of identification of difference in regulatory networks of IDH-mutant versus IDH-wildtype, we observe that both perturbation clusters C_1 and C_2 have distinct communities (predominatly 'red' or 'blue' connections) associated with IDH-mutant and IDH-wildtype sub-networks respectively. Thus, STEPD algorithm can detect structured changes between IDH-mutant and IDH-wildtype subnetworks which have an equivalent biological relevance. We present the detail of the unveiled relevance in Table.2 of the Supplementary.

problem with real world applications in the fields of system biology and computer vision. PSPI is a generalization of the graph matching problem and takes structured perturbations into account while computing the permutations between a pair of graphs. We proposed STEPD, an iterative algorithm to solve the relaxed version of the problem. Experiments on computational biology benchmark datasets showed that PSPI can be used to make potentially insightful discoveries from gene regulatory networks and can become an important prognostic tool for biologists. Source code and datasets for reproducibility can be found at https://github.com/codehalo/rgm/.

References

Borgwardt, K.; and Kriegel, H. 2005. Shortest-path kernels on graphs. In *ICML*.

Boyd, S.; Parikh, N.; Chu, E.; Peleato, B.; and Eckstein, J. 2011. Distributed optimization and statistical learning via the alternating direction method of multipliers. *Foundations and Trends*® *in Machine Learning* 3.

Candès, E. J.; Li, X.; Ma, Y.; and Wright, J. 2011. Robust principal component analysis? *Journal of the ACM (JACM)* 58.

Ceccarelli, M.; Barthel, F. P.; et al. 2016. Molecular Profiling Reveals Biologically Discrete Subsets and Pathways of Progression in Diffuse Glioma. *Cell* 164.

Cho, M.; Lee, J.; and Lee, K. M. 2010. Reweighted Random Walks for Graph Matching. In *ECCV*, 492–505. Springer.

Conte, D.; Foggia, P.; Sansone, C.; and Vento, M. 2004. Thirty years of graph matching in pattern recognition. *International journal of pattern recognition and artificial intelligence* 18.

Demarin, V.; Roje Bedeković, M.; Bosnar Puretić, M.; and Bošnjak Pašić, M. 2016. Arts, brain and cognition. *Psychiatria Danubina* 28(4): 343–348.

Dym, N.; Maron, H.; and Lipman, Y. 2017. DS++: A Flexible, Scalable and Provably Tight Relaxation for Matching Problems. *ACM Transaction on Graph* 36(6).

Fiori, M.; Sprechmann, P.; Vogelstein, J.; Musé, P.; and Sapiro, G. 2013. Robust multimodal graph matching: Sparse coding meets graph matching. In *NeurIPS*.

Frattini, V.; Pagnotta, S. M.; Fan, J. J.; Russo, M. V.; Lee, S. B.; Garofano; et al. 2018. A metabolic function of FGFR3-TACC3 gene fusions in cancer. *Nature*.

Grover, A.; and Leskovec, J. 2016. Node2vec: Scalable Feature Learning for Networks. In *KDD*, 855–864. New York, NY, USA.

Hamilton, W. L.; Ying, R.; and Leskovec, J. 2017. Inductive Representation Learning on Large Graphs. In *NeurIPS*, 1025–1035.

Jia, K.; Chan, T.-H.; Zeng, Z.; Gao, S.; Wang, G.; Zhang, T.; and Ma, Y. 2016. ROML: A Robust Feature Correspondence Approach for Matching Objects in A Set of Images. *Interntaional Journal of Computer Vision* 117: 173–197.

Johnson, W. E.; Li, C.; and Rabinovic, A. 2007. Adjusting batch effects in microarray expression data using empirical Bayes methods. *Biostatistics* 8.

Kamburov, A.; Stelzl, U.; Lehrach, H.; and Herwig, R. 2012. The ConsensusPathDB interaction database: 2013 update. *Nucleic acids research* 41.

Kashima, H.; Tsuda, K. T.; and Inokuchi, A. 2003. Marginalized kernels between labeled graphs. In *ICML*.

Kipf, T. N.; and Welling, M. 2016. Semi-Supervised Classification with Graph Convolutional Networks.

Lee, J. B.; Rossi, R.; and Kong, X. K. 2018. Graph Classification using Structural Attention. In *KDD*.

Lin, Z.; Liu, R.; and Su, Z. 2011. Linearized alternating direction method with adaptive penalty for low-rank representation. In *NeurIPS*.

Luenberger, D. G.; and Ye, Y. 2015. *Linear and nonlinear programming*, volume 228. Springer.

Lê-Huu, D. K.; and Paragios, N. 2017. Alternating Direction Graph Matching. In *CVPR*, 4914–4922.

Mall, R.; Cerulo, L.; Bensmail, H.; Iavarone, A.; and Ceccarelli, M. 2017. Detection of statistically significant network changes in complex biological networks. *BMC Systems Biology* 11.

Mall, R.; Cerulo, L.; Garofano, L.; Frattini, V.; Kunji, K.; Bensmail, H.; Sabedot, T. S.; Noushmehr, H.; Lasorella, A.; Iavarone, A.; et al. 2018. RGBM: regularized gradient boosting machines for identification of the transcriptional regulators of discrete glioma subtypes. *Nucleic Acids Research*.

Mall, R.; Langone, R.; and Suykens, J. A. 2013. Self-tuned kernel spectral clustering for large scale networks. In *Big Data, 2013 IEEE International Conference on*. IEEE.

Ming, F.; Wong, F.; Liu, Z.; and Chiang, M. 2014. Stock market prediction from WSJ: text mining via sparse matrix factorization. In *ICDM*. IEEE.

Perozzi, B.; Al-Rfou, R.; and Skiena, S. 2014. Deep-Walk: Online Learning of Social Representations. In *KDD*, 701–710.

Przulj, N. 2006. Biological network comparison using graphlet degree distribution. In *In proceedings of European Conference on Computational Biology*.

Shervashidze, N.; and M.Borgwardt, K. M. 2006. Fast Subtree Kernels on Graphs. In *In proceedings of European Conference on Computational Biology*.

Singh, R.; Xu, J.; and Berger, B. 2007. Pairwise global alignment of protein interaction networks by matching neighborhood topology. In *Annual International Conference on Research in Computational Molecular Biology*. Springer.

Sinkhorn, R.; and Knopp, P. 1967. Concerning nonnegative matrices and doubly stochastic matrices. *Pacific Journal of Mathematics* 21.

Umeyama, S. 1988. An eigendecomposition approach to weighted graph matching problems. *IEEE TPAMI* 10.

Vogelstein, J. T.; Conroy, J. M.; Lyzinski, V.; Podrazik, L. J.; Kratzer, S. G.; Harley, E. T.; Fishkind, D. E.; Vogelstein, R. J.; and Priebe, C. E. 2015. Fast approximate quadratic programming for graph matching. *PLOS one* 10.

Wallace, T.; Martin, D.; and Ambs, S. 2011. Interaction among genes, tumor biology and the environment in cancer health disparities: examining the evidence on a national and global scale. *Carcinogenesis* 32.

Wang, F.; Li, P.; and Konig, A. C. 2010. Learning a bistochastic data similarity matrix. In *ICDM*. IEEE.

Wang, T.; Ling, H.; Lang, C.; and Feng, S. 2018. Graph Matching with Adaptive and Branching Path Following. *IEEE TPAMI* 40(12): 2853–2867.

White, J. G.; Southgate, E.; Thomson, J. N.; and Brenner, S. 1986. The structure of the nervous system of the nematode Caenorhabditis elegans. *Philos Trans R Soc Lond B Biol Sci* 314.

Yan, J.; Xu, H.; Zha, H.; Yang, X.; Liu, H.; and Chu, S. 2015. A Matrix Decomposition Perspective to Multiple Graph Matching. In *ICCV*, 199–207.

Yanardag, P.; and Vishwanathan., S. V. N. 2015. Deep Graph Kernels. In *KDD*.

Yuan, M.; and Lin, Y. 2006. Model selection and estimation in regression with grouped variables. *Journal of the Royal Statistical Society: Series B (Statistical Methodology)* 68.

Zaslavskiy, M.; Bach, F.; and Vert, J.-P. 2009. A path following algorithm for the graph matching problem. *IEEE TPAMI* 31.

Zhang, B.; Horvath, S.; et al. 2005. A general framework for weighted gene co-expression network analysis. *Statistical applications in genetics and molecular biology* 4.