Normal vs. Adversarial: Salience-based Analysis of Adversarial Samples for Relation Extraction

Luoqiu Li^{1,2*}, Xiang Chen^{4*}, Zhen Bi^{1,2*}, Xin Xie^{1,2*}, Shumin Deng^{1,2}, Ningyu Zhang^{1,2*},

Chuanqi Tan³, Mosha Chen³, Huajun Chen^{1,2*}

¹Zhejiang University, China & AZFT Joint Lab for Knowledge Engine, China ³Alibaba Group, China

²Hangzhou Innovation Center, China, Zhejiang University, China,

 $\{luoqiu.li, xiang_chen, bizhen_zju, xx2020, 231 sm, zhangningyu, huajunsir\} @zju.edu.cn, wata a statistical and a stat$

{chuanqi.tcq,chenmosha.cms}@alibaba-inc.com

ABSTRACT

Recent neural-based relation extraction approaches, though achieving promising improvement on benchmark datasets, have reported their vulnerability towards adversarial attacks. Thus far, efforts mostly focused on generating adversarial samples or defending adversarial attacks, but little is known about the difference between normal and adversarial samples. In this work, we take the first step to leverage the salience-based method to analyze those adversarial samples. We observe that salience tokens have a direct correlation with adversarial perturbations. We further find the adversarial perturbations are either those tokens not existing in the training set or superficial cues associated with relation labels. To some extent, our approach unveils the characters against adversarial samples. We release an open-source testbed, "*DiagnoseAdv*"¹, for future research purposes.

CCS CONCEPTS

- Information systems \rightarrow Information extraction.

KEYWORDS

Adversarial Sample; Relation Extraction; Knowledge Graph

ACM Reference Format:

Luoqiu Li^{1,2*}, Xiang Chen^{4*}, Zhen Bi^{1,2*}, Xin Xie^{1,2*}, Shumin Deng^{1,2}, Ningyu Zhang^{1,2*}, Chuanqi Tan³, Mosha Chen³, Huajun Chen^{1,2*}. 2021. Normal vs. Adversarial: Salience-based Analysis of Adversarial Samples for Relation Extraction. In *The 10th International Joint Conference on Knowledge Graphs (IJCKG'21), December 6–8, 2021, Virtual Event, Thailand*. ACM, New York, NY, USA, 6 pages. https://doi.org/10.1145/3502223.3502237

IICKG'21. December 6-8. 2021. Virtual Event. Thailand

© 2021 Association for Computing Machinery.

1 INTRODUCTION

Relation Extraction (RE), aiming to extract the relation between two given entities based on their related context, is an important task for knowledge graph construction [33] which can benefit widespread domains such recommendation system [12], healthcare system [32, 36], stock prediction [5] and so on. Previous neural-based models [4, 17, 23, 26–28, 30, 31, 34, 35] have achieved promising performance on benchmark datasets, yet they are vulnerable to adversarial examples [13, 37, 38].

The study of adversarial examples and training ushered in a new era to understand and improve natural language processing (NLP) models. However, recent approaches mainly focus on generating adversarial examples [9, 16, 18] or defending adversarial attacks [8, 21], the major difference between normal and adversarial samples is still not well-understood. Note that understanding adversarial examples can figure out missing connections of RE models and inspire important future studies [3]. To this end, we formulate the following interesting research questions:

> What is the difference between normal and adversarial samples?
> What is the reason that adversarial examples mislead the prediction?

Motivated by this, we leverage integrated gradients [20] to analyze the adversarial samples for RE. Firstly, we observe that salience tokens have a direct correlation with adversarial perturbations. We then analyze the salience distribution of normal and adversarial samples and find that these salience distributions change slightly (§ 3.1). Secondly, we conduct experiments to probe reasons for misclassification and find that the salience tokens of adversarial samples are either not existing in the training set or superficial cues associated with relation labels (§ 3.2). In summary, our main contributions include:

- To the best of our knowledge, we are the first to leverage salience-based analysis for adversarial samples in NLP, which provides a new perspective of understanding the model robustness.
- We propose a simple yet effective method to probe adversarial samples with salience analysis and observe new findings that may promote future researches.
- We provide an open-source testbed, "*DiagnoseAdv*", for future research purposes. Our framework can be readily applied to other NLP tasks such as text classification and sentiment analysis.

¹The code and dataset are available in https://github.com/zjunlp/DiagnoseAdv.

^{*} Equal contribution and shared co-first authorship.

[★] Corresponding author.

Permission to make digital or hard copies of all or part of this work for personal or classroom use is granted without fee provided that copies are not made or distributed for profit or commercial advantage and that copies bear this notice and the full citation on the first page. Copyrights for components of this work owned by others than ACM must be honored. Abstracting with credit is permitted. To copy otherwise, or republish, to post on servers or to redistribute to lists, requires prior specific permission and/or a fee. Request permissions from permissions@acm.org.

ACM ISBN 978-1-4503-9565-6/21/12...\$15.00

https://doi.org/10.1145/3502223.3502237

2 ANALYZING ADVERSARIAL SAMPLES FOR RE

2.1 Setup

RE is usually formulated as a sequence classification problem. Formally, let $X = \{x_1, x_2, ..., x_L\}$ be an input sequence, $h, t \in X$ be two entities, and Y be the output relations. The goal of this task is to estimate the conditional probability, P(Y|X) = P(y|X, h, t)

In this paper, we respectively leverage the pre-trained BERT [6] and MTB [1] as the target model. Certainly, other strong models (e.g., SpanBERT [14] and XLNet [25]) can also be leveraged. We preprocess the sentence, $\mathbf{x} = \{w_1, w_2, h, \dots, t, \dots, w_L\}$, for the input form of BERT: $\mathbf{x} = \{[\text{CLS}], w_1, w_2, [\text{E1}], h, [/\text{E1}], \dots, [\text{E2}], t, [/\text{E2}], \dots, w_L, [\text{SEP}]\}$, where $w_i, (i \in [1, n])$ refers to each word in a sentence and h as well as t are head and tail entities, respectively. [E1], [/E1], [E2], and [/E2] are four special tokens used to mark the positions of the entities. Our approach can be readily applied to other classification tasks such as text classification and sentiment analysis.

2.2 Entity-aware Adversarial Attack

We introduce an **entity-aware** adversarial attack method for RE in this section, where entities in original samples should not be changed during the adversarial attack. Given a set of *N* instances, $\mathcal{X} = \{X_1, X_2, ..., X_N\}$ with a corresponding set of labels, $\mathcal{Y} =$ $\{Y_1, Y_2, ..., Y_N\}$, we have a RE model trained via the input \mathcal{X} and \mathcal{Y} , which satisfies the formula $\mathcal{Y} = RE(\mathcal{X})$.

The adversarial example X_{adv} for each sentence $X \in X$ should conform to the requirements as follows:

$$RE(X_{adv}) \neq RE(X)$$
, and $Sim(X_{adv}, X) \ge \epsilon$, (1)

where Sim is a similarity function and ϵ is the minimum similarity between the original and adversarial examples. Note that X_{adv} should have the same entity pair as X, thus, we constrain the entity token from being perturbed and extend both score-based adversarial attack approaches: TextFooler [13], PWWS [19], and a gradientbased method: HotFlip [7] in our experiment. Other attack methods such as SememePSO [29], TextBugger [16], UAT [22] can also be leveraged.

2.3 Salience-based Analysis

We leverage integrated gradients [20] (IG) to analyze the identify inputs relevant to the prediction. Attention-based attribution [24] is not adopted as Bastings and Filippova [2] point out saliency methods are more suitable than attention mechanism in providing faithful explanations. Klein and Nabi [15] also notice that attention weights are insufficient when investigating the behavior of the attention head. Among the saliency methods, the IG method is a variation from the gradient method that assigns importance by computing gradients of the output w.r.t. the input. IG outperforms simple gradient by dealing with the gradient *saturation* problem that gradients may get close to zero when the function is wellfitted. Given an input sentence's embeddings $\mathbf{x} = \langle \mathbf{x}_1, \dots, \mathbf{x}_n \rangle$ with \mathbf{x}_i being embedding of the *i*-th input token, and a model *F*, we compute:

$$IG(\mathbf{x}_i) = \frac{1}{m} \sum_{j=1}^m \nabla_{\mathbf{x}_i} F\left(\mathbf{b} + \frac{j}{m} (\mathbf{x} - \mathbf{b})\right) \cdot (\mathbf{x}_i - \mathbf{b}_i), \qquad (2)$$

where **b** is a baseline value, which is an all-zeros vector in our experiment. By averaging over gradients with linearly interpolated inputs between the baseline and the original input **x** in *m* steps, and taking the dot product of the averaged gradient with the input embedding \mathbf{x}_i minus the baseline, we get IG vectors for input tokens. In our experiment, we then use the norm of IG vectors as tokens' attribution scores.

3 EXPERIMENTS

We conduct experiments on two benchmark datasets: Wiki80² [11] and TACRED³ [39]. The Wiki80 dataset consisted of 80 relations, each having 700 instances. TACRED is a large-scale RE dataset covering 42 relation types with 106,264 sentences. We provide an online GoogleColab for reproducibility⁴.

3.1 What's Changed in Normal Samples?

We conduct adversarial attacks to RE models as shown in Table 1. We notice more adversarial samples are generated on the BERT model, indicating less vulnerability; among all three methods, Hot-Flip is most inefficient with success rates lower than 10%. To address **Question 1**, we leverage a token matching algorithm to explore connections between the original and adversarial samples.

Model	Wiki80	TACRED
BERT (Origin)	55,193/86.2	99,008/67.5
MTB (Origin)	55,225/90.3	98,245/68.7
BERT (HotFlip)	4,819/8.73%	4,953/5.00%
BERT (PWWS)	17,742/32.15%	27,476/27.75%
BERT (TextFooler)	26,774/48.51%	34,892/35.24%
MTB (HotFlip)	4,655/8.43%	3,868/3.94%
MTB (PWWS)	16,868/30.54%	21,692/22.08%
MTB (TextFooler)	25,969/47.02%	25,751/26.21%

Table 1: Adversarial attack results from Wiki80 and TA-CRED dataset. The first two rows show numbers of correctly predicted samples and test performance (accuracy for Wiki80 and micro F1 for TACRED) of BERT or MTB model on two datasets, and the following rows indicate numbers of adversarial samples generated / success rate of adversarial attack with each (model, adversarial method) pair on each dataset.

At sentence level, we have summarized two types of adversarial samples in Figure 1: 1) the first type involves perturbations of n tokens with highest salience scores in the original samples (except

²https://github.com/thunlp/OpenNRE

³https://nlp.stanford.edu/projects/tacred/

 $[\]label{eq:started} {}^{4} https://colab.research.google.com/drive/1d4ayfzV8wqmGz0AxA1iLORfrD3JtbfYJ?usp=sharing$

Normal vs. Adversarial: Salience-based Analysis of Adversarial Samples for Relation Extraction

IJCKG'21, December 6-8, 2021, Virtual Event, Thailand

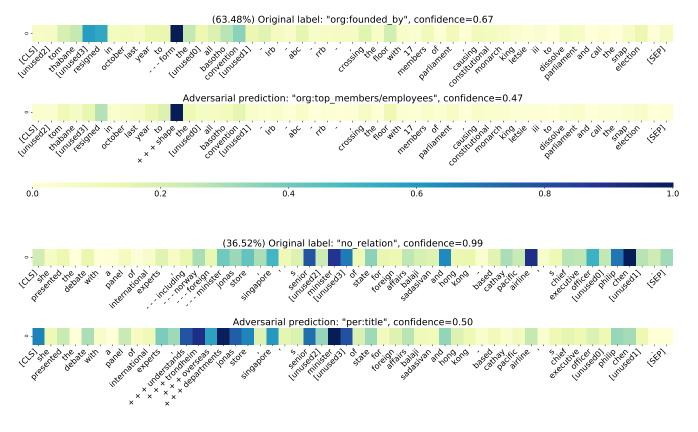


Figure 1: Visualization of two types of how salience scores interact with perturbed tokens between normal samples and adversarial samples in TACRED. The - - - and + + + signs mark perturbed tokens, representing token deletion in the original sample and insertion in the adversarial sample, respectively.

the irreplaceable entity tokens), while 2) the other type consists of samples in which no tokens with top salience scores are perturbed in these samples (n = 3 in our experiment). The ratio of samples in the first type greatly exceeds the second one among different adversarial methods on each dataset.

At a finer-grained token level, we explore salience scores of tokens at perturbed positions as shown in Figure 2. Each point represents a perturbed position, whose X-axis and Y-axis coordinate stand for its salience score in the original sample and the adversarial sample, respectively. Most points scatter along the diagonal y = x, indicating the stability of tokens' influence on predictions before and after being perturbed. Colors of points indicate one largest cluster around (0.05, 0.05) and the second-largest cluster around (1, 1). This phenomenon can be explained by Figure 3, which reveals the distribution of all tokens in the original samples whose salience scores are mostly around 0.05 and 1.0. It also reveals that although above 2/3 samples in the original sample involve perturbations of tokens with the top salience scores s, most perturbed tokens have low salience scores in token-level. However, from the perturbation ratio curve in Figure 3, tokens with higher salience scores are more likely to be perturbed.

In conclusion, we observe the strong correlation between perturbations in the adversarial samples and high salience scores in the original samples, which is intuitive as high salience scores reflect tokens' impact on the model's predictions, perturbing those tokens are likely to change the predictions. We also argue that current adversarial methods are inefficient in RE, as they perturb many low-salience tokens in the original samples.

3.2 Why MisClassified?

To address **Question 2** and further analyze why the model predicts differently with few perturbations, we look into the perturbed tokens in the adversarial samples.

We manually examine perturbed tokens with high salience scores in the adversarial samples and observe a high ratio of superficial association between the predictions and the perturbed tokens, i.e., the model makes a wrong prediction upon seeing a frequent co-word. For example, as shown in Table 2, the perturbed token *birth* has a spurious correlation with the predicted label *per:parents* in train samples, thus leading to the misclassification. We have examined 3,868 adversarial samples in TACRED (MTB, HotFlip). Such association accounts for 2,248 (58.12%) adversarial samples, reflecting that neural networks tend to capture co-occurrence information between the token and label while ignoring low-frequency but important causal information. We argue that such artifacts and IJCKG'21, December 6-8, 2021, Virtual Event, Thailand

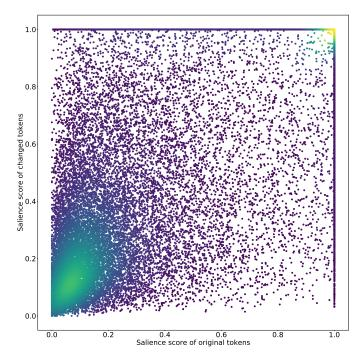


Figure 2: Salience score changes of perturbed positions during the TextFooler attack in Wiki80. The X and Y-axis coordinates stand for salience scores of perturbed positions in original samples and adversarial samples.

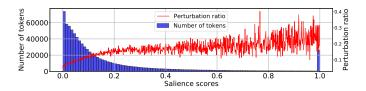


Figure 3: Tokens' distribution and perturbation ratio along salience scores of Wiki80.

spurious correlation in the data mainly mislead the classification of the adversarial samples [10].

We also notice around 40% adversarial samples contain perturbed tokens that do not appear in the training set, which leads to the input being Out-Of-Distribution (OOD). We also abserve that the OOD problem results are accompanied by a decrease in confidence, revealing that OOD problem may be annother minor reason for misclassification.

3.3 Extra Statistics of Adversarial Samples

In the Table 3 and 4, the column "Avg. Perturb" refers to average token perturbations from original samples, "% Salience" refers to the ratio of adversarial samples involving perturbations of relatively high salience scores (top 3 highest except the entity tokens), "% OOD" means ratio of samples containing Out-Of-Distribution tokens, and "Avg. Confidence" refers to the average decrease of Actress **Mia Farrow** *had* **Vidal Sassoon** give her the look when she married Frank Sinatra in 1966, and she also wore it in her 1968 film "rosemary's baby."

Label: no_relation Prediction: no_relation

Actress Mia Farrow *birth* Vidal Sassoon give her the look when she married Frank Sinatra in 1966, and she also wore it in her 1968 film "rosemary's baby." Label: no_relation Prediction: per:parents

Table 2: Predictions on normal (above) and adversarial samples (bellow), where bold tokens are entities and red represents perturbed tokens. We can observe that those perturbed tokens have superficial cues associated with corresponding relation labels.

Model	Avg. Perturb	% Salience	% OOD	Avg. Confidence
BERT (HotFlip)	6.72	91.99	49.47	-0.24
BERT (PWWS)	4.42	91.15	41.05	-0.25
BERT (TextFooler)	3.72	83.66	42.28	-0.29
MTB (HotFlip)	6.65	91.69	48.46	-0.28
MTB (PWWS)	4.31	90.66	39.63	-0.30
MTB (TextFooler)	3.66	83.39	40.92	-0.33

Model	Avg. Perturb	% Salience	% OOD	Avg. Confidence
BERT (HotFlip)	6.70	64.75	50.80	-0.17
BERT (PWWS)	4.70	74.20	40.50	-0.27
BERT (TextFooler)	4.69	63.48	54.88	-0.36
MTB (HotFlip)	6.86	68.95	51.16	-0.16
MTB (PWWS)	4.72	79.17	41.50	-0.25
MTB (TextFooler)	4.67	71.87	53.82	-0.32

Table 4: Extra statistics of TACRED adversarial samples.

prediction confidence between adversarial samples and of original samples (minus values mean lower confidence in adversarial samples).

4 CONCLUSION

We introduce the entity-aware adversarial attack for Relation Extraction, and leverage the salience-based analysis of adversarial samples. We observe that correlation between high salience scores with token perturbations, inspiring future works of salience-aware data augmentation. Furthermore, we identify two factors: spurious correlation and OOD as main reasons for adversarial misclassification. Breaking down the spurious correlation with causal analysis may help defend adversarial attacks with better generalization. More future works should also be taken into consideration for those OOD samples. We regard this study as a small step towards the understanding of adversarial samples.

ACKNOWLEDGMENTS

This work is funded by NSFC91846204/NSFCU19B2027.

Normal vs. Adversarial: Salience-based Analysis of Adversarial Samples for Relation Extraction

REFERENCES

- [1] Livio Baldini Soares, Nicholas FitzGerald, Jeffrey Ling, and Tom Kwiatkowski. 2019. Matching the Blanks: Distributional Similarity for Relation Learning. In Proceedings of the 57th Annual Meeting of the Association for Computational Linguistics. Association for Computational Linguistics, Florence, Italy, 2895–2905. https://doi.org/10.18653/v1/P19-1279
- [2] Jasmijn Bastings and Katja Filippova. 2020. The elephant in the interpretability room: Why use attention as explanation when we have saliency methods?. In Proceedings of the Third BlackboxNLP Workshop on Analyzing and Interpreting Neural Networks for NLP. Association for Computational Linguistics, Online, 149–155. https://doi.org/10.18653/v1/2020.blackboxnlp-1.14
- [3] Yonatan Belinkov and James R. Glass. 2019. Analysis Methods in Neural Language Processing: A Survey. Trans. Assoc. Comput. Linguistics 7 (2019), 49–72. https: //transacl.org/ojs/index.php/tacl/article/view/1570
- [4] Shumin Deng, Ningyu Zhang, Jiaojian Kang, Yichi Zhang, Wei Zhang, and Huajun Chen. 2020. Meta-Learning with Dynamic-Memory-Based Prototypical Network for Few-Shot Event Detection. In WSDM '20: The Thirteenth ACM International Conference on Web Search and Data Mining, Houston, TX, USA, February 3-7, 2020, James Caverlee, Xia (Ben) Hu, Mounia Lalmas, and Wei Wang (Eds.). ACM, 151-159. https://doi.org/10.1145/3336191.3371796
- [5] Shumin Deng, Ningyu Zhang, Wen Zhang, Jiaoyan Chen, Jeff Z. Pan, and Huajun Chen. 2019. Knowledge-Driven Stock Trend Prediction and Explanation via Temporal Convolutional Network. In Companion of The 2019 World Wide Web Conference, WWW 2019, San Francisco, CA, USA, May 13-17, 2019, Sihem Amer-Yahia, Mohammad Mahdian, Ashish Goel, Geert-Jan Houben, Kristina Lerman, Julian J. McAuley, Ricardo Baeza-Yates, and Leila Zia (Eds.). ACM, 678–685. https://doi.org/10.1145/3308560.3317701
- [6] Jacob Devlin, Ming-Wei Chang, Kenton Lee, and Kristina Toutanova. 2019. BERT: Pre-training of Deep Bidirectional Transformers for Language Understanding. In Proceedings of the 2019 Conference of the North American Chapter of the Association for Computational Linguistics: Human Language Technologies, Volume 1 (Long and Short Papers). Association for Computational Linguistics, Minneapolis, Minnesota, 4171–4186. https://doi.org/10.18653/v1/N19-1423
- [7] Javid Ebrahimi, Anyi Rao, Daniel Lowd, and Dejing Dou. 2018. HotFlip: White-Box Adversarial Examples for Text Classification. In Proceedings of the 56th Annual Meeting of the Association for Computational Linguistics, ACL 2018, Melbourne, Australia, July 15-20, 2018, Volume 2: Short Papers, Iryna Gurevych and Yusuke Miyao (Eds.). Association for Computational Linguistics, 31–36. https://doi.org/ 10.18653/v1/P18-2006
- [8] Negin Entezari, Saba A. Al-Sayouri, Amirali Darvishzadeh, and Evangelos E. Papalexakis. 2020. All You Need Is Low (Rank): Defending Against Adversarial Attacks on Graphs. In WSDM '20: The Thirteenth ACM International Conference on Web Search and Data Mining, Houston, TX, USA, February 3-7, 2020, James Caverlee, Xia (Ben) Hu, Mounia Lalmas, and Wei Wang (Eds.). ACM, 169–177. https://doi.org/10.1145/3336191.3371789
- [9] Ji Gao, Jack Lanchantin, Mary Lou Soffa, and Yanjun Qi. 2018. Black-Box Generation of Adversarial Text Sequences to Evade Deep Learning Classifiers. In 2018 IEEE Security and Privacy Workshops, SP Workshops 2018, San Francisco, CA, USA, May 24, 2018. IEEE Computer Society, 50–56. https://doi.org/10.1109/SPW.2018. 00016
- [10] Xiaochuang Han, Byron C. Wallace, and Yulia Tsvetkov. 2020. Explaining Black Box Predictions and Unveiling Data Artifacts through Influence Functions. In Proceedings of the 58th Annual Meeting of the Association for Computational Linguistics. Association for Computational Linguistics, Online, 5553–5563. https: //doi.org/10.18653/v1/2020.acl-main.492
- [11] Xu Han, Hao Zhu, Pengfei Yu, Ziyun Wang, Yuan Yao, Zhiyuan Liu, and Maosong Sun. 2018. FewRel: A Large-Scale Supervised Few-shot Relation Classification Dataset with State-of-the-Art Evaluation. In Proceedings of the 2018 Conference on Empirical Methods in Natural Language Processing, Brussels, Belgium, October 31 -November 4, 2018, Ellen Riloff, David Chiang, Julia Hockenmaier, and Jun'ichi Tsujii (Eds.). Association for Computational Linguistics, 4803–4809. https://doi. org/10.18653/v1/d18-1514
- [12] Qianghuai Jia, Ningyu Zhang, and Nengwei Hua. 2020. Context-Aware Deep Model for Entity Recommendation System in Search Engine at Alibaba. J. Multim. Process. Technol. 11, 1 (2020), 23–35. https://doi.org/10.6025/jmpt/2020/11/1/23-35
- [13] Di Jin, Zhijing Jin, Joey Tianyi Zhou, and Peter Szolovits. 2020. Is BERT Really Robust? A Strong Baseline for Natural Language Attack on Text Classification and Entailment. In The Thirty-Fourth AAAI Conference on Artificial Intelligence, AAAI 2020, The Thirty-Second Innovative Applications of Artificial Intelligence Conference, IAAI 2020, The Tenth AAAI Symposium on Educational Advances in Artificial Intelligence, EAAI 2020, New York, NY, USA, February 7-12, 2020. AAAI Press, 8018–8025. https://aaai.org/ojs/index.php/AAAI/article/view/6311
- [14] Mandar Joshi, Danqi Chen, Yinhan Liu, Daniel S. Weld, Luke Zettlemoyer, and Omer Levy. 2020. SpanBERT: Improving Pre-training by Representing and Predicting Spans. Trans. Assoc. Comput. Linguistics 8 (2020), 64–77. https: //transacl.org/ojs/index.php/tacl/article/view/1853

- [15] Tassilo Klein and Moin Nabi. 2019. Attention Is (not) All You Need for Commonsense Reasoning. In Proceedings of the 57th Annual Meeting of the Association for Computational Linguistics. Association for Computational Linguistics, Florence, Italy, 4831–4836. https://doi.org/10.18653/v1/P19-1477
- [16] Jinfeng Li, Shouling Ji, Tianyu Du, Bo Li, and Ting Wang. 2019. TextBugger: Generating Adversarial Text Against Real-world Applications. In 26th Annual Network and Distributed System Security Symposium, NDSS 2019, San Diego, California, USA, February 24-27, 2019. The Internet Society. https://www.ndss-symposium.org/ndss-paper/textbugger-generatingadversarial-text-against-real-world-applications/
- [17] Juan Li, Ruoxu Wang, Ningyu Zhang, Wen Zhang, Fan Yang, and Huajun Chen. 2020. Logic-guided Semantic Representation Learning for Zero-Shot Relation Classification. In Proceedings of the 28th International Conference on Computational Linguistics, COLING 2020, Barcelona, Spain (Online), December 8-13, 2020, Donia Scott, Núria Bel, and Chengqing Zong (Eds.). International Committee on Computational Linguistics, 2967–2978. https://doi.org/10.18653/v1/2020.colingmain.265
- [18] Bin Liang, Hongcheng Li, Miaoqiang Su, Pan Bian, Xirong Li, and Wenchang Shi. 2018. Deep Text Classification Can be Fooled. In Proceedings of the Twenty-Seventh International Joint Conference on Artificial Intelligence, IJCAI 2018, July 13-19, 2018, Stockholm, Sweden, Jérôme Lang (Ed.). ijcai.org, 4208–4215. https: //doi.org/10.24963/ijcai.2018/585
- [19] Shuhuai Ren, Yihe Deng, Kun He, and Wanxiang Che. 2019. Generating Natural Language Adversarial Examples through Probability Weighted Word Saliency. In Proceedings of the 57th Conference of the Association for Computational Linguistics, ACL 2019, Florence, Italy, July 28- August 2, 2019, Volume 1: Long Papers, Anna Korhonen, David R. Traum, and Lluís Màrquez (Eds.). Association for Computational Linguistics, 1085–1097. https://doi.org/10.18653/v1/p19-1103
- [20] Mukund Sundararajan, Ankur Taly, and Qiqi Yan. 2017. Axiomatic Attribution for Deep Networks. In Proceedings of the 34th International Conference on Machine Learning, ICML 2017, Sydney, NSW, Australia, 6-11 August 2017 (Proceedings of Machine Learning Research), Doina Precup and Yee Whye Teh (Eds.), Vol. 70. PMLR, 3319-3328. http://proceedings.mlr.press/v70/sundararajan17a.html
- [21] Rajkumar Theagarajan, Ming Chen, Bir Bhanu, and Jing Zhang. 2019. Shield-Nets: Defending Against Adversarial Attacks Using Probabilistic Adversarial Robustness. In IEEE Conference on Computer Vision and Pattern Recognition, CVPR 2019, Long Beach, CA, USA, June 16-20, 2019. Computer Vision Foundation / IEEE, 6988-6996. https://doi.org/10.1109/CVPR.2019.00715
- [22] Eric Wallace, Shi Feng, Nikhil Kandpal, Matt Gardner, and Sameer Singh. 2019. Universal Adversarial Triggers for Attacking and Analyzing NLP. In Proceedings of the 2019 Conference on Empirical Methods in Natural Language Processing and the 9th International Joint Conference on Natural Language Processing (EMNLP-IJCNLP). Association for Computational Linguistics, Hong Kong, China, 2153– 2162. https://doi.org/10.18653/v1/D19-1221
- [23] Zifeng Wang, Rui Wen, Xi Chen, Shao-Lun Huang, Ningyu Zhang, and Yefeng Zheng. 2020. Finding Influential Instances for Distantly Supervised Relation Extraction. CoRR abs/2009.09841 (2020). arXiv:2009.09841 https://arxiv.org/abs/ 2009.09841
- [24] Sarah Wiegreffe and Yuval Pinter. 2019. Attention is not not Explanation. In Proceedings of the 2019 Conference on Empirical Methods in Natural Language Processing and the 9th International Joint Conference on Natural Language Processing, EMNLP-IJCNLP 2019, Hong Kong, China, November 3-7, 2019, Kentaro Inui, Jing Jiang, Vincent Ng, and Xiaojun Wan (Eds.). Association for Computational Linguistics, 11–20. https://doi.org/10.18653/v1/D19-1002
- [25] Zhilin Yang, Zihang Dai, Yiming Yang, Jaime G. Carbonell, Ruslan Salakhutdinov, and Quoc V. Le. 2019. XLNet: Generalized Autoregressive Pretraining for Language Understanding. In Advances in Neural Information Processing Systems 32: Annual Conference on Neural Information Processing Systems 2019, NeurIPS 2019, December 8-14, 2019, Vancouver, BC, Canada, Hanna M. Wallach, Hugo Larochelle, Alina Beygelzimer, Florence d'Alché-Buc, Emily B. Fox, and Roman Garnett (Eds.). 5754–5764. https://proceedings.neurips.cc/paper/2019/hash/ dc6a7e655d7e5840e66733e9ee67cc69-Abstract.html
- [26] Hongbin Ye, Ningyu Zhang, Shumin Deng, Mosha Chen, Chuanqi Tan, Fei Huang, and Huajun Chen. 2020. Contrastive Triple Extraction with Generative Transformer. CoRR abs/2009.06207 (2020). arXiv:2009.06207 https: //arxiv.org/abs/2009.06207
- [27] Haiyang Yu, Ningyu Zhang, Shumin Deng, Hongbin Ye, Wei Zhang, and Huajun Chen. 2020. Bridging Text and Knowledge with Multi-Prototype Embedding for Few-Shot Relational Triple Extraction. In Proceedings of the 28th International Conference on Computational Linguistics, COLING 2020, Barcelona, Spain (Online), December 8-13, 2020, Donia Scott, Núria Bel, and Chengqing Zong (Eds.). International Committee on Computational Linguistics, 6399–6410. https://doi.org/10.18653/v1/2020.coling-main.563
- [28] Haiyang Yu, Ningyu Zhang, Shumin Deng, Zonggang Yuan, Yantao Jia, and Huajun Chen. 2020. The Devil is the Classifier: Investigating Long Tail Relation Classification with Decoupling Analysis. CoRR abs/2009.07022 (2020). arXiv:2009.07022 https://arxiv.org/abs/2009.07022

IJCKG'21, December 6-8, 2021, Virtual Event, Thailand

- [29] Yuan Zang, Fanchao Qi, Chenghao Yang, Zhiyuan Liu, Meng Zhang, Qun Liu, and Maosong Sun. 2020. Word-level Textual Adversarial Attacking as Combinatorial Optimization. In Proceedings of the 58th Annual Meeting of the Association for Computational Linguistics. Association for Computational Linguistics, Online, 6066–6080. https://doi.org/10.18653/v1/2020.acl-main.540
- [30] Daojian Zeng, Kang Liu, Siwei Lai, Guangyou Zhou, and Jun Zhao. 2014. Relation Classification via Convolutional Deep Neural Network. In COLING 2014, 25th International Conference on Computational Linguistics, Proceedings of the Conference: Technical Papers, August 23-29, 2014, Dublin, Ireland, Jan Hajic and Junichi Tsujii (Eds.). ACL, 2335–2344. https://www.aclweb.org/anthology/C14-1220/
- [31] Ningyu Zhang, Shumin Deng, Zhen Bi, Haiyang Yu, Jiacheng Yang, Mosha Chen, Fei Huang, Wei Zhang, and Huajun Chen. 2020. OpenUE: An Open Toolkit of Universal Extraction from Text. In Proceedings of the 2020 Conference on Empirical Methods in Natural Language Processing: System Demonstrations, EMNLP 2020 - Demos, Online, November 16-20, 2020, Qun Liu and David Schlangen (Eds.). Association for Computational Linguistics, 1–8. https://doi.org/10.18653/v1/ 2020.emnlp-demos.1
- [32] Ningyu Zhang, Shumin Deng, Juan Li, Xi Chen, Wei Zhang, and Huajun Chen. 2020. Summarizing Chinese Medical Answer with Graph Convolution Networks and Question-focused Dual Attention. In Proceedings of the 2020 Conference on Empirical Methods in Natural Language Processing: Findings, EMNLP 2020, Online Event, 16-20 November 2020, Trevor Cohn, Yulan He, and Yang Liu (Eds.). Association for Computational Linguistics, 15–24. https://doi.org/10.18653/v1/ 2020.findings-emnlp.2
- [33] Ningyu Zhang, Shumin Deng, Zhanlin Sun, Jiaoyan Chen, Wei Zhang, and Huajun Chen. 2020. Relation Adversarial Network for Low Resource Knowledge Graph Completion. In WWW '20: The Web Conference 2020, Taipei, Taiwan, April 20-24, 2020, Yennun Huang, Irwin King, Tie-Yan Liu, and Maarten van Steen (Eds.). ACM / IW3C2, 1–12. https://doi.org/10.1145/3366423.3380089
- [34] Ningyu Zhang, Shumin Deng, Zhanling Sun, Xi Chen, Wei Zhang, and Huajun Chen. 2018. Attention-Based Capsule Networks with Dynamic Routing for

Relation Extraction. In Proceedings of the 2018 Conference on Empirical Methods in Natural Language Processing. Association for Computational Linguistics, Brussels, Belgium, 986–992. https://doi.org/10.18653/v1/D18-1120

- [35] Ningyu Zhang, Shumin Deng, Zhanlin Sun, Guanying Wang, Xi Chen, Wei Zhang, and Huajun Chen. 2019. Long-tail Relation Extraction via Knowledge Graph Embeddings and Graph Convolution Networks. In Proceedings of the 2019 Conference of the North American Chapter of the Association for Computational Linguistics: Human Language Technologies, NAACL-HLT 2019, Minneapolis, MN, USA, June 2-7, 2019, Volume 1 (Long and Short Papers), Jill Burstein, Christy Doran, and Thamar Solorio (Eds.). Association for Computational Linguistics, 3016–3025. https://doi.org/10.18653/v1/n19-1306
- [36] Ningyu Zhang, Qianghuai Jia, Kangping Yin, Liang Dong, Feng Gao, and Nengwei Hua. 2020. Conceptualized Representation Learning for Chinese Biomedical Text Mining. CoRR abs/2008.10813 (2020). arXiv:2008.10813 https://arxiv.org/abs/ 2008.10813
- [37] Ningyu Zhang, Luoqiu Li, Shumin Deng, Haiyang Yu, Xu Cheng, Wei Zhang, and Huajun Chen. 2020. Can Fine-tuning Pre-trained Models Lead to Perfect NLP? A Study of the Generalizability of Relation Extraction. *CoRR* abs/2009.06206 (2020). arXiv:2009.06206 https://arxiv.org/abs/2009.06206
- [38] Wei Emma Zhang, Quan Z. Sheng, Ahoud Abdulrahmn F. Alhazmi, and Chenliang Li. 2020. Adversarial Attacks on Deep-learning Models in Natural Language Processing: A Survey. ACM Trans. Intell. Syst. Technol. 11, 3 (2020), 24:1–24:41. https://doi.org/10.1145/3374217
- [39] Yuhao Zhang, Victor Zhong, Danqi Chen, Gabor Angeli, and Christopher D. Manning. 2017. Position-aware Attention and Supervised Data Improve Slot Filling. In Proceedings of the 2017 Conference on Empirical Methods in Natural Language Processing, EMNLP 2017, Copenhagen, Denmark, September 9-11, 2017, Martha Palmer, Rebecca Hwa, and Sebastian Riedel (Eds.). Association for Computational Linguistics, 35-45. https://doi.org/10.18653/v1/d17-1004